### NATIONAL CENTER FOR EDUCATION STATISTICS

# Public Attitudes Toward Secondary Education

The United States in an International Context



Roy Pearson Erica O'Neal Laura Hersh Salganik Pelavin Research Institute

Marilyn McWillen National Center for Education Statistics

U.S. Department of Education
Office of Education Research and Improvement

#### U.S. Department of Education

Richard W. Riley
Secretary

#### Office of Educational Research and Improvement

Marshall S. Smith

Acting Assistant Secretary

#### National Center for Education Statistics

Pascal D. Forgione, Jr. Cammissioner

The National Center for Education Statistics (NCES) is the primary federal entity for collecting, analyzing, and reporting data related to education in the United States and other nations. It fulfills a congressional mandate to collect, collate, analyze, and report full and complete statistics on the condition of education in the United States; conduct and publish reports and specialized analyses of the meaning and significance of such statistics; assist state and local education agencies in improving their statistical systems; and review and report on education activities in foreign countries.

NCES activities are designed to address high priority education data needs; provide consistent, reliable, complete, and accurate indicators of education status and trends; and report timely, useful, and high quality data to the U.S. Department of Education, the Congress, the states, other education policymakers, practitioners, data users, and the general public.

We strive to make our products available in a variety of formats and in language that is appropriate to a variety of audiences. You, as our customer, are the best judge of our success in communicating information effectively. If you have any comments or suggestions about this or any other NCES product or report, we would like to hear from you. Please direct your comments to:

National Center for Education Statistics
Office of Educational Research and Improvement
U.S. Department of Education
555 New Jersey Avenue NW
Washington, DC 20208-5574

May 1997

The NCES World Wide Web Home Page is http://www.ed.gov/NCES/

#### Suggested Citation

U.S. Department of Education. National Center for Education Statistics. *Public Attitudes Toward Secondary Education: The United States in an International Context*. NCES 97-595, by Roy Pearson, Erica O'Neal, Laura Hersh Salganik, and Marilyn McMillen. Washington, DC: 1997.

#### Contact:

Marilyn McMillen (202) 219-1754

Table of Contents	Page
List of Tables	4
List of Figures	5
Acknowledgments	7
Introduction	9
Common policy concerns	9
The survey of public expectations	10
This report	11
Key Findings	13
Importance of subjects	13
Importance of schools developing certain personal and social qualities or aptitudes in students	14
Confidence that subjects are taught well and that schools have a major effect on the development of personal and social qualities	14
Important practices to emphasize in order for schools to achieve their goals	15
Importance of decision making at the school level	15
Results	17
Importance of subjects	17
Importance of schools developing certain personal and social qualities and aptitudes in students	27
Confidence that subjects are taught well	35
Confidence that schools have a major effect on the development of certain personal and social qualities	43
Important practices to emphasize in order for schools to achieve their goals	51
Importance of decision making at the school level	59
Conclusion	65
Technical Note	66
Standard Error Tables	67

List of	Tables	Page
Table 1	Educational importance/priorities in each country	19
Table 2	Importance of qualities or aptitudes in each country	28
Table 3	Confidence that subjects are being taught well	36
Table 4	Confidence that schools have a major effect on the development of certain qualities	44
Table 5	Priorities in school practices in each country	52
Table 6	Importance of decision making at the school level	60
Standard	Error Tables	
Table 7	Standard errors for educational importance/priorities in each country	68
Table 8	Standard errors for the importance of qualities or aptitudes in each country	69
Table 9	Standard errors for confidence that subjects are being taught well	70
Table 10	Standard errors for confidence that schools have a major effect on the development of certain qualities	71
Table 11	Standard errors for priorities in school practices in each country	72
Table 12	Standard errors for importance of decision making at the school level	73

List of F	igures	Page
Figure 1	Educational importance/priorities in each country	20
Figure 2	Mathematics as an educational priority	21
Figure 3	Science as an educational priority	22
Figure 4	Native language as an educational priority	23
Figure 5	Foreign language as an educational priority	24
Figure 6	The importance of information technology and technical studies	25
Figure 7	Importance of qualities or aptitudes in each country	29
Figure 8	Self-confidence as an educational priority	30
Figure 9	Ability to live among people of different backgrounds as an educational priority	31
Figure 10	Development of skills and knowledge to continue studies or training as an educational priority	32
Figure 11	Development of skills and knowledge to get a job as an educational priority	33
Figure 12	Confidence that subjects are being taught well	37
Figure 13	Confidence that mathematics is being taught well compared to the importance of this subject	38
Figure 14	Confidence that native language is being taught well compared to the importance of this subject	39
Figure 15	Confidence that sciences are being taught well compared to the importance of this subject	40
Figure 16	Confidence that foreign language is being taught well compared to the importance of this subject	41
Figure 17	Confidence that schools have a major effect on the development of certain qualities	45
Figure 18	Confidence that skills/knowledge to continue studies/training are being developed well compared to the importance of this quality	46
Figure 19	Confidence that self-confidence is being developed well compared to the importance of this quality	47
Figure 20	Confidence that skills/knowledge to get a job are being developed well compared to the importance of this quality	48

List of F	Figures (continued)	Page
Figure 21	Confidence that the ability to live among people from different backgrounds is being developed well compared to the importance of this quality	49
Figure 22	Priorities in school practices in each country	53
Figure 23	Keeping parents well informed and involved as a priority in school practices	54
Figure 24	Strong leadership from the principal as a priority in school practices	55
Figure 25	Helping with learning difficulties as a priority in school practices	56
Figure 26	Careers advice and guidance as a priority in school practices	57
Figure 27	Importance of decision making at the school level	61
Figure 28	Variation among countries in the importance of decision making at the school level	62
Figure 29	Importance of how subjects are taught compared to the importance of what subjects are taught	63

#### **Acknowledgments**

Public Attitudes Toward Secondary Education: The United States in an International Context, was authored by a small team of analysts from the National Center for Education Statistics (NCES) and the Pelavin Research Institute of the American Institutes for Research, under the direction of Marilyn McMillen in the NCES Surveys and Cooperative Systems Group. At the Pelavin Research Institute, overall direction was provided by Laura Salognik.

The authors wish to thank all those who contributed to the production of this report. At the Pelavin Research Institute, Diedra White created the tables and assisted with the production of the report, and Jack Easton and George Khalaf formatted and edited the figures.

Outside the Pelavin Research Institute, special thanks are due to Carol Calvert of the United Kingdom's Scottish Office Education Department, the lead country of the OECD Network that conducted the survey. She willingly enlightened the authors whenever they had specific questions about the survey.

Thanks are also due to several NCES staff. Their contributions to this report were many and varied. This report would not have appeared without the help and guidance of Paul Planchon, Associate Commissioner, and the U.S. representative to the OECD Network that designed and administered the survey. Marilyn McWillen reviewed several drafts of the report and made several valuable suggestions that greatly improved the original submission. Susan Ahmed provided valuable initial advice when the form and content of the report was being discussed. Insightful contributions were made by individuals who served as peer reviewers of the draft manuscript, including Robert Burton, Mary Rollefson, and Thomas Smith from NCES; Stanley Elam, Editor Emeritus Phi Delta Kappan and former Director Phi Delta Kappa Polls; and David Dorn, American Federation of Teachers, Director of International Relations.

Finally, we would like to thank Amy Lenihan and Davie Smith and other staff at EEI Communications, the company responsible for the final design and layout of the publication and its preparation for printing.

### Public Attitudes Toward Secondary Education: The United States in an International Context

#### Introduction

tudents leaving school today-both in the United States and abroad-enter a workforce that is part of a global economy. For a country to compete successfully, the skills of its graduates must be on a par with those of graduates from any school system in the world. As policymakers and the education community strive to respond to these demands, the content of school curriculum, the overarching goals of the education system, and the role of practices at the school level have been oneping concerns.

The views of the public in the United States and in 11 other countries in the Organization for Economic Co-operation and Development (OECD)<sup>1</sup> about these concerns are the topic of this report. In many areas, results indicate that the opinions of Americans are similar to those of adults in other OECD countries, confirming our common concerns and recognizing areas in which we are working toward the same objectives. But in some areas, the views of Americans stand out, prompting us to consider whether areas of our education system are exemplary or whether we might benefit from what others could teach us.

The findings presented here represent responses to a public opinion survey conducted in 12 countries under the aegis of the OECD International Indicators of Education Systems (INES) project, which has been operating since 1987. In 1991, the INES project identified four work groups, called "Networks," to pursue work needed to develop indicators in new areas. One of those groups, Network D, was charged with developing indicators of the expectations and attitudes of various stakeholder groups toward education. Network D decided to concentrate on the attitudes and expectations of the general public; and the participants realized quickly that there are common themes in major policy debates taking place in the countries of all Network participants. The curriculum, school autonomy, and the overall quality of the system were identified in all countries as broad areas of concern.

#### Common policy concerns

With respect to curriculum, most countries with centralized school systems have begun to allow more regional and local input. At the same time, some policymakers in countries with decentralized systems—such as the United States—are seeking more national—level

<sup>1</sup> The OECD is made up of 26 developed countries. It promotes policies designed to foster economic growth and development throughout the world.

<sup>2</sup> Topics assigned to the other Networks were cognitive outcomes of education, the labor market outcomes of education, and school features and processes.

input, frequently through the mechanism of standards. In addition, many countries are modifying their curriculum to include new subjects such as environmental education and technology.

In the United States, increasing the decision making authority of schools has been a key aspect of recent restructuring reforms. During the past few years, many other countries have also been reexamining their organizational structures and implementing new arrangements that provide for increased decision making at the school level. Some of the areas in which schools are moving to greater autonomy include curriculum development, budgetary authority, personnel selection, and determination of class size.

Finally, concern about the quality of schools is at the top of the agenda in Network countries. As in the United States, this is reflected in many countries by the policy debate about standards and goals. In countries where traditionally quality control has been provided by national inspectorates, the functioning of these inspectorates is changing to include recognition of the role of parents and the public, and to require that schools demonstrate attainment of established goals.<sup>3</sup>

#### The survey of public expectations

To learn more about the public's views in these common policy areas, a survey of adults was conducted in 1993 by twelve countries using a questionnaire jointly developed by the Network members. A translation procedure was established, and each country was responsible for following it when translating the English language questionnaire into its national language. Each country was also responsible for selecting the sample and administering the survey.

Guidelines for each stage of the process were provided by the Network, and the work was monitored by Network staff in the Scottish Office Education Department, headquarters of Network D. Most countries used either address-based or population register-based probability samples; the United States used a telephone-based probability sample; and three of the twelve countries used address-based nonprobability (quota) samples. <sup>4,5</sup> The sampling resulted in effective sample sizes ranging from 800 to 1,700.

<sup>3</sup> For more information about policy concerns in countries, see The Policy Context: A Summary (in Public Expectations of the Final Stage of Compulsory Education, OECD, 1995) and Recent Developments in the Education Systems of Twelve OECD Countries (in Public Expectations of the Final Stage of Compulsory Education: Technical Report, Network D, The Scottish Office, Education Department, 1995).

<sup>4</sup> These three countries were France, Spain, and Switzerland. A list of which countries used which type of sample can be found in Table 6.1, p. 36, Public Expectations of the Final Stage of Compulsory Education, Organization for Economic Co-operation and Development, 1995.

In this publication, these address-based nonprobability samples are treated like simple random samples for the purpose of calculating standard errors. Although quota methods are likely to produce samples that are biased on characteristics such as income, education, and occupation, they often agree well with probability samples on questions of opinion and attitude. (See Cochran, W.G. (1977).

Sampling Techniques. New York: John Wiley, p. 136.)

For the nine countries that used probability samples, there is the possibility of response bias. The extent of this bias was checked by comparing how the sample performed against the population as a whole on key background variables. Where samples were not representative, a mixture of measures was used to develop sample weights to optimize the representativeness of these samples. By definition, quota samples are representative for the variables used to define the quota.

#### This report

In this report, survey results from the United States are compared with results from the eleven other countries that participated in the survey: Austria, Belgium, Dermark, Finland, France, the Netherlands, Portugal, Spain, Sweden, Switzerland, and the United Kingdom. Comparisons are presented for questions on six topics:

- 1. the importance of subjects taught in schools;
- 2 the importance of schools developing certain personal and social qualities or aptitudes in students;
- 3. confidence that the subjects are taught well;
- 4 confidence that schools have a major effect on the development of personal and social qualities;
- 5. the important practices to emphasize in order for schools to achieve their goals; and
- 6 the importance of decision making at the school level.

For each topic, a sample of the public in each country was presented with a list of items and asked to rate each of them using either a five-point scale from "essential" to "not at all important" (for topics dealing with the importance of subjects, personal and social qualities, and school practices) or a four-point scale from "very confident" to "not at all confident" (for confidence in the teaching of subjects and schools' development of personal and social qualities in students). The topic dealing with the importance of school-level decision making used a four-point scale from "very important" to "not at all important." Each topic contained an additional response category indicating "not sure either way."

T-tests of the significance of the differences between each country's mean response on each of the six items and the United States were performed. Differences discussed in this publication are significant at the 0.05 level with Bonferroni adjustment. The next section presents the key findings. This is followed by a section that presents more detailed findings of each of the survey topics.

<sup>6</sup> Details of the checks each country performed and any subsequent reweighting undertaken as a result of these checks can be found in Table 6.2, p. 37, Public Expectations of the Final Stage of Compulsory Education, Organization for Economic Co-operation and Development, 1995.

#### **Key Findings**

erhaps because school systems in OFCD countries are grappling with broadly the same social issues, survey results showed many similarities in the public's attitudes in the countries. For example, the public in most countries regarded native language, foreign languages, and mathematics as the most important subjects. The

public also held similar expectations regarding the importance of the schools' role in the development of students' personal and social qualities. On occasion, there were also some notable differences among countries. Therefore, in addition to discussing the many similarities among countries, this section points out the most striking differences between the U.S. public and the public in other countries. How the similarities and differences relate to the United States' national goals for education is discussed.

#### Importance of subjects

Relative to the other OFOD countries, *native* language in the United States is among the highest rated subjects, whereas *foreign* language is among the lowest (table 1). This low rating for foreign languages is currently at odds with Goal 3 of the National Education Goals, which deals with student achievement and citizenship. One of the objectives of this goal states, "The percentage of all students who are competent in more than one language will substantially increase." Although about one-half of the U.S. public rated foreign language instruction as "essential" or "very important," seven of the nine other subjects, including subjects such as physical education and education for citizenship, are viewed by the U.S. public as more important than foreign languages.

Along with native and foreign languages, mathematics is considered one of the most important subjects in most countries. In the United States, mathematics and native language were rated "essential" or "very important" by more of the public than any other subject. Moreover, the public in the United States rated the importance of mathematics higher than the public in any other country. This finding is in keeping with Goal 5 of the National Education Goals, which states, "By the year 2000, United States students will be first in the world in mathematics and science achievement."

Also consistent with Goal 5, the United States' public rated the importance of sciences (as a subject that students should study) considerably higher than the public in other countries. Information technology is another important subject in the United States, with about 85 percent of the public rating it as either "essential" or "very important." In no other country did the public consider information technology as important as the public in the United States.

<sup>7.</sup> National Education Goals Panel (1994). National Education Goals Report. Washington, DC: Author, p. 9.

<sup>8</sup> National Education Goals Panel (1994). National Education Goals Report. Washington, DC: Author, p. 10.

## Importance of schools developing certain personal and social qualities or aptitudes in students

Three personal and social qualities were considered "essential" or "very important" for schools to develop in students by 70 percent or more of the public in all countries (figure 7). These were the skills and knowledge necessary to get a job; self-confidence; and the ability to live among people from different backgrounds. Self-confidence was rated "essential" or "very important" by 85 percent or more of the public in ten countries.

Eighty-five percent or more of the public in the United States considered it important for schools to provide students with the skills and knowledge necessary to get a job, as well as the skills and knowledge necessary to continue studying and training. In addition, 85 percent or more of the United States' public rated the following as either "essential" or "very important": self-confidence; the desire to continue studying and training; and being a good citizen. Being a good citizen and the desire to continue studying and training were each rated as "essential" or "very important" by 85 percent or more of the public in only one country other than the United States.

All eight personal and social qualities were rated higher in importance by the public in the United States than foreign languages, the arts, and technical studies. In several other countries, the schools' role in developing seven of the eight personal and social qualities was considered more important than several subjects schools teach, including the sciences, social subjects, education for citizenship, physical education, the arts, and technical studies.

# Confidence that subjects are taught well and that schools have a major effect on the development of personal and social qualities

Although the public in the United States views three academic subjects as most important (mathematics, native language, and information technology), 70 percent or less of the public in the United States has confidence that those subjects are being well taught (table 3). The U.S. response contrasts with 85 percent or more of the public in three countries who do have confidence that mathematics is being well taught and over 85 percent of the public in one country that has confidence that the native language is being well taught (figure 12). The public in a majority of the other countries has more confidence than the public in the United States in the teaching of sciences and foreign languages (figures 15 and 16). However, across countries the percentage of the public that is confident that important subjects are taught well is considerably lower than the percentage that views these subjects as "essential" or "very important."

Relative to the importance the public attaches to the development of personal and social qualities, and the public's confidence in how well subjects are being taught, the public's confidence in the schools' role in the development of students' personal and social qualities is low in almost all countries (table 4). In the United States, 70 percent or less of the public had confidence in the schools' role in the development of any of the eight personal and social qualities on the survey.

#### Important practices to emphasize in order for schools to achieve their goals

Keeping parents well informed and involved along with helping those with learning difficulties were school practices considered priorities by 70 percent or more of the public in all countries (figure 22). In the United States, one of the top priorities was keeping parents well informed and involved, with about 95 percent of the public giving this practice a rating of either "essential" or "very important." Maintaining discipline and providing careers advice and guidance were also considered important by the public in most countries. Among all countries, a wide range of subjects taught and the assignment of regular homework were considered the least important school practices.

The public in the United States also considered strong leadership from the school principal more important than did the public in most other countries (about 85 percent of the U.S. public gave it a rating of either "essential" or "very important"). A similar level of importance was attached to leadership from the school principal (head master) by the public in France (over 80 percent).

#### Importance of decision making at the school level

Compared to other countries, the public in the United States was much more supportive of school-level decision making (figure 28). For example, the U.S. public rated the following four decisions higher than the public in any other country: teacher selection and promotion, how the school budget is spent, teachers' salaries and working conditions, and what subjects are taught (table 6). In six countries (Belgium, Dermark, Finland, the Netherlands, Sweden, and the United Kingdom), decision making at the school level in the following three areas—teacher selection and promotion, spending of the school budget, and the way in which subjects are taught—was regarded as more important than school-level decision making regarding teachers' salaries and working conditions, the amount of time spent teaching each subject, and what subjects are taught. The public in all countries considered it relatively more important for schools to make decisions about how subjects are taught than decisions regarding what subjects are taught.

#### **Results**

he results presented in each of the following six sections expand on the key findings.

Importance of subjects

What is being taught in schools today is undergoing substantial scrutiny in many countries. It largely as a result of public dissatisfaction with educational outcomes, many countries are moving toward more challenging curricula. In countries where the school curriculum is conceived at the national level, several are revising their curricula, often with minimum and maximum amounts of time being specified for corecurriculum subjects. In other countries that do not have a national curriculum, interest is growing in the development of standards that express what students should learn. In all countries, there are concerns about whether the school curriculum is keeping pace with a fast-changing world. In addition, new approaches to subjects based on the accomplishment of minimum goals, acquisition of basic competencies, and attainment targets are increasingly replacing the traditional approach based on knowledge of different subjects.

Considerable public debate has arisen in many OECD countries because of the changes that are taking place in what schools are teaching. Some concerns involve the emphasis on specific subjects, in particular the range of subjects and the relative importance of different subjects. Other concerns focus more on the goals of education, with the traditional approach of transmitting knowledge contrasted with the need to prepare students for work and to develop their personal and social skills. The following findings from the survey provide information about how the public in different countries regard the importance of a range of subjects.

I Native language, foreign languages, and mathematics were viewed as important subjects in all countries. With one or two exceptions in each case, 70 percent or more of the public in each country rated these subjects as either essential or very important (figure 1). In nine countries, 85 percent or more of the public considered the teaching of native language as either essential or very important. For both mathematics and foreign languages, this level of support was found in six countries. Technical studies and the arts were rated as the subjects of least importance across countries. Less than 70 percent of the public in all countries rated these subjects as essential or very important.

<sup>9</sup> Center for Educational Research Innovation, Organization for Economic Co-operation and Development (1990). Curriculum Reform: An Overview of Trends, Paris: Author.

<sup>10.</sup> Most of the OECD countries covered by this report have a national curriculum to some degree.

However, three countries have no national curriculum-Finland, Switzerland, and the United States.

(Organization for Economic Co-operation and Development (1995). Public Expectations of the Final Stage of Compulsory Education. Paris: Author, Appendix 10.)

<sup>11.</sup> Organization for Economic Co-operation and Development (1995). Public Expectations of the Final Stage of Compulsory Education. Paris: Author, p. 31 and p. 49.

- I Mathematics was ranked higher by the U.S. public than by the public in any other country (figure 2). About 96 percent of the public in the United States gave mathematics a rating of either essential or very important. The same responses in other countries ranged from about 91 percent (Austria, Sweden, and the United Kingdom) to about 69 percent (the Netherlands).
- I The sciences were rated important by a higher percentage of the U.S. public compared with the public in any other country (figure 3). About 84 percent of public in the United States rated the sciences essential or very important compared with ratings in other countries that ranged from about 75 percent (Portugal) to about 46 percent (Dermark).
- I Native language was considered essential or very important by 70 percent or more of the public in all countries except Spain (figure 4). In Spain, about 67 percent of the public rated the teaching of native language essential or very important.
- I Instruction in foreign languages was rated essential or very important by about 85 percent of the public in six countries and by over about 70 percent of the public in all countries except in the United States (53 percent) and the United Kingdom (55 percent) (figure 5).
- I The public in almost all countries drew a sharp distinction between the importance of information technology and technical studies (figure 6). Information technology (e.g., computing and database management) was viewed as relatively more important than technical studies (e.g., metal shop and drafting) in all countries except Spain, where they were viewed as nearly the same.

**Table 1.**—Educational importance/priorities in each country<sup>1</sup> (The percentage of the public in each country who gave the subject listed a rating of either "essential" or "very important.")

Subject	United States	Austria	Belgium	Denmark	Finland	France	Netherlands	Portugal	Spain	Sweden	Switzerland	United Kingdom	Subject average
Mathematics	96	91	80	81	84	88	69	85	72	91	82	91	84
English/Native Language	92	91	86	85	77	97	90	90	67	93	84	86	87
Information Technology	86	78	77	55	69	69	75	74	65	63	71	71	71
The Sciences	84	67	57	46	52	63	64	75	65	64	63	65	64
Social Subjects	80	71	44	41	48	69	47	74	66	58	62	49	59
Education for Citizenship	77	64	66	46	34	67	41	72	66	69	65	36	59
Physical Education	62	73	63	38	61	50	41	69	52	54	67	40	56
Foreign Languages	53	90	88	79	87	87	85	84	71	87	77	55	79
The Arts	47	42	29	36	30	31	31	54	44	31	58	25	38
Technical Studies	36	60	53	_	38	47	42	65	63	37	52	56	50
Country Average	71	73	64	56	58	67	59	74	63	65	68	57	

<sup>&</sup>lt;sup>1</sup>Subjects are listed according to the priorities of the U.S. public.

<sup>-</sup>The importance of the subject "Technical Studies" was not asked for in Denmark.

Figure 1.—Educational importance/priorities in each country<sup>1</sup>

Subject	United States	Austria	Belgium	Denmark	Finland	France	Netherlands	Portugal	Spain	Sweden	Switzerland	United Kingdom
Mathematics	P	P	I	I	I	P	P	P	I	P	I	P
English/Native Language	P	P	P	P	I	P	P	P	i	P	I	P
Information Technology	P	I	I	i	i	i	I	I	i	i	I	I
The Sciences	I	i	i	i	i	i	i	I	i	i	i	i
Social Subjects	I	I	i	i	i	i	i	I	i	i	i	i
Education for Citizenship	I	i	i	i	i	i	i	I	i	i	i	i
Physical Education	i	I	i	i	i	i	i	i	i	i	i	i
Foreign Languages	i	P	P	I	P	P	P	i	I	P	I	i
The Arts	i	i	i	i	i	i	i	i	i	i	i	i
Technical Studies	i	i	i	_	i	i	i	i	i	i	i	i

 $<sup>^1</sup>$ Subjects are listed according to the priorities of the U.S. public.

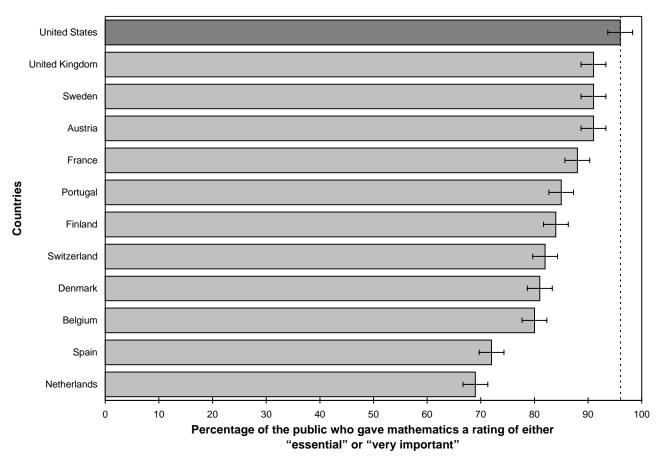
<sup>-</sup>The importance of the subject "Technical Studies" was not asked for in Denmark.

P Indicates that 85 percent or more of the public in this country gave the subject listed a rating of either "essential" or "very important."

I Indicates that 70 to 84 percent of the public in this country gave the subject listed a rating of either "essential" or "very important."

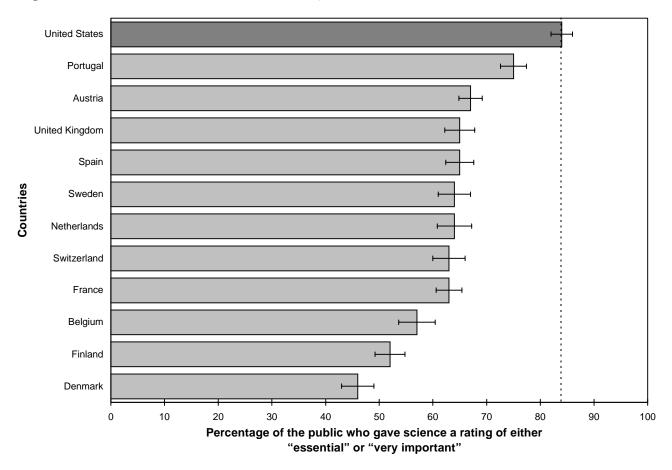
i Indicates that less than 70 percent of the public in this country gave the subject listed a rating of either "essential" or "very important."

Figure 2.—Mathematics as an educational priority



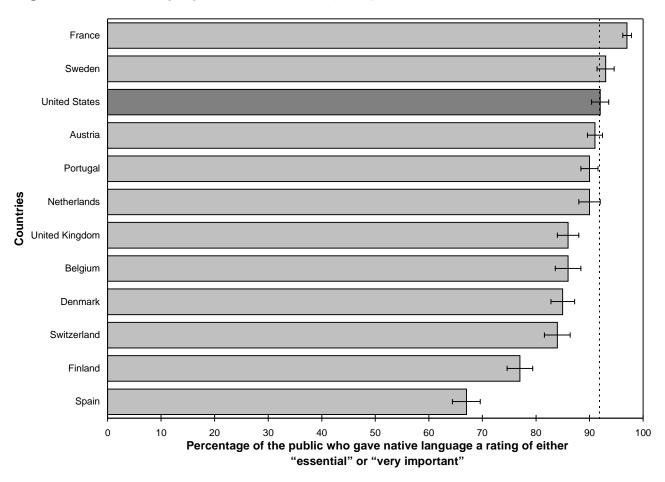
(The dotted line shows the percentage of the U.S. public who gave mathematics a rating of either "essential" or "very important." The whisker plots show the 95 percent confidence interval.)

Figure 3.—Science as an educational priority



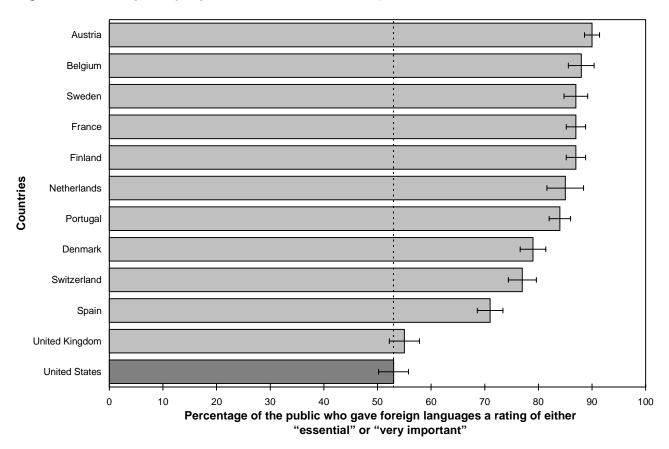
(The dotted line shows the percentage of the U.S. public who gave science a rating of either "essential" or "very important." The whisker plots show the 95 percent confidence interval.)

Figure 4.—Native language as an educational priority



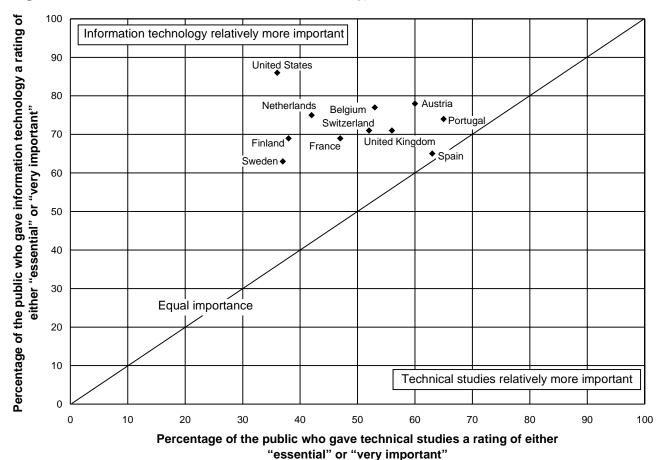
(The dotted line shows the percent of the U.S. public who gave native language a rating of either "essential" or "very important." The whisker plots show the 95 percent confidence interval.)

Figure 5.—Foreign language as an educational priority



(The dotted line shows the percentage of the U.S. public who gave foreign languages a rating of either "essential" or "very important." The whisker plots show the 95 percent confidence interval.)

Figure 6.—The importance of information technology and technical studies



### Importance of schools developing certain personal and social qualities and aptitudes in students

In addition to the importance of subjects, the public was asked about how important it is for schools to develop certain personal and social qualities and aptitudes in students (e.g., self-confidence, the desire to continue studies/training, being a good citizen, etc.). There was a high level of agreement in the different countries on the importance of most of the personal and social qualities covered by the survey. Since many of the qualities the public was asked to rate are not formally recognized in the curriculum, one might have expected the public to rate most qualities lower than subjects but, in most cases, individual personal and social qualities were rated higher. Clearly, the public views the goals of schools as broader than the teaching of subjects.

In countries that participated in the survey, the public appears to attach considerable importance to the acquisition by students of confidence in their own individual strengths and the preparation of students for working life. In almost all countries, the public considered the development by schools of students' self-confidence and the skills and knowledge they need to get a job or continue studies or training to be the most important qualities. This finding may reflect the public's concern in many countries about the relatively high unemployment rate among young people.

- In the United States, all qualities except one were rated as essential or very important by 80 percent or more of the public (table 2). Relatively less (about 67 percent) of the public in the United States thought developing an understanding of other countries was an essential or very important quality.
- I The development by schools of three personal and social qualities or aptitudes—self-confidence, the skills and knowledge needed to get a job, and the ability to live among people from different backgrounds—was considered essential or very important by 70 percent or more of the public in all countries (figure 7).
- I In ten countries, 85 percent or more of the public rated developing self-confidence essential or very important (figure 7).
- I The public in the United States held similar views to the public in several other countries on the importance of developing two qualities—self—confidence (figure 8) and the ability to live among people of different backgrounds (figure 9). In contrast, the U.S. public rated the importance of developing the skills and knowledge necessary to continue studies or training (figure 10) higher than the public in all other countries except Austria and Switzerland, and rated the importance of the skills and knowledge needed to get a job (figure 11) higher than the public in any other country.

**Table 2.**—Importance of qualities or aptitudes in each country<sup>1</sup> (The percentage of the public in each country who gave the quality listed a rating of either "essential" or "very important.")

Quality	United States	Austria	Belgium	Denmark	Finland	France	Netherlands	Portugal	Spain	Sweden	Switzerland	United Kingdom	Quality average
Skills/knowledge to get	94	91	84	75	80	91	80	84	77	84	89	90	85
a job Skills/knowledge to	94	91	04	75	60	91	60	04	77	04	09	90	65
continue studies/training	89	88	77	69	74	84	83	84	72	79	86	_	80
Self-confidence	89	93	90	87	88	93	90	81	75	90	93	87	88
Desire to continue													
studies/training	88	79	74	65	66	87	73	80	70	68	76	67	74
Being a good citizen	86	67	80	63	74	82	65	86	74	75	58	81	74
Lifestyle for good health	83	82	78	61	76	85	61	84	71	71	79	71	75
Live among people from different backgrounds	82	83	81	84	85	83	85	81	72	74	88	72	81
Understanding of other countries	67	71	61	61	61	64	63	70	65	60	74	48	64
Country Average	85	82	78	71	76	84	75	81	72	75	80	75	

 $<sup>^1</sup>$ Qualities are listed according to the priorities of the U.S. public.

<sup>—</sup>The importance of the subject "Skills/knowledge to continue studies/training" was not asked for in the United Kingdom. SOURCE: Organization for Economic Co-operation and Development (OECD), Education at a Glance, 1995.

Figure 7.—Importance of qualities or aptitudes in each country<sup>1</sup>

Quality	United States	Austria	Belgium	Denmark	Finland	France	Netherlands	Portugal	Spain	Sweden	Switzerland	United Kingdom
Skills/knowledge to get	T.	<b>.</b>	-	<del>-</del>	-	<b>.</b>	<b>-</b>	<b>-</b>	<b>-</b>	<del>-</del>	<b>.</b>	<b>.</b>
a job Skills/knowledge to continue studies/training	P	P	I	I	I	P	I	I	I	I	P P	P 
Self-confidence	P P	P P	P	P	P	P	P	I	I	P	P	— Р
Desire to continue	-	-	-	-	-	-	-	_	_	-	-	-
studies/training	P	I	I	i	i	P	I	I	I	i	I	i
Being a good citizen	P	i	I	i	I	I	i	P	I	I	i	I
Lifestyle for good health	I	I	I	i	I	P	i	I	I	I	I	I
Live among people from different backgrounds	I	I	I	I	P	I	P	I	I	I	P	I
Understanding of other countries	i	I	i	i	i	i	i	I	i	i	I	i

<sup>&</sup>lt;sup>1</sup>Qualities are listed according to the priorities of the U.S. public.

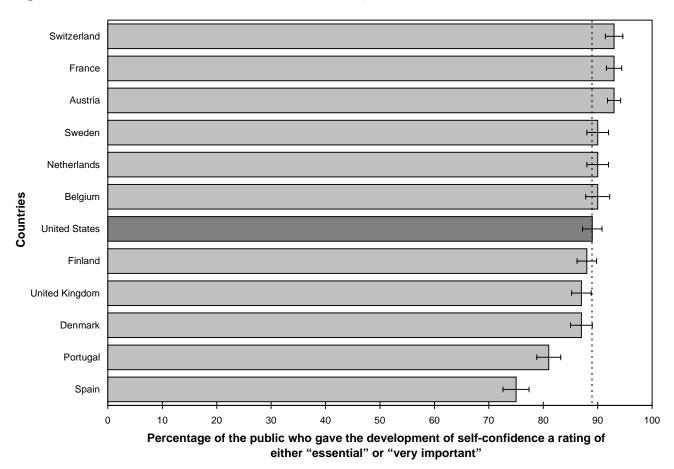
<sup>-</sup>The importance of the subject "Skills/knowledge to continue studies/training" was not asked for in the United Kingdom.

P Indicates that 85 percent or more of the public in this country gave the quality listed a rating of either "essential" or "very important."

I Indicates that 70 to 84 percent of the public in this country gave the quality listed a rating of either "essential" or "very important."

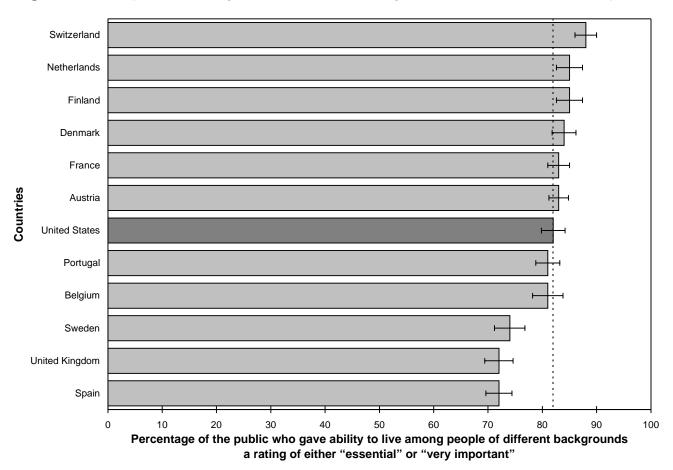
i Indicates that less than 70 percent of the public in this country gave the quality listed a rating of either "essential" or "very important."

Figure 8.—Self-confidence as an educational priority



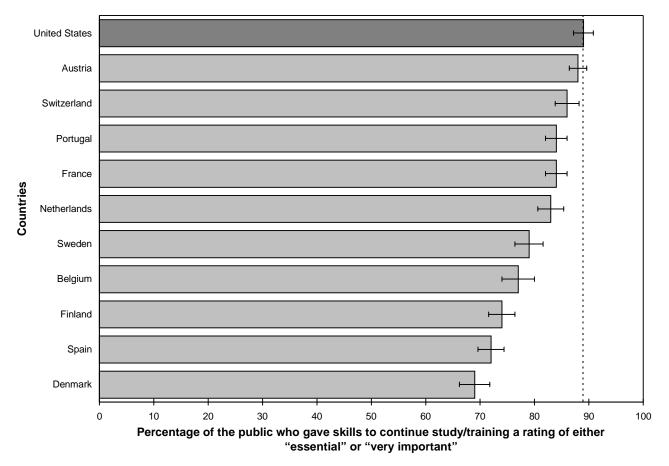
(The dotted line shows the percentage of the U.S. public who gave self-confidence a rating of either "essential" or "very important." The whisker plots show the 95 percent confidence interval.)

Figure 9.—Ability to live among people of different backgrounds as an educational priority



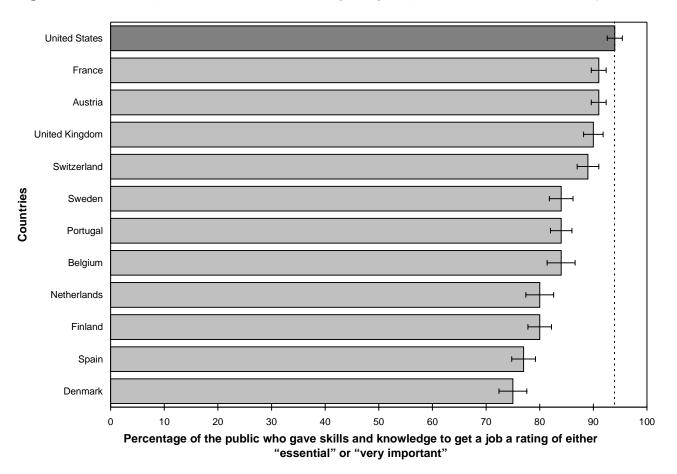
(The dotted line shows the percentage of the U.S. public who gave the ability to live among people of different backgrounds a rating of either "essential" or "very important." The whisker plots show the 95 percent confidence interval.)

**Figure 10.**—Development of skills and knowledge to continue studies or training as an educational priority



(The dotted line shows the percentage of the U.S. public who gave skills and knowledge to continue studies or training a rating of either "essential" or "very important." The whisker plots show the 95 percent confidence interval.)

Figure 11.—Development of skills and knowledge to get a job as an educational priority



(The dotted line shows the percentage of the U.S. public who gave skills and knowledge to get a job a rating of either "essential" or "very important." The whisker plots show the 95 percent confidence interval.)

#### Confidence that subjects are taught well

The public's confidence in whether subjects are being taught well in relation to their opinion about the importance of these subjects can be used to gauge how effectively the public thinks the school system is achieving priorities. Asking the public about the importance of subjects helps to reveal its expectations for the system. Its confidence in how well these subjects are being taught may indicate its level of satisfaction. Any gap between importance and confidence could be viewed as unfulfilled expectations, and may indicate where priorities should be given. For example, in the United States, the proportion of the public that considered the teaching of foreign languages essential or very important was the same as the proportion that considered that this subject was being taught well (about 53 percent). In contrast, about 96 percent of the U.S. public rated mathematics essential or very important, but only about 70 percent considered the subject was being taught well.

- I In five countries—Austria, Belgium, Finland, France, and Switzerland—70 percent or more of the public was very confident or fairly confident that at least half the subjects were being taught well (figure 12). In Portugal, Spain, Sweden, and the United Kingdom, less than 70 percent of the public were very confident or fairly confident that any of the subjects were being taught well.
- I The discrepancy between the importance of mathematics and the public's confidence that it was being taught well was greater in some countries than in others (figure 13). This difference was greatest for Sweden (about 91 percent and about 48 percent for importance and confidence, respectively). The difference between importance and confidence was similar in the United States, Portugal, Spain, and the United Kingdom (ranging from about 22 to about 28 percentage points) and larger than the difference found in other countries.
- I With the exception of Belgium and Finland, confidence that the native language was being taught well was lower than the feeling that native language was essential or very important (figure 14). Similar to mathematics, this difference was large in several countries, including the United States where the responses were about 92 percent and about 66 percent for importance and confidence, respectively.
- In seven of the twelve countries, confidence that the sciences were being taught well was higher than the feeling that this subject was essential or very important (figure 15). For the public in four countries, including the United States, confidence that the sciences were being taught well was substantially lower than the feeling that this subject was essential or very important.
- In the United States, the proportion of the public who was very confident or fairly confident that foreign languages were being taught well (about 53 percent) was about the same as the proportion who felt that this subject was essential or very important (figure 16).

**Table 3.**—Confidence that subjects are being taught well<sup>1</sup> (The percentage of the public in each country who gave the subject listed a rating of either "very confident" or "fairly confident.")

Subject	United States	Austria	Belgium	Denmark	Finland	France	Netherlands	Portugal	Spain	Sweden	Switzerland	United Kingdom	Subject average
Mathematics	70	85	85	82	76	92	71	57	50	48	84	64	72
Information Technology	67	64	66	64	57	77	53	47	33	24	68	65	57
English/Native Language	66	82	84	75	78	88	65	58	49	46	79	61	69
Social Subjects	66	77	72	69	71	87	59	59	49	30	76	62	65
Physical Education	64	71	54	66	59	78	50	49	35	23	78	63	58
The Sciences	64	78	80	77	72	86	71	59	44	32	79	65	67
Technical Studies	58	60	67	_	58	78	42	45	31	21	64	57	53
The Arts	56	68	47	67	53	62	39	48	29	17	64	49	50
Foreign Languages	53	78	78	82	76	84	73	60	40	42	75	50	66
Education for Citizenship	48	62	42	69	55	64	40	41	33	29	62	38	49
Country Average	61	73	68	72	66	80	56	52	39	31 <sup>2</sup>	73	57	

<sup>&</sup>lt;sup>1</sup>Subjects are listed according to the priorities of the U.S. public.

SOURCE: Organization for Economic Co-operation and Development (OECD), The General Public's Expectations of, and Confidence in, Education. April 1993.

<sup>&</sup>lt;sup>2</sup>Refer to the Technical Note section for a comment on the results for Sweden.

<sup>-</sup>Confidence in the teaching of the subject "Technical Studies" was not asked for in Denmark.

Figure 12.—Confidence that subjects are being taught well<sup>1</sup>

Subject	United States	Austria	Belgium	Denmark	Finland	France	Netherlands	Portugal	Spain	Sweden	Switzerland	United Kingdom
Mathematics	I	P	P	I	I	P	I	i	i	i	I	i
Information Technology	i	i	i	i	i	I	i	i	i	i	i	i
English/Native Language	i	I	I	I	I	P	i	i	i	i	I	i
Social Subjects	i	I	I	i	I	P	i	i	i	i	I	i
Physical Education	i	I	i	i	i	i	i	i	i	i	I	i
The Sciences	i	I	I	I	I	P	I	i	i	i	I	i
Technical Studies	i	i	i	_	i	I	i	i	i	i	i	i
The Arts	i	i	i	i	i	i	i	i	i	i	i	i
Foreign Languages	i	I	I	I	I	I	I	i	i	i	I	i
Education for Citizenship	i	i	i	i	i	i	i	i	i	i	i	i

<sup>&</sup>lt;sup>1</sup>Subjects are listed according to the priorities of the U.S. public.

SOURCE: Organization for Economic Co-operation and Development (OECD), The General Public's Expectations of, and Confidence in, Education, April 1993.

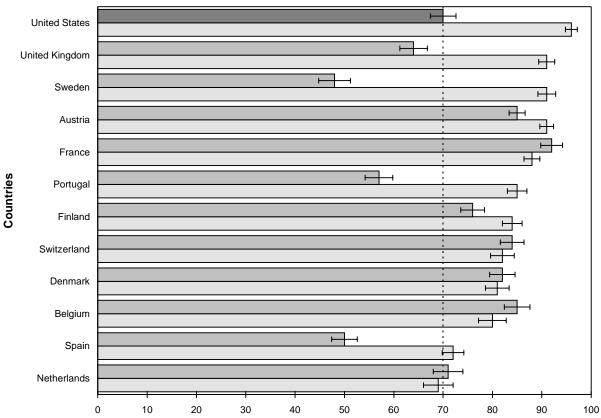
<sup>-</sup>Confidence in the teaching of the subject "Technical Studies" was not asked for in Dermark.

P Indicates that 85 percent or more of the public in this country gave the subject listed a rating of either "very confident" or "fairly confident."

I Indicates that 70 to 84 percent of the public in this country gave the subject listed a rating of either "essential" or "very important."

i Indicates that less than 70 percent of the public in this country gave the subject listed a rating of either "essential" or "very important."

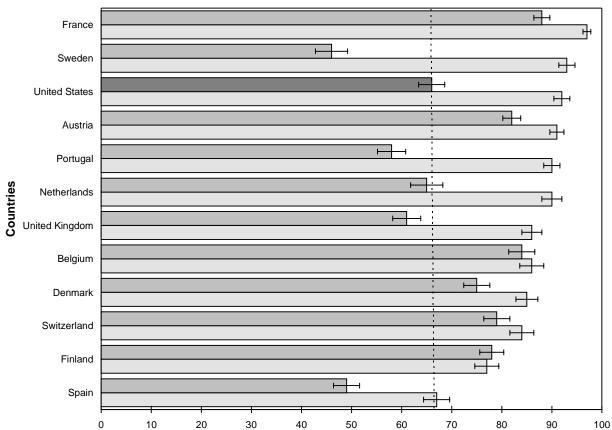
**Figure 13.**—Confidence that mathematics is being taught well compared to the importance of this subject



(The dark columns indicate confidence and the lighter columns indicate importance. The dotted line shows the percentage of the U.S. public who were either "very" or "fairly confident" that mathematics is being taught well. The whisker plots show the 95 percent confidence interval.)

SOURCES: Organization for Economic Co-operation and Development (OECD), Education at a Glance, 1995; and The General Public's Expectations of, and Confidence in, Education, April 1993.

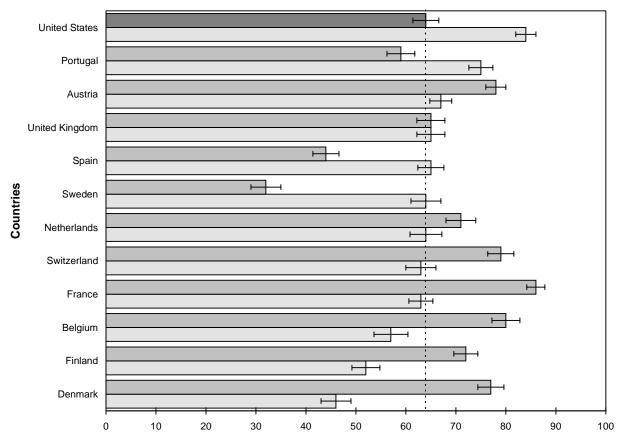
**Figure 14.**—Confidence that native language is being taught well compared to the importance of this subject



(The dark columns indicate confidence and the lighter columns indicate importance. The dotted line shows the percentage of the U.S. public who were either "very" or "fairly confident" that native language is being taught well. The whisker plots show the 95 percent confidence interval.)

SOURCES: Organization for Economic Co-operation and Development (OECD), Education at a Glance, 1995; and The General Public's Expectations of, and Confidence in, Education, April 1993.

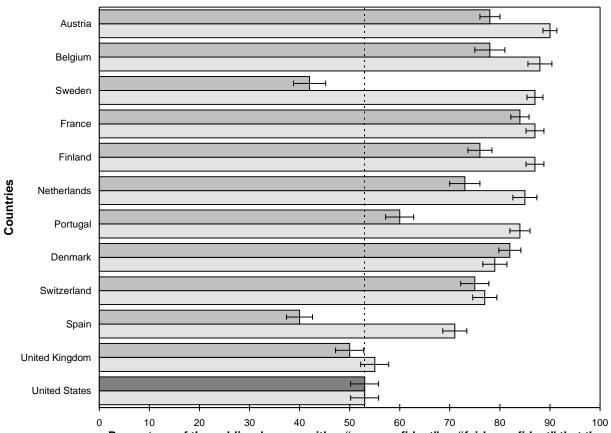
**Figure 15.**—Confidence that sciences are being taught well compared to the importance of this subject



(The dark columns indicate confidence and the lighter columns indicate importance. The dotted line shows the percentage of the U.S. public who were either "very" or "fairly confident" that sciences are being taught well. The whisker plots show the 95 percent confidence interval.)

SOURCES: Organization for Economic Co-operation and Development (OECD), Education at a Glance, 1995; and The General Public's Expectations of, and Confidence in, Education, April 1993.

**Figure 16.**—Confidence that foreign languages are being taught well compared to the importance of this subject



(The dark columns indicate confidence and the lighter columns indicate importance. The dotted line shows the percentage of the U.S. public who were either "very" or "fairly confident" that foreign languages are being taught well. The whisker plots show the 95 percent confidence interval.)

SOURCES: Organization for Economic Co-operation and Development (OECD), Education at a Glance, 1995; and The General Public's Expectations of, and Confidence in, Education, April 1993.

# Confidence that schools have a major effect on the development of certain personal and social qualities

Although the public in all countries considered the development of personal and social qualities important, they were much less likely to have confidence that schools have a major effect on the development of these qualities. Generally, the public's confidence that personal and social qualities were being developed well in the schools was even lower than their confidence in the teaching of subjects. The public was relatively more confident that some qualities over which schools have more direct control were being developed well, such as the desire to continue studies or training and the skills and knowledge needed to get a job. In contrast, confidence was less in the schools' role in developing personal and social qualities where schools have less direct control, such as the ability to live among people from different backgrounds.

- I In eight of the twelve countries, including the United States, less than 70 percent of the public were very confident or fairly confident that schools were developing any of the qualities well (figure 17). There were only two qualities—the skills and knowledge to continue studies or training and increasing the desire of students to continue studies or training—in which 70 percent or more of the public in any country were very confident or fairly confident that schools were developing them well.
- I In all countries except Dermark, the public's confidence that the skills and knowledge to continue studies and training were being developed well was lower than its feelings about the importance of this quality (figure 18).
- I The public's confidence that students' self-confidence was being developed well was substantially lower in all countries than the importance attached to this quality (figure 19). A similar observation applies to some of the other qualities, including the skills and knowledge needed to get a job (figure 20) and the ability to live among people from different backgrounds (figure 21).

**Table 4.**—Confidence that schools have a major effect on the development of certain qualities<sup>1</sup> (The percentage of the public in each country who gave the quality listed a rating of either "very confident" or "fairly confident.")

Quality	United States	Austria	Belgium	Denmark	Finland	France	Netherlands	Portugal	Spain	Sweden	Switzerland	United Kingdom	<b>Quality</b> average
Skills/knowledge to continue studies/training	69	70	66	78	67	69	66	53	37	28	75	_	62
Desire to continue studies/training	67	74	70	76	61	68	62	55	35	21	76	53	60
Skills/knowledge to get a job	63	62	56	68	44	50	46	47	31	17	66	54	50
Lifestyle for good health	60	51	47	50	53	56	28	51	32	14	54	38	45
Being a good citizen	59	59	50	66	53	57	37	53	32	18	51	38	48
Understanding of other countries	48	60	59	69	49	63	50	52	32	13	62	37	50
Self-confidence	47	51	52	63	35	61	42	51	30	10	53	46	45
Live among people from different backgrounds	47	59	52	68	41	68	49	52	35	10	61	39	48
Country Average	58	61	57	67	50	62	48	52	33	16²	62	44	

 $<sup>^{1}\!\</sup>text{Qualities}$  are listed according to the priorities of the U.S. public.

<sup>&</sup>lt;sup>2</sup>Refer to the Technical Notes section for a comment on the results for Sweden.

<sup>-</sup>Confidence in the quality "Skills/knowledge to continue studies/training" was not asked for in the United Kingdom.

SOURCE: Organization for Economic Co-operation and Development (OECD), Education at a Glance, 1995.

**Figure 17.**—Confidence that schools have a major effect on the development of certain qualities<sup>1</sup>

Quality	United States	Austria	Belgium	Denmark	Finland	France	Netherlands	Portugal	Spain	Sweden	Switzerland	United Kingdom
Skills/knowledge to continue studies/training	i	I	i	I	i	i	i	i	i	i	I	_
Desire to continue studies/training	i	I	I	I	i	i	i	i	i	i	I	i
Skills/knowledge to get a job	i	i	i	i	i	i	i	i	i	i	i	i
Lifestyle for good health	i	i	i	i	i	i	i	i	i	i	i	i
Being a good citizen Understanding of other	i	i	i	i	i	i	i	i	i	i	i	i
countries	i	i	i	i	i	i	i	i	i	i	i	i
Self-confidence	i	i	i	i	i	i	i	i	i	i	i	i
Live among people from different backgrounds	i	i	i	i	i	i	i	i	i	i	i	i

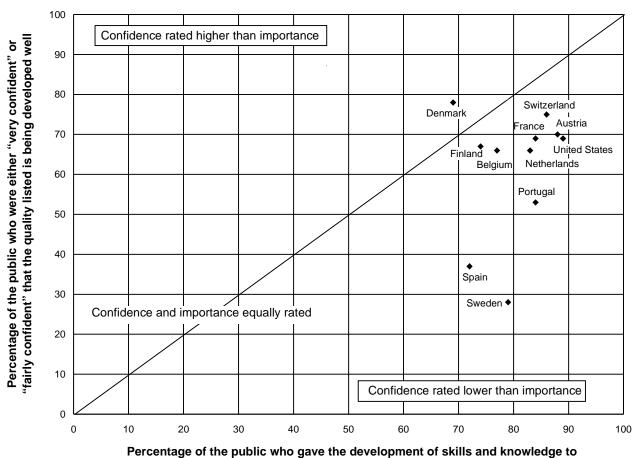
<sup>&</sup>lt;sup>1</sup>Qualities are listed according to the priorities of the U.S. public.

 $<sup>-</sup> Confidence \ in \ the \ quality \ ``Skills/knowledge \ to \ continue \ studies/training'' \ was \ not \ asked \ for \ in \ the \ United \ Kingdom.$ 

I Indicates that 70 to 84 percent of the public in this country gave the quality listed a rating of either "essential" or "very important."

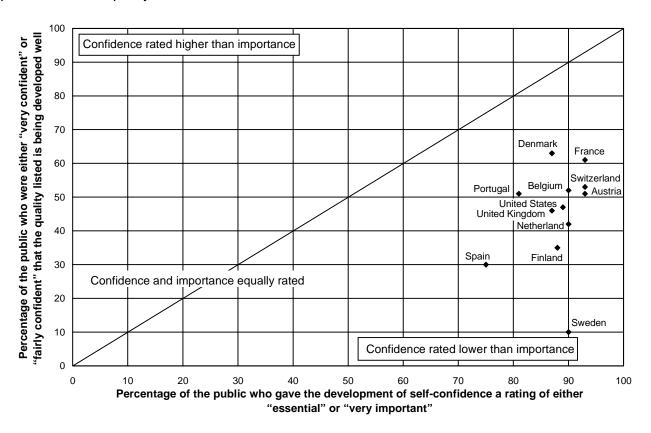
i Indicates that less than 70 percent of the public in this country gave the quality listed a rating of either "essential" or "very important."

**Figure 18.**—Confidence that skills/knowledge to continue studies/training are being developed well compared to the importance of this quality



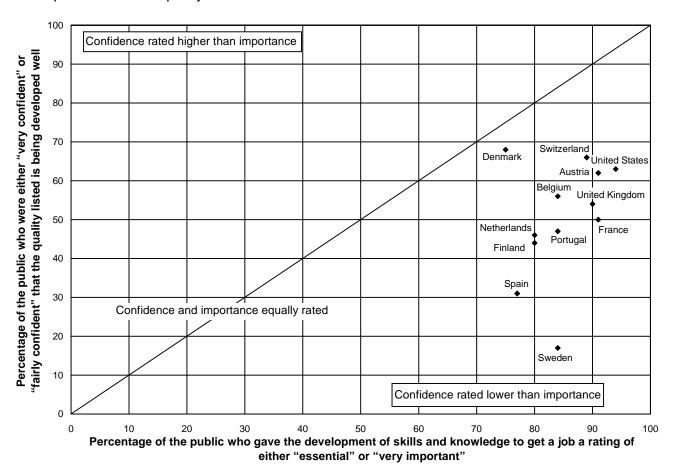
continue study or training a rating of either "essential" or "very important"

**Figure 19.**—Confidence that self-confidence is being developed well compared to the importance of this quality



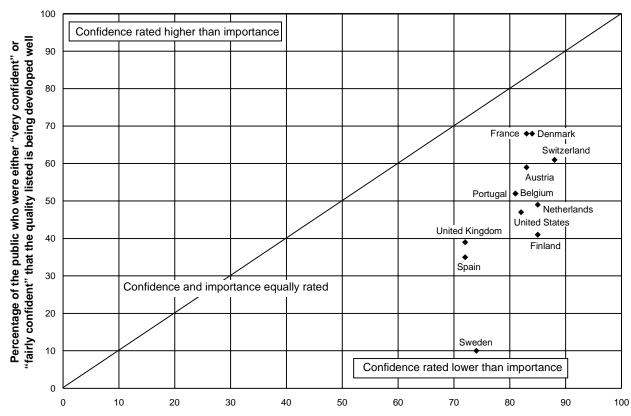
SOURCE: Organization for Economic Co-operation and Development (OECD), Education at a Glance, 1995. NOIE: Refer to the Technical Note section for a comment on the results for Sweden.

**Figure 20.**—Confidence that skills/knowledge to get a job are being developed well compared to the importance of this quality



SOURCE: Organization for Economic Co-operation and Development (OECD), Education at a Glance, 1995. NOTE: Refer to the Technical Note section for a comment on the results for Sweden.

**Figure 21.**—Confidence that the ability to live among people from different backgrounds is being developed well compared to the importance of this quality



Percentage of the public who gave the development of the ability to live among people from different backgrounds a rating of either "essential" or "very important"

SOURCE: Organization for Economic Co-operation and Development (OECD), Education at a Glance, 1995.

NOTE: Refer to the Technical Note section for a comment on the results for Sweden.

### Important practices to emphasize in order for schools to achieve their goals

In most OEOD countries increasing importance is being placed on activities at the school level, such as control over budgets. <sup>12</sup> Survey respondents were asked to select practices they felt were important for schools to emphasize in order for them to achieve their goals. Their responses to this question help illustrate how the public expects schools to be effective. There was a high level of agreement across countries on the importance of some practices, but wide differences of views on others. There was general agreement that keeping parents well informed and involved, helping with learning difficulties, and career advice and guidance were important practices to emphasize. In some countries, the public felt that maintaining discipline and strong leadership from the school principal were also important.

- I Keeping parents well informed and involved and helping with learning difficulties were regarded as essential or very important practices for secondary schools to emphasize in order to achieve their goals by 70 percent or more of the public in all countries (figure 22). The public in most countries regarded a wide range of subjects taught and the regular assignment of homework as less important practices to emphasize.
- I In most countries there were at least two practices that 85 percent or more of the public viewed as essential or very important (figure 22). Four practices received this level of support among the U.S. public-keeping parents well informed and involved, maintaining discipline, helping with learning difficulties, and strong leadership from the school principal.
- I The public in the United States rated keeping parents well informed and involved (figure 23) as more important than the public in any other country. About 95 percent of the U.S. public rated this practice as essential or very important compared to about 88 percent in Switzerland and about 71 percent in Finland.
- I Strong leadership from the school principal was regarded as essential or very important by a large proportion of the public in the United States (about 85 percent). In contrast, less than 50 percent of the public in Austria, Dermark, Finland, and Spain viewed strong leadership from the school principal as needing to be emphasized in order for a school to achieve its goals (figure 24).
- I With the exception of Dermark, 70 percent or more of the public in each country also considered career advice and guidance as an essential or very important practice to emphasize (figure 26).

<sup>12.</sup> Organization for Economic Co-operation and Development (1995). Public Expectation of the Final Stage of Compulsory Education. Paris: Author, p. 47.

**Table 5.**—Priorities in school practices in each country<sup>1</sup> (The percentage of the public in each country who gave the practice listed a rating of either "essential" or "very important.")

Practice	United States	Austria	Belgium	Denmark	Finland	France	Netherlands	Portugal	Spain	Sweden	Switzerland	United Kingdom	Practice average
Keeping parents well informed and involved	95	85	85	74	71	76	83	85	74	79	88	85	82
Maintaining discipline	93	72	81	56	90	89	69	78	60	78	67	88	74
Helping with learning difficulties	92	91	92	81	87	94	92	86	75	88	92	92	89
Strong leadership from principal	85	47	73	46	39	82	61	68	37	61	56	74	61
Careers advice and guidance	84	92	76	66	73	93	91	90	71	76	92	84	80
Wide range of subjects taught	79	69	73	51	27	70	67	38	55	47	71	69	60
Regular homework	78	57	58	39	70	57	60	66	38	49	52	63	57
Country Average	87	73	77	59	65	76	73	72	59	68	73	79	

 $<sup>^{1}\!\</sup>text{Practices}$  are listed according to the priorities of the U.S. public.

Figure 22.—Priorities in school practices in each country<sup>1</sup>

Practice	United States	Austria	Belgium	Denmark	Finland	France	Netherlands	Portugal	Spain	Sweden	Switzerland	United Kingdom
Keeping parents well informed and involved	P	P	Р	I	I	I	I	P	I	I	P	P
Maintaining discipline	P	I	I	i	P	P	i	I	i	I	i	P
Helping with learning difficulties	P	Р	Р	I	Р	Р	P	P	I	Р	Р	P
Strong leadership from principal	P	i	I	i	i	I	i	i	i	i	i	I
Careers advice and guidance	I	Р	I	i	I	P	P	P	I	I	P	I
Wide range of subjects taught	I	i	I	i	i	I	i	i	i	i	I	i
Regular homework	I	i	i	i	I	i	i	i	i	i	i	i

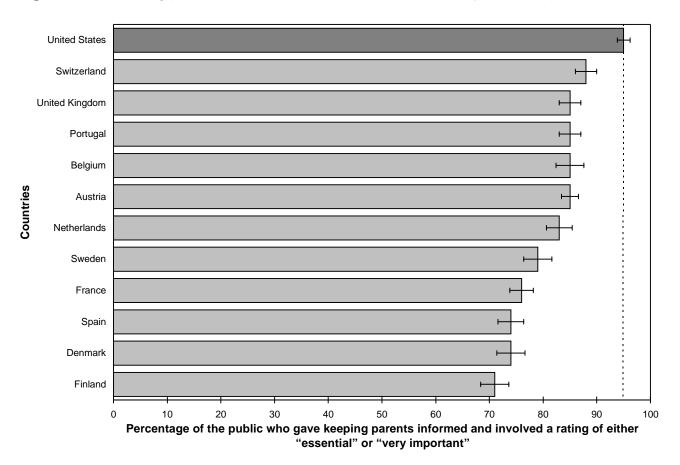
 $<sup>^{1}\!\</sup>text{Practices}$  are listed according to the priorities of the U.S. public.

P Indicates that 85 percent or more of the public in this country gave the practice listed a rating of either "essential" or "very important."

I Indicates that 70 to 84 percent of the public in this country gave the practice listed a rating of either "essential" or "very important."

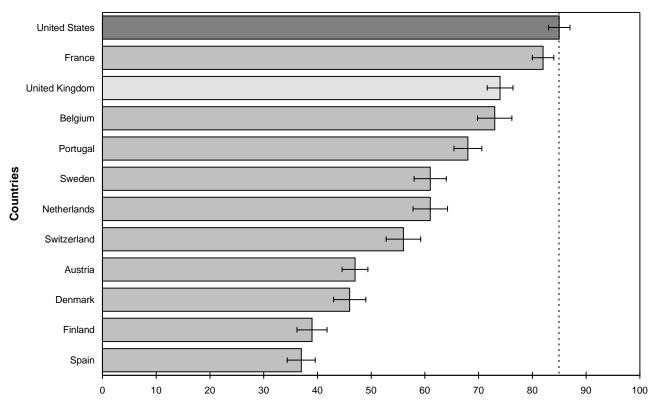
i Indicates that less than 70 percent of the public in this country gave the practice listed a rating of either "essential" or "very important."

Figure 23.—Keeping parents well informed and involved as a priority in school practices



(The dotted line shows the percentage of the U.S. public who gave keeping parents well informed and involved a rating of either "essential" or "very important." The whisker plots show the 95 percent confidence interval.) SOURCE: Organization for Economic Co-operation and Development (OECD), Education at a Glance, 1995.

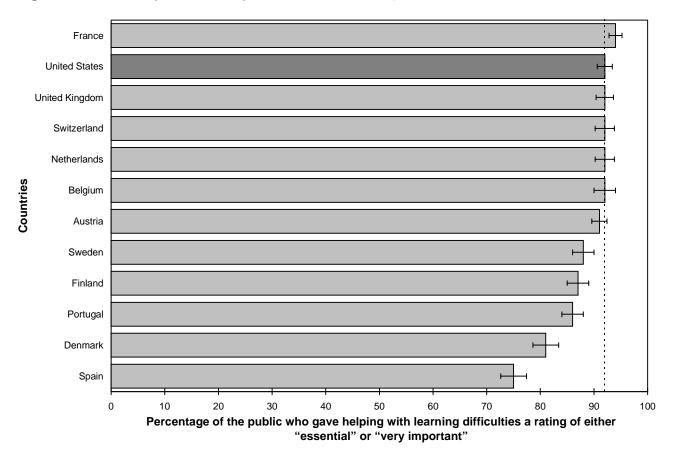
Figure 24.—Strong leadership from the principal as a priority in school practices



Percentage of the public who gave strong leadership from principal a rating of either "essential" or "very important"

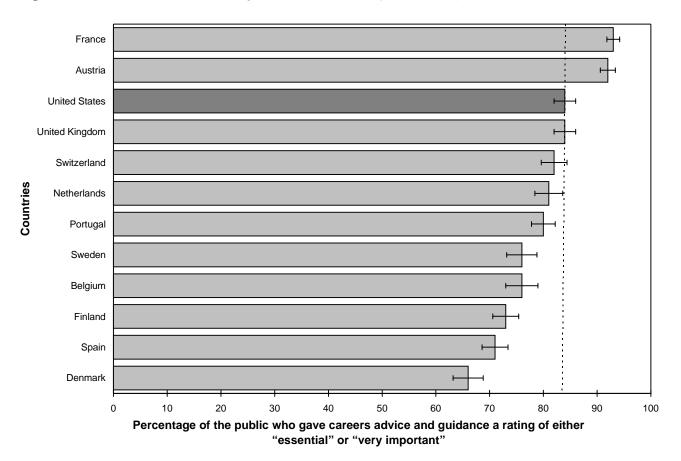
(The dotted line shows the percentage of the U.S. public who gave strong leadership from principal a rating of either "essential" or "very important." The whisker plots show the 95 percent confidence interval.)

Figure 25.—Helping with learning difficulties as a priority in school practices



(The dotted line shows the percentage of the U.S. public who gave helping with learning difficulties a rating of either "essential" or "very important." The whisker plots show the 95 percent confidence interval.)

Figure 26.—Careers advice and guidance as a priority in school practices



(The dotted line shows the percentage of the U.S. public who gave careers advice and guidance a rating of either "essential" or "very important." The whisker plots show the 95 percent confidence interval.)

SOURCE: Organization for Economic Co-operation and Development (OECD), Education at a Glance, 1995.

#### Importance of decision making at the school level

In many OFOD countries, regardless of whether control of their systems is centralized or decentralized, major efforts are under way to increase the decision-making authority of schools. <sup>13</sup> Schools are being given greater autonomy and are being made more accountable for results. <sup>14</sup> The U.S. public places more importance on decision making at the school level than the public in other OFOD countries. The majority of the public in the United States considered it very important for all the decisions that were queried to be made by the school itself. In most other countries, less than half the public felt this way for any of the decisions.

The direction in which policy regarding school autonomy is moving in most countries appears to be supported by the survey results. Schools in most countries are obtaining more autonomy in budgeting, personnel selection, and curriculum development. <sup>15</sup> These are the areas that received the most support from the public. Regarding curriculum development, there was broader public support for how subjects are taught than for what subjects are taught or the amount of time devoted to them. Despite the trend toward greater school autonomy, the two latter decisions are still made centrally, at least for some subjects, in most OECD countries. <sup>16</sup>

- I Teacher selection and promotion, how the school budget is spent, and how subjects are taught were decisions that about 50 percent or more of the public in three or more countries rated as very important for schools to make (table 6).
- In the United States, 50 percent or more of the public regarded it as very important that each of the decisions identified be made by the individual school (figure 27). In France, four of the six decisions were rated high by 50 percent or more of the public, and in Portugal this was the case for three of the six decisions. In seven countries, none of the decisions listed was regarded as very important by 50 percent or more of the respondents.
- In some countries, such as France, Sweden, and the Netherlands, the public made substantial distinctions between what decisions they consider important for schools to make (figure 28). In contrast, the public in the United States and Spain made fewer distinctions.
- I In five countries, there was at least one decision that 50 percent or more of the public thought important to be made by the school itself (figure 28).

15. Organization for Economic Co-operation and Development (1995). Public Expectations of the Final Stage of Compulsory Education. Paris: Author, p. 47.

<sup>13.</sup> Husen, T., Tuijmman, A. and Halls, W. (1992). Schooling in Modern European Society. Oxford: Pergamon, pp. 85-86.

<sup>14.</sup> Ibid, p. 85.

<sup>16.</sup> Organization for Economic Co-operation and Development (1995). Public Expectations of the Final Stage of Compulsory Education. Paris: Author, pp. 48-49.

I In all countries, the public considered it relatively more important for schools to make decisions about how subjects are taught than decisions regarding what subjects are taught (figure 29).

**Table 6.**—Importance of decision making at the school level¹ (The percentage of the public in each country who gave the topic listed a rating of "very important.")

Topic	United States	Austria	Belgium	Denmark	Finland	France	Netherlands	Portugal	Spain	Sweden	Switzerland	United Kingdom	Topic average
Teacher selection and promotion	67	31	39	30	30	59	47	51	20	43	26	49	41
·													
How the school budget is spent	64	32	36	34	36	50	31	55	19	50	22	56	40
How subjects are taught	60	36	41	31	32	56	35	54	19	37	32	49	40
Teachers' salaries and working conditions	57	18	26	12	19	43	24	36	13	17	14	32	33
Amount of time spent teaching each subject	56	27	27	16	23	51	22	49	16	24	21	43	31
What subjects are taught	53	31	22	20	16	34	15	44	13	23	18	39	27
Country Average	60	29	32	33	31	49	29	48	17	32	22	45	

<sup>&</sup>lt;sup>1</sup>Topics are listed according to the priorities of the U.S. public.

Figure 27.—Importance of decision making at the school level<sup>1</sup>

Topic Teacher selection and	United States	Austria	Belgium	Denmark	Finland	France	Netherlands	Portugal	Spain	Sweden	Switzerland	United Kingdom
promotion	P	i	i	i	i	I	i	I	i	i	i	i
How the school budget is spent	I	i	i	i	i	I	i	I	i	I	i	I
How subjects are taught	I	i	i	i	i	I	i	I	i	i	i	i
Teachers' salaries and working conditions	I	i	i	i	i	i	i	i	i	i	i	i
Amount of time spent teaching each subject	I	i	i	i	i	I	i	i	i	i	i	i
What subjects are taught	I	i	i	i	i	i	i	i	i	i	i	i

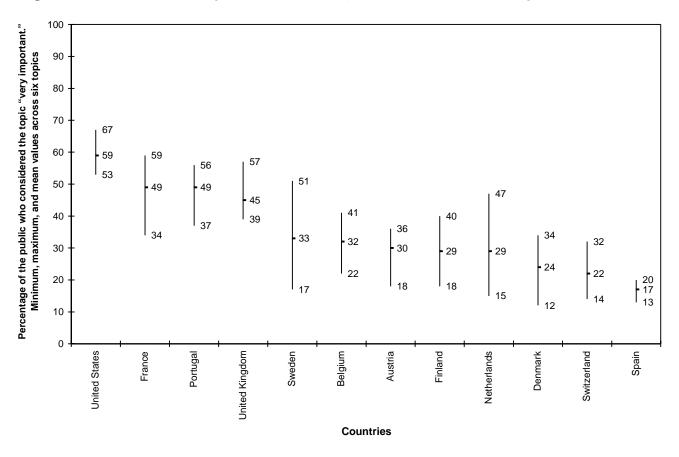
<sup>&</sup>lt;sup>1</sup>Topics are listed according to the priorities of the U.S. public.

P Indicates that 67 percent or more of the public in this country gave the topic listed a rating of "very important."

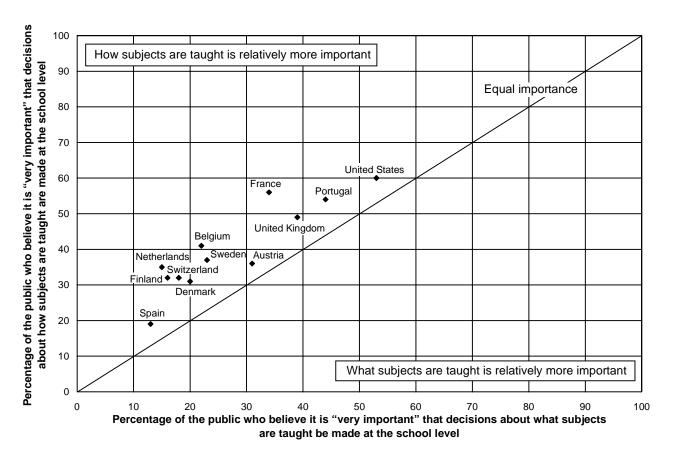
I Indicates that 50 to 66 percent of the public in this country gave the topic listed a rating of "very important."

 $i \quad \textit{Indicates that less than 50 percent of the public in this country gave the topic listed a rating of "very important."\\$ 

Figure 28.—Variation among countries in the importance of decision making at the school level



**Figure 29.**—Importance of how subjects are taught compared to the importance of what subjects are taught



#### Conclusion

erhaps the most surprising results from this survey are the expectations of the public in different OECD countries regarding the importance of the schools' role in the development of students' personal and social qualities. In the United States, for example, three personal and social qualities were rated higher in importance than all subjects except methematics, native language, and information

technology. All eight personal and social qualities were rated higher in importance than foreign larguages, the arts, and technical studies. In several countries (i.e., Belgium, Dermark, Finland, France, and Portugal) the schools' role in developing seven of the eight personal and social qualities was considered more important than several subjects schools teach, including the sciences, social subjects, education for citizenship, physical education, the arts, and technical studies. Clearly, for the public, it is important for schools to do more than just teach subjects. However, compared with their confidence in teaching of subjects, the public has less confidence that schools can develop personal and social qualities well.

Reflecting this lack of confidence, there is general support from the public for several of the reform efforts under way in many OECD countries. With regard to curriculum development, for instance, the public in most countries view new subjects (e.g., information technology) and a wider range of topics (e.g., education for citizenship) as important as some of the traditional academic subjects. Most OECD countries have given or are giving greater autonomy to schools in three important areas budgeting, staff selection, and teaching methods. <sup>17</sup> It is perhaps no accident that these are the areas with the most public support for school autonomy.

Public surveys dealing with the condition and character of school education in the United States, sponsored by organizations such as Public Agenda<sup>18</sup> and Phi Delta Kappa, <sup>19</sup> indicate that the U.S. public has several concerns about its public schools. By revealing attitudes toward secondary education in other countries, this survey illustrates that the U.S. public is not alone in its concerns, which include, for example, the lack of confidence that important subjects are taught well and the lack of confidence that schools have a major impact on the development of personal and social qualities in students.

<sup>17.</sup> Organization for Economic Co-operation and Development (1995). Public Expectations of the Final Stage of Compulsory Education. Paris: Author, p. 47.

<sup>18.</sup> Public Agenda (1994). First Things First: What Americans Expect from the Public Schools.

<sup>19.</sup> Phi Delta Kappan (September 1994). The 26th Annual Phi Delta Kappa/Gallup Poll of the Public's Attitudes Toward the Public Schools.

The U.S. public also holds some views that stand apart from those held in most other countries. As the world becomes increasingly competitive, it is noteworthy that the public in the United States—much more so than the public in many other countries—view mathematics, science, and information technology as of special importance. However, compared with the public in most countries, the U.S. public does not rate the importance of foreign languages very highly. Also, Americans are even more prepared than their European counterparts to give schools autonomy and to place greater importance on strong leadership from the school principal.

#### **Technical Note**

In table 3 (and related figures, pp. 36-41) and table 4 (and related figures, pp. 44-49) the level of confidence in Sweden appears substantially lower than in other countries. The results tabulated in tables 3 and 4 included those who responded "very confident" or "fairly confident" and excluded those who responded "not very confident," "not at all confident," or "not sure either way." The Swedish representative of Network D has pointed out that the level of confidence in Sweden may appear low because the translation of "not very confident" in the Swedish questionnaire was quite similar to "fairly confident." Thus, some respondents who were (fairly) confident that subjects are well taught or were (fairly) confident that schools have a major effect on the development of students' personal and social qualities were excluded from these tabulations. However, the Swedish representative reported that if those who responded "quite confident" are included with those who responded "fairly confident," the level of confidence is still low.

## **Standard Error Tables**

**Table 7.**—Standard errors for educational importance/priorities in each country<sup>1</sup> (The percentage of the public in each country who gave the subject listed a rating of either "essential" or "very important.")

Subject	United States	Austria	Belgium	Denmark	Finland	France	Netherlands	Portugal	Spain	Sweden	Switzerland	United Kingdom
Mathematics	0.6	0.7	1.4	1.2	1.0	0.8	1.5	1.0	1.2	1.0	1.2	0.8
English/Native Language	8.0	0.7	1.2	1.1	1.2	0.4	1.0	0.8	1.3	0.8	1.2	1.0
Information Technology	1.0	1.0	1.5	1.5	1.3	1.1	1.4	1.2	1.3	1.5	1.4	1.3
The Sciences	1.0	1.1	1.7	1.5	1.4	1.2	1.6	1.2	1.3	1.5	1.5	1.4
Social Subjects	1.1	1.1	1.7	1.5	1.4	1.2	1.6	1.2	1.3	1.6	1.6	1.4
Education for Citizenship	1.2	1.1	1.7	1.5	1.3	1.2	1.6	1.3	1.3	1.5	1.5	1.4
Physical Education	1.4	1.1	1.7	1.4	1.4	1.3	1.6	1.3	1.3	1.6	1.5	1.4
Foreign Languages	1.4	0.7	1.2	1.2	0.9	0.9	1.7	1.0	1.2	1.1	1.3	1.4
The Arts	1.4	1.2	1.6	1.4	1.3	1.2	1.5	1.4	1.3	1.5	1.6	1.2
Technical Studies	1.3	1.2	1.8		1.4	1.3	1.6	1.3	1.3	1.5	1.6	1.4

<sup>&</sup>lt;sup>1</sup>Subjects are listed according to the priorities of the U.S. public.

<sup>-</sup>The importance of the subject "Technical Studies" was not asked for in Denmark.

**Table 8.**—Standard errors for the importance of qualities or aptitudes in each country<sup>1</sup> (The percentage of the public in each country who gave the quality listed a rating of either "essential" or "very important.")

Quality	United States	Austria	Belgium	Denmark	Finland	France	Netherlands	Portugal	Spain	Sweden	Switzerland	United Kingdom
Skills/knowledge to get a job	0.7	0.7	1.3	1.3	1.1	0.7	1.3	1.0	1.1	1.1	1.0	0.9
Skills/knowledge to continue studies/training	0.9	0.8	1.5	1.4	1.2	1.0	1.2	1.0	1.2	1.3	1.1	_
Self-confidence	0.9	0.6	1.1	1.0	0.9	0.7	1.0	1.1	1.2	1.0	8.0	0.9
Desire to continue studies/training	1.0	1.0	1.5	1.4	1.3	0.9	1.5	1.1	1.2	1.5	1.4	1.3
Being a good citizen	1.0	1.1	1.4	1.4	1.2	1.0	1.6	1.0	1.2	1.4	1.6	1.1
Lifestyle for good health	1.1	0.9	1.5	1.4	1.2	0.9	1.6	1.0	1.2	1.4	1.3	1.3
Live among people from different backgrounds	1.1	0.9	1.4	1.1	1.0	1.0	1.2	1.1	1.2	1.4	1.0	1.3
Understanding of other countries	1.3	1.1	1.7	1.5	1.4	1.2	1.6	1.3	1.3	1.5	1.4	1.4

<sup>&</sup>lt;sup>1</sup>Qualities are listed according to the priorities of the U.S. public.

<sup>—</sup>The importance of the quality "Skills/knowledge to continue studies/training" was not asked for in the United Kingdom. SOURCE: Organization for Economic Co-operation and Development (OECD), The General Public's Expectations of, and Confidence in, Education. April 1993.

**Table 9.**—Standard errors for confidence that subjects are being taught well<sup>1</sup> (The percentage of the public in each country who gave the subject listed a rating of either "very confident" or "fairly confident.")

Subject	United States	Austria	Belgium	Denmark	Finland	France	Netherlands	Portugal	Spain	Sweden	Switzerland	United Kingdom
Mathematics	1.3	0.8	1.3	1.1	1.2	1.1	1.5	1.4	1.3	1.6	1.2	1.4
Information Technology	1.3	1.1	1.7	1.4	1.4	1.1	1.6	1.4	1.3	1.3	1.5	1.4
English/Native Language	1.3	0.9	1.3	1.3	1.2	8.0	1.6	1.4	1.3	1.6	1.3	1.4
Social Subjects	1.3	1.0	1.6	1.4	1.3	0.9	1.6	1.4	1.3	1.5	1.4	1.4
Physical Education	1.3	1.1	1.8	1.4	1.4	1.1	1.6	1.4	1.3	1.3	1.3	1.4
The Sciences	1.3	1.0	1.4	1.3	1.2	0.9	1.5	1.4	1.3	1.5	1.3	1.4
Technical Studies	1.4	1.2	1.7	_	1.4	1.1	1.6	1.4	1.2	1.3	1.5	1.4
The Arts	1.4	1.1	1.8	1.4	1.4	1.3	1.6	1.4	1.2	1.2	1.5	1.4
Foreign Languages	1.4	1.0	1.5	1.1	1.2	0.9	1.5	1.4	1.3	1.6	1.4	1.4
Education for Citizenship	1.4	1.2	1.7	1.4	1.4	1.2	1.6	1.4	1.3	1.4	1.6	1.4

<sup>&</sup>lt;sup>1</sup>Subjects are listed according to the priorities of the U.S. public.

<sup>-</sup>Confidence in the teaching of the subject "Technical Studies" was not asked for in Denmark.

**Table 10.**—Standard errors for confidence that schools have a major effect on the development of certain qualities<sup>1</sup> (The percentage of the public in each country who gave the quality listed a rating of either "very confident" or "fairly confident.")

Quality	United States	Austria	Belgium	Denmark	Finland	France	Netherlands	Portugal	Spain	Sweden	Switzerland	United Kingdom
Skills/knowledge to continue studies/training	1.3	1.1	1.7	1.2	1.3	1.2	1.5	1.4	1.3	1.4	1.4	_
Desire to continue studies/training	1.3	1.1	1.6	1.3	1.4	1.2	1.6	1.4	1.3	1.3	1.4	1.4
Skills/knowledge to get a job	1.3	1.2	1.7	1.4	1.4	1.3	1.6	1.4	1.2	1.2	1.5	1.4
Lifestyle for good health	1.4	1.2	1.8	1.5	1.4	1.3	1.5	1.4	1.2	1.1	1.6	1.4
Being a good citizen	1.4	1.2	1.8	1.4	1.4	1.3	1.6	1.4	1.3	1.2	1.6	1.4
Understanding of other countries	1.4	1.2	1.7	1.4	1.4	1.2	1.6	1.4	1.2	1.0	1.6	1.4
Self-confidence	1.4	1.2	1.8	1.4	1.3	1.3	1.6	1.4	1.2	0.9	1.6	1.4
Live among people from different backgrounds	1.4	1.2	1.8	1.4	1.4	1.2	1.6	1.4	1.3	1.0	1.6	1.4

 $<sup>^1</sup>$ Qualities are listed according to the priorities of the U.S. public.

<sup>-</sup>Confidence in the quality "Skills/knowledge to continue studies/training" was not asked for in the United Kingdom.

SOURCE: Organization for Economic Co-operation and Development (OECD), The General Public's Expectations of, and Confidence in, Education. April 1993.

**Table 11.**—Standard errors for priorities in school practices in each country<sup>1</sup> (The percentage of the public in each country who gave the practice listed a rating of either "essential" or "very important.")

Practice	United States	Austria	Belgium	Denmark	Finland	France	Netherlands	Portugal	Spain	Sweden	Switzerland	United Kingdom
Keeping parents well informed and involved	0.6	0.8	1.3	1.3	1.3	1.1	1.2	1.0	1.2	1.3	1.0	1.0
Maintaining discipline	0.7	1.1	1.4	1.5	0.9	0.8	1.5	1.2	1.3	1.3	1.5	0.9
Helping with learning difficulties	0.7	0.7	1.0	1.2	0.9	0.6	0.9	1.0	1.2	1.0	0.9	8.0
Strong leadership from principal	1.0	1.2	1.6	1.5	1.4	1.0	1.6	1.3	1.3	1.5	1.6	1.2
Careers advice and guidance	1.0	0.7	1.5	1.4	1.2	0.6	1.3	1.1	1.2	1.4	1.2	1.0
Wide range of subjects taught	1.1	1.1	1.6	1.5	1.2	1.2	1.5	1.4	1.3	1.6	1.4	1.3
Regular homework	1.2	1.2	1.7	1.4	1.3	1.3	1.6	1.3	1.3	1.6	1.6	1.4

 $<sup>^1</sup>$ Practices are listed according to the priorities of the U.S. public.

**Table 12.**—Standard errors for importance of decision making at the school level<sup>1</sup> (The percentage of the public in each country who gave the topic listed a rating of "very important.")

Торіс	United States	Austria	Belgium	Denmark	Finland	France	Netherlands	Portugal	Spain	Sweden	Switzerland	United Kingdom
Teacher selection and promotion	1.3	1.1	1.7	1.4	1.3	1.3	1.6	1.4	1.1	1.6	1.4	1.4
How the school budget is spent	1.3	1.1	1.7	1.4	1.3	1.3	1.5	1.4	1.0	1.6	1.3	1.4
How subjects are taught	1.4	1.1	1.7	1.4	1.3	1.3	1.6	1.4	1.0	1.5	1.5	1.4
Teachers' salaries and working conditions	1.4	0.9	1.5	1.0	1.1	1.3	1.4	1.3	0.9	1.2	1.1	1.3
Amount of time spent teaching each subject	1.4	1.1	1.6	1.1	1.2	1.3	1.4	1.4	1.0	1.3	1.3	1.4
What subjects are taught	1.4	1.1	1.5	1.2	1.0	1.2	1.2	1.4	0.9	1.3	1.2	1.4

<sup>&</sup>lt;sup>1</sup>Topics are listed according to the priorities of the U.S. public.