High Temperature Instrumentation

Chuck Britton Roger Kisner John Wilgen Usha Jagadish Mike Roberts Nance Ericson David Holcomb

Oak Ridge National Laboratory Oak Ridge, TN

May 15, 2003




An outline of the talk.....

- Who we are
- Resistive Johnson Noise Thermometry
- Inductive Johnson Noise Thermometry



The <u>Monolithic Systems Development Group</u> Spans A Broad Spectrum of Application Areas

- Experimental Physics Detector Systems
 - Bio-Science Instrumentation
 - Distributed Sensor Systems
 - Harsh Environment Electronics
 - National Security
 - Molecular Electronics/NanoScience
 - Novel Instrumentation Systems





ORNL Has Developed High Temperature Sensor Systems (Sensor, Materials, Packaging, Electronics)

- Vehicle exhaust gas flowmeter (650°C, 100 to 1 range, fast response, low DP)
- Two-phase flow & liquid film thickness probes (800°C, severe thermal shock)
- Non-contact phosphor thermometry has been demonstrated for turbine, steel processing, and automotive diagnostics over the past 10 years for temperatures -100°C to 1700° C
- Multilayer ceramic sensors demonstrated to 1000°C for O₂
- Coupled MEMS with micro-optics spectrometer (Integration of miniature black body source and off-chip detector
 - Micro-scale Midwave IR sampling cell on a chip – Concept viable to >500°C
- Nanotriodes for high temperature amplification

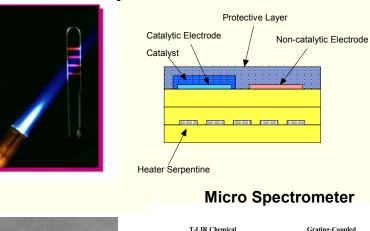
Oak Ridge National Laboratory U. S. Department of Energy


Vehicle Exhaust Flow



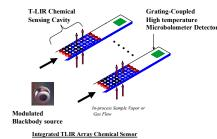
Phosphor thermometry

Ceramic Gas Sensors





Nanotriode



Liquid film probe

Temperature Measurement Needs Are Never Met for Long

- Metals industry needs non-contact temperature measurement
- Industrial diamond and ceramics industries need very high temperature measurement (>2400°C)



What Is Johnson Noise Thermometry?

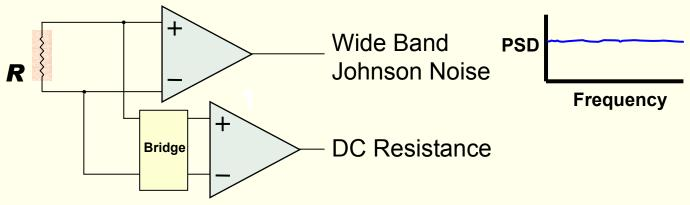
It's Well Known That Thermal Noise Generates Electrical Signals

- Johnson noise is caused by random thermal motions of electrons in a conductor. This motion causes an opencircuit voltage across any resistance, which is random with zero mean. The relationship between temperature, resistance, and voltage generated is given by the Nyquist relation
- $\langle V^2 \rangle = 4 * k * T * R * \Delta f$ (Nyquist relation)
- JNT has been under development over 30 years
 - Applied in nuclear power applications
 - Mean-square noise voltage can be inductively or directly measured

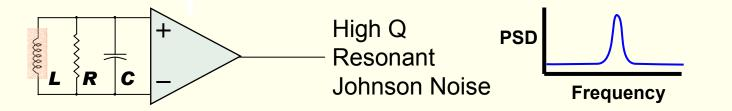


Johnson Noise Can be Measured Conductively or Inductively

Conductive Johnson Noise



Inductive Johnson Noise





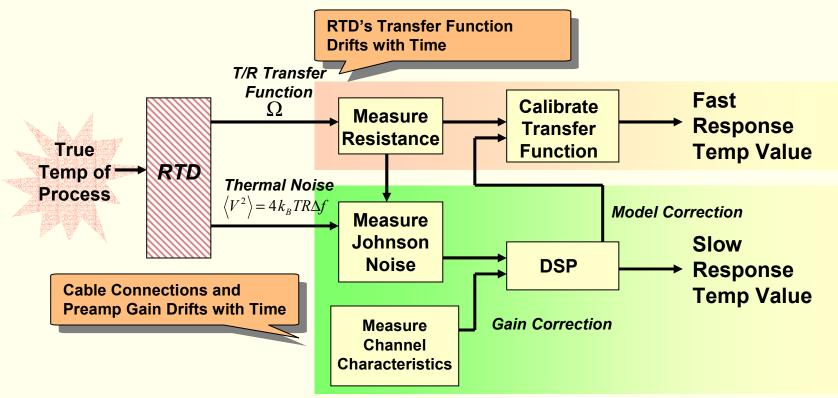
We Are Building on the Pioneering Work of Others

- ORNL major developer of noise thermometry (contact only)
 - R. L. Shepard, T. V. Blalock, M. J. Roberts, "Dual-Mode Self-Validating Resistance/Johnson Noise Thermometer System," ORNL patent 5228780, issued July 20, 1993
 - Problems with EMI, microphonics, complicated, contact only
- Preliminary INT was built and tested by Finnish researchers
 - T. Varpula and H. Seppae, Inductive Noise Thermometer: Practical Realization," Rev. Sci. Instrum. 64 (6), June 1993, pp. 1593.
 - H. Seppae and Varpula, "Inductive Noise Thermometer: Theoretical Aspects," J. Appl. Phys. 74 (2), July 15, 1993, pp. 771
 - Problems with EMI and antenna noise (could not apply to aluminum)



Conductive Johnson Noise Thermometry

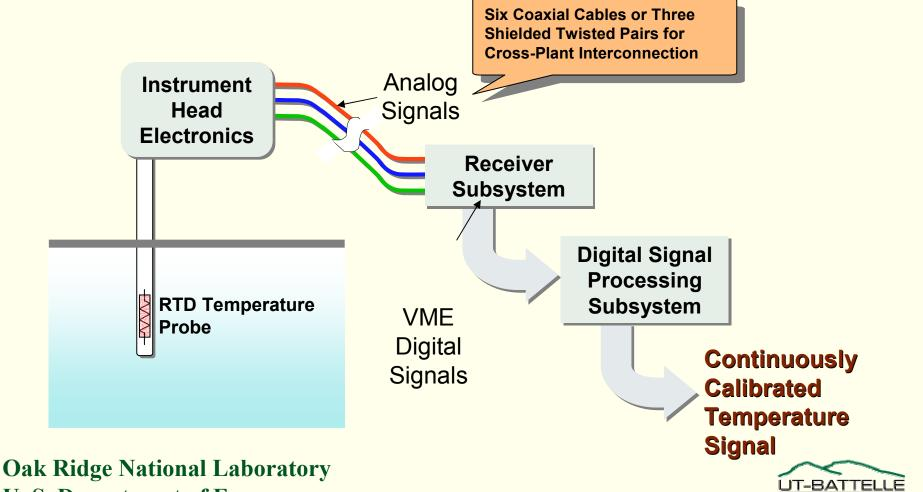
A JNT Functional System



- Accurate temperature value is obtained by Johnson noise: Requires long term integration. RTD resistance must be accurately measured.
- Transfer function produces fast response but subject to drift
- Periodically calibrate R/T transfer function with JNT



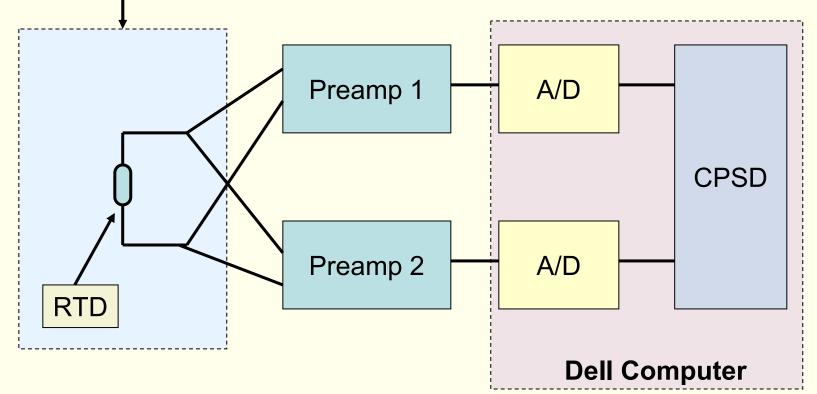
Basic Johnson Noise System Components for Nuclear Power Plant



U. S. Department of Energy

Signal Flow Path in Apparatus


Measurement environment





Johnson Noise Temperature Measurement Instrument for Reactor Coolant Leg Target Specifications

- Temperature Measurement Range
 - -25 °C to 450 °C (limited by resistive material)
- Uncertainty
 - -0.2% of reading (improves with integration time)
- Power Requirements
 - Instrument head powered through local power supplies
- Calibration
 - Completely self calibrating through Johnson noise reference
- Environmental Conditions
 - Instrument head ambient to 40 °C (limited by semiconductors)






Two Temperature Measurement Methods Are Combined to Give One Accurate Value

Measurement Method	Positive Attribute	Negative Attribute		
Resistance	Fast ResponseIndustry standard	 Drift Need to calibrate 		
Wideband Noise (Johnson)	 Fundamental temperature measurement 	 Noise signal must be processed and integrated 		
	 Needs no calibration 	 Slow response 		



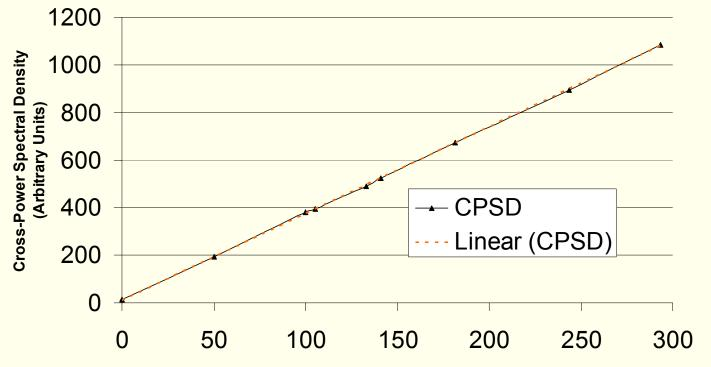
Dual High-Frequency Preamp Channels and DC Measurement





Cross-Power Removes the Effects of the Common Electronics Paths

Resistance vs. Cross Power



Resistance in ohms

Oak Ridge National Laboratory U. S. Department of Energy

F



Inductive Johnson Noise Thermometry

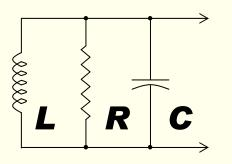
Comparison of <u>Non-Contact</u> Thermometry Methods to Inductive Noise Thermometry (INT)

Technology	Disadvantages relative to INT		
Eddy Current	Depends on material properties		
Fluorescence	Deposit fluorescent medium		
Acoustic	Depends on material properties		
IR Pyrometry	Affected by emissivity, surface conditions, and intervening atmosphere		



Resonant Johnson Noise No Longer Depends on Resistance Values

- Resistance of the metal provides thermally dependent noise
- All losses *R* from mutually coupled circuits become paralleled (noise adds)
- Voltage fluctuations are independent of *R* and *L*

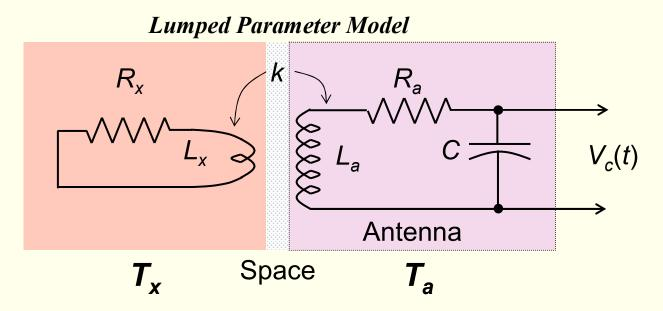


$$\langle V^2 \rangle = \int S_v(f) \, \mathrm{d}f = 4k_{\mathrm{B}}TR \, \frac{\pi}{2} \frac{f_0}{Q} = \frac{kT}{C}$$

 $\Rightarrow The noise voltage T = 830 K corresponds to RMS voltage of 3 <math>\mu$ V at the antenna



Inductively Coupling Johnson Noise Allows Non-Contact Temperature Measurement

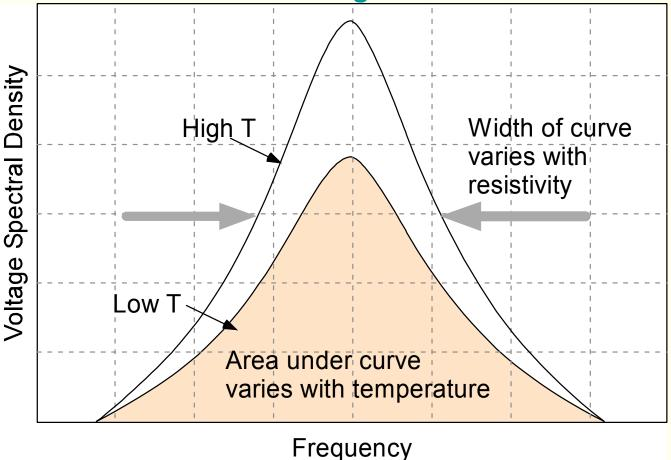


Power spectral density (PSD) of V_c varies with resistances, inductances, coupling coefficient, and capacitance. *Meansquared voltage across the capacitance is independent of the resistance.*



Integral of Spectral Thermal Noise Voltage Is Proportional to Temperature

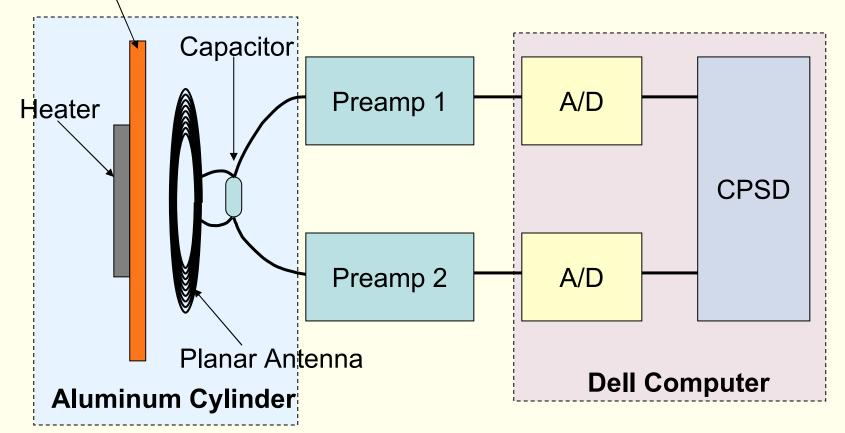
Resistance does not change the area under curve





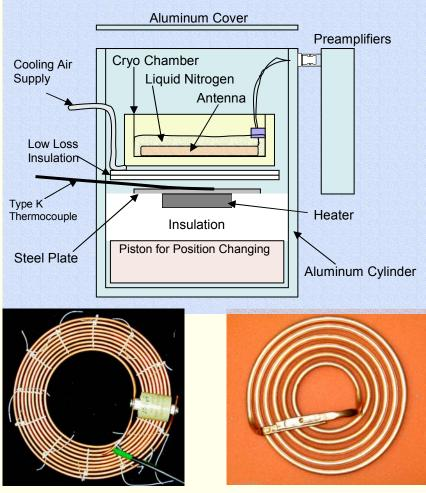
Signal Flow Path in Apparatus







Apparatus: Faraday Shield, Heated Plate, Antenna, Preamps, A/D, LabVIEW







Lower Conductivity Materials Are Easier to Measure Johnson Noise

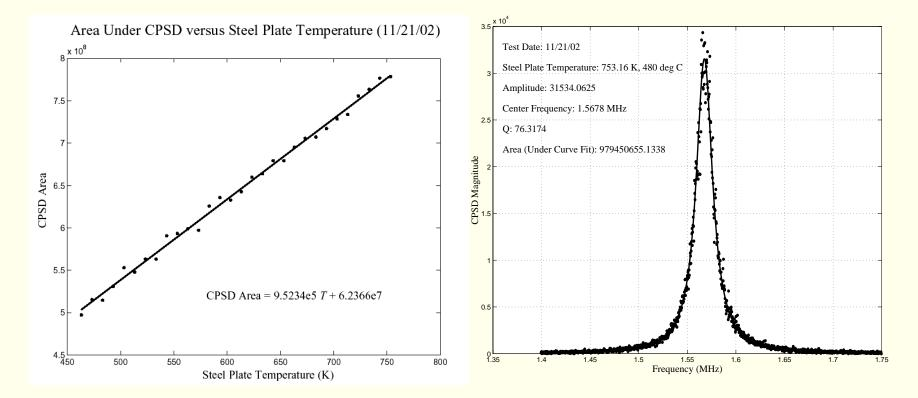
- Effective surface resistance of aluminum is very low
- Square root of difference in conductivity
- Factor of 2.5 between aluminum and steel

Metal	Conductivity [σ] (mhos/m)	Skin Depth [δ] @ 1MHz	Skin Depth [δ] @ 10MHz	Surface Resistance @ 1MHz	Surface Resistance @ 10MHz
Copper	5.8 x 10 ⁷	66 x 10⁻ ⁶ m	21 x 10 ⁻⁶ m	0.26 x 10 ⁻³	0.82 x 10 ⁻³
Aluminum	3.6 x 10 ⁷	83 x 10⁻ ⁶ m	26 x 10 ⁻⁶ m	0.34 x 10 ⁻³	1.1 x 10 ⁻³
Steel	5.6 x 10 ⁶	211 x 10⁻ ⁶ m	67 x 10 ⁻⁶ m	0.85 x 10 ⁻³	2.7 x 10 ⁻³



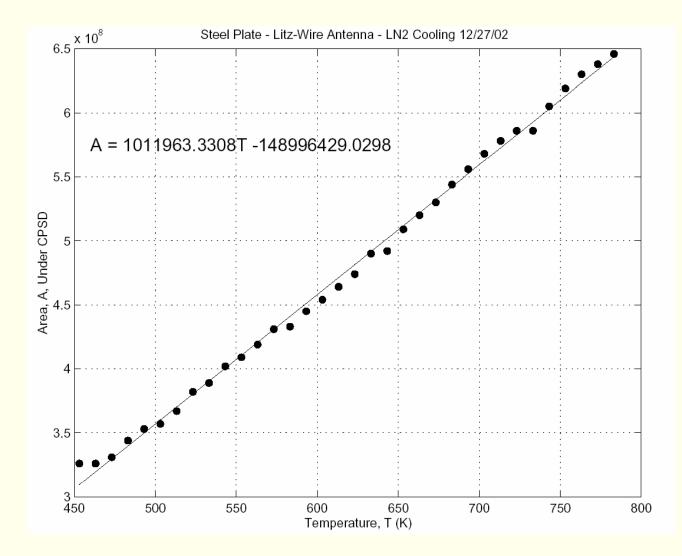
IJNT Temperature Linearly Follows Thermocouple

First Experiment: Copper Tubing, LN₂ Cooled, Steel Plate





Steel Plate with Litz Wire





The Future....

- MSFC interested in replacing all thermocouples with JNT by integrating resistor with object of interest
- Technical challenges for CJNT and IJNT
 - No showstoppers
 - Physical miniaturization of very high-gain single bandpass electronics (>100dB, end-end coupling)
 - All-JFET preamps are desirable for improved noise and radiation hardness
 - For CJNT, identification of appropriate resistance materials for very high temperatures
 - For IJNT, antenna materials and construction
 - Low power consumption topologies for miniaturized versions



