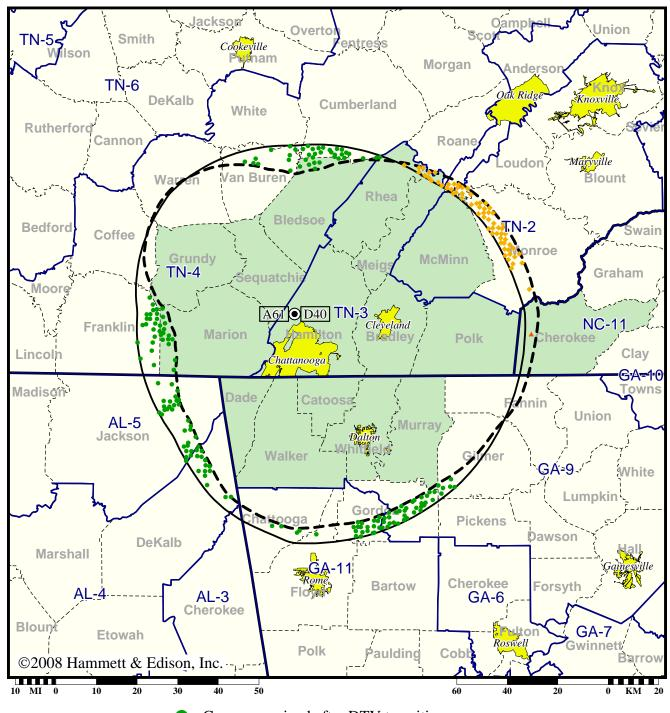
Station WDSI-TV • Analog Channel 61, DTV Channel 40 • Chattanooga, TN

Expected Change In Coverage: Licensed Operation

Licensed (solid): 84.0 kW ERP at 350 m HAAT, Network: Fox vs. Analog (dashed): 4900 kW ERP at 370 m HAAT, Network: Fox

Market: Chattanooga, TN



Coverage gained after DTV transition

(no symbol) No change in coverage

• Coverage lost but still served by same network

▲ Coverage lost and no other service by same network

WDSI-TV

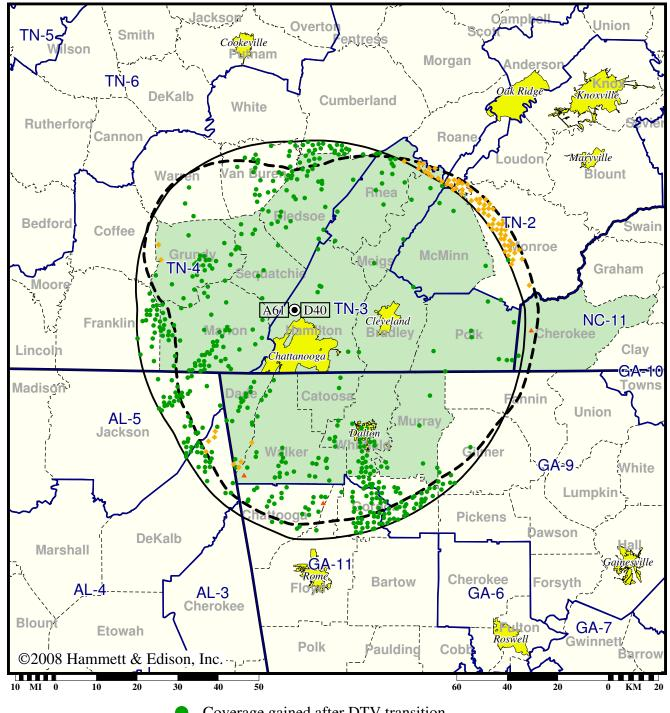
Population Receiving Analog Service	758,678
Population Receiving Digital Service	841,772
The following statistics pertain only to the the analog service contour:	e area outside
Analog Population Losing Service	16,336
Population Gaining Digital Service	25,318
Net Gain	8 982

Station WDSI-TV • Analog Channel 61, DTV Channel 40 • Chattanooga, TN

Expected Change In Coverage: Licensed Operation

Licensed (solid): 84.0 kW ERP at 350 m HAAT, Network: Fox vs. Analog (dashed): 4900 kW ERP at 370 m HAAT, Network: Fox

Market: Chattanooga, TN



Coverage gained after DTV transition

(no symbol) No change in coverage

• Coverage lost but still served by same network

▲ Coverage lost and no other service by same network

WDSI-TV

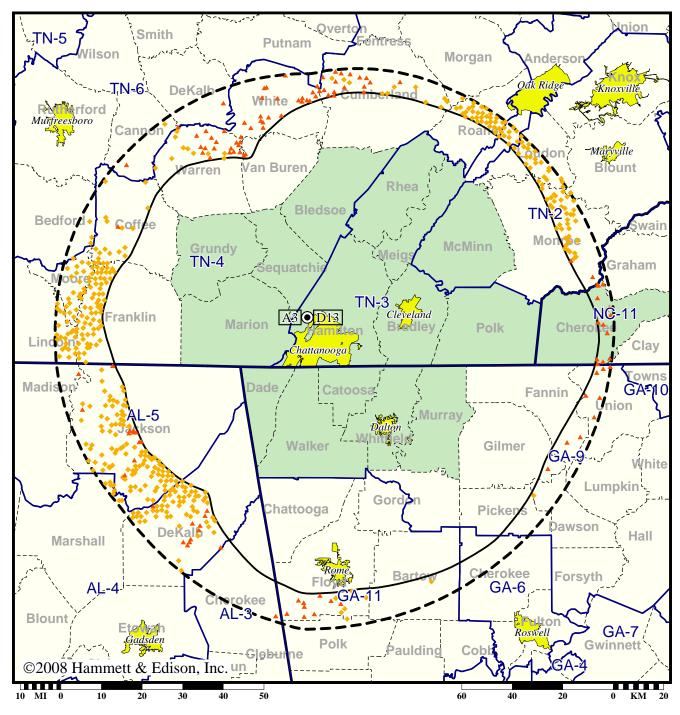
Population Receiving Analog Service	758,678
Population Receiving Digital Service	841,772
Analog Population Losing Service	17,247
Population Gaining Digital Service	100,341
Net Gain	83.094

Station WRCB-TV • Analog Channel 3, DTV Channel 13 • Chattanooga, TN

Expected Change In Coverage: Licensed Operation

Licensed (solid): 34.8 kW ERP at 335 m HAAT, Network: NBC vs. Analog (dashed): 100 kW ERP at 377 m HAAT, Network: NBC

Market: Chattanooga, TN



(no symbol) No change in coverage

Coverage lost but still served by same network

Coverage lost and no other service by same network

WRCB-TV

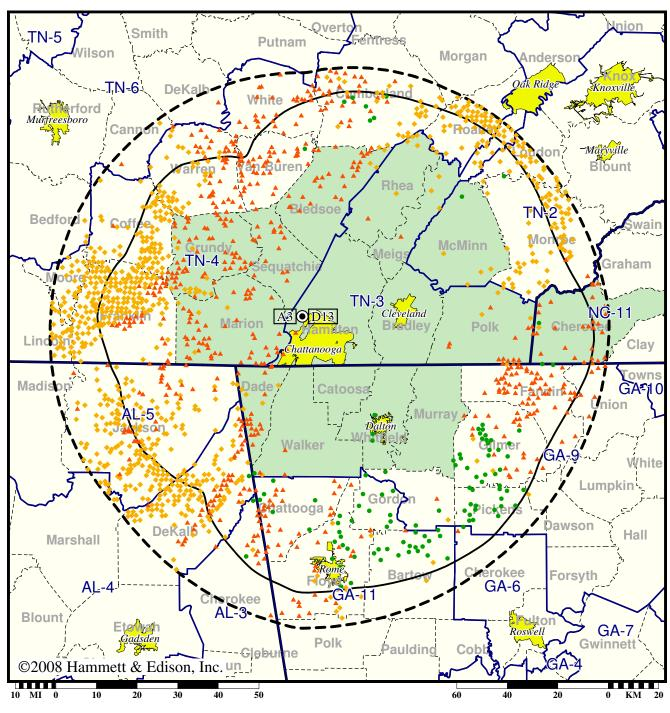
Population Receiving Analog Service	1,182,890
Population Receiving Digital Service	999,256
The following statistics pertain only to the analog service contour:	e area outside
Analog Population Losing Service	92,020
Population Gaining Digital Service	0
Net Gain	-92 020

Station WRCB-TV • Analog Channel 3, DTV Channel 13 • Chattanooga, TN

Expected Change In Coverage: Licensed Operation

Licensed (solid): 34.8 kW ERP at 335 m HAAT, Network: NBC vs. Analog (dashed): 100 kW ERP at 377 m HAAT, Network: NBC

Market: Chattanooga, TN



Coverage gained after DTV transition

(no symbol) No change in coverage

• Coverage lost but still served by same network

▲ Coverage lost and no other service by same network

WRCB-TV

Population Receiving Analog Service	1,182,890
Population Receiving Digital Service	999,256
Analog Population Losing Service	206,794
Population Gaining Digital Service	23,160
Net Gain	183,634