LA-UR-07-2777

Approved for public release; distribution is unlimited.

Title:	MCNP Medical Physics Database		
Author(s):	Tim Goorley X-3 MCC, Los Alamos National Laboratory		
Intended for:	American Nuclear Society Summer Meeting Boston, MA, June 24-28, 2007		



Los Alamos National Laboratory, an affirmative action/equal opportunity employer, is operated by the Los Alamos National Security, LLC for the National Nuclear Security Administration of the U.S. Department of Energy under contract DE-AC52-06NA25396. By acceptance of this article, the publisher recognizes that the U.S. Government retains a nonexclusive, royalty-free license to publish or reproduce the published form of this contribution, or to allow others to do so, for U.S. Government purposes. Los Alamos National Laboratory requests that the publisher identify this article as work performed under the auspices of the U.S. Department of Energy. Los Alamos National Laboratory does not endorse the viewpoint of a publication or guarantee its technical correctness.

MCNP Medical Physics Geometry Database

Abstract:

With the growing interest in using MCNP for medical physics calculations, demand has been increasing for geometric models which represent various portions of the human body. This database of analytical and voxelized (possibly based on CT data) geometries, in mcnp input deck form, would help to meet that need. They could be used for organ-specific dose calculations, code comparisons, or geometric representation studies. Contributions to this database are welcome. For more information, contact jgoorley@lanl.gov.

LA-UR-08-2113, LA-UR-07-2777, LA-UR-06-8172, LA-UR-05-6921, LA-UR-04-8518

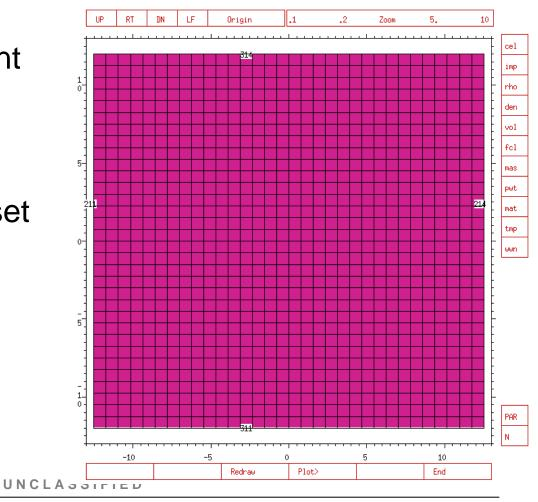


UNCLASSIFIED



Cubes

- Tissue or Water cubes
- Same total size, different voxel sizes
- Uses lattice geometry
- Useful to learn how to set up lattice geometries

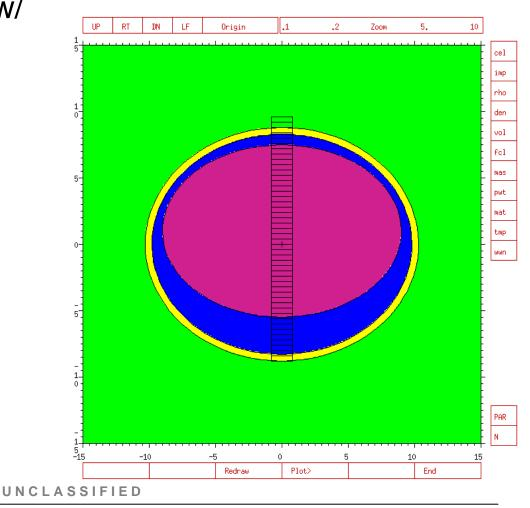






Snyder Head Phantom - Analytical

- Snyder head phantom w/ scalp
- Analytical geometry
- 3 materials
- Tallies along z-axis








Snyder Head Phantom - Voxel

- Snyder head phantom w/ scalp
- Voxel/Lattice geometry
- 4, 8, or 16 mm cubes
- Homogenized Materials
- Useful with previous example to compare voxel and smooth surface geometry

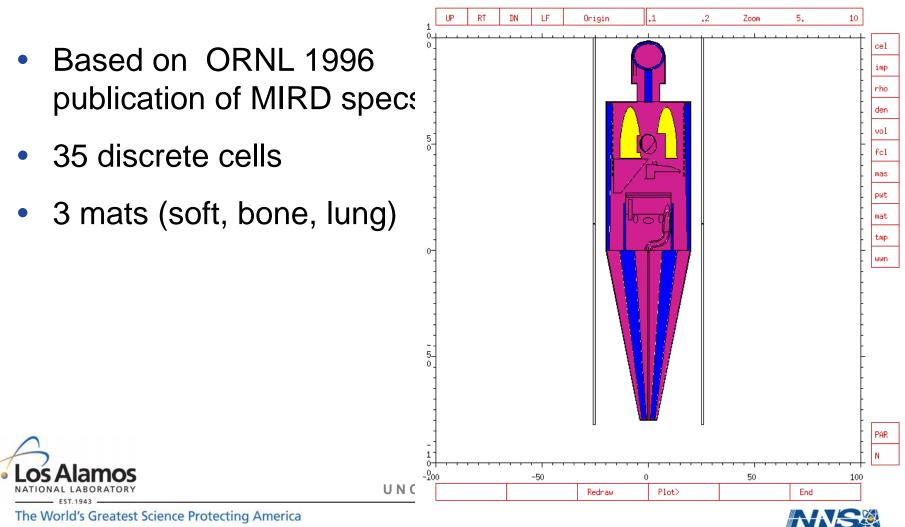




UNCLASSIFIED

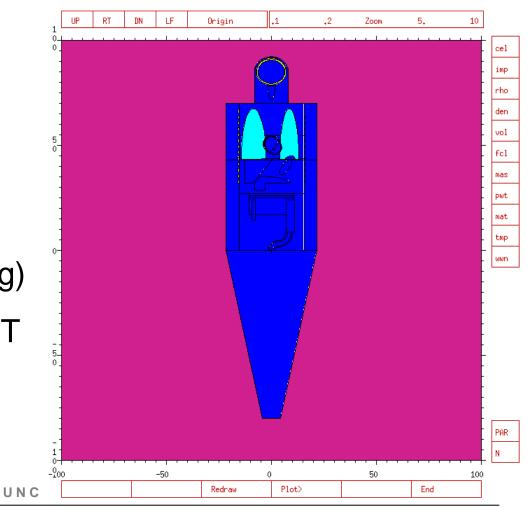


MIRD12 (ORNL)



MIRD (Yanch)

- MIRD Like
- MCAT Phantom + 5 organs
- 60 discrete cells
- 3 mats (soft, bone, lung)
- Prof. Jackie Yanch, MIT

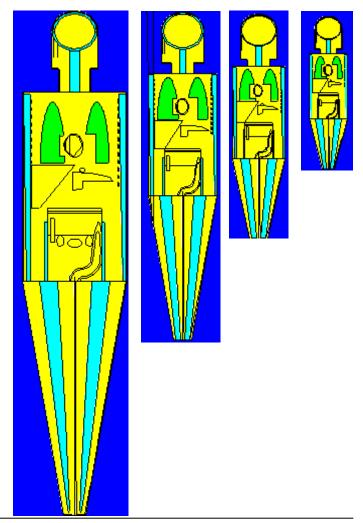






MIRD Humans

- Male, Female
- Children: 1, 5, 10, 15
- 40+ discrete cells
- 3 Materials
- D. Krstic and D. Nikezic, U. of Kragujevac, Serbia






UNCLASSIFIED



MIRD Humans

- NewBorn, 1, 5, 10, 15, year olds + Adult
- 95 discrete anatomical regions
- 21 Materials
- Created by EUNYOUNG HAN



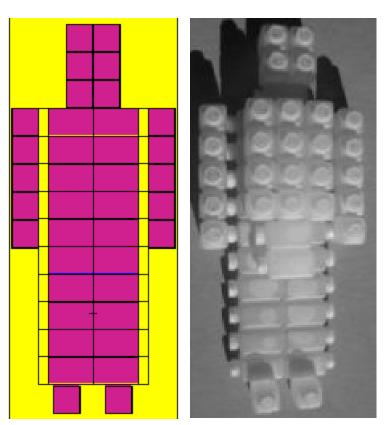


UNCLASSIFIED



Bottle Phantom

- Markus Schlagbauer
- Austrian Research Centers Seibersdorf
- Analytical Geometry
- Useful to compare to direct measurements (if you have the phantom)



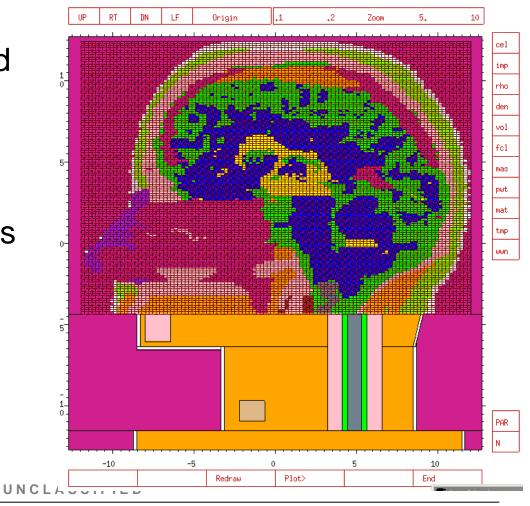


UNCLASSIFIED



Zubal Phantom

- Voxel Phantom of Head
- 85 x 109 x 120 voxels
- 2.2 x 2.2 x 1.4 mm³
- 25 Brain structure tallies
- 15 materials
- Jeff Evans, Ohio State



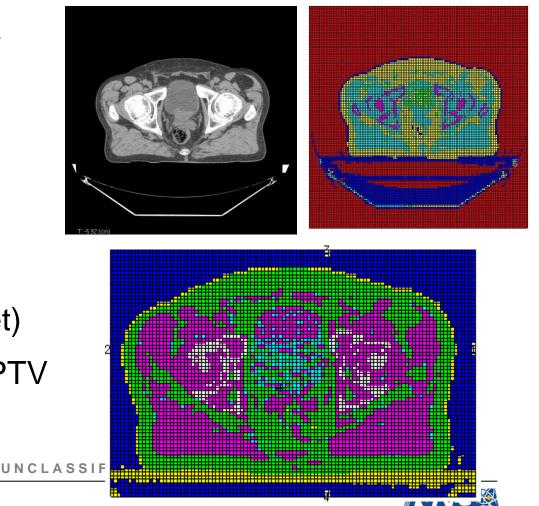




Male Pelvis Phantom

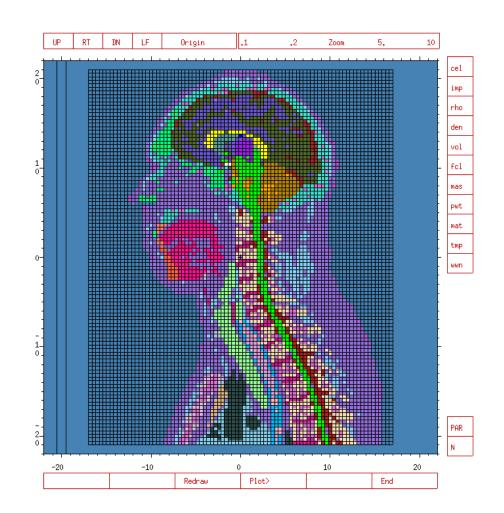
- Voxel Phantom of male pelvis
- 128 x 128 x 75 voxels
- 3.9 x 3.9 x 3.0 mm³
- 5 materials
- By Mark Wyatt (wyattms@chartertn.net)
- Converted using MCNPTV





VIP-Man

- Voxel Phantom of VIP-Man head and upper torso
- 147 x 86 x 105 voxels
- 2 x 2 x 2 mm
- 41 materials / organs
- By George Xu, RPI (xug2@rpi.edu)





UNCLASSIFIED



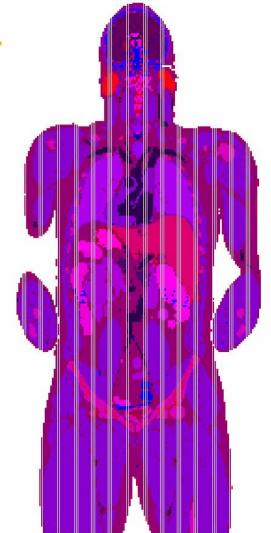


- Whole Body Voxel Phantom
- Based on NIH VIP-Man Project
- 6, 100, 300 Million Voxel Models
- 1 or 4 mm³
- Available from Prof. Xu of RPI – not in this database

http://www.rpi.edu/dept/radsafe/public_html/home.htm



UNCLASSIFIED





U. Flordia Pediatric Phantoms

- Whole Body Voxel Phantoms
- 72 anatomical regions defined \bullet

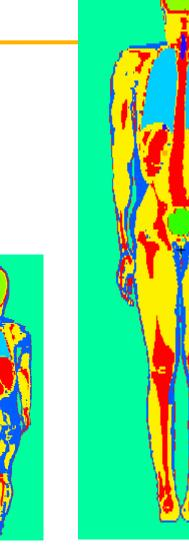
File	Age, Gender	Millions of voxels	Resolution (mm)
ufv02	9 month male	12.5	0.8 x 0.8 x 3
ufv03	4 year female	15.3	0.9 x 0.9 x 5
ufv04	8 year female	12.11	1.1 x 1.1 x 6
ufv05	11 year male	24.2	0.9 x 0.9 x 6
uf∨06	14 year male	16.9	1.1 x 1.1 x 6.7

Created by Choonik & Choonsik Lee



http://www.nre.ufl.edu

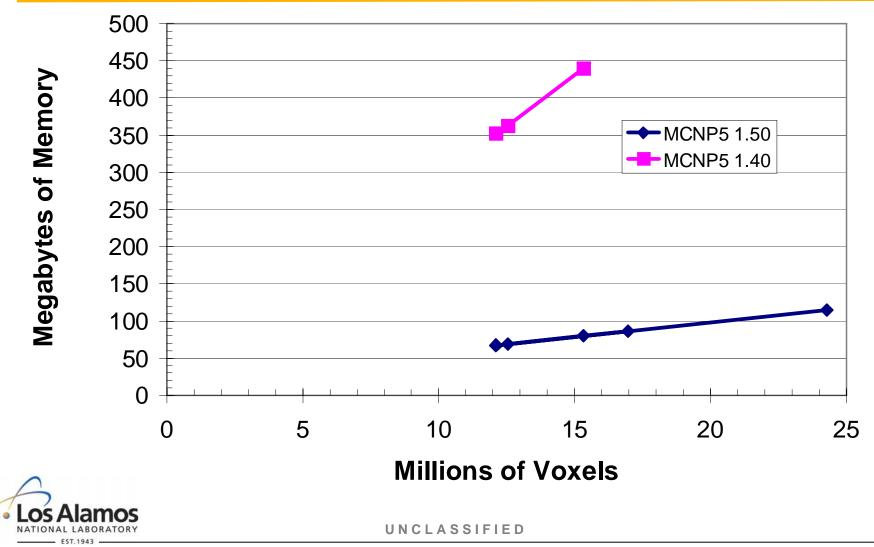
UNCLASSIFIED 9-month male



14-year male



MCNP Memory Usage for UF Pediatric Phantoms

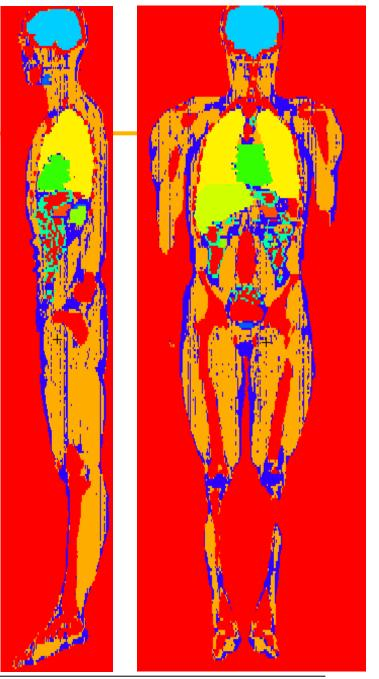




UNCLASSIFIED

Korean Man Phantom

- Whole Body Voxel Phantom
- 48 anatomical regions defined
- 2.0 x 2.0 x 5.0 mm resolution
- 300 x 150 x 344 voxels
- Created by Choonsik Lee







QUADOS

 5 Input decks submitted to the European MP code intercomparison (QUADOS) by MCNP team summer student Alex Redd. http://www.nea.fr/download/quados/quados.html

