National Aeronautics and Space Administration






Geology Educator Guide

Featuring Activities in Astrobiology

www.nasa.gov http://astroventure.arc.nasa.gov Educator Product Educators Grades 5-8 EG-2005-10-503-ARC





Astro-Venture Geology Educator Guide

This publication is in the Public Domain and is not protected by copyright. Permission is not required for duplication.

The listing of proprietary names in this guide is not an endorsement of the products. The brand names/Web sites listed are suggestions only.

Cover art: Picture Rocks National Lakeshore, Munising, MI; NOAA Inset graphic: Conceptual illustration of planet orbiting a distant star; NASA

www.nasa.gov

http://astroventure.arc.nasa.gov

National Aeronautics and Space Administration



Acknowledgements

Christina O'Guinn Instructional Design

Deborah Bodony Christina O'Guinn Curriculum Development

Roger Margulies Art Direction

Jan Nicoara John Nicoara Design and Layout

Deborah Bazar Shelly Ericksen Editing

Anna K. Hilting Linda M. Khandro, MAT Michael Purucker, Ph.D. Scientific Review

M. Lourdes Lejano Linda Yee Erin Cicatelli Brian Benton Instructional Ideas



NASA Quest

Astro-Venture is one of many teaching tools found at NASA Quest—a Web site connecting K-12 classrooms with NASA people, research, and science through mission-based challenges and explorations supported by NASA scientists, live Webcasts, Webchats, forums, and online publishing of student work. To find out more about these interactive multimedia products, visit:

http://quest.nasa.gov



NASA Educational Materials

The **Astro-Venture: Geology Educator Guide** is available in electronic format through NASA Spacelink—one of NASA's electronic resources specifically developed for the educational community.

This publication and other educational products may be accessed at the following address:

http://www.nasa.gov/audience/foreducators/topnav/materials/about/index.html



Astro Venture: Geology Educator Guide Table of Contents

Introduction

| Overview | 1 |
|---|---|
| Concept Map | 5 |
| Lessons, Objectives and Standards Alignment | |
| Guide to Parts of the Lessons1 | 1 |
| Rubrics1 | 3 |
| Resources1 | 5 |
| Educational Standards List 1 | 8 |
| | |

Lesson 1:

| Geology Training Module | 27 |
|--|----|
| Engage/Explore/Explain/Extend/Evaluate | |
| Astro Journal | 43 |
| Geology Training Walkthrough | |
| Career Fact Sheets | |
| Scientist Biographies | 58 |
| Planetary Geology Comparison Chart | 62 |
| Human Survival Transparency | 64 |
| Geologic Conditions Transparency | |

Lesson 2:

Temperature, Pressure, and

| the | Earth | 66 |
|-----|---|----|
| | Engage/Explore/Explain/Extend/Evaluate | 69 |
| | Astro Journal | 84 |
| | Conditions of Earth's Interior Activity | 90 |

Lesson 3:

| Density | 91 |
|--|-------|
| Engage/Explore/Explain/Extend/Evaluate | |
| Astro Journal | 106 |
| Density of the Interior of the Earth Activit | y.109 |

Lesson 4:

| Convection in the Earth | 110 |
|--|-----|
| Engage/Explore/Explain/Extend/Evaluate | 113 |
| Earth Structure Transparency | 128 |
| Astro Journal | 129 |
| Convection Cell Drawing Activity | 133 |

Lesson 5:

| Plate Tectonics and Volcanism | 134 |
|--|-----|
| Engage/Explore/Explain/Extend/Evaluate | 138 |
| Astro Journal | 150 |

Lesson 6:

| Carbon Cycle and Life | 155 |
|--|-----|
| Engage/Explore/Explain/Extend/Evaluate | 159 |
| Astro Journal | 172 |
| Carbon Cycle Live Activity | 174 |
| Carbon Cycle Transparency | 175 |

Lesson 7:

| Magnetic Field and Life | 176 |
|---|-----|
| Engage/Explore/Explain/Extend/Evaluate. | |
| Astro Journal | 192 |

Lesson 8:

| Conclusion and Summarizing | 197 |
|---|-----|
| Engage/Explore/Explain/Extend/Evaluate. | 200 |
| System Concept Map Activity | 212 |
| Final Geology Project | 213 |
| Earth Structure Transparency | 214 |
| Glossary | 215 |

Appendix – Screen Shots

Astro-Venture

Page 1

Geology Educator Guide



The Astro-Venture Geology Educator Guide has been developed by the National Aeronautics and Space Administration (NASA) for the purpose of increasing students' awareness of and interest in astrobiology and the many career opportunities that utilize science, math, and technology skills. The lessons are designed for educators to use with students in grades 5 to 8 in conjunction with the Astro-Venture multimedia modules on the Astro-Venture Web site http://astroventure.arc.nasa.gov.

The Astro-Venture Geology Educator Guide and online activities are designed to follow the Astro-Venture Astronomy and Atmospheric Science Educator Guides and online modules. It is possible to take students through the Geology unit without having completed the other sections; however, it is assumed that educators will make sure that their students have mastered the prerequisite concepts prior to introducing these lessons. In particular, educators should consider implementing Astronomy Lesson 1: Unit Introduction and Astronomy Lesson 7: Thinking in Systems, as these two lessons introduce unifying concepts to which connections are made throughout Astro-Venture.

Astro-Venture Overview

Astro-Venture is an educational, interactive, multimedia Web environment highlighting NASA careers and astrobiology research in the areas of astronomy, geology, biology and Atmospheric Sciences. Students in grades 5 to 8 role-play NASA occupations and use scientific inquiry as they search for and build a planet with the necessary characteristics for human habitation. Supporting activities include NASA Career Fact Sheets, trading cards, and NASA Quest challenges (http://quest.nasa.gov) in which students engage in design problems or explorations supported by NASA scientists who provide answers to questions and feedback on solutions via Web chats and webcasts (live streaming audio and video).

Astro-Venture Overall Goal

Astro-Venture uses astrobiology content, the scientific inquiry process, and critical thinking skills to increase awareness of NASA careers and to educate students in grades 5 to 8 on the requirements of a habitable planet.

Astro-Venture Overall Objectives

- 1. Students in grades 5 to 8 will be able to identify and explain the vital characteristics of Earth that make it habitable to humans.
- 2. Students will use the process of scientific inquiry to explain the methods scientists use to find planets that have characteristics necessary to sustain human life.
- 3. Students will design a planet that has all of the necessary features to support human survival.
- 4. Students will identify at least one NASA occupation that best fits their interests and skills and will identify methods for pursuing a similar career.

Astro-Venture Structure

Astro-Venture is composed of online, interactive, multimedia modules and off-line classroom lessons. The story line and technology components provide the overall purpose and motivation for teaching the standards and concepts in the off-line lessons. The technology components also help to connect students to real science and scientists at NASA.



Astro-Venture is divided into five sections or "Research Areas."

- 1. Astronomy
- 2. Atmospheric Sciences
- 3. Geology
- 4. Biology
- 5. Design a Planet

The first four sections have the following components:

Training (The "Whats")

In each of these interactive, online, multimedia modules, students make changes to aspects of our solar system or to Earth and make observations of the effects on Earth. They then draw conclusions about the conditions that are required for human habitation in that science content area. In these training modules, students learn *what* humans need in a planet and star system to survive.

Classroom Lessons (The "Whys")

Off-line, students engage in many classroom investigations in which they learn *why* humans need the requirements identified in the Training modules. These lessons have been developed to meet national education standards and build on each other to truly teach standards-based concepts such as: states of matter, systems, basic chemistry concepts, the structure of the Earth, and the flow of energy through food webs.

Missions (The "Hows")

After completing the training modules and lessons, students will engage in interactive, online, multimedia missions to simulate the methods scientists might use to search for a star system and planet that meet the qualifications identified in the training modules. In these modules, students learn *how* to go about finding a planet that would support human survival.

Design a Planet (Overall Assessment)

Once students have completed the first four sections, they will engage in the online, interactive, multimedia Design a Planet module in which they will design a simulated star system and planet that meets all human survival requirements in all four areas: astronomy, geology, atmospheric sciences and biology.

Project 2061

In addition to meeting the National Science Education Standards, International Society for Technology in Education Standards and National Council of Teachers on Mathematics standards, the Astro-Venture Geology Educator Guide is written to meet benchmarks found in the *Benchmarks for Science Literacy* produced by the American Association for the Advancement of Science (AAAS) as part of their science, math and technology reform movement called Project 2061. The mission of Project 2061 is to "shape the future of education in America, a future in which all students [will] become literate in science, mathematics and technology by graduation from high school" (p. VII).¹ "The Benchmarks for Science Literacy are statements of what all students should know or be able to do in science, mathematics and technology by the end of grades 2, 5, 8 and 12" (p. XI)² and are based on extensive research of when and how it is developmentally appropriate to teach the concepts and skills described.

Geology Educator Guide



The table below shows how these benchmarks are identified for each lesson. There is a great deal of overlap between the *Benchmarks for Science Literacy* and the national science and math education standards. Therefore, we have also identified these standards, when appropriate. The first portion of the table entry identifies which standards or benchmarks are referenced. "2061" is a reference to the Benchmarks for Science Literacy. "NSES" is a reference to the National Science Education Standards. "NCTM" is a reference to the National Council of Teachers on Mathematics national mathematics education standards. "ISTE" is a reference to the International Society for Technology in Education standards.

The second portion of the table entry identifies the specific standard referenced. In the case of Project 2061, the standard is referenced, the grade range is referenced and finally the number of the concept under this standard and grade range is referenced. We distinguish between "meeting" benchmarks or standards, "partially meeting" them, and "addressing" them to alert educators to concepts that are taught or partially taught for deep understanding in a lesson or lessons compared to topics or ideas that we might touch upon but do not really teach for deep understanding. Educators may note that often several lessons are required to truly teach a concept. We understand the time constraints of the classroom may not allow for the time that is really needed to truly teach a concept or benchmark; however, it is our goal to model effective instructional methods for science, math and technology. As stated in *Benchmarks for Science Literacy*, "If we want students to learn science, mathematics, and technology well, we must radically reduce the sheer amount of material now being covered" (p. XI).³

Example of Lesson Objectives/Standards Table

| Objectives | Standards |
|---|-------------------------------------|
| • Students will research and list the necessities for human survival in their Astro Journals. | Meets: 2061: 6C (3-5) #1, 2 |
| • They will write a story about human survival identifying these necessities, how they are met, and the consequences of not meeting them. | Addresses: 2061: 4B (6-8) #2 |
| • After comparing characteristics of the Earth with other planets and moons, students will predict the features of Earth that they believe are crucial to human survival. | |

 ¹ Project 2061, American Association for the Advancement of Science. (1993). Benchmarks for Science Literacy. New York. Oxford University Press. (p. VII).

² Project 2061. (p. XI).

³ Project 2061. (p. XI).



In addition to meeting benchmarks, the Astro-Venture Geology Educator Guide integrates some of the instructional methods that Project 2061 research has identified as being the most effective in teaching science, math and technology. These include:

- **Overall Purpose:** We provide an overall purpose or goal and connect to this throughout. We base measurable objectives and assessments, which evaluate these objectives on the overall purpose.
- **Prerequisite Knowledge/Skills/Misconceptions:** We identify prerequisite knowledge and common misconceptions. We alert educators to these misconceptions and provide questions or suggestions on how these might be addressed.
- Variety of Phenomena/Quality of Experiences: We provide a variety of highly interactive experiences and questioning strategies that require higher order thinking skills.
- Introducing Terms: We limit the use of terms and introduce them within context once the concept is understood.
- Welcoming All Students: We strive to make the content accessible to all student populations by providing suggestions for Accommodations for students who might benefit from modifications and Advanced Extensions for students who can benefit from additional challenges. In addition, we incorporate cooperative learning, hands-on activities and total physical response activities to facilitate the learning of students who speak English as a second language and to address multiple learning styles.

Astro-Venture Concept Map

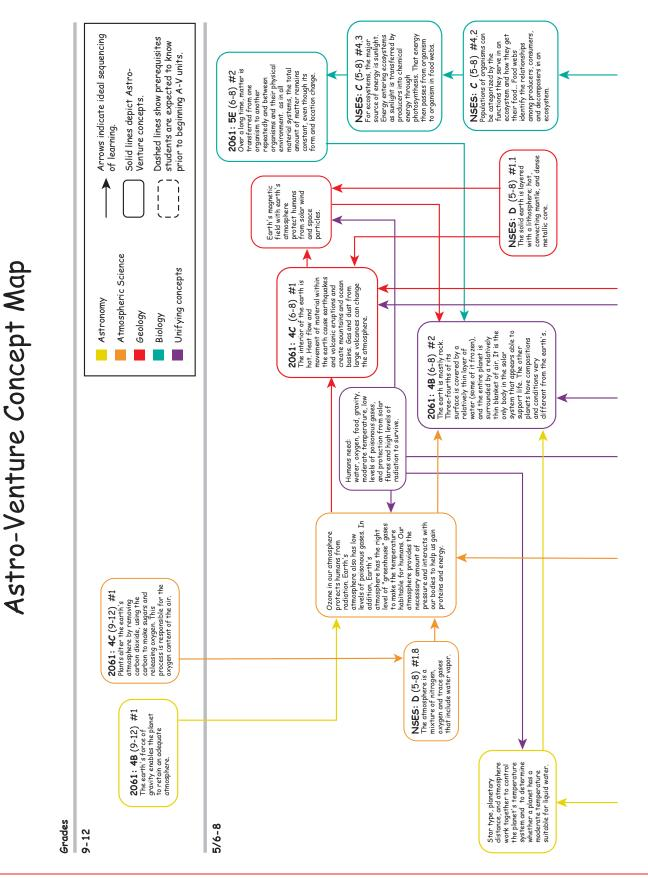
The map on the following two pages demonstrates the Benchmarks for Science Literacy and National Science Education Standards that have been identified for Astro-Venture. The map shows the overall concepts that are taught throughout Astro-Venture, as well as the benchmarks specific to the different sections. The map also shows the prerequisite benchmarks that students should have mastered prior to learning the benchmarks in Astro-Venture.

| Standard/Benchmark Title | Web Address |
|--|---|
| American Association for the Advancement of Science: Project 2061 | http://www.project2061.org/ |
| National Science Education Standards (NSES) | http://www.nap.edu/readingroom/books/nses/html/ |
| National Council of Teachers on Mathematics (NCTM) | http://standards.nctm.org/index.htm |
| International Society for Technology in Education (ISTE) | http://cnets.iste.org/ |
| International Technology Education Association (ITEA) | http://www.iteawww.org/TAA/TAA.html |

More information on the benchmarks and standards referenced can be found at the following Web addresses:

Geology Educator Guide



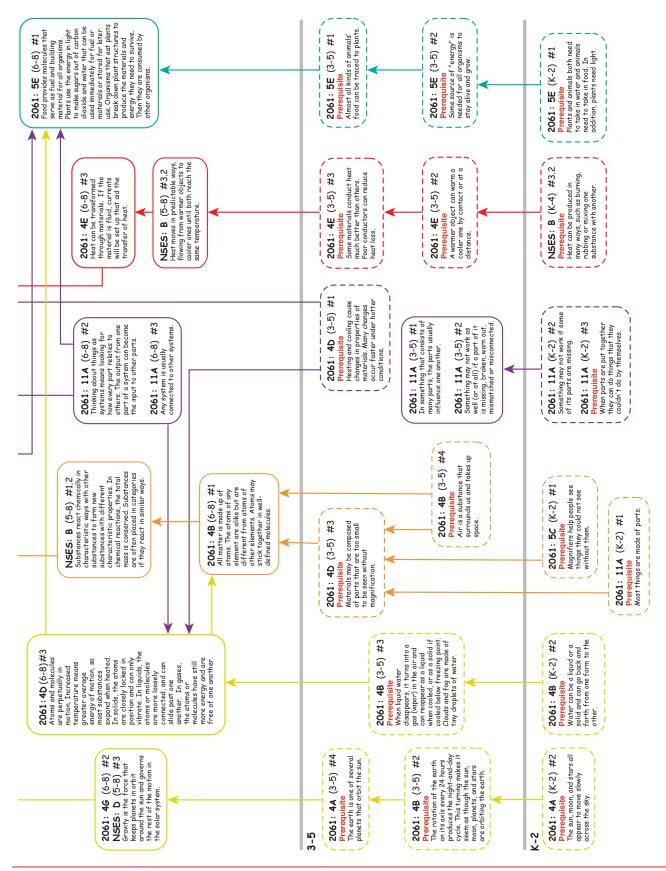


Geology Educator Guide

Page 6







Astro-Venture: Geology Educator Guide

Geology Educator Guide



Astro-Venture Geology Section

In the Geology section, students begin as Junior Geologists where they complete the online Geology Training module to discover the geological conditions that make Earth habitable to humans. When they have successfully completed their training, they earn their certificate and are promoted to Senior Geologist. They then engage in offline Geology lessons to discover why we need the geological conditions identified in Geology Training and are introduced to the role Earth's geology plays in terms of maintaining a moderate surface temperature and helping to protect life from harmful space radiation. The unit concludes with students connecting their new knowledge to systems they explored in the Astronomy and Atmospheric Science units and summarizing their learning through a written guided tour of the Earth's interior and processes that describes the importance in each to helping to maintain the habitability of Earth.

Astro-Venture Geology Educator Guide includes eight lessons, each of which require three to five class periods of 45 minutes in length for completion. A total of 30 full class periods are required, if the entire educator guide is completed in class. These requirements are estimates and will depend on each individual class and teacher. It is anticipated that teachers will modify lessons to fit the needs and constraints of their students and individual situations.

It should be noted that Astronomy Lesson 1: Unit Introduction and Astronomy and Astronomy Lesson 7: Thinking in Systems are two lessons that set up unifying concepts referred to throughout all four educator guides.

Astro-Venture Geology Lessons, Objectives and Standards Alignment

Unit Concept: The structure and properties of the Earth affect human survival.

Overview of the Geology unit: Using an online, multimedia module, students make changes to the Earth's interior and draw conclusions about which factors are necessary for human survival. Students then engage in classroom activities that explore the effects of heat and pressure on states of matter, density, and movement through convection. They further explore the resulting process of plate tectonics and volcanoes and the roles these play in the carbon cycle. Finally, students investigate the Earth's magnetic field and connect their learning to the systems they explored in Astronomy and Atmospheric Sciences.

The objectives and standards of Astro-Venture Geology are broken down into eight lessons, as shown in the table on the following three pages.



| Lesson | Main Concept | Scientific Question | Objective | Benchmarks/ Standards |
|--|---|--|---|---|
| 1. Geology Training Module | Certain geologic conditions help to support human survival. | What atmospheric conditions are required for human survival? | Students make changes to Earth's interior and write descriptive, objective observations of the effects of these changes on Earth. Students will identify the characteristics of Earth's structure that are required to allow for human survival. | Meets: NSES: A (5-8) #1 ISTE: 3, 5 Partially meets: NSES: D (5-8) #1.1 NSES: D (5-8) #1.2 Addresses: 2061: 4B (6-8) #2 |
| 2. Temperature, Pressure and the Earth | Temperature and pressure are key factors that determine geologic conditions. | What key factors determine a planet's geologic conditions? | Students will explain that temperature and pressure are key factors that determine geologic conditions. Students will explain that the amount of temperature or pressure required to change states differs with substances due to the strength of their molecular bonds. | Partially meets: 2061: 4C (6-8) #1 NSES: D (5-8) #1.1 |
| 3. Density | Density determines whether a substance will float on another substance and thus affects the composition of Earth's layers. | What allows a substance to float? What determines the composition of Earth's layers? | Students will explain the properties that allow a substance to float. Students will write an essay describing the thickness, composition, and density of the layers of the Earth, and will explain how density relates to the Earth. | Addresses: 2061: 4D (6-8) #2 NSES: B (5-8) #1.1 |
| 4. Convection in the Earth | The interior of the Earth is hot. The heating and cooling of the mantle results in convection cells and movement inside the Earth. | How does the inside of the Earth move? | Students will use the inquiry process to identify temperature as a condition that can change the density of a substance and affect movement. Students will illustrate and describe how a change in density can cause movement inside the Earth. Students will explain convection cells. | Meets: NSES B (5-8) #3.2 Partially Meets: 2061: 4C (6-8) #1 2061: 4E (6-8) #3 2061: 4E (3-5) #2 |



| Lesson | Main Concept | Scientific Question | Objective | Benchmarks/ Standards |
|---|---|---|---|---|
| 5. Plate Tectonics and Volcanism | The Earth's solid crust is composed of separate sections that constantly move on a partially molten layer of the upper mantle. Major geologic events such as volcanic eruptions result from these plate motions. | What is plate tectonics? What is the relationship between plate tectonics and volcanoes? | Students will describe where volcanoes occur and why they occur at those locations. Students will explain the theory of plate tectonics and the relationship between plate tectonics and volcanoes. Students will draw and explain a model of plate tectonics. | Meets: 2061: 4E (3-5) #2 NSES: B (5-8) #3.2 2061: 4E (6-8) #3 Partially Meets: 2061: 4C (6-8) #1 |
| 6. Carbon Cycle | The movement of the crust and mantle allows carbon to be cycled in and out of the atmosphere, stabilizing the surface temperature. | What role does Earth's geology play in regulating the amount of carbon dioxide in our atmosphere? | Students will draw and explain the steps in the carbon cycle. Students will perform two skits that show the carbon cycle process and what would happen if carbon were no longer released into the atmosphere by volcanoes. Students will explain how Earth's geological structure is important to the carbon cycle and the importance of the carbon cycle for life. | Partially Meets: 2061: 4C (6-8) #1 NSES: D (5-8) #1.4 |



| Lesson | Main Concept | Scientific Question | Objective | Benchmarks/ Standards |
|---|--|--|---|--|
| 7. Magnetic Field and Life | The movement of the liquid outer core as the Earth rotates causes a magnetic field that, with the atmosphere, protects us from solar wind and space particles. | How is the Earth protected from solar particles? | Students will observe and describe magnetic forces and fields. Students will use the inquiry process to develop a temporary magnet using electricity and will observe and describe the relationship between electricity and magnetism. Students will describe the dangers that the Sun presents to human life and will illustrate and explain how the Earth is protected from these dangers by the atmosphere and Earth's magnetic field. | Meets NSES: B (K-4) #3.4 Partially Meets: 2061: 4G (9-12) #2 2061: 4G (9-12) #5 NSES: B (K-4) #3.3 |
| 8. Geology Conclusions: Summarizing Learning | The Earth's structure is an important part of the Earth's system, which is composed of several layers. The movement of these layers affects the atmosphere and biosphere. | How are the Earth's structure and processes important to the Earth system, especially as it supports habitability to humans? | Students will draw and explain concept maps that show how the Earth's interior characteristics and processes interact with many different systems to support human habitability. Students will write a guided tour for the Earth's structure and processes explaining how these processes contribute to a habitable planet for humans. | Partially meets: 2061: 4C (6-8) #1 Addresses: 2061 4B (6-8) #2 2061 11A (3-5) #1 2061 11A (3-5) #2 2061 11A (6-8) #2 2061 11A (6-8) #3 NSES D (5-8) #1.8 |



Guide to the Parts of the Lessons

Lesson Introduction and Preparation

Each lesson begins with an Overview, the Main Concept of the lesson, and the Scientific Question associated with the concept. The lesson breaks down the Objectives as they are aligned with the National Education Standards and describes how these objectives will be evaluated in the Assessment. It further gives an Abstract of the lesson, breaks down the Major Concepts of the lesson, and lists Prerequisite Concepts that students are expected to have mastered before engaging in the lesson. All of this gives the educator a good overview of what will be covered, and of how it will be taught and assessed.

The first part of each lesson also gives an outline of a Suggested Timeline that is based on 45-minute class periods. Time will vary depending on the educator's pacing, the student levels, and dynamics of the class; however, the timeline provides some basic guidelines for the educator. Materials and Equipment and the Preparation of these materials and equipment are also described and listed so that teachers can easily see what they will need to prepare for the lesson ahead of time. Finally, a table provides suggestions on Accommodations for students that may need more support as well as Advanced Extensions for students who may need further challenging.

The Five "E's"

The Astro-Venture Geology Educator Guide intends to model the scientific inquiry process by using the five "E's." These stand for Engage, Explore, Explain, Extend/Apply, and Evaluate. The important factor that distinguishes this lesson format from lessons of other content areas is that students are not told a concept, but are led to explore and discover the concept so that once they reach the Explain section they have an experience on which to base the concept. They are then asked to apply this new concept to other situations and are evaluated on their ability to do so.

Throughout the lessons, a Question and Answer dialogue is modeled. Of course, no class will follow this script; however, the dialogue models the kinds of discussions educators should facilitate in an effort to help guide students toward developing their own understanding of the concepts and drawing conclusions. The dialogue also models questions that stimulate higher order thinking skills rather than rote memorization of facts.

In addition, the lessons also include periodic Notes to Teacher and cues to Misconceptions. The Notes provide additional background information or suggestions that may be helpful to the educator. The educator may determine that some of the information is appropriate to share with their students, while other information is not. It is hoped that by alerting educators to Misconceptions, educators will try to bring out these misconceptions with their students and help their students to address the misconceptions. Misconceptions are one of the most challenging areas for science educators, because research shows that we must disprove our own misconceptions before we can accept new concepts. We cannot be told these concepts, but must discover them ourselves.

Engage

The Engage section of each lesson provides guidelines for drawing on students' prior knowledge, building on previous lesson concepts, introducing the purpose of the lesson and the Scientific Question that will be explored.

Explore

In the Explore section, students make Predictions or Hypotheses in response to the Scientific Question and are given an activity that will help them to collect data and evidence to answer the Scientific Question.



Explain

In the Explain section, students reflect on the explore activity by recording their Results and Conclusions. They discuss these as a class or in small groups and receive feedback on their ideas. They may also engage in readings or additional demonstrations that provide further explanation of the concepts they have explored.

Extend/Apply

In the Extend/Apply section, students are given an activity or assignment in which they demonstrate their understanding of the concept and/or apply it to another situation. Again they receive feedback on their learning.

Evaluate

In the Evaluate section, students are evaluated on their understanding of the concept. Often rubrics are provided for evaluation of this learning. In addition, students discuss and summarize the main concepts of the lesson, which is posted on the wall so students can see how the concepts build on each other.

Lesson Blacklines

The end of each lesson includes the blacklines needed for class set duplication or for creating transparencies for that particular lesson. These can be printed out and duplicated, as needed. Astro Journals are included for most lessons and model the scientific inquiry process used throughout each lesson.

Rubrics

Some assignments in Astro-Venture have a rubric for evaluation. Generally, these rubrics are included directly on the assignment sheets so that students know what they are expected to do. Before the students begin the assignment, the teacher should go over the rubric so that everyone understands the expectations.

When using the rubrics to evaluate student work, there are a few things to keep in mind that will make the process easier and more effective.

- 1. The teacher should spend some time thinking about the assignment and the rubric before reviewing it with the students. The teacher's thoughts may change after discussing it with the students, but everyone will benefit from the teacher knowing what she/he is expecting.
- 2. The four levels of the rubric describe general levels of proficiency. Few assignments will ever be exactly a '3' or exactly a '2.' Certain expectations will be met more proficiently than others. To assign a score, the teacher should identify the score that "best fits" the work. If there is a great discrepancy, then the teacher can consider multiple scores although this will create more work and difficulties in reporting.
- 3. Written assignments, such as essays, focus on content and reasoning. The teacher may also use district standards for evaluating the writing process.
- 4. Visual assignments, such as illustrations, do include expectations for the appearance of the illustration. The focus of these expectations is the clarity of the information being presented in the illustration. Despite the great advancements in digital imaging technology, botanists, entomologists, and archeologists (among others) still rely on specially trained artists to record new findings. The ability to express visual information clearly and accurately is a skill worth developing. Appearance cannot substitute for the accuracy of the information, but it can enhance the expression of this information. That enhancement is worth acknowledging.



Scientific Inquiry Evaluation Rubric For Evaluating Astro Journal Entries

There are many ways of approaching rubrics for assessment, each with its own strengths and weaknesses. Whatever the approach the goal is the same, providing feedback for students so that they can meet or exceed the standards or other expectations upon which they are focusing.

With this goal in mind, it is essential that students have many opportunities to work with the rubric: clarifying and analyzing the expectations, going over assessed work to understand the scores, evaluating their own work and their peers' work, and coming up with evidence to explain and justify those scores. Rubrics are only useful as long as they help students to understand how to improve their work and aid in their learning process.

The following rubric for inquiry in the Astro Journal divides the Astro Journal steps into four components and states expectations for each of those components. Scoring is done for each component in reference to the degree to which the expectations are met.

| Component | Expectations | |
|---------------------------------------|---|--|
| Hypothesis/ Prediction | Clearly stated Specific enough to be testable/observable and give a meaningful result Has basis in solid information or observations and a logical reasoning process | |
| Materials, Procedures, and Data | Clearly stated Complete Accurate and tied directly to hypothesis and scientific question | |
| Results | Clearly stated Refers directly to Scientific Question and data Draws a reasonable conclusion from that data | |
| Conclusions | Clearly stated States how hypothesis/prediction was confirmed and/or altered Refers directly to findings, observations, and/or data to explain why thoughts were changed. | |

Scores:

- 4: Expectations Exceeded
- 3: Expectations Met
- 2: Expectations Not Quite Met
- 1: Expectations Not Met

The score of '3' indicates that the expectations were met. The score of '4' indicates that the expectations were exceeded. The difference between those two scores is somewhat subjective and should be worked on by each teacher (or group of teachers trying to use the rubric in a standard fashion). The score of '2' indicates that expectations were not quite met while the score of '1' indicates that the expectations were not met. The difference between those two scores is again somewhat subjective, but some thought into the implications of these scores might be helpful in distinguishing between the two. A '2' indicates that the student needs some assistance and work in meeting the expectations. A '1' indicates the student needs much assistance and work in meeting the expectations.



For this reason, just providing the students with a score, especially students with scores of '2' or '1' is not enough feedback. The student needs to know the reasons why a particular score was given. (Note: Even students with scores of '3' and '4' benefit from learning why their work received the scores that it did. Many of these students are not conscious of what they did to receive those scores and might not repeat what they did, if it is not made explicit to them.)

Consider the following example. In Atmosphere Lesson 5: Properties of Matter, the students have to develop a hypothesis about what causes matter to change state. Here are three sample (fictional) responses.

- (A) Heat causes matter to change its state. I've watched ice cubes melt outside of the freezer and I've watched water turn to steam when you heat it up.
- (B) Temperature causes matter to change its state.
- Particles go into stuff and energize it because matter is just energy. (C)

Response "A" is clearly stated and specific enough to be tested leading to a meaningful result. It also has an explanation that is based on solid observation and reasoning. The fictional student is saying that she has made two observations that show a consistent pattern that explains the phenomena--a logical reasoning process. Notice that the hypothesis is not quite correct. Regardless of that fact, the hypothesis should score at least a "3" and possibly a "4" depending on how the teacher and students understand the rubric.

Response "B" is not grounded in any information or observations and shows no evidence of a reasoning process. In certain ways, it is not even clear. In short, this hypothesis should score only a "2," and the student should be told to base his hypothesis in more solid information or observations and to indicate how the hypothesis was reasoned from those sources.

Response "C" is not very clear. The student may or may not have based this hypothesis on solid information, observations, and reasoning. You, as the teacher, just do not know. The hypothesis should score only a "2" or possibly even a "1." In the long run, the actual score of the hypothesis is less important than the student learning what is needed in order to meet the expectations and put together a good hypothesis.

In conclusion, using this rubric will require an investment of time and energy by teacher and students in creating an understanding of what these expectations mean and how they will be demonstrated in student work. If that process leads to changes in the rubric, so much the better. All the participants in that process will have a richer understanding of the process and will be better poised to engage in authentic inquiry experiences.



Astrobiology and Geology Resources

Astrobiology Resources

| Name | Description | URL |
|---|--|--|
| NASA Astrobiology Institute | The NASA Astrobiology Institute (NAI) is a virtual organization that represents a partnership between NASA and competitively selected <u>NAI Lead Teams</u> to promote, conduct, and lead integrated multidisciplinary astrobiology research. It provides research information and links to educational resources including "Ask An Astrobiologist." | http://nai.arc.nasa.gov |
| NASA Origins Education Forum | NASA's Origins Program, a group of space-based missions, ground-based observatories, and research programs, focuses on: 1) observations of the earliest stars and galaxies, 2) the search for planets around other stars, and 3) the search for life elsewhere in the universe. It provides mission information and links to related educational resources. | http://origins.stsci.edu/ |
| PlanetQuest | PlanetQuest follows NASA missions that are searching for planets outside our solar system. The site provides information for the public and related educational activities. | http://planetquest.jpl.nasa.gov/ |
| Astrobiology: The Search for Life in Other Worlds | This is an interdisciplinary yearlong course for middle and high school students using astrobiology as its unifying, underlying structure. The course is being developed by TERC (a nonprofit research and development organization committed to improving mathematics and science learning and teaching), NASA, and an advisory group of scientists and educators. Students use an inquiry-based, interdisciplinary approach to explore astrobiology. | http://astrobio.terc.edu/ |
| ExoQuest | ExoQuest is a multimedia educational product for grades 7 to 9. With ExoQuest, students travel on virtual journeys to destinations in the solar system and beyond. Their trips are based on past, present, and future NASA missions. At each destination students conduct investigations that include hands-on and simulated experiments. Each investigation poses problems that focus on different areas of research, providing an interdisciplinary approach to science and the scientific method. | http://www.cet.edu/products/ exoquest/overview.html |
| | The ExoQuest curriculum includes twelve activity modules. | |



| Name | Description | URL |
|---|---|---|
| SETI Institute (Search for Extra-Terrestrial Intelligence) | The SETI Institute is a private, nonprofit organization dedicated to scientific research, education and public outreach. The mission of the SETI Institute is to explore, understand and explain the origin, nature and prevalence of life in the universe. Provides information on SETI research and educational resources including Astrobiology Summer Science Experience for Teachers (ASSET) and a high school integrated science course, Voyages Through Time. | http://www.seti.org/ |
| Life Beyond Earth PBS Film | Information and resources related to this PBS special are located at this Web site. | http://www.pbs.org/ lifebeyondearth/ |
| The Astrobiology Web | Astrobiology articles and links are available here. | http://www.astrobiology.com |

Geology Resources

| Name | Description | URL |
|--------------------------------------|--|---|
| NASA Science Mission Directorate | Information about NASA's many science missions is available at this Web site. | http://science.hq.nasa.gov/ index.html |
| NASA's Earth Science Missions | Find information on NASA's Earth Science missions and links to many educational resources. | http://www.earth.nasa.gov |
| NASA's Earth Observatory | This is a freely-accessible publication on the Internet where the public can obtain new satellite imagery and scientific information about our home planet. The focus is on Earth's climate and environmental change, including information and data on the carbon cycle and global warming. | http://earthobservatory.nasa.gov/ |
| Polar Wind Geotail | Information and related educational resources on NASA's research on the Earth's magnetosphere and solar wind and activity as it interacts with this magnetosphere are provided here. | http://www-istp.gsfc.nasa.gov/ |
| NASA Educational Materials | Find links to NASA educator guides and lithographs listed by topic, including geology, environment and pictures of Earth. | http://www.nasa.gov/audience/ foreducators/topnav/materials/ listbysubject/index.html |
| NASA Quest Question and Answer | Search answers to questions in an extensive searchable database, or pose a new question to NASA personnel. | http://quest.nasa.gov/qna/ glimpse/index.html |



| Name | Description | URL |
|--|---|--|
| U.S. Geological Survey Home Page | Find pictures and detailed maps, search the library, and research fascinating topics in Earth Science like earthquakes, floods, volcanoes and more! | http://www.usgs.gov |
| USGS This Dynamic Earth: The Story of Plate Tectonics | An online version of this informative, illustrated book explains the historical context and theory behind plate tectonics. | http://pubs.usgs.gov/ publications/text/dynamic.html |
| NASA/USGS Planetary Geologic Mapping Program | A web site that provides geologic mapping investigations of imaged planetary bodies (except Earth). | http://astrogeology.usgs.gov/ Projects/PlanetaryMapping |
| Ask-A-Geologist | e-mail your earth science question to a US Geological Survey earth scientist. | http://walrus.wr.usgs.gov/ask-a- geologist/ |
| About Geology | This site houses articles, homework help, demonstrations, news, educational resources, suppliers, and annotated links all related to geology. | http://geology.about.com/ |
| Geology.com | A wealth of links to information on everything from astrogeology to plate tectonics to minerals to paleontology can be found on this site. | http://geology.com |
| Geologylink | Explore daily geo-news updates, discussion forums, an expansive directory of links, virtual field trips, geology classes and a glossary. | http://geologylink.com |
| Yahoo Geology and Geophysics Links | This site lists links to a wide variety of geology resources on Yahoo. | http://dir.yahoo.com/Science/ Earth_Sciences/ |



Educational Standards List

Benchmarks for Science Literacy (2061)

1. The Nature of Science

- A. The Scientific World View
- B. Scientific Inquiry
- C. Scientific Enterprise

2. The Nature of Mathematics

- A. Patterns and Relationships
- B. Mathematics, Science and Technology
- C. Mathematical Inquiry

3. The Nature of Technology

- A. Technology and Science
- B. Design and Systems
- C. Issues in Technology

4. The Physical Setting

- A. The Universe
- B. The Earth

6-8

- #2. The Earth is mostly rock. Three-fourths of its surface is covered by a relatively thin layer of water (some of it frozen), and the entire planet is surrounded by a relatively thin blanket of air. It is the only body in the Solar System that appears able to support life. The other planets have compositions and conditions very different from the Earth's.
- C. Processes That Shape the Earth
- 6-8
- #1. The interior of the Earth is hot. Heat flow and movement of material within the earth cause earthquakes and volcanic eruptions and create mountains and ocean basins. Gas and dust from large volcanoes can change the atmosphere.
- D. Structure of Matter

6-8

- #2. Equal volumes of different substances usually have different weights.
- E. Energy Transformations

3-5

#2. When warmer things are put with cooler ones, the warm ones lose heat and the cool ones gain it until they are all at the same temperature. A warmer object can warm a cooler one by contact or at a distance.

6-8

#3. Heat can be transferred through materials by the collisions of atoms or across space by radiation. If the material is fluid, currents will be set up in it that aid the transfer of heat.



The Physical Setting (Cont.)

- F. Motion
- G. Forces of Nature

9-12

- #2. Electromagnetic forces acting within and between atoms are vastly stronger than the gravitational forces acting between the atoms. At the atomic level, electric forces between oppositely charged electrons and protons hold atoms and molecules together and thus are involved in all chemical reactions. On a larger scale, these forces hold solid and liquid materials together and act between objects when they are in contact—as in sticking or sliding frictions.
- #5. Magnetic forces are very closely related to electric forces and can be thought of as different aspects of a single electromagnetic force. Moving electric charges produce magnetic forces and moving magnets produce electric forces. The interplay of electric and magnetic forces is the basis for electric motors, generators, and many other modern technologies, including the production of electromagnetic waves.

5. The Living Environment

- A. Diversity of Life
- B. Heredity
- C. Cells
- D. Interdependence of Life
- E. Flow of Matter and Energy
- F. Evolution of Life

6. The Human Organism

- A. Human Identity
- B. Human Development
- C. Basic Functions
- D. Learning
- E. Physical Health
- F. Mental Health

7. Human Society

- A. Cultural Effects on Behavior
- B. Group Behavior
- C. Social Change
- D. Social Trade-Offs
- E. Political and Economic Systems
- F. Social Conflict
- G. Global Interdependence

8. The Designed World

- A. Agriculture
- B. Materials and Manufacturing
- C. Energy Sources and Use



The Designed World (Cont.)

- D. Communication
- E. Information Processing
- F. Health Technology

9. The Mathematical World

- A. Numbers
- B. Symbolic Relationships
- C. Shapes
- D. Uncertainty
- E. Reasoning

10. Historical Perspectives

- A. Displacing the Earth from the Center of the Universe
- B. Uniting the Heavens and Earth
- C. Relating Matter and Energy and Time and Space
- D. Extending Time
- E. Moving the Continents
- F. Understanding Fire
- G. Splitting the Atom
- H. Explaining the Diversity of Life
- I. Discovering Germs
- J. Harnessing Power

11. Common Themes

A. Systems

3-5

- #1 In something that consists of many parts, the parts usually influence one another.
- #2 Something may not work as well (or at all) if a part of it is missing, broken, worn out, mismatched or misconnected.

6-8

- #2 Thinking about things as systems means looking for how every part relates to others. The output from one part of a system (which can include material, energy, or information) can become the input to other parts. Such feedback can serve to control what goes on in the system as a whole.
- #3 Any system is usually connected to other systems, both internally and externally. Thus a system may be thought of as containing subsystems and as being a subsystem of a larger system.
- B. Models
- C. Constancy and Change
- D. Scale

Geology Educator Guide

Page 21 Introduction



12. Habits of the Mind

- A. Values and Attitudes
- B. Computation and Estimation
- C. Manipulation and Observation
- D. Communication Skills
- E. Critical-Response Skills

Page 22 Introduction



National Science and Education Standards (NSES)

Unifying Concepts and Processes (UCP)

K-12

- 1. Systems, order and organization
- 2. Evidence, models and explanation
- 3. Change, constancy, and measurement
- 4. Evolution and equilibrium
- 5. Form and function

Content Standard A: Science as Inquiry

K-12

- A1. Abilities necessary to do scientific inquiry
- A2. Understanding about scientific inquiry

Content Standard B: Physical Science

K-4

- 1. Properties of objects and materials
- 2. Position and motion of objects
- Light, heat, electricity and magnetism
 #3.3 Electricity in circuits can produce light, heat, sound and magnetic effects. Electrical circuits require a complete loop through which an electrical current can pass.

#3.4 Magnets attract and repel each other and certain kinds of other materials.

5-8

- Properties and changes of properties in matter #1.1 A substance has characteristic properties, such as density, a boiling point, and solubility, all of which are independent of the amount of the sample. A mixture of substances often can be separated into the original substances using one or more of the characteristic properties.
- 2. Motions and forces
- 3. Transfer of energy

#3.2 Heat moves in predictable ways, flowing from warmer objects to cooler ones, until both reach the same temperature.

9-12

- 1. Structure of atoms
- 2. Structure and properties of matter
- 3. Chemical reactions
- 4. Motions and forces
- 5. Conservation of energy and increase in disorder
- 6. Interactions of energy and matter

Content Standard C: Life Science

K-4

- 1. Characteristics of organisms
- 2. Life cycle of organisms
- 3. Organisms and environments

5-8

- 1. Structure and function in living systems
- 2. Reproduction and heredity
- 3. Regulation and behavior
- 4. Populations and ecosystems
- 5. Diversity and adaptations of organisms

9-12

- 1. The cell
- 2. Molecular basis of heredity
- 3. Biological evolution
- 4. Interdependence of organisms
- 5. Matter, energy and organization in living systems
- 6. Behavior of organisms

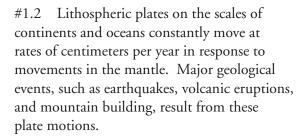
Content Standard D: Earth and Space Science K-4

- 1. Properties of earth materials
- 2. Objects in the sky
- 3. Changes in earth and sky

5-8

1. Structure of the earth system

#1.1 The solid earth is layered with a lithosphere; hot, convecting mantle; and dense, metallic core.



#1.4 Some changes in the solid earth can be described as the "rock cycle." Old rocks at the earth's surface weather, forming sediments that are buried, then compacted, heated, and often recrystallized into new rock. Eventually, those new rocks may be brought to the surface by the forces that drive plate motions, and the rock cycle continues.

- 2. Earth's history
- 3. Earth in the Solar System

9-12

- 1. Energy in the earth systems
- 2. Geochemical cycles
- 3. Origin and evolution of the earth system
- 4. Origin and evolution of the universe

Content Standard E: Science and Technology K-4

- 1. Abilities to distinguish between natural objects and objects made by humans
- 2. Abilities of technological design
- 3. Understanding about science and technology

5-12

- 1. Abilities of technological design
- 2. Understandings about science and technology

Content Standard F: Science in Personal and Social Perspectives

K-4

- 1. Personal Health
- 2. Characteristics and changes in population
- 3. Types of resources
- 4. Changes in environments
- 5. Science and technology in local challenges

5-8

- 1. Personal Health
- 2. Populations, resources and environments
- 3. Natural hazards
- 4. Risks and benefits
- 5. Science and technology in society

9-12

- 1. Personal and community health
- 2. Population growth
- 3. Natural resources
- 4. Environmental quality
- 5. Natural and human-induced hazards
- 6. Science and technology in local, national and global challenges

Content Standard G: History and Nature of Science

K-4

5. Science as a human endeavor

5-8

- 1. Science as a human endeavor
- 2. Nature of science
- 3. History of science

9-12

- 1. Science as a human endeavor
- 2. Nature of scientific knowledge
- 3. Historical perspectives





National Council of Teachers of Mathematics (NCTM) Standards

STANDARD 1: NUMBER AND OPERATION

Mathematics instructional programs should foster the development of number and operation sense so that all students —

- understand numbers, ways of representing numbers, relationships among numbers, and number systems;
- understand the meaning of operations and how they relate to each other;
- use computational tools and strategies fluently and estimate appropriately.

STANDARD 2: PATTERNS, FUNCTIONS, AND ALGEBRA

Mathematics instructional programs should include attention to patterns, functions, symbols, and models so that all students —

- understand various types of patterns and functional relationships;
- use symbolic forms to represent and analyze mathematical situations and structures;
- use mathematical models and analyze change in both real and abstract contexts.

STANDARD 3: GEOMETRY AND SPATIAL SENSE

Mathematics instructional programs should include attention to geometry and spatial sense so that all students-

- analyze characteristics and properties of two- and three-dimensional geometric objects;
- select and use different representational systems, including coordinate geometry and graph theory;
- recognize the usefulness of transformations and symmetry in analyzing mathematical situations;
- use visualization and spatial reasoning to solve problems both within and outside of mathematics.

STANDARD 4: MEASUREMENT

Mathematics instructional programs should include attention to measurement so that all students-

- understand attributes, units, and systems of measurement;
- apply a variety of techniques, tools, and formulas for determining measurements.

STANDARD 5: DATA ANALYSIS, STATISTICS, AND PROBABILITY

Mathematics instructional programs should include attention to data analysis, statistics, and probability so that all students—

- pose questions and collect, organize, and represent data to answer those questions;
- interpret data using methods of exploratory data analysis;
- develop and evaluate inferences, predictions, and arguments that are based on data;
- understand and apply basic notions of chance and probability.

STANDARD 6: PROBLEM SOLVING

Mathematics instructional programs should focus on solving problems as part of understanding mathematics so that all students—

- build new mathematical knowledge through their work with problems;
- develop a disposition to formulate, represent, abstract, and generalize in situations within and outside mathematics;
- apply a wide variety of strategies to solve problems and adapt the strategies to new situations;
- monitor and reflect on their mathematical thinking in solving problems.

Geology Educator Guide

Page 25 Introduction



STANDARD 7: REASONING AND PROOF

Mathematics instructional programs should focus on learning to reason and construct proofs as part of understanding mathematics so that all students—

- recognize reasoning and proof as essential and powerful parts of mathematics;
- make and investigate mathematical conjectures;
- develop and evaluate mathematical arguments and proofs;
- select and use various types of reasoning and methods of proof as appropriate.

STANDARD 8: COMMUNICATION

Mathematics instructional programs should use communication to foster understanding of mathematics so that all students—

- organize and consolidate their mathematical thinking to communicate with others;
- express mathematical ideas coherently and clearly to peers, teachers, and others;
- extend their mathematical knowledge by considering the thinking and strategies of others;
- use the language of mathematics as a precise means of mathematical expression.

STANDARD 9: CONNECTIONS

Mathematics instructional programs should emphasize connections to foster understanding. Of mathematics so that all students —

- recognize and use connections among different mathematical ideas;
- understand how mathematical ideas build on one another to produce a coherent whole;
- recognize, use, and learn about mathematics in contexts outside of mathematics.

STANDARD 10: REPRESENTATION

Mathematics instructional programs should emphasize mathematical representations to foster understanding of mathematics so that all students—

- create and use representations to organize, record, and communicate mathematical ideas;
- develop a repertoire of mathematical representations that can be used purposefully, flexibly, and appropriately;
- use representations to model and interpret physical, social, and mathematical phenomena.



International Society for Technology in Education (ISTE) Standards

TECHNOLOGY FOUNDATION STANDARDS FOR STUDENTS

1. Basic operations and concepts

- Students demonstrate a sound understanding of the nature and operation of technology system.
- Students are proficient in the use of technology.

2. Social, ethical, and human issues

- Students understand the ethical, cultural and societal issues related to technology.
- Students practice responsible use of technology systems, information and software.
- Students develop positive attitudes toward technology uses that support lifelong learning, collaboration, personal pursuits and productivity.

3. Technology productivity tools

- Students use technology tools to enhance learning, increase productivity and promote creativity.
- Students use productivity tools to collaborate in constructing technology-enhanced models, prepare publications and produce other creative works.

4. Technology communications tools

- Students use telecommunications to collaborate, publish and interact with peers, experts and other audiences.
- Students use a variety of media and formats to communicate information and ideas effectively to multiple audiences.

5. Technology research tools

- Students use technology to locate, evaluate and collect information from a variety of sources.
- Students use technology tools to process data and report results.
- Students evaluate and select new information resources and technological innovations based on the appropriateness for specific tasks.

6. Technology problem-solving and decision making tools

- Students use technology resources for solving problems and making informed decisions.
- Students employ technology in the development of strategies for solving problems in the real world.