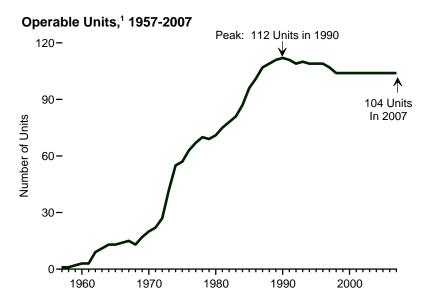
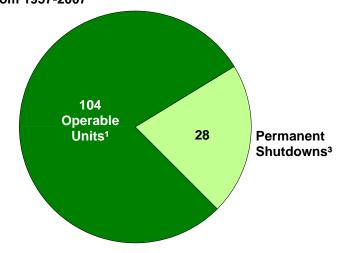
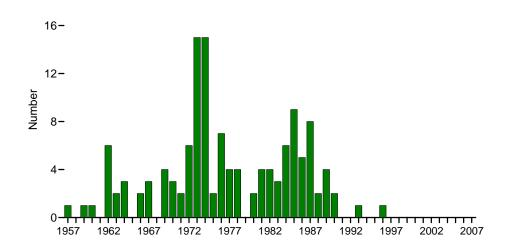
Figure 9.1 Nuclear Generating Units



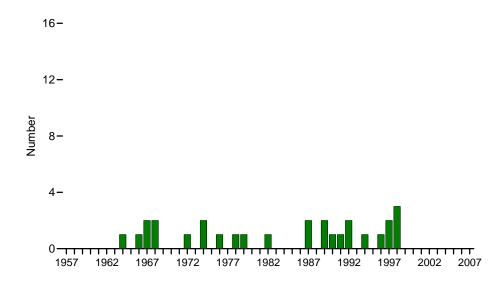
Status in 2007 of the 132 Full-Power Operating Licenses Issued from 1957-2007



## Full-Power Operating Licenses Issued,<sup>2</sup> 1957-2007



## Permanent Shutdowns<sup>3</sup> by Year, 1957-2007



<sup>&</sup>lt;sup>1</sup> Units holding full-power operating licenses, or equivalent permission to operate, at the end of the year.

Notes: • Data are at end of year. • Because vertical scales differ, graphs should not be compared.

Source: Table 9.1.

<sup>&</sup>lt;sup>2</sup> Issuance by regulatory authority of full-power operating license, or equivalent permission.

<sup>&</sup>lt;sup>3</sup> Number of nuclear generating units ceasing operation permanently.