

### HII V Rapids

### Trinity Biotech Plc

Sept 2001



## Trinity Biotech Rapids History

- o Capillus™:
- o SeroCard HIV
- o Uni-Gold™ rapid tests





AND THE PARTY OF T

One drop WASH to each sample port-absorb

Trinity
biotech

### What is a rapid Test and Why use rapid Tests??

- One-Step Technology
- Self-Contained test
- Aimed at POC, Home testing, small labs
- Speed
- o Easy to use
- Limited Testing
- **Facilities**
- Out of HoursTesting

Simple

Training

Use

All Reagents

**Provided** 

Easy to

**Electricity** 

Easy to Interpret

Fast Results Equipment

Sept 2001



### Uni-Gold™ Rapid Tests

#### Hormone

- hCG
  - Cassette
  - -Stick



### Infectious Diseases

- **HIV** 
  - Capillus
  - SeroCard
- H pylori
- HBsAg
- Strep A
- Malaria



Uni-Gold<sup>TM</sup>

Sept 2001



### HIV Rapids

- Diagnostic Applications
- Capillus HIV 1/ HIV 2
  - SeroCard HIV
  - Uni-Gold™ HIV
- Selling HIV rapid tests

Sept 2001



### HIV the Beginning

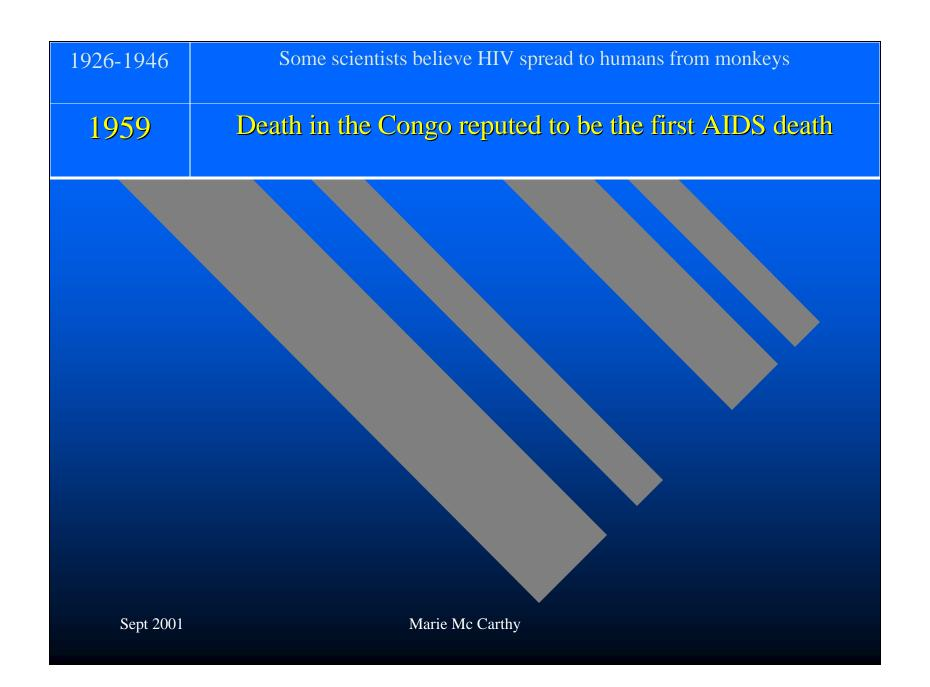
Twenty years ago, on June 5<sup>th</sup> 1981 the CDC Flagship publications Morbidity and Mortality Weekly report (MMWR) reported 5 cases of Pneumocytis carinii pneumonia affecting young gay men in Los Angles!

Sept 2001

Some scientists believe HIV spread to humans from 1926-1946 monkeys

Marie Mc Carthy

Sept 2001



1926-1946	Some scientists believe HIV spread to humans from monkeys
1959	Death in the Congo reputed to be the first AIDS death
1978	Gay men in US and Sweden
Sept 2001	Marie Mc Carthy

1926-1946	Some scientists believe HIV spread to humans from monkeys	
1959	Death in the Congo reputed to be the first AIDS death	
1978	Gay men in US and Sweden	
1981	CDC reported the first case of AIDS	



1926-1946	Some scientists believe HIV spread to humans from monkeys
1959	Death in the Congo reputed to be the first AIDS death
1978	Gay men in US and Sweden
1981	CDC reported the first case of AIDS
1982	AIDS (Acquired Immune Deficiency syndrome) is used for first time



1926-1946	Some scientists believe HIV spread to humans from monkeys	
1959	Death in the Congo reputed to be the first AIDS death	
1978	Gay men in US and Sweden	
1981	CDC reported the first case of AIDS	
1982	AIDS (Acquired Immune Deficiency syndrome) is used for first time	
1983	CDC warns Blood banks of possible problem	
	Pasteur Institute finds virus	



1926-1946	Some scientists believe HIV spread to humans from monkeys	
1959	Death in the Congo reputed to be the first AIDS death	
1978	Gay men in US and Sweden	
1981	CDC reported the first case of AIDS	
1982	AIDS (Acquired Immune Deficiency syndrome) is used for first time	
1983	CDC warns Blood banks of possible problem	
	Pasteur Institute finds virus	
1984	Dr Robert Gallo "finds" virus	
	Human Immunodeficiency Virus (HIV) identified as cause	
	of AIDS	

1926-1946	Some scientists believe HIV spread to humans from monkeys
1959	Death in the Congo reputed to be the first AIDS death
1978	Gay men in US and Sweden
1981	CDC reported the first case of AIDS
1982	AIDS (Acquired Immune Deficiency syndrome) is used for first time
1983	CDC warns Blood banks of possible problem
	Pasteur Institute finds virus
1984	Dr Robert Gallo "finds" virus
	Human Immunodeficiency Virus (HIV) identified as cause of AIDS
1985	EIA test kit to screen for antibodies to HIV.
	Japan and US are first to begin testing blood products

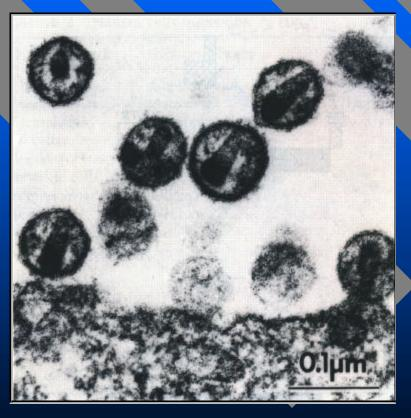
1926-1946	Some scientists believe HIV spread to humans from monkeys	
1959	Death in the Congo reputed to be the first AIDS death	
1978	Gay men in US and Sweden	
1981	CDC reported the first case of AIDS	
1982	AIDS (Acquired Immune Deficiency syndrome) is used for first time	
1983	CDC warns Blood banks of possible problem	
	Pasteur Institute finds virus	
1984	Dr Robert Gallo "finds" virus	
	Human Immunodeficiency Virus (HIV) identified as cause of AIDS	
1985	EIA test kit to screen for antibodies to HIV. Japan and US are first to begin testing blood products	
1987	AZT approved	
	Regulations published: Screening of all Blood and plasma in US	
Sept 2001	Marie Mc Carthy	

1926-1946	Some scientists believe HIV spread to humans from monkeys	
1959	Death in the Congo reputed to be the first AIDS death	
1978	Gay men in US and Sweden	
1981	CDC reported the first case of AIDS	
1982	AIDS (Acquired Immune Deficiency syndrome) is used for first time	
1983	CDC warns Blood banks of possible problem	
	Pasteur Institute finds virus	
1984	Dr Robert Gallo "finds" virus	
	Human Immunodeficiency Virus (HIV) identified as cause of AIDS	
1985	EIA test kit to screen for antibodies to HIV. Japan and US are first to begin testing blood products	
1987	AZT approved	
	Regulations published: Screening of all Blood and plasma in US	
1989	First kit to detect HIV-1 antigens	
Sept 2001	Marie Mc Carthy	

1926-1946	Some scientists believe HIV spread to humans from monkeys	
1959	Death in the Congo reputed to be the first AIDS death	
1978	Gay men in US and Sweden	
1981	CDC reported the first case of AIDS	
1982	AIDS (Acquired Immune Deficiency syndrome) is used for first time	
1983	CDC warns Blood banks of possible problem	
	Pasteur Institute finds virus	
1984	Dr Robert Gallo "finds" virus	
	Human Immunodeficiency Virus (HIV) identified as cause of AIDS	
1985	EIA test kit to screen for antibodies to HIV. Japan and US are first to begin testing blood products	
1987	AZT approved	
	Regulations published: Screening of all Blood and plasma in US	
1989	First kit to detect HIV-1 antigens	
1991	10 million have HIV worldwide- 1million of whom are in the US.	



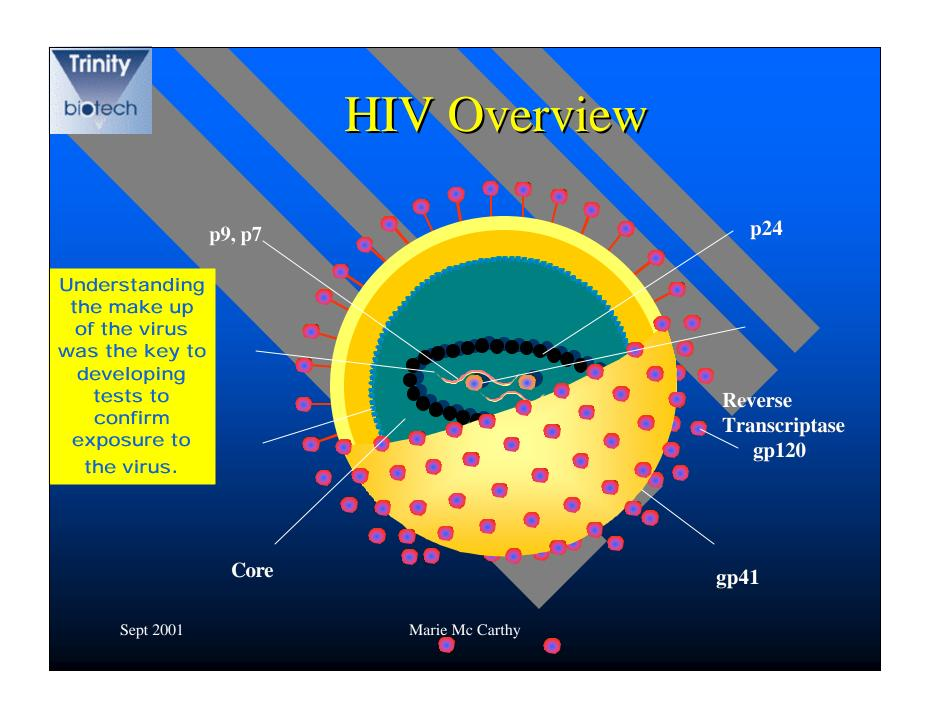
### HIV Overview



The HIV virus was discovered in 1984 and identified as the causative agent of AIDS.

Sept 2001

Marie Mc Carthy





### HIV Overview

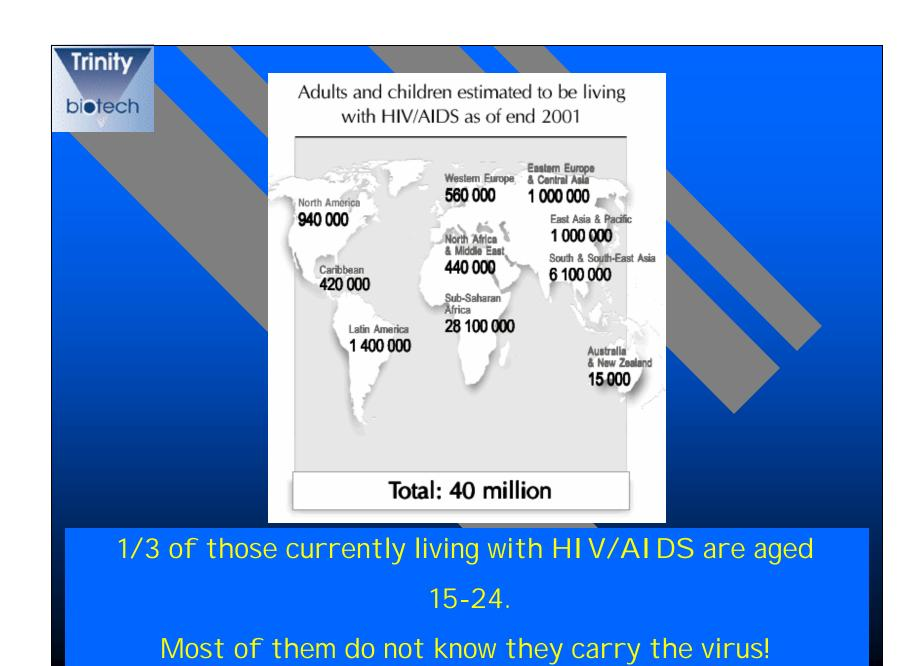
□ Since the 80's HIV has infected more than 60 million people with 3.0 million 201.

■ 4th leading cause

Over 95% of a common the developing world. Young adults a women.

■ In the year 2000, in Africa, there were 200,000 deaths due to war. There were 2,000,000 due to AIDS!

Sept 2001





### Sub-Saharan Africa

2.3 M African People died of AIDS in 2001

2.4 M new infections in 2001

28.1m Africans live with the virus

Prevalence rate among pregnant women varies from 30%-43%

However in Uganda prevalence among adults continues to fall.



### Uganda

First African country to have subdued a major HIV/AIDS epidemic:

Prevalence in pregnant women has fallen for 8 years in a row:

29.5% in 1992

to

11.25% in 2000

Sept 2001



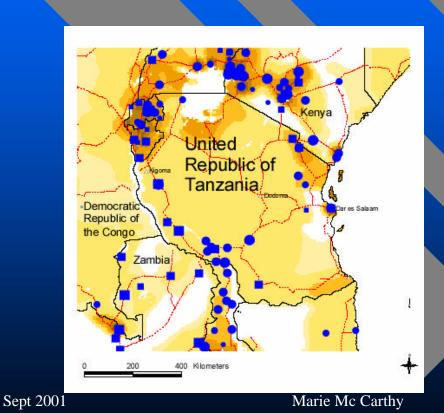
### Uganda

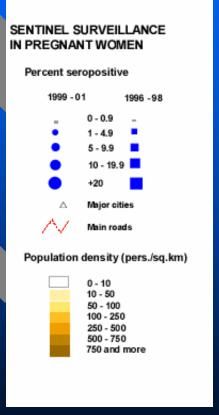
- Information.
- Education.
- Communication.
- Decentralized programmes that reach down to village level.

Sept 2001



# United Republic of Tanzania Epidemiological Facts on HIV/AIDS







## United Republic of Tanzania Epidemiological Facts

Population	Estimated Number living with
35,965,000	AIDs
Adults and Children	1,500,000
Adults (15-49)	1,300,00
Women (15-49)	750,000
Children (0-15)	170,000

Adult Rate 7.8%

Sept 2001



## United Republic of Tanzania Epidemiological Facts

Estimated number of Deaths	140,000
Estimated number of living Orphans	810,000

\*Statistics 2001



### <u>Tanzania</u>

40% of adolescent girls in Tanzania harbour serious misconceptions about how the virus is transmitted.

50% of Adult Tanzanian women know where they can be tested for HIV and only 6% have been.

#### Uganda

- Information
- Education
- Communication
- Decentralized programmes that reach down to village level.

Sept 2001



### Diagnosis of HIV

#### Antibody tests:

EIA; Indirect antibody sandwich, antigen sandwich

Western Blot; indirect antibody

Rapid tests; indirect antibody sandwich, antigen sandwich

Antigen tests:

EIA P24 tests

4th Generation:

Combi tests (EIA detecting antibody and antigen)

Sept 2001



### Diagnosis of HIV

## Screening and confirmatory algorithms

EIA screen, western blot confirmation.

Multiple EIAs – screen and confirm

Multiple rapid tests- screen and confirm

WHO and CDC have recommended and set guidelines for the use of HIV rapid tests in screening and confirmatory algorithms.

Sept 2001



## Trinity Biotech HIV rapid Tests

Capillus<sup>TM</sup> HIV1/HIV2
SeroCard<sup>TM</sup> HIV1/HIV2
Uni-Gold<sup>TM</sup> HIV1/HIV2

Involved in the manufacture and sales of HIV rapid tests for over 10 years

Tests are used by WHO, CDC and on a number of programmes in Africa, India and in the developing world.



**国家国际公司工作工作** 

One drop WASH to each sample port-absorb



Sept 2001



### Trinity Biotech HIV Tests

- Simple
- Easy to use
- Ease to interpret
- All of the reagents are supplied
  - Immediacy of Results
  - Newer tests one step and
  - Do not require refrigeration

#### Can be used to:

- Reduced Spread of Disease
- Immediate intervention and reduced loss to follow

up

• Effective counselling



## Capillus<sup>TM</sup> HIV 1/ HIV 2

Simple

Rapid assay

Easy to use

Whole Blood

Serum

Plasma

Sept 2001



### Capillus<sup>TM</sup> HIV 1/ HIV 2

### 3 Main Components

Recombinant HIV coated latex particles:

HIV-1: Recombinant HIV 1 *env* protein representing: gp 120 and gp 41.

HIV-2: Recombinant HIV 2 protein representing: gp 120 and gp 34.

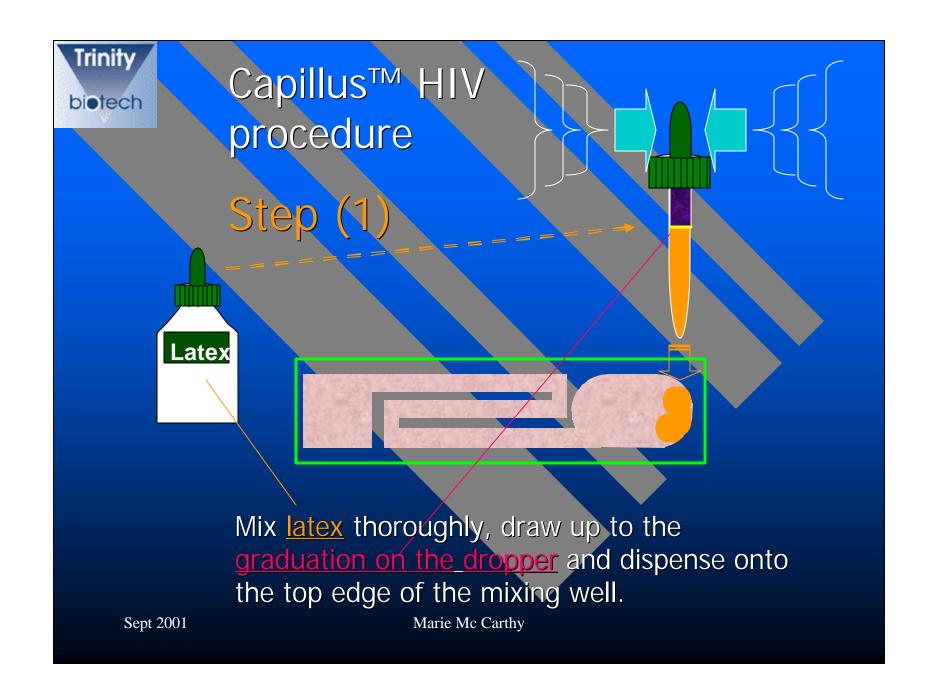


ARREST THE THE PARTY OF THE

Patented Capillary Slide

Positive and negative controls

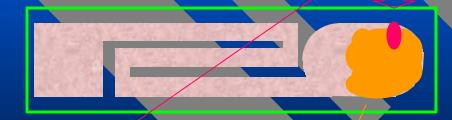
Sept 2001





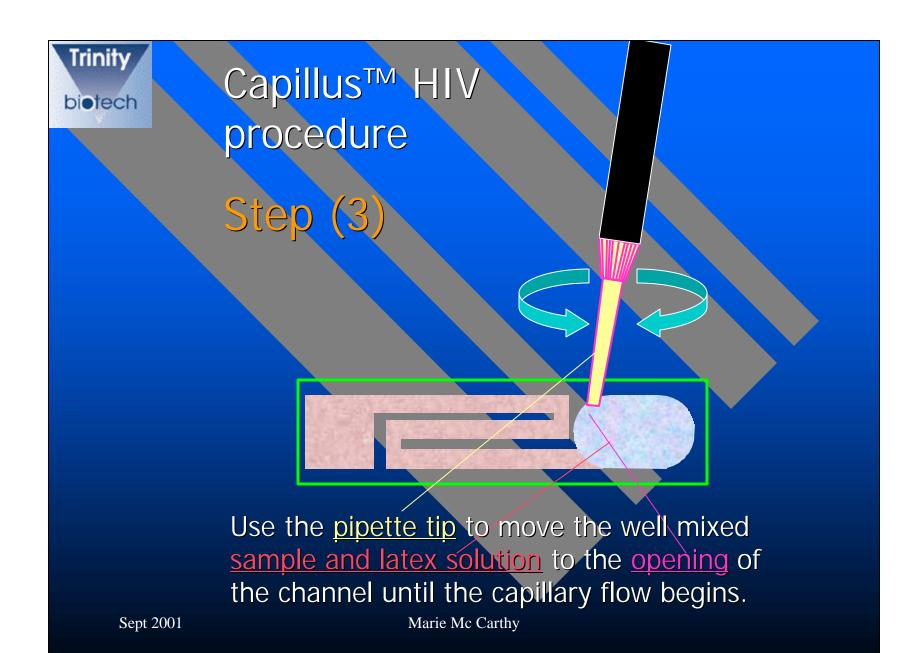
### Capillus™ HIV Procedure

Step (2)




Using the pipette and tip supplied, dispense the <u>sample</u> directly into the <u>latex</u> solution.

Sept 2001



Trinity
biotech

# Capillus™ HIV procedure Step (4)



Allow the <u>latex mixture</u> to flow through the entire capillary channel and into the <u>viewing window</u> before interpreting the result. This will require approximately 3 - 7 minutes.

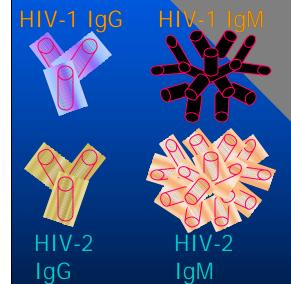
Sept 2001




#### Capillus™ HIV-1/HIV-2 Principle of Reaction (1)

Anti-HIV antibodies

Polystyrene latex bead

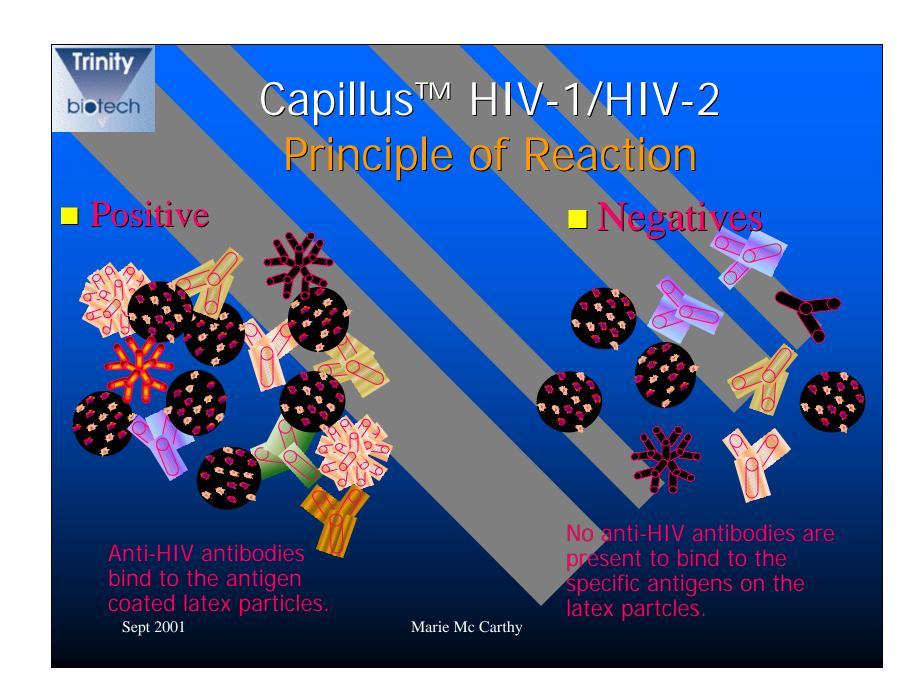




HIV-1 recombinant polypeptides

HIV-2 recombinant polypeptides

Sept 2001





# Capillus™ HIV-1/HIV-2

#### Positive



Observe viewing window.

Latex aggregation should be considered as initially reactive.

#### Negative



Sept 2001



### Capillus<sup>TM</sup> HIV1/ HIV 2

Capillus has been independently evaluated by organizations such as:

- □ WHO
- PHLS
- CDC
- SABTS
- ORSTROM
- Swedish Institute for Infectious
  Disease Control

Sept 2001



# Capillus<sup>TM</sup>HIV1/ HIV2 Field Data

#### Leads the field as:

- (1) Test of choice in the many new programs that effectively utilize rapid tests to determine serostatus and respond accordingly.
- (2) A test of choice of the World Health Organization.
- (3) In hospitals, clinics and counseling centers throughout the developing world

Capillus<sup>TM</sup> Trial Data Summary

	Site	Total Samples	Sensitivity	Specificity
	Swedish Inst.	245	100	99.2
	Orstrom, Nigeria	2300	100	99.9
	Ndola, Zimbabw	e 212	100	100
	CDC	756	100	100
	PHLS	664	100	99.7
	UVRL, Entebbe	211	100	99.3
	UVRL, Entebbe	2135	99.6	99.8
	SAIMR	188	100	100
	WHO, Antwerp	600	100	99.6
	Swedish Inst.			
	Phase 1	1110	100	99.8
Sept 200	Phase 2	1501	98.3	99.2



### Capillus<sup>TM</sup> HIV

Sensitivity:

= 99.8%

**Specificity:** 

= 99.5%

Sept 2001



Publications: WHO, Operational Characteristics of Commercially available assays to determine antibodies to HIV-1 and/or HIV-2 in Human Sera

Sensitivity: 100%

Specificity: 98.8%

Inter-reader variability %: 0

Ease of Performance: Very easy

Suitability for use in small labs: Very Suitable

Sept 2001



#### WHO Report

■ Ease of Performance:

Need to Prepare: Antigen, Substrate, Wash solution, conjugate, predilution of sample.

Stability after opening.

Items needed but not provided in kit.

Capillus<sup>TM</sup>: 20/20

Sept 2001



#### WHO

Suitability for use in small labs:

Sensitivity:

Specificity:

**Incubation Temp:** 

Shelf-Life:

Storage Temp:

Price:

Ease of performance:

Rapidity of Performance:

Washer/Agitator

Reading:

Capillus<sup>TM</sup> Scored 25/30

Sept 2001



#### Publications: Journal of Virological Methods Feb 02

Swedish Institute for infectious Disease control

With

Dept of Microbiology and Immunology, Muhimbili University College of Health Services Dar es Salaam

Objectives: Alternative confirmatory strategies for detection of Antibodies to HIV EIAs in laboratories of limited resources.

1412 fresh Serum.

3 rapid tests.

**Results:** Specificity of Capillus<sup>TM</sup> was best at 98.7%

**Testing Algorithm of Choice:** Use of Capillus<sup>TM</sup> followed by SeroCard<sup>TM</sup> which gave a specificity of 99.9%.

Sept 2001



Publication: Journal of Clinical Microbiology. Apr 2002

Department of Clinical Virology and Clinical Microbiology Tamil Nadu India.

**Objective:** Evaluate performance of Capillus<sup>TM</sup> on Hospital samples compared with EIA's.

There is significant need for simple tests for use in voluntary counselling and testing for HIV prevention measures.

EIA's are sensitive but require the necessary infrastructure, trained personnel and batch testing.

6655 samples were tested between 1998 and 2001

Results: Capillus<sup>TM</sup> had a sensitivity of 99% and a Specificity of 98.9%

Recommendation: "This test can safely be used for voluntary counselling and testing in India"

Sept 2001



Publication: International Journal of STD and AIDS 1998.

CDC Atlanta and Aids Information Centre Uganda.

Summary: On site HIV testing with same day results may improve services and increase the number of clients who learn their serostatus in developing.

Conducted Field trial using Capillus<sup>TM</sup> compared to standard EIA testing Algorithm.

Results: Sensitivity: 99.6%. Specificity: 98.8%

Results were returned to Clients in less than an hour.

27% increase in proportion of clients who learned their serostatus and received counselling.

Conclusion: Capillus<sup>TM</sup> was a simple rapid HIV test that could be accurately performed on-site within the timeframe of a clinic visit, increasing the number of clients who learn their serostatus and receive post-test counselling.

Sept 2001



# Capillus TMHIV 1/HIV 2 Summary:

- 5 minute test time
- Sensitivity>99%
- Specificity >99%
- WHO Approved
- All Reagents supplied
- No Equipment required
  - Mid-Level Training
  - Low Cost per test
     Marie Mc Carthy



# Capillus<sup>TM</sup> HIV 1/2 Summary

#### Ideal for:

- > At risk Pregnant Women
- Occupational exposure
- > Small labs with Limited facilities
- Out of Hours testing
- > VCT
- Situations where there is no:

  electricity, laboratory equipment, trained personnel,

  refrigeration.



#### SeroCard HIV

- Simple,
  - Rapid
- Easy to use
- Serum, plasma, Whole Blood.

SeroCard HIV is a lateral flow, membrane based EIA which yields results in 8 minutes.

Sept 2001



#### SeroCard<sup>TM</sup> HIV

There is field data available through these evaluations from many different countries including:

- ■Uganda
- ■Kenya
- ■Tanzania
- ■Senegal
- ■Mexico
  - ■Peru

Sept 2001

Trinity
biotech

#### SeroCard™ HIV Trial Data Summary

			<b>)</b>
Site	Total Samples	Sensitivity	Specificity
WHO 1	394	100	99.0
WHO 2	595	100	98.1
UCD	413	100	100
Liverpool	200	100	100
Senegal	247	99.1	98.48
Tanzania	56	100	100
Cork	550		100
Italy	837		100
VRL,Ire	238	100	100
Mexico	348	100	100
Peru	51	100	
USA	568	100	100
Uganda	383	99.5	93.8

Sept 2001



#### SeroCard™ HIV

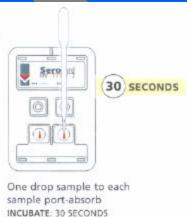
- Simple 8 step assay'
- No sample pretreatent.
  - Results in 8 minutes.
- HIV antibodies, if present, are captured by synthetic peptides immobilised on a membrane:
  - HIV 1 *env* protein representing gp 120 and gp 41.
- HIV 2, representing gp 120 and gp 34.
- Anti human conjugate binds specifically to the patient antibody

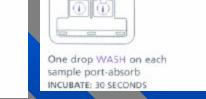


#### SeroCard™ HIV Assay Procedure







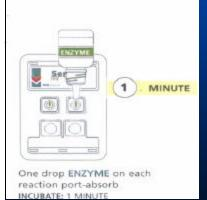


WASH

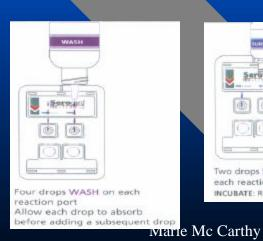
30 SECONDS





One drop WASH on each reaction port-absorb













#### SeroCard™ HIV Summary

- 8 Minute test time
- Sensitivity>99%
- Specificity >99%
- WHO Approved
- No Equipment necessary
- All reagents supplied
- Mid-level Training
- Low const per test

Sept 2001



### Uni-Gold™ HIV



Sept 2001



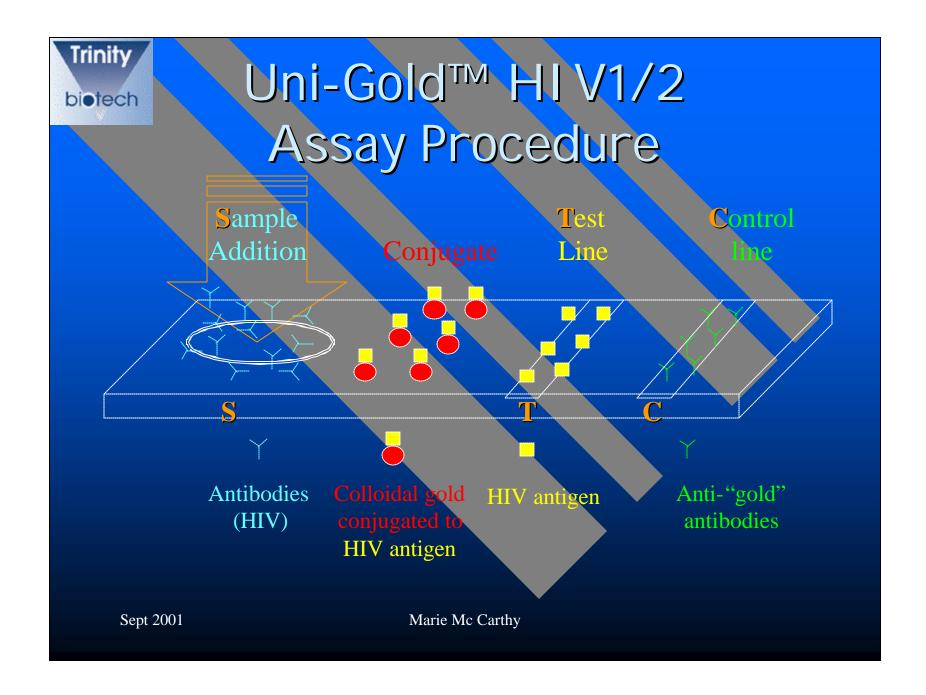
#### UNI-GOLDTM HIV

- ➤Simple test
- >Easy to use
- > Results in 10 Minutes
  - Single Step test
    - ≻One Reagent
- > All Reagents supplied
- ➤ No Equipment necessary
  - **≻Low Skill required**
- ➤ No Refrigeration requires
  - >Low Cost

Sept 2001



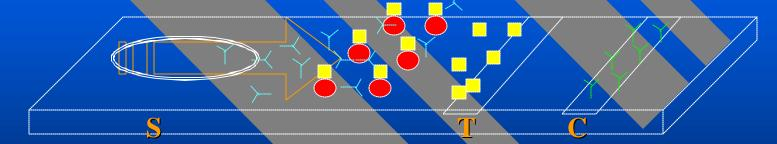
Sept 2001





Colloidal gold conjugated to HIV antigen

HIV Anti-"gold" antibodies



HIV antibodies (*if present*) migrate along the membrane and bind to the HIV antigen that is conjugated to the colloidal gold particles.

Sept 2001

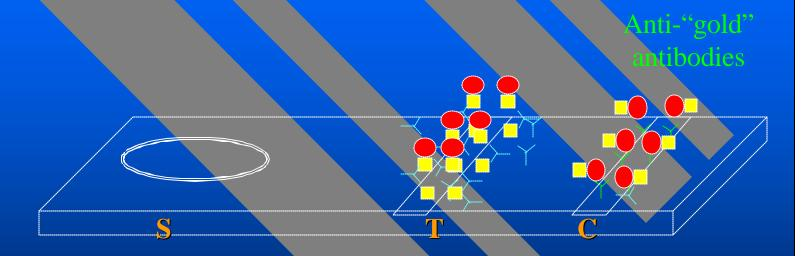


HIV anti-pold" antibodies

•The HIV antibody/ HIV antigen gold complex migrates along the membrane where the HIV antibodies also bind to the immobilised HIV antigen at the Test line forming a visible red band.

Sept 2001





- •The anti-"gold" antibodies immobilised at the Control line bind to any unbound colloidal gold particles forming a visible red band.
- •This Control line should <u>ALWAYS</u> appear to indicate that the test has performed correctly.

  Marie Mc Carthy



Sample

- Colloidal gold conjugated to antigen HIV antigen
- **≺** Anti-HIV antibody
- T Test Line

Anti-"Gold" antibody

C Control Line

Sept 2001



- ➤ Uni-Gold<sup>TM</sup> Devices can be stored from 2-27°C.
- ➤ Pipettes, wash and devices are supplied in the Uni-Gold™ HIV kit
- Serum, Plasma and Whole Blood (finger stick and venous blood) can be used
- ➤ Package Insert must be read prior to commencing testing
  - ➤ GLP must be followed during sample handling, and disposal
  - ► Uni-Gold<sup>TM</sup> HIV 1/2 devices must not be used past the expiry date


Sept 2001



Step 1: Removed required number of devices and pipettes. (If stored at 2-8°C allow devices to come to room temperature).

Step 2: Add 2 drops of sample to the sample port in the device using the pipette supplied





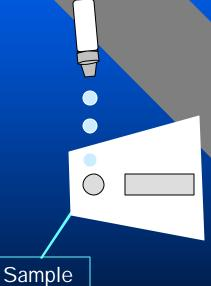


Buffer Pipette Uni-Gold™ HIV device

Sept 2001



Step 3: Add 3 drops of wash buffer



Step 4: Read the result at 10 minutes. The results are stable for an additional 10 minutes (20 minutes in total from the addition of the sample)

Sept 2001


Port

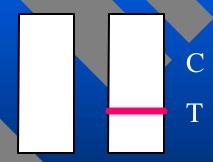
Trinity
biotech

# Uni-Gold™ HIV 1/2 Assay Procedure

Interpretation







#### **Positive:**

Red line in both the control and test regions.

#### **Negative:**

Red line in the control region only.

arthy

#### **Indeterminate:**

Red line does not appear in the control region. Sample must be run again on a fresh device. Trinity biotech

# Uni-Gold™ HIV 1/2 Performance

Uni-Gold™ HIV 1/2 has been evaluated by the following groups:

WHO

CAREC

NIH

Sept 2001

Institute	Sensitivity	Specificity	No of Specimens	Predicative values
WHO	100%	100%	250 80 positive whole blood 170 negative Whole Blood	PPV 100% NPV 100%
CAREC  Caribbean Epidemiology Centre	100%	99.7%	471 102 HIV positive fresh Sera 369 HIV negative fresh Sera 100 HIV positive frozen Plasma	PPV 99% NPV 100%
NIV  National Institute  for Virology	100%	100%	150 75 positive serum, plasma, whole blood 75 negative serum, plasma, whole blood	Not reported



# Uni-Gold™ HIV Summary

- > One Step.
- > Easy to use.
- Room Temperature Storage.
  - > No equipment necessary
    - > Proved reliability.
  - > Independently evaluated.

Sept 2001



### Uni-Gold<sup>TM</sup> HIV Summary

#### Ideal for:

- > At risk Pregnant Women
- Occupational exposure
- > Small labs with Limited facilities
- Out of Hours testing
- > VCT
- Situations where there is no:

  electricity, laboratory equipment, trained personnel,

  refrigeration.



## HIV rapids

# Trinity Biotech plc Thank You!

Sept 2001