1.4.3.1

					Area	a(s) in which s	chool missed A	YP		
				Reading/La	nguage Arts	Mathe	ematics	Other Acader	mic Indicator	
	NCES		NCES					Academic Indicator	Graduation	School Improvement
	Division		School	Proficiency	Participation	Proficiency	Participation	(elementary/m	Rate (high	Status for SY
Division Name	Code	School Name	Code	Target	Rate	Target	Rate	iddle schools)	school)	2006-2007
Arlington County Public Schools		Randolph Elementary*	13							Year 2
Arlington County Public Schools		Carlin Springs*	93							Year 2
Arlington County Public Schools		Barcroft Elementary	83			Х				Year 2
Arlington County Public Schools		Hoffman-Boston Elementary	1900	Х		Х				Corrective Action
Caroline County Public Schools		Bowling Green Primary*	236							Year 1
Charles City County Public Schools		Charles City County Elementary	260			Х				Year 2
Chesterfield County Public Schools		Falling Creek Middle	329	Х		Х				Year 1
Culpeper County Public Schools		Pearl Sample Elementary	380	Х		Х				Year 1
Essex County Public Schools	5101200	Essex Intermdiate	420	Х		Х				Year 2
Essex County Public Schools	5101200	Tappahannock Elementary	421	Х						Corrective Action
Fairfax County Public Schools		Mount Vernon Woods Elementary	543			Х				Year 1
Fairfax County Public Schools	5101260	Dogwood Elementary	458	Х		Х				Year 2
Fairfax County Public Schools		McNair Elementary	2272	Х		Х				Corrective Action
Henry County Public Schools	5101920	Axton Elementary	852	Х						Year 2
Henry County Public Schools	5101920	Mountain Olivet Elementary	2443	Х						Year 1
King George County Public Schools	5102100	King George Elementary	881	Х						Year 2
King William County Public Schools	5102120	Acquinton Elementary*	2151							Year 2
King William County Public Schools	5102120	Cool Spring Primary*	2339							Year 1
Louisa County Public Schools	5102280	Trevilians Elementary*	2066							Year 2
Lunenburg County Public Schools	5102310	Kenbridge Elementary	946	Х		Х				Year 1
Montgomery County Public Schools	5102520	Shawsville Elementary	1028	Х						Year 1
Nottoway County Public Schools	5102790	Nottoway Intermediate*	1165							Year 2
Orange County Public Schools	5102820	Orange Elementary	1175	Х		Х				Year 2
Page County Public Schools	5102850	Page County High*	1181							Year 1
Pittsylvania County Public Schools	5102940	Southside Elementary	1224			Х				Year 2
Prince Edward County Public Schools	5103060	Prince Edward Middle	2130	Х		Х				Corrective Action
Stafford County Public Schools	5103660	Rocky Run Elementary*	2547							Year 2

1.4.3.1

					Area	a(s) in which s	chool missed A	YP		
				Reading/La	nguage Arts	Mathe	ematics	Other Acader	mic Indicator	
								Academic		School
	NCES		NCES					Indicator	Graduation	Improvement
	Division		School	Proficiency	Participation	Proficiency	Participation	(elementary/m		Status for SY
Division Name	Code	School Name Annie B Jackson Elementary*	Code	Target	Rate	Target	Rate	iddle schools)	school)	2006-2007
Sussex County Public Schools	5103780	Annie B Jackson Elementary	2136							Corrective Action
Sussex County Public Schools	5103780	Ellen W Chambliss Elementary*	1640							Corrective
	0.00100									Action
Wythe County Public Schools	5104110	Jackson Memorial Elementary	1799		Х	Х	Х			Year 2
Alexandria City Public Schools	5100120	Patrick Henry Elementary	52			Х				Year 2
Alexandria City Public Schools	5100120	Jefferson-Houston Elementary*	44							Year 2
Hampton City Public Schools	5101800	Cesar Tarrant Elementary	736	Х		Х				Year 2
Hampton City Public Schools	5101800	Aberdeen Elementary	726	Х						Year 2
Hampton City Public Schools	5101800	Jane H Bryan Elementary	743	Х		Х				Year 2
Hampton City Public Schools	5101800	Francis Mallory Elementary	740	Х		Х				Year 2
Lynchburg City Public Schools	5102340	Heritage Elementary*	959							Year 1
Newport News City Public Schools	5102640	L. F. Palmer Elementary	1060	Х						Year 2
Newport News City Public Schools		Carver Elementary*	1043							Year 1
Newport News City Public Schools	5102640	Sedgefield Elementary	1073	Х		Х				Year 1
Petersburg City Public Schools		Peabody Middle	1197	Х	Х					Corrective
										Action
Petersburg City Public Schools	5102910	Westview Elementary	1204	Х	Х	Х	Х			Restructing -
										Planning
Petersburg City Public Schools	5102910	J. E. B. Stuart Elementary	1196	Х		Х				Corrective
Petersburg City Public Schools	5102910	Vernon Johns Middle	653	Х	Х	Х	Х			Action Restructing -
Telefaburg Oity Fublic Ceriolia	5102310		000	~	~	~	~			Implementation
Petersburg City Public Schools	5102910	Blandford Elementary	648	Х						Year 1
Portsmouth City Public Schools	5103000	Westhaven Elementary*	1264							Year 2
Richmond City Public Schools		Elkhardt Middle	1364	Х		Х	Х			Restructing -
										Planning
Richmond City Public Schools	5103240	G. H. Reid Elementary	1369	Х						Corrective
Diskmand City Dublis Ostasta	E400040	Montin Luthon King L. Miduli	4005	V						Action
Richmond City Public Schools	5103240	Martin Luther King Jr. Middle	1385	Х						Corrective Action
Richmond City Public Schools	5103240	Thomas C. Boushall Middle	2078	Х						Corrective
	0100240		2010	~						Action
Richmond City Public Schools	5103240	Chandler Middle	654	Х	Х	Х	Х			Restructing -
										Implementation

					Area	a(s) in which s	chool missed A	YP		
				Reading/La	nguage Arts	Mathe	ematics	Other Acader	nic Indicator	
	NCES		NCES					Academic Indicator	Graduation	School Improvement
Division Name	Division Code	School Name	School Code	Proficiency	Participation Rate	Proficiency	Participation Rate	(elementary/m iddle schools)	Rate (high school)	Status for SY 2006-2007
Richmond City Public Schools		Lucille M. Brown Middle*	1894	Target	Kale	Target	Kale		School)	Year 2
Richmond City Public Schools	5103240	Miles Jones Elementary*	1928							Year 1
Richmond City Public Schools	5103240	Richmond Alternative School	2307	Х	Х		Х			Year 1
Roanoke City Public Schools	5103300	Oakland Intermediate*	2217							Year 2
Roanoke City Public Schools	5103300	Garden City Elementary	1419	Х						Year 2
Roanoke City Public Schools	5103300	Preston Park Primary*	1431							Year 2
Roanoke City Public Schools	5103300	Lincoln Terrace Saturn Network	1425	Х						Corrective Action
Roanoke City Public Schools	5103300	Hurt Park Elementary	1423	Х						Year 2
Roanoke City Public Schools	5103300	Forest Park Magnet*	1418							Year 2
Roanoke City Public Schools	5103300	Fallon Park Elementary*	1416							Year 1
Suffolk City Public Schools	5103710	Elephant's Fork Elementary	1876	Х		Х				Year 1

*Denotes Title I schools that made AYP in 2005-2006 in the same subject area that caused the school to enter or advance into School Improvement.

					Area	a(s) in which s	chool missed A	YP		
				Reading/Language Arts Mathematics Other Acade				nic Indicator		
								Academic		School
	NCES		NCES					Indicator	Graduation	Improvement
	Division		School	Proficiency	Participation	Proficiency	Participation	(elementary/m	Rate (high	Status for SY
Division Name	Code	School Name	Code	Target	Rate	Target	Rate	iddle schools)	school)	2006-2007

		 		-	

					Area	a(s) in which s	chool missed A	YP		
				Reading/Language Arts Mathematics Ot				Other Acader		
								Academic		School
	NCES		NCES					Indicator	Graduation	Improvement
	Division		School	Proficiency	Participation	Proficiency	Participation	(elementary/m	Rate (high	Status for SY
Division Name	Code	School Name	Code	Target	Rate	Target	Rate	iddle schools)	school)	2006-2007

					Area	a(s) in which s	chool missed A	YP		
				Reading/Language Arts Mathematics Othe				Other Acaden	nic Indicator	
								Academic		School
	NCES		NCES					Indicator	Graduation	Improvement
	Division		School	Proficiency	Participation	Proficiency	Participation	(elementary/m	Rate (high	Status for SY
Division Name	Code	School Name	Code	Target	Rate	Target	Rate	iddle schools)	school)	2006-2007

					Area	a(s) in which s	chool missed A	YP		
				Reading/La	nguage Arts	Mathe	ematics	Other Acader	nic Indicator	
Division Name	NCES Division Code	School Name	NCES School Code			Proficiency Target	Participation Rate	Academic Indicator (elementary/m iddle schools)	Graduation Rate (high school)	School Improvement Status for SY 2006-2007
	1		1							

					Area	a(s) in which s	chool missed A	YP		
				Reading/La	nguage Arts	Mathe	ematics	Other Acader	nic Indicator	
Division Name	NCES Division Code	School Name	NCES School Code			Proficiency Target	Participation Rate	Academic Indicator (elementary/m iddle schools)	Graduation Rate (high school)	School Improvement Status for SY 2006-2007
						-				
	1		1							

					Area	a(s) in which s	chool missed A	YP		
				Reading/La	nguage Arts	Mathe	ematics	Other Acader	nic Indicator	
Division Name	NCES Division Code	School Name	NCES School Code			Proficiency Target	Participation Rate	Academic Indicator (elementary/m iddle schools)	Graduation Rate (high school)	School Improvement Status for SY 2006-2007
						-				
	1		1							

					Area	a(s) in which s	chool missed A	YP		
				Reading/La	nguage Arts	Mathe	ematics	Other Acader	nic Indicator	
Division Name	NCES Division Code	School Name	NCES School Code			Proficiency Target	Participation Rate	Academic Indicator (elementary/m iddle schools)	Graduation Rate (high school)	School Improvement Status for SY 2006-2007
						-				
	1		1							

					Area	a(s) in which s	chool missed A	YP		
				Reading/La	nguage Arts	Mathe	ematics	Other Acader	nic Indicator	
Division Name	NCES Division Code	School Name	NCES School Code			Proficiency Target	Participation Rate	Academic Indicator (elementary/m iddle schools)	Graduation Rate (high school)	School Improvement Status for SY 2006-2007
						-				
	1		1							

					Area	a(s) in which s	chool missed A	YP		
				Reading/La	nguage Arts	Mathe	ematics	Other Acader	nic Indicator	
Division Name	NCES Division Code	School Name	NCES School Code			Proficiency Target	Participation Rate	Academic Indicator (elementary/m iddle schools)	Graduation Rate (high school)	School Improvement Status for SY 2006-2007
						-				
	1		1							

					Area	a(s) in which s	chool missed A	YP		
				Reading/La	nguage Arts	Mathe	ematics	Other Acader	nic Indicator	
Division Name	NCES Division Code	School Name	NCES School Code			Proficiency Target	Participation Rate	Academic Indicator (elementary/m iddle schools)	Graduation Rate (high school)	School Improvement Status for SY 2006-2007
						-				
	1		1							

					Area	a(s) in which s	chool missed A	YP		
				Reading/La	nguage Arts	Mathe	ematics	Other Acader	nic Indicator	
Division Name	NCES Division Code	School Name	NCES School Code			Proficiency Target	Participation Rate	Academic Indicator (elementary/m iddle schools)	Graduation Rate (high school)	School Improvement Status for SY 2006-2007
						-				
	1		1							

					Area	a(s) in which s	chool missed A	YP		
				Reading/La	nguage Arts	Mathe	ematics	Other Acader	nic Indicator	
Division Name	NCES Division Code	School Name	NCES School Code			Proficiency Target	Participation Rate	Academic Indicator (elementary/m iddle schools)	Graduation Rate (high school)	School Improvement Status for SY 2006-2007
	1		1							

					Area	a(s) in which s	chool missed A	YP		
				Reading/La	nguage Arts	Mathe	ematics	Other Acader	nic Indicator	
Division Name	NCES Division Code	School Name	NCES School Code			Proficiency Target	Participation Rate	Academic Indicator (elementary/m iddle schools)	Graduation Rate (high school)	School Improvement Status for SY 2006-2007
						-				
	1		1							

					Area	a(s) in which s	chool missed A	YP		
				Reading/La	nguage Arts	Mathe	ematics	Other Acader	nic Indicator	
Division Name	NCES Division Code	School Name	NCES School Code			Proficiency Target	Participation Rate	Academic Indicator (elementary/m iddle schools)	Graduation Rate (high school)	School Improvement Status for SY 2006-2007
						-				
	1		1							

					Area	a(s) in which s	chool missed A	YP		
				Reading/La	nguage Arts	Mathe	ematics	Other Acader	nic Indicator	
Division Name	NCES Division Code	School Name	NCES School Code			Proficiency Target	Participation Rate	Academic Indicator (elementary/m iddle schools)	Graduation Rate (high school)	School Improvement Status for SY 2006-2007
						-				
	1		1							

					Area	a(s) in which s	chool missed A	YP		
				Reading/La	nguage Arts	Mathe	ematics	Other Acader	nic Indicator	
Division Name	NCES Division Code	School Name	NCES School Code			Proficiency Target	Participation Rate	Academic Indicator (elementary/m iddle schools)	Graduation Rate (high school)	School Improvement Status for SY 2006-2007
						-				
	1		1							

					Area	a(s) in which s	chool missed A	YP		
				Reading/La	nguage Arts	Mathe	ematics	Other Acader	nic Indicator	
Division Name	NCES Division Code	School Name	NCES School Code			Proficiency Target	Participation Rate	Academic Indicator (elementary/m iddle schools)	Graduation Rate (high school)	School Improvement Status for SY 2006-2007
						-				
	1		1							

					Area	a(s) in which s	chool missed A	YP		
				Reading/La	nguage Arts	Mathe	ematics	Other Acader	nic Indicator	
Division Name	NCES Division Code	School Name	NCES School Code			Proficiency Target	Participation Rate	Academic Indicator (elementary/m iddle schools)	Graduation Rate (high school)	School Improvement Status for SY 2006-2007
						-				
	1		1							

					Area	a(s) in which s	chool missed A	YP		
				Reading/La	nguage Arts	Mathe	ematics	Other Acader	nic Indicator	
Division Name	NCES Division Code	School Name	NCES School Code			Proficiency Target	Participation Rate	Academic Indicator (elementary/m iddle schools)	Graduation Rate (high school)	School Improvement Status for SY 2006-2007
						-				
	1		1							


					Area	a(s) in which s	chool missed A	YP		
				Reading/La	nguage Arts	Mathe	matics	Other Acader	nic Indicator	
Division Name	NCES Division Code	School Name	NCES School Code			Proficiency Target	Participation Rate	Academic Indicator (elementary/m iddle schools)	Graduation Rate (high school)	School Improvement Status for SY 2006-2007
	-					-				
					I			I		


					Area	a(s) in which s	chool missed A	YP		
				Reading/La	nguage Arts	Mathe	matics	Other Acader	nic Indicator	
Division Name	NCES Division Code	School Name	NCES School Code			Proficiency Target	Participation Rate	Academic Indicator (elementary/m iddle schools)	Graduation Rate (high school)	School Improvement Status for SY 2006-2007
	-					-				
					I			1		


					Area	a(s) in which s	chool missed A	YP		
				Reading/La	nguage Arts	Mathe	matics	Other Acader	nic Indicator	
Division Name	NCES Division Code	School Name	NCES School Code			Proficiency Target	Participation Rate	Academic Indicator (elementary/m iddle schools)	Graduation Rate (high school)	School Improvement Status for SY 2006-2007
	-					-				
					I			I		

					Area	a(s) in which s	chool missed A	YP		
				Reading/La	nguage Arts	Mathe	matics	Other Acader	nic Indicator	
Division Name	NCES Division Code	School Name	NCES School Code			Proficiency Target	Participation Rate	Academic Indicator (elementary/m iddle schools)	Graduation Rate (high school)	School Improvement Status for SY 2006-2007
	-					-				
					I			1		

					Area	a(s) in which s	chool missed A	YP		
				Reading/La	nguage Arts	Mathe	ematics	Other Acader	nic Indicator	
Division Name	NCES Division Code	School Name	NCES School Code	Proficiency Target	Participation Rate	Proficiency Target		Academic Indicator (elementary/m iddle schools)		School Improvement Status for SY 2006-2007








									1	
i			 							
1										
	1	I	 	I	I	I	I	I	I	

1							
		-			-		
,							

Image: state of the state
Image: state of the state
Image: Constraint of the second sec



L	l	l	l		l				l	l	·