(114-11:

113

DEPARTMENT OF THE INTERIOR,

CENSUS OFFICE.

FRANCIS A. WALKER, Superintendent, Appointed April 1, 1879; resigned November 3, 1881. CHAS. W. SEATON, Superintendent, Appointed November 4, 1881.

OF THE CENSUS

LIBRARY

32

PRODUCTION, TECHNOLOGY, AND USES

 \mathbf{OF}

PETROLEUM AND ITS PRODUCTS.

 $\mathbf{B}\mathbf{Y}$

S. F. PECKHAM.

THE MANUFACTURE OF COKE.

BY

JOSEPH D. WEEKS.

BUILDING STONES OF THE UNITED STATES,

AND

STATISTICS OF THE QUARRY INDUSTRY FOR 1880.



WASHINGTON: GOVERNMENT PRINTING OFFICE. 1884.

LETTER OF TRANSMITTAL.

DEPARTMENT OF THE INTERIOR, CENSUS OFFICE, WASHINGTON, D. C., September 24, 1884.

Hon. H. M. TELLER,

Secretary of the Interior.


SIR: I have the honor to transmit herewith the tenth volume of the quarto series comprising the final report on the Tenth Census. The volume contains three reports, viz: (1) On the Production, Technology, and Uses of Petroleum and its Products, by S. F. Peckham; (2) on the Manufacture of Coke, by Joseph D. Weeks; (3) on the Building Stones of the United States and Statistics of the Quarry Industry, by George W. Hawes *et al.*

The report on the building stones of the United States was originally confided to the late Dr. George W. Hawes, curator of the department of mineralogy and lithology in the National Museum, whose regretted death prevented its completion by himself. After his decease the work was continued on the general plan originally designed, and under the subsequent supervision of Mr. Henry Gannett was brought to completion. The names of the authors who assisted in its preparation are appended to such chapters or parts as were contributed by them. I have the honor to be, very respectfully, your obedient servant,

> C. W. SEATON, Superintendent of Census.

> > iii

2713



(An Original Photograph.)

R E P O R T

114

ON THE

PRODUCTION, TECHNOLOGY, AND USES

 \mathbf{OF}

PETROLEUM AND ITS PRODUCTS.

BY

S. F. PECKHAM.

SPECIAL AGENT.

LETTER OF TRANSMITTAL

SECTION 10.—FLOODING.....

Page. vii, viii

PART I.

THE NATURAL HISTORY OF PETROLEUM, TOGETHER WITH A DESCRIPTION OF THE METHODS EMPLOYED I PRODUCTION, TRANSPORTATION, AND SALE OF PETROLEUM IN THE UNITED STATES, AND STATISTI THE PRODUCTION OF PETROLEUM IN THE UNITED STATES AND FOREIGN COUNTRIES DURING THE ENDING MAY 31, 1880.	CS OF
CHAPTER I.—HISTORY OF THE DISCOVERY OF PETROLEUM AND THE DEVELOPMENT OF THE PETROLEUM INDUSTRY	1–18 3–5 5–9 9–10 10, 11
DRAKE'S WELL (AUGUST, 1859)	11–14 14, 15 16
Section 8.—Historical notice of the petroleum industry of Canada Section 9.—Historical notice of the Japanese petroleum industry Section 10.—Historical notice of the Peruvian petroleum industry	17 17 17, 18
Section 11.—Historical notice of the Italian and other petroleum industries	18
CHAPTER II.—THE GEOGRAPHICAL DISTRIBUTION OF PETROLEUM AND OTHER FORMS OF BITUMEN Section 1.—The occurrence of bitumen in the United States Section 2.—Geographical distribution of bitumen in foreign countries	19-36 19-27 27-36
CHAPTER IIITHE GEOLOGICAL OCCURRENCE OF BITUMENS. Section 1General considerations Section 2The geological occurrence of petroleum in Eastern North America.	37-52 37, 38 38-52
CHAPTER IV.—THE CHEMISTRY OF PETROLEUM SECTION 1.—THE CHEMISTRY OF CRUDE PETROLEUM SECTION 2.—THE PROXIMATE ANALYSIS OF PETROLEUM SECTION 3.—THE CHEMICAL ACTION OF REAGENTS UPON PETROLEUM AND ITS PRODUCTS	53–59 53, 54 54–58 58, 59
CHAPTER V.—THE ORIGIN OF BITUMENS	59-74 59 59-61 62-65 65-67 67-74
CHAPTER VI.—THE DEVELOPMENT OF OIL TERRITORY	75, 76
CHAPTER VII.—THE PRODUCTION OF OIL	77–91 77, 78 78–81 81, 82
SECTION 4.—DRILLING WELLS. SECTION 5.—THE TORPEDO. SECTION 6.—LOCATION OF WELLS. SECTION 7.—THE OIL-SAND	82-84 84, 85 85, 86
SECTION 7.—THE OIL-SAND SECTION 8.—THE MANAGEMENT OF WELLS. SECTION 9.—YIELD OF WELLS.	87-89

iii

90, 91

	Page.
CHAPTER VIII.—TRANSPORTATION AND STORAGE OF PETROLEUM	
SECTION 1.—EARLY HISTORY OF TRANSFORTATION	
SECTION 2.—PIPE-LINES	
Section 3.—Concerning iron-tank fires	95-98
SECTION 4.—CONCERNING THE STORAGE OF OIL AND ACCUMULATED STOCK	
SECTION 5STATISTICS OF THE TRANSPORTATION OF OIL DURING THE CENSUS YEAR.	101, 102
CHAPTER IXPETROLEUM IN COMMERCE.	
Section 1.—Commercial varieties	103, 104
SECTION 2.—THE MANAGEMENT OF PIPE-LINES	
SECTION 3.—BROKERAGE	
SECTION 4.—PETROLEUM AS AN ARTICLE OF FOREIGN COMMERCE	107-110
TABLE OF EXPANSION OF THE WEST VIRGINIA NATURAL OILS	111-115
TABLES FOR THE RAPID AND EXACT COMPUTATION OF THE NUMBER OF GALLONS CONTAINED IN ANY GIVEN	
WEIGHT OF OIL OR OTHER LIQUID LIGHTER THAN WATER, WITHOUT MEASURING OR GAUGING	116-118
TABLES OF COMPARATIVE WEIGHTS AND MEASURES OF OIL.	118 - 132
TABLE OF THE SPECIFIC GRAVITY CORRESPONDING TO EACH DEGREE OF BAUME'S HYDROMETER; ALSO, THE	
NUMBER OF POUNDS CONTAINED IN ONE UNITED STATES GALLON AT 60° F	133
CHAPTER X PRODUCTION OF PETROLEUM IN THE UNITED STATES DURING THE CENSUS YEAR	~~ *
SECTION 1.—THE CONDITIONS OF THE PROBLEM	134-137
SECTION 2.—WELL STOCKS	
SECTION 3.—OIL THAT WAS WASTED AND BURNED	
SECTION 4.—ESTIMATE OF THE PRODUCTION OF THIRD-SAND OIL DURING THE CENSUS YEAR	
SECTION 5.—THE ACCUMULATION OF STOCKS	140-142
SECTION 6STATISTICS OF CAPITAL AND LABOR EMPLOYED IN THE PRODUCTION OF PETROLEUM DURING THE CENSUS	·
YEAR	
SECTION 7.—GENERAL STATISTICS RELATING TO THE PRODUCTION OF THIRD-SAND PETROLEUM	
Section 8.—The production of the Pacific coast	
Section 9The foreign production of petroleum in competition with the United States	151-154

PART II.

THE TECHNOLOGY OF PETROLEUM.

CHAPTER 1, MIXTURES OF PETROLEUM	157
Section 1.—Filtered petroleum	157
Section 2.—Mixtures of petroleum	
	107
CHAPTER IIPARTIAL DISTILLATION.	158
Section 1Sunned oils	158
Section 2.—Reduced oils	199
CHAPTER IIIGENERAL TECHNOLOGY OF PETROLEUM BY DISTILLATION	150 109
Section 1.—Introduction	
SECTION 2.—EARLY METHODS.	160
SECTION 3.—DESTRUCTIVE DISTILLATION	
SECTION 4DESCRIPTION OF THE APPARATUS USED IN MANUFACTURING PETROLEUM	
Section 5.—Description of an establishment in which the products are general	
SECTION 6DESCRIPTION OF A MANUFACTORY WHERE NAPHTHAS, ILLUMINATING OILS, AND RESIDUUM ARE PRODUCED.	166, 167
Section 7.—Miscellaneous processes	167.168
CHAPTER IV.—PARAFFINE	168-178
Section 1.—History	168-170
Section 2.—Sources of crude paraffine	170-173
SECTION 3.—PREPARATION OF PARAFFINE	
SECTION 4.—PROPERTIES OF PARAFFINE	
	110-110
CHAPTER VSUBJECTS OF INTEREST IN CONNECTION WITH THE TECHNOLOGY OF PETROLEUM	178-185
SECTION 1"CRACKING"	179 190
Section 2.—"Treatment"	
SECTION 3.—"SLUDGE"	100-100
Section 4.—Fires	182, 183
SECTION 5.—THE SPECIAL TECHNOLOGY OF CALIFORNIA PETROLEUM	184, 185
CHAPTER VI,-STATISTICS OF THE MANUFACTURE OF PETROLEUM DURING THE CENSUS YEAR	100 100
CHAITER VI. SIATISTICS OF THE MANUFACTORE OF PETROLEUM DURING THE CENSUS YEAR.	186-192
SECTION 1INTRODUCTION	186
SECTION 2CAPITAL, LABOR, AND WAGES.	187
SECTION 3MATERIALS EMPLOYED IN MANUFACTURING PETROLEUM	187,188
Section 4.—The products of manufacture	188190
SECTION 5BUILDINGS, MACHINERY, ETC	190-192

iv

.

PART III.

THE USES OF PETROLEUM AND ITS PRODUCTS.

"Chapter I.—The use of mineral oils for lubrication	195-213		
SECTION 1.—INTRODUCTION			
Section 2.—Specific gravity			
Section 3.—Content of volatile material			
SECTION 4.—THE FLASHING POINT	197, 198		
Section 5.—Spontaneous combustion			
Section 6.—Fluidity	199		
SECTION 7.—CHEMICAL TESTS	199-202		
Section 8.—Practical results of the investigations of Professor Ordway	203		
SECTION 9 DETERMINATION, OF THE VALUE OF LUBRICATING OILS BY MECHANICAL TESTS.	203-213		
CHAPTER IITHE USES OF PETROLEUM AND ITS PRODUCTS FOR ILLUMINATION	214-239		
Section 1.—Introduction	HEAT NOT		
SECTION 2.—SAFE OILS			
Section 3.—Methods of testing petroleum	223-236		
SECTION 4.—PETROLEUM LEGISLATION IN THE UNITED STATES			
Section 5.—Burners			
"CHAPTER III,-NATURAL GAS AND THE CARBURETTING OF GAS AND AIR			
SECTION 1.—OCCURRENCE AND COMPOSITION OF NATURAL GAS			
SECTION 2 USE OF NATURAL GAS IN THE MANUFACTURE OF LAMPBLACK, ETC			
SECTION 3GAS FROM CRUDE PETROLEUM, PARAFFIRE OIL, AND RESIDUOM			
Section 5.—Carburettors			
SECTION D.—CARBURETTORS	340, 240		
CHAPTER IVTHE USE OF PETROLEUM AND ITS PRODUCTS AS FUEL	247-251		
SECTION 1.—THEORETICAL CONSIDERATIONS	247, 248		
SECTION 2.—PETROLEUM AS A STEAM FUEL			
SECTION 3.—PETROLEUM AND ITS PRODUCTS IN THE MANUFACTURE OF IRON			
SECTION 4.—STOVES			
SECTION 5MISCELLANEOUS APPLICATIONS	251		
CHAPTER V.—THE USES OF PETROLEUM IN MEDICINE	252-256		
SECTION 1.—THE PHYSIOLOGICAL EFFECTS OF PETROLEUM AND ITS PRODUCTS	252		
SECTION 2.—PETROLEUM AND ITS PRODUCTS AS THERAPEUTICS			
SECTION 3.—PHARMACEUTICAL PREPARATIONS OF PETROLEUM			
CHAPTER VI.—MISCELLANEOUS USES OF PETROLEUM AND ITS PRODUCTS			
CHAPTER VIITHE INFLUENCE OF PETROLEUM UPON CIVILIZATION	261-280		
CHAPTER VIIITHE BIBLIOGRAPHY OF BITUMEN AND ITS RELATED SUBJECTS			

LIST OF ILLUSTRATIONS.

FRONTIS	SPIECE: A PETROLEUM FIELD (AN ORIGINAL PHOTOGRAPH).	
Map	I.—SHOWING THE DISTRIBUTION OF BITUMEN THROUGHOUT THE WORLD	33
	II.—Showing the areas that produced bitumen in the United States and Canada	· 1
	III.—Showing the developed oil fields of western Pennsylvania and New York	21
	IV.—THE VOLCANO OIL REGION OF WEST VIRGINIA	. 51
	VTHE OIL REGIONS OF KENTUCKY AND TENNESSEE	25
	VI BITUMEN-PRODUCING LOCALITIES IN SOUTHERN OHIO, WEST VIRGINIA, AND KENTUCKY	24
	VII.—SHOWING BITUMEN SPRINGS IN TEXAS AND LOUISIANA	26
	VIIISHOWING LOCALITIES IN MICHIGAN AND CANADA THAT HAVE PRODUCED BITUMEN	27
CHART	IShowing the annual production of petroleum, and development of the individual districts in the oil region of Pennsylvania and southern New York	149
	IIPROPORTIONAL PRODUCTION OF THE OIL REGION OF PENNSYLVANIA AND SOUTHERN NEW YORK, AND THAT	147
	OF THE INDIVIDUAL DISTRICTS	149
	IIISHOWING THE ANNUAL PRODUCTION OF PETROLEUM IN THE OIL REGION OF PENNSYLVANIA AND SOUTHERN	
	NEW YORK, SINCE ITS DISCOVERY, WITH THE VALUES OF THE PRODUCTION IN CURRENCY AND IN GOLD.	150
PLATE	IPIECE OF THE HURONIAN SHALE INCLOSING THE ALBERTITE VEIN IN NEW BRUNSWICK	73
	II PORTION OF THE SURFACE OF A HORSE OF SANDSTONE FOUND INCLOSED IN THE GRAHAMITE VEIN, RITCHIE	
•	COUNTY, WEST VIRGINIA	74
	III PROFILE THROUGH AXIS OF WEST VIRGINIA ANTICLINAL FROM OHIO RIVER TO LITTLE KANAWHA RIVER	48
	IV SECTIONS ON THE OHIO RIVER ABOVE MARIETTA, AT HORSE NECK, WEST VIRGINIA, AND BETWEEN LAUREL	
· · · ·	FORK JUNCTION AND PETROLEUM, WEST VIRGINIA.	49

γ

 WEL, 1880.—FIG. 5. DELLING WELL AND FULL STEING OF TODS. WIL.—GENBRALIZED GENOLOGICAL SECTION FROM THE VARIOUS OF TODS. WIL.—GENBRALIZED VERTICAL SECTION FROM THE YOF OF THE UPPER BARREN COAL MEASTINGS DOWN TO THE CORRESPOND. TO BEOW THE VARIOUS OF DATA AND CHEAK, PENNSTLYAMA. GENTEFEROUS LIGHETONE, TO BROW THE VARIOUS OF DATA AND KEASTINGS OF NON TO THE CORRESPOND. CARTEFEROUS LIGHETONE, TO BROW THE VARIOUS OF DATA AND KEAST DEWY ORE, AND PENNSTLYAMA. SECTION OF BITURINOUS ROKE ON BROK'S NATE ABRARANC COUNTY, CALTORNEL [FG. 1, PENNSTLYAMA. C. D.D. OL SHENSTRA, ALBANA [FG. 2, PAGE 32]. X.—OLD OL SHENSTRA, ALBANA [FG. 2, PAGE 32]. X.—SECTION FHOODEN SULFING RAVELY, KINTUCKY [FG. 3, PAGE 63].—SECTION ON LITTLE PAINT CREEK, JOHNSON COUNTY, KNITUCKY [FG. 3, PAGE 63] X.I.—SECTION FHOROUGH SULFHUE MOUNTAIN AND OMA PLATEAU, WENTHA COUNTY, CALTORNIA [FG. 5, PAGE 63] X.I.—SECTION FROM BONYSLAW TO SCHONNORA, EAST GALICIA [FIG. 7, PAGE 72].—SECTION OF VEIN OF ASTHLATUM NEAR ACTION THEOREM FOR REIG (FG. 15, PAGE 73]	PLATE	VVERTICAL SECTION OF WHITE OAK ANTICLINAL, WEST VIRGINIA VIFIG. 1. PUMPING WELL, 1861FIG. 2. PUMPING WELL, 1868FIG. 3. PUMPING WELL, 1878FIG. 4. FLOWING	Page. 50 ²
 YIIGENERALIZED GEOLOGICAL SECTION FROM THE OF PHE UPPER BAREN COAL CHERAL, PARSULANAL. YIIGENERALIZED VERTICAL SECTION FROM THE OF PHE UPPER BAREN COAL MEASTERS DOWN TO THE GORMEROUS LIMESTONE, TO SHOW THE VAHIOUS OL HORIZONS OF CANADA, NEW YORE, AND PENNSULANAL. YSECTION OF INTUNINOUS ROCKS ON BIGG'S RANCE, SANTA BARBARA COUNTY, CALIFORNIA [FIG.], PAGE 2] BITOLINEN AT SELENITZA, ADAMIA [FIG. 2, PAGE 32] XOLD OL SPRINGS, PARTY CREEK, JOHNSON COUNTY, KENTUCKY [FIG. 3, PAGE 63.]-SECTION ON LITTLE PAINT CREEK, JOINSON CONTY, [KENTUCKY [FIG. 5, PAGE 63] XISECTION FROM BORYSLAW TO SERIODICA, EAST GALEAG (JCONTY, CALIFORNIA [FIG. 5, PAGE 68] XIISECTION FROM BORYSLAW TO SERIODICA, EAST GALEAL [FIG. 7, PAGE 72.]-SECTION OF VEIN OF ASPHALTUM NAR HAVAN, CULL [FIG. 5, PAGE 63] XIISECTION FROM BORYSLAW TO SERIODICA, EAST GALEAL [FIG. 7, PAGE 72.]-SECTION OF VEIN OF ASPHALTUM NAR HAVAN, CULL [FIG. 5, PAGE 67] XIISECTION FROM BORYSLAW TO SERIODICA EAST BALLY MENTURA COUNTY, CALIFORNIA [FIG. 5, PAGE 68] XIISECTION FROM DORYSLAW TO SERIODICA TA DEAGINE [FIG. 16, PAGE 80] XIISEDE VIEW OF DERINGCA AT NEETS, SOURCE [FIG. 16, PAGE 80] XIVSIDE LIEVATION OF DERINGCA AND BARGEN [FIG. 16, PAGE 80] XIVLEND LIEVATION OF DERINGCA AND BARGEN [FIG. 16, PAGE 80] XIITEMPER-SCHEW [FIG. 28, PAGE 81]DEVENSION [FIG. 28, PAGE 81]DEVENSION HIE [FIG. 30, PAGE 81]DEVENSION [FIG. 28, PAGE 81]DEVENSION [FIG. 30, PAG	•		8 2 ~
 CIGNNEREDOUS LIMESTORE, TO SHOW THE VARIOUS OLI IORIZONS DE CANADA, NEW YORE, AND PENNSULVANA. IXBECTION OF ENTURINOUS FOODS ON BIGG'S RANCE, SANTA BAEBARA COUNTY, CALIFORNIA [FIG.], PAGE 21]			45
 IX.—SECTION OF BITUMINOUS ROCKS ON BIGG'S EANCH, SANTA BARBARA COUNTY, CALIFORNIA [FIG. 1, PAGE 21] BITUMEN AT BELENNIZA, ALBAMIA [FIG. 9, PAGE 32] X.—OLD OL SPHLNGS, PANT CREEK, JOINSON COUNTY, KENTUCKY [FIG. 3, PAGE 63.]—SECTION ON LITTLE PAINT CREEK, JOINSON COUNTY, KENTUCKY [FIG. 4, PAGE 63.]—CROW'S NEST, ON PAINT CREEK, JOINSON COUNTY, KENTUCKY [FIG. 5, PAGE 63] XI.—SECTION THROUGH SULPHUR MOUNTAIN AND O'AI PLATEAU, VENUTA COUNTY, CALIFORNIA [FIG. 6, PAGE 65] XI.—SECTION THROUGH SULPHUR MOUNTAIN AND O'AI PLATEAU, VENUTA COUNTY, CALIFORNIA [FIG. 6, PAGE 65] XII.—SECTION THROUGH SULPHUR MOUNTAIN AND O'AI PLATEAU, VENUTA COUNTY, CALIFORNIA [FIG. 6, PAGE 65] XII.—SECTION THRONG FORM GIVEN AND CONTAIN AND O'AI PLATEAU, VENUTA COUNTY, CALIFORNIA [FIG. 6, PAGE 65] XII.—SECTION IT HOUSENANT OS CHORDNICA, LEAG GAILLA [FIG. 7, PAGE 72].—SECTION OF VENN OF ASPHALTUM NEAR HAVANA, CUDA [FIG. 8, PAGE 79] MILI.—FOUNDATION TIMBERE FOR RG [FIG. 15, PAGE 76] XVI.—SIDE VIEW OF DERRICK AND BINGINE [FIG. 16, PAGE 80] XVI.—SIDE VIEW OF DERRICK AND BINGINE [FIG. 17, PAGE 80] XVI.—SIDE VIEW OF DERRICK AND BINGINE [FIG. 17, PAGE 80] XVI.—SIDE VIEW OF DERRICK AND BINGINE [FIG. 17, PAGE 80] XVI.—SIDE VIEW OF DERRICK AND ROMSH SHOWING UES OF TEMPER-SCHEW AND DEBRICK-LIGHT [FIG. 19, PAGE 81] XVII.—EIGHT-INCH RAKER [FIG. 30, PAGE 81] XVII.—EIGHT-INCH RAKER [FIG. 30]. AGE 81] XVI.—SIDE RESTORM OF PURPHYS WELL, PAGE 81] XXI.—CROSS-SECTION OF PURPHYS WELL, 1862 XXI.—CROSS-SECTION OF PURPHYS WELL, 1861, PAGE 85] XXII.—CROSS-SECTION OF PURPHYS WELL, 1861, NEAR 85] XXII.—CROSS-SECTION OF PURPHYS WELL, 1862, NEOROTHYS DESTILATES [FIG. 37, PAGE 82] XXII.—CROSS-SECTION OF PURPHYS WELL, 1862, NEOROTHYS DISTILATES [FIG. 35, PAGE 83] XXII.—CROSS-SECTION O			
 KENTOGY [FIG. 5, PAGE 63] XISECTION THROUGH SULFRUE NUMERAN AND OTAL PLATEAU, VENTURA COUNTY, CALIFORNIA [FIG. 6, PAGE 68] XIISECTION FROM BONYSLAW TO SCHODNICA, EAST GALIGIA [FIG. 7, PAGE 72,]—SECTION OF VEIN OF ASPHALTUM NEAR HAVAN, CUBA [FIG. 9, PAGE 73] BITUTHER IN ALLANIA [FIGS. 9, PAGE 73] KIIFOUNDATION TIMBERS FOR RIG [FIG. 15, PAGE 73] XIVSide ELEVATION OF DEBRICK AND ENGINE [FIG. 16, PAGE 80]		IX.—SECTION OF BITUMINOUS ROCKS ON BIGG'S RANCH, SANTA BARBARA COUNTY, CALIFORNIA [FIG. 1, PAGE 21] BITUMEN AT SELENITZA, ALBANIA [FIG. 2, PAGE 32] X.—OLD OIL SPRINGS, PAINT CREEK, JOHNSON COUNTY, KENTUCKY [FIG. 3, PAGE 63.]—SECTION ON LITTLE PAINT	46*
 XISECTION TEROUGE SULFULE MOUNTAIN AND ONLIPLATEAU, VERVILAR COUNTY, CALIFORNIA [Fig. 6, pAge 66] XIISECTION FROM BORYSLAW TO SCHODNIOA, EAST GALIGIA [Fig. 7, pAge 72]-SECTION OF VEIN OF ASPHALTUM NEAR HAVANA, CUBA [Fig. 8, pAge 72] BITUMEN IN ALBANIA [Fig. 8, pAge 72] XIIFOUNDATION TIMBERS FOR RIG [Fig. 15, pAge 73] XIVSide ELEVATION OF DERRICE [Fig. 16, pAge 86] XVHORIZOTTAL FROMEDITION OF DERRICE [Fig. 16, pAge 80] XVHORIZOTTAL FROMEDITION OF DERRICE [Fig. 16, pAge 80] XVHORIZOTTAL FROMEDITION OF DERRICE [Fig. 8, pAge 82] XVIEND ELEVATION OF DERRICE [Fig. 8, pAge 82] XVIINSIDE VIEW OF DERRICE [Fig. 8, pAge 86] XVIIIINSIDE VIEW OF DERRICE [Fig. 8, pAge 86] XVIIISIGHT-INCH BIT [Fig. 8, pAge 81] XVIIIJANE [Fig. 38, pAge 81.]ROPE SOCKET [Fig. 35, pAGE 81]RING SOCKET [Fig. 37, PAGE 81] XXTEMPER-SOREW [Fig. 26, pAge 81.]FIVE-AND-ONE-HALF-INCH BIT [FIG. 30], PAGE 81] XXTEMPER-SOREW [Fig. 36, pAge 81.]WOEDEN CONDUCTOR [Fig. 32, PAGE 81.]CROSE-SECTION OF PLANDER SOCKET [Fig. 35, PAGE 81] XXICROSE-SECTION OF PLANTING WELL, 861WOODEN CONDUCTOR [Fig. 32, PAGE 87.]CROSE-SECTION OF PUMPING WELL, 1800 [FIG. 30], PAGE 81]		CREEK, JOHNSON COUNTY, REATOCKY [FIG. 4, PAGE 03.]—GROW'S NEST, ON FAINT CREEK, JOHNSON COUNTY, KENTICKY [FIG. 5, PAGE 63]	
 XIISECTION FROM BORYSLAW TO SCHODNICA, EAST GALICIA [FIG. 7, PAGE 72,]-SECTION OF VEIN OF ASFHALTUM NEAR HAVANA, CUBA [FIG. 8, PAGE 72] BITULEN IN ALBANIA [FIG. 8, 040, 11, 12, 13, and 14, PAGE 73] XIIIFOUNDATION TIMBERS FOR RIG [FIG. 15, PAGE 79] XIVSIDE LEEVATION OF DERRICK AND ENSINE [FIG. 16, PAGE 80] XVHORIZONTAL PROJECTION OF DERRICK AND ENSINE [FIG. 17, PAGE 80] XVIEND ELEVATION OF DERRICK AND ENSINE [FIG. 17, PAGE 80] XVIEND ELEVATION OF DERRICK AND ENSINE (FIG. 17, PAGE 80] XVIEND ELEVATION OF DERRICK AND ENSINE USE OF TEMPER-SCREW AND DERRICK-LIGHT [FIG. 19, PAGE 81] XVIIEND ELEVATION OF DERRICK AND ENSINE ONE-HALF-INCH BIT [FIG. 21, PAGE 81] XVIIEND THEW OF DERRICK AND ENSINE (FIG. 25, PAGE 81.]RUGE SOCKET [FIG. 27, PAGE 81] XVIJARS [FIG. 23, PAGE 81.]ROPE SOCKET [FIG. 25, PAGE 81] XXTEAPTER-SCREW [FIG. 26, PAGE 81] XXTEAPTER-SCREW [FIG. 26, PAGE 85] XXITOMPEDO BEFORE EXPLOSION [FIG. 31, PAGE 85] XXICROSS-SECTION OF PUMPING WELL, 1861-WOODER CONDUCTOR [FIG. 32, PAGE 87.]CROSS-SECTION OF PUMPING WELL, 1868 [FIG. 35], PAGE 86] XXIICROSS-SECTION OF PUMPING WELL, WROUGHT-INON DRIVE-FIPE, 1876 [FIG. 34, PAGE 87.]CROSS-SECTION OF PUMPING WELL, 1868 [FIG. 35], PAGE 87] XXIICROSS-SECTION OF PUMPING WELL, WROUGHT-INON DRIVE-FIPE, 1876 [FIG. 34, PAGE 87.]CROSS-SECTION OF FLOWING WELL, 1868 [FIG. 35], PAGE 86] XXIISCHORENSON DRUMENT [FIG. 46], PAGE 86] XXIISCHORENSON DRUMENT [FIG. 46], PAGE 86] XXIVSUCHER-ROD NOVEMENT [FIG. 46], PAGE 86] XXIISCHORENSON DRUMENT [FIG. 41, PAGE 162]TANSVERSE VERTICAL SECTION OF CHINDRICAL STILL [FIG. 35], PAGE 162]TANSVERSE VERTICAL SECTION OF CHESE-BOX-STILL SECTION OF CHESE-BOX-STILL SECTION OF CHESES-BOX-STILL SECTION OF CHESES-BOX-STILL SECTION OF CHESES-BOX-STILL SECTION OF CHESES-BOX		XI -Section through Sulphur Mountain and Olai plateau. Ventura county, California [Fig. 6, page 68]	
BITUMEN IN ALDANA (FIGS. 9, 10, 11, 12, 13, and 14, PAGE 73]		XIISection from Boryslaw to Schodnica, East Galicia [Fig. 7, page 72.]-Section of vein of asphaltum	
 XIIIFOUNDATION TIMBERS FOR RIG [FIG. 15, FAGE 70] XIVSIDE ELEVATION OF DERRICK AND ENGINE [FIG. 17, FAGE 80] XVHORIZONTAL FROMEDETION OF DERRICK AND ENGINE [FIG. 17, FAGE 80] XVIEND ELEVATION OF DERRICK AND ENGINE [FIG. 17, FAGE 80] XVIIEND ELEVATION OF DERRICK AND ENGINE [FIG. 17, FAGE 80] XVIIINSIDE VIEW OF DERRICK AN INGHT, SHOWING USE OF TEMPER-SOREW AND DERRICK-LIGHT [FIG. 19, FAGE 81] XVIIICHARTINCH BIT [FIG. 20, FAGE 81.]-FIVE-AND-ONE-HALF-INCH BIT [FIG. 21, FAGE 81] XIXJARS [FIG. 23, FAGE 81.]-ROPE SOCKET [FIG. 25, FAGE 81.]-FIVE-AND-ONE-HALF-INCH REAMER [FIG. 20, FAGE 81] XXTEMPER-SOREW [FIG. 26, FAGE 81.]-WHENCH [FIG. 28, FAGE 81] XXTORFERD BEFORE EXPLOSION [FIG. 31, FAGE 85] XXIICONSE-SECTION OF PUMPING WELL, 1861-WOODER CONDUCTOR [FIG. 32, FAGE 87.]-CROSS-SECTION OF PUMPING WELL, 1861-WOODER CONDUCTOR [FIG. 34, FAGE 87.]-CROSS-SECTION OF PUMPING WELL, 1861-WOUDER CONDUCTOR [FIG. 34, FAGE 87.]-CROSS-SECTION OF PUMPING WELL, 1862-CAST-IRON DRIVE-FIFE [FIG. 33, FAGE 87] XXIIICSOSE-SECTION OF PUMPING WELL, WOUCHT-IRON DRIVE-FIFE, 1878 [FIG. 34, FAGE 87.]-CROSS-SECTION OF PUMPING WELL, 1860 [FIG. 36, FAGE 86] XXIVSUCHER-ROD MOVEMENT [FIG. 36, FAGE 86] XXIVHORIZONTAL SECTION OF CULDRICAL STILL [FIG. 37, FAGE 162.]TRANSVERSE VERTICAL SECTION OF CREESE-BOX-STILL SETTING [FIG. 30, FAGE 162.]VERTICAL SECTION OF CREESE-BOX-STILL SETTING [FIG. 41, FAGE 162.]VERTICAL SECTION OF CREESE-BOX-STILL STITUR [FIG. 41, FAGE 162.]SECTION OF STILL HEAD [FIG. 42, FAGE 163] XXVIISECTION OF CONDENSING DRUM [FIG. 41, FAGE 162.]SECTION OF STEAM-FIPE FOR STILL HEAD [FIG. 42, FAGE 163] XXVIISECTION OF CONDENSING DRUM [FIG. 41, FAGE 162.]VERTICAL SECTION OF CHEESE-BOX-STILL STITUR [FIG. 46, FAGE 122.]SECTION OF STEAM-FIPE FOR STILL HEAD [FIG. 42, FAGE 163] XXVIISECTION OF CONDENSING DRUM [FIG. 41, FAGE 162.]VERTICAL SECTION OF CHE		Bruinen in Albania [Figs. 9, 10, 11, 12, 13, and 14, page 73]	
 XIV.—SIDE ELEVATION OF DERRICK AND ENGINE [FIG. 16, PAGE 80]			
 XV.—HORIZONTAL PROJECTION OF DERRICK AND ENGINE [FIG. 17, PAGE 80]			
 XVIEND ELEVATION OF DERRICK [FIG. 18, PAGE 80] XVIIINSIDE VIEW OF DERRICK AT NIGHT, SHOWING USE OF TEMPER-SCREW AND DERRICK-LIGHT [FIG. 19, PAGE 81] XVIIIEINGT-INCH BIT [FIG. 20, PAGE 81.]-FIVE-AND-ONE-HALF-INCH BIT [FIG. 21, PAGE 81.]-AUGER STEM [FIG. 22, PAGE 81.]-SINKER BAR [FIG. 24, PAGE 81] XIXJANS [FIG. 25, PAGE 81.]-FROPE SOCKET [FIG. 25, PAGE 81.]-FIVE-AND-ONE-HALF-INCH REAMER [FIG. 29, PAGE 81.]-EIGHT-INCH REAMER [FIG. 30, PAGE 81.]-FIVE-AND-ONE-HALF-INCH REAMER [FIG. 29, PAGE 81.]-EIGHT-INCH REAMER [FIG. 30, PAGE 81] XXTEMPER-SCREWE [FIG. 26, PAGE 81.]-WRENCH [FIG. 27, PAGE 81.]-FIVE-AND-ONE-HALF-INCH REAMER [FIG. 29, PAGE 81.]-EIGHT-INCH REAMER [FIG. 30, PAGE 81] XXITORPEDO BEFORE EXPLOSION [FIG. 31, PAGE 55]. XXILCROSS-SECTION OF PUMPING WELL, 1861-WOODEN CONDUCTOR [FIG. 32, PAGE 87.]-CROSS-SECTION OF PUMPING WELL, 1868-CAST-IRON DRIVE-IPIE [FIG. 33, PAGE 67]. XXIICROSS-SECTION OF PUMPING WELL, WROUGHT-IRON DRIVE-PIE, 1876 [FIG. 34, PAGE 87.]-CROSS-SECTION OF PULPING WELL, 1868 [FIG. 35, PAGE 86]. XXIVLATERAL VERTICAL SECTION OF CVINNRICAL STILL [FIG. 37, PAGE 162.]-TRANSVERSE VERTICAL SECTION OF CYLINDRICAL STILL [FIG. 36, PAGE 162]. XXVLATERAL VERTICAL SECTION OF CVINNRICAL STILL [FIG. 37, PAGE 162.]-VERTICAL SECTION OF CHEESE-BOX-STILL SECTION OF CONDENSING DRUM [FIG. 41, PAGE 162.]-VERTICAL SECTION OF CHEESE-BOX-STILL SECTION OF COMENSING DRUM [FIG. 41, PAGE 162.]-VERTICAL SECTION OF CREESE-BOX-STILL SECTION OF COMENSING DRUM [FIG. 41, PAGE 162.]-VERTICAL SECTION OF CREESE-BOX-STILL SECTION OF COMENSING DRUM [FIG. 41, PAGE 162.]-VERTICAL SECTION OF COMENSING DRUM [FIG. 41, PAGE 162.]-VERTICAL SECTION OF CONDUCTION ARARANSEMENT FOR DISTRIBUTING DISTILLATES [FIG. 43, PAGE 163] XXVIISECTION OF CONDENSING DRUM [FIG. 41, PAGE 162.]-SECTION OF STEAM-PIPE FOR STILL HEAD [FIG. 42, PAGE 162] XXVIIRAMDOHR'S PARAFFINE FILTERING APFARATUS [FIG.		XVHORIZONTAL PROJECTION OF DERRICK AND ENGINE [FIG. 17, PAGE 80]	
 XVII.—INSIDE VIEW OF DERRICK AT NIGHT, SHOWING USE OF TEMPER-SCREW AND DERRICK-LIGHT [FIG. 19, PAGE 81] XVIII.—EIGHT-INCH BIT [FIG. 20, PAGE 81.]—FIVE-AND-ORE-HALF-INCH BIT [FIG. 21, PAGE 81.]—AUGER STEM [FIG. 22, PAGE 81.]—SIXKER BAR [FIG. 24, PAGE 81] XIX.—JARS [FIG. 23, PAGE 81.]—ROPE SOCKET [FIG. 25, PAGE 81.]—RING SOCKET [FIG. 27, PAGE 81]		XVI.—END ELEVATION OF DERRICK [FIG. 18, PAGE 80]	
PAGE 81.]-SINKER BAR [FIG. 24, PAGE 81]		XVIIInside view of derrick at night, showing use of temper-screw and derrick-light [Fig. 19, page 81]	
 XIX.—JARS [FIG. 23, PAGE 81.]—ROPE SOCKET [FIG. 25, PAGE 81.]—RING SOCKET [FIG. 27, PAGE 81]			
 XX.—TEMPER-SCREW [FIG. 26, PAGE 81.]—WRENCH [FIG. 28, PAGE 81.]—FIVE-AND-ONE-HALF-INCH REAMER [FIG. 29, PAGE 81.]—EIGHT-INCH REAMER [FIG. 30, PAGE 81]. XXI.—TORPEDO BEFORE EXPLOSION [FIG. 31, PAGE 85]. XXII.—CROSS-SECTION OF FUMPING WELL, 1861—WOODEN CONDUCTOR [FIG. 32, PAGE 87.]—CROSS-SECTION OF FUMPING WELL, 1868—CAST-IRON DRIVE-FIPE [FIG. 33, PAGE 87]. XXII.—CROSS-SECTION OF FUMPING WELL, 1861—WOODEN CONDUCTOR [FIG. 32, PAGE 87.]—CROSS-SECTION OF FUMPING WELL, 1868—CAST-IRON DRIVE-FIPE [FIG. 33, PAGE 87]. XXIV.—CROSS-SECTION OF FUMPING WELL, WROUGHT-IRON DRIVE-FIPE, 1878 [FIG. 34, PAGE 87.]—CROSS-SECTION OF FLOWING WELL, 1880 [FIG. 35, PAGE 87]. XXIV.—SUCHER-ROD MOVEMENT [FIG. 36, PAGE 86]. XXV.—LATERAL VERTICAL SECTION OF CYLINDRICAL STILL [FIG. 37, PAGE 162.]—TRANSVERSE VERTICAL SECTION OF CYLINDRICAL STILL [FIG. 38, PAGE 162]. XXVI.—HORIZONTAL SECTION OF CHIESE-BOX-STILL SECTION OF CONDUNCAL STILL SECTION OF CONDUNING HERE [FIG. 40, PAGE 162]. XXVII.—SECTION OF CONDENSING DRUM [FIG. 41, PAGE 162.]—SECTION OF STEAM-FIPE FOR STILL HEAD [FIG. 42, PAGE 162.]—DLAGRAM SHOWING ARRANGEMENT FOR DISTRIBUTING DISTILLATES [FIG. 43, PAGE 163]. XXVIII.—RAMDOHR'S PARAFFINE FILTERING APARATUS [FIG. 41, PAGE 162.]—SECTION OF STEAM-FIPE FOR STILL HEAD [FIG. 42, PAGE 162.]—DLAGRAM SHOWING ARRANGEMENT FOR DISTRIBUTING DISTILLATES [FIG. 43, PAGE 163]. XXVIII.—RAMDOHR'S PARAFFINE FILTERING APARATUS [FIG. 44, PAGE 174.]—RAMDOHR'S PARAFFINE FILTERING APARATUS [FIG. 45, PAGE 174.]—RAMDOHR'S CHARCOAL PULVERIZING DRUM OR CYLINDER [FIG. 46 and 47, PAGE 175]. XXIX.—SALLERON-URBAIN TESTER [FIG. 48, PAGE 223.]—TAGLIABUE'S OPEN TESTER [FIG. 49, PAGE 224.]—SAYBOLT'S TESTER [FIG. 51, PAGE 224.]—TAGLIABUE'S CLOSED TESTER [FIG. 52, PAGE 224.]—TAGLIABUE'S CLOSED TESTER [FIG. 52, PAGE 224.]—TAGLIABUE'S CLOSED TESTER [FIG. 54, PAGE 224.]—ABEL'S TESTER [FIG. 51, PAGE 224.]—TAGLIABUE'S CLOSED TESTER [FIG. 54, PAGE 224.]—CAGLIABUE'S TESTER		PAGE 81.]—SINKER BAR [FIG. 24, PAGE 81]	
 29, PAGE 81.]—EIGHT-INCH REAMER [FIG. 30, PAGE 81]		XIX.—JARS [FIG. 23, PAGE 81.]—ROPE SOCKET [FIG. 25, PAGE 81.]—RING SOCKET [FIG. 27, PAGE 81]	
 XXI.—TORPEDO BEFORE EXPLOSION [FIG. 31, PAGE 85] XXII.—CROSS-SECTION OF PUMPING WELL, 1861—WOODEN CONDUCTOR [FIG. 32, PAGE 87.]—CROSS-SECTION OF PUMPING WELL, 1868—CAST-IRON DRIVE-TIPE [FIG. 33, PAGE 87] XXIII.—CROSS-SECTION OF PUMPING WELL, WROUGHT-IRON DRIVE-FIPE, 1878 [FIG. 34, PAGE 87.]—CROSS-SECTION OF FLOWING WELL, 1860 [FIG. 35, FAGE 87] XXIV.—SUCCER-ROD MOVEMENT [FIG. 36, PAGE 88] XXV.—LATERAL VERTICAL SECTION OF CVLINDRICAL STILL [FIG. 37, PAGE 162.]—TRANSVERSE VERTICAL SECTION OF CYLINDRICAL STILL [FIG. 38, PAGE 163] XXVI.—HORIZOXTAL SECTION OF CHEESE-BOX-STILL SETTING [FIG. 39, PAGE 162.]—VERTICAL SECTION OF CHEESE-BOX-STILL SECTION OF STEAM-PIPE FOR STILL HEAD [FIG. 42, PAGE 162] XXVI.—HORIZOXTAL SECTION GRUM [FIG. 41, PAGE 162.]—SECTION OF STEAM-PIPE FOR STILL HEAD [FIG. 42, PAGE 162.]—INTERVENCE OF STILL SECTION OF CHEESE-BOX-STILL SECTION OF CONDENSING DRUM [FIG. 41, PAGE 162.]—SECTION OF STEAM-PIPE FOR STILL HEAD [FIG. 42, PAGE 162.] XXVII.—SecTION OF CONDENSING DRUM [FIG. 41, PAGE 162.]—SECTION OF STEAM-PIPE FOR STILL HEAD [FIG. 42, PAGE 162.] XXVII.—RAMDOHR'S PARAFFINE FILTERING APPARATUS [FIG. 44, PAGE 174.]—RAMDOHR'S PARAFFINE FILTERING APPARATUS [FIG. 45, PAGE 174.]—RAMDOHR'S CHARCOAL PULVERIZING DRUM OR CYLINDER [FIG. 46 and 47, PAGE 175] XXIX.—SALLERON-URBAIN TESTER [FIG. 48, PAGE 223.]—TAGLIABUE'S OPEN TESTER [FIG. 49, PAGE 224.]—SAYBOLT'S TESTER [FIG. 50, PAGE 224.]—ABEL'S TESTER [FIG. 51, PAGE 224.]—TAGLIABUE'S CLOSED TESTER [FIG. 52, PAGE 224.]—TAGLIABUE'S CLOSED TESTER [FIG. 55, PAGE 225.]—ENGLER'S TESTER 			
 XXII.—CROSS-SECTION OF FUMPING WELL, 1861—WOODEN CONDUCTOR [FIG. 32, PAGE 87.]—CROSS-SECTION OF FUMPING WELL, 1868—CAST-IRON DRIVE-PIPE [FIG. 33, PAGE 87]			290>
 WELL, 1868—CAST-IRON DRIVE-PIPE [FIG. 33, PAGE 87] XXIII.—CROSS-SECTION OF PUMPING WELL, WROUGHT-IRON DRIVE-PIPE, 1878 [FIG. 34, PAGE 87.]—CROSS-SECTION OF FLOWING WELL, 1880 [FIG. 35, PAGE 87]. XXIV.—SUCCERF.ROD MOVEMENT [FIG. 36, PAGE 88]. XXV.—LATERAL VERTICAL SECTION OF CYLINDRICAL STILL [FIG. 37, PAGE 162.]—TRANSVERSE VERTICAL SECTION OF CYLINDRICAL SECTION OF CYLINDRICAL STILL [FIG. 37, PAGE 162.]—TRANSVERSE VERTICAL SECTION OF CYLINDRICAL SECTION OF CHEESE-BOX-STILL SETTING [FIG. 39, PAGE 162.]—VERTICAL SECTION OF CHEESE-BOX- STILL SECTION OF CHEESE-BOX-STILL SETTING [FIG. 39, PAGE 162.]—VERTICAL SECTION OF CHEESE-BOX- STILL SECTION OF CONDENSING DRUM [FIG. 41, PAGE 162.]—SECTION OF STEAM-PIPE FOR STILL HEAD [FIG. 42, PAGE 162.]—DIAGRAM SHOWING ARRANGEMENT FOR DISTRIBUTING DISTILLATES [FIG. 43, PAGE 163] XXVIII.—RAMDOHR'S PARAFFINE FILTERING APPARATUS [FIG. 44, PAGE 174.]—RAMDOHR'S PARAFFINE FILTERING AP- PARATUS [FIG. 45, PAGE 174.]—RAMDOHR'S CHARCOAL PULVERIZING DRUM OR CYLINDER [FIGS. 46 and 47, PAGE 175] XXIX.—SALLERON-URBAIN TESTER [FIG. 48, PAGE 223.]—TAGLIABUE'S OPEN TESTER [FIG. 49, PAGE 224.]—SAYBOLA'S TESTER [FIG. 50, PAGE 224.]—ABEL'S TESTER [FIG. 51, PAGE 224.]—TAGLIABUE'S CLOSED TESTER [FIG. 52, PAGE 224.]—TAGLIABUE'S CLOSED TESTER [FIG. 53, PAGE 224.]—TAGLIABUE'S CLOSED TESTER [FIG. 52, PAGE 224.]—TAGLIABUE'S CLOSED TESTER [FIG. 53, PAGE 224.]—TAGLIABUE'S TESTER 			
 XXIII.—CROSS-SECTION OF PUMPING WELL, WROUGHT-IRON DRIVE-PIPE, 1878 [FIG. 34, PAGE 87.]—CROSS-SECTION OF FLOWING WELL, 1880 [FIG. 35, PAGE 87]. XXIV.—SUCKER-ROD MOVEMENT [FIG. 36, PAGE 88]. XXV.—LATERAL VERTICAL SECTION OF CYLINDRICAL STILL [FIG. 37, PAGE 162.]—TRANSVERSE VERTICAL SECTION OF CYLINDRICAL STILL [FIG. 38, PAGE 162] XXVI.—HORIZONTAL SECTION OF CHEESE-BOX-STILL SETTING [FIG. 39, PAGE 162.]—VERTICAL SECTION OF CHEESE-BOX-STILL SECTION OF CHEESE-BOX-STILL SECTION OF CHEESE-BOX-STILL SETTING [FIG. 40, PAGE 162] XXVI.—HORIZONTAL SECTION OF CHEESE-BOX-STILL SETTING [FIG. 39, PAGE 162.]—VERTICAL SECTION OF CHEESE-BOX-STILL SECTION OF CONDENSING DRUM [FIG. 41, PAGE 162.]—VERTICAL SECTION OF CHEESE-BOX-STILL SECTION OF CONDENSING DRUM [FIG. 41, PAGE 162.]—VERTICAL SECTION OF CHEESE-BOX-STILL SECTION OF CONDENSING DRUM [FIG. 41, PAGE 162.]—SECTION OF STEAM-PIPE FOR STILL HEAD [FIG. 42, PAGE 162.]—DIAGRAM SHOWING ARRANGEMENT FOR DISTRIBUTING DISTILLATES [FIG. 43, PAGE 163] XXVIII.—RAMDOHR'S PARAFFINE FILTERING APPARATUS [FIG. 44, PAGE 174.]—RAMDOHR'S PARAFFINE FILTERING APPARATUS [FIG. 45, PAGE 174.]—RAMDOHR'S CHARCOAL PULVERIZING DRUM OR CYLINDER [FIGS. 46 and 47, PAGE 175] XXIX.—SALLERON-URBAIN TESTER [FIG. 48, PAGE 223.]—TAGLIABUE'S OPEN TESTER [FIG. 49, PAGE 224.]—SAYBOLT'S TESTER [FIG. 50, PAGE 224.]—ABEL'S TESTER [FIG. 51, PAGE 224.]—TAGLIABUE'S CLOSED TESTER [FIG. 52, PAGE 224.]—TAGLIABUE'S CLOSED TESTER [FIG. 52, PAGE 224.]—TAGLIABUE'S CLOSED TESTER [FIG. 52, PAGE 224.]—TAGLIABUE'S CLOSED TESTER [FIG. 53, PAGE 224.]—TAGLIABUE'S CLOSED TESTER [FIG. 52, PAGE 224.]—TAGLIABUE'S CLOSED TESTER [FIG. 52, PAGE 224.]—TAGLIABUE'S CLOSED TESTER [FIG. 54, PAGE 224.]—ENGLER'S TESTER 			
 XXIVSUCKER-ROD MOVEMENT [FIG. 36, PAGE 88]		XXIII.—CROSS-SECTION OF PUMPING WELL, WROUGHT-IRON DRIVE-FIPE, 1878 [FIG. 34, FAGE 87.]—CROSS-SECTION OF	
 XXV.—LATERAL VERTICAL SECTION OF CYLINDRICAL STILL [FIG. 37, PAGE 162.]—TRANSVERSE VERTICAL SECTION OF CYLINDRICAL STILL [FIG. 38, PAGE 162] XXVI.—HORIZONTAL SECTION OF CHEESE-BOX-STILL SETTING [FIG. 39, PAGE 162.]—VERTICAL SECTION OF CHEESE-BOX-STILL SETTING [FIG. 40, PAGE 162] XXVII.—Section of condensing drum [Fig. 41, PAGE 162.]—Section of steam-pipe for still head [Fig. 42, PAGE 162.]—Diagram showing arrangement for distributing distillates [Fig. 43, PAGE 163] XXVII.—Ramdohr's paraffine filtering apparatus [Fig. 44, PAGE 174.]—Ramdohr's paraffine filtering apparatus [Fig. 44, PAGE 174.]—Ramdohr's paraffine filtering apparatus [Fig. 45, PAGE 174.]—Ramdohr's of cylinder [Figs. 46 and 47, PAGE 175] XXIX.—Salleron-Urbain tester [Fig. 48, PAGE 223.]—Tagliabue's ofen tester [Fig. 49, PAGE 224.]—Saybolt's tester [Fig. 50, PAGE 224.]—Abel's tester [Fig. 51, PAGE 224.]—Tagliabue's closed tester [Fig. 52, PAGE 224.]—Tagliabue's closed tester [Fig. 53, PAGE 224.]—Tagliabue's closed tester [Fig. 55, PAGE 225.]—Engler's tester [Fig. 55, PAGE 225.]—E			
CYLINDRICAL STILL [FIG. 38, PAGE 162] XXVI.—HORIZONTAL SECTION OF CHEESE-BOX-STILL SETTING [FIG. 39, PAGE 162.]—VERTICAL SECTION OF CHEESE-BOX- STILL SETTING [FIG. 40, PAGE 162]. XXVII.—Section of condensing drum [Fig. 41, PAGE 162.]—Section of steam-pipe for still head [Fig. 42, PAGE 162.]—Diagram showing arrangement for distributing distillates [Fig. 43, PAGE 163]. XXVIII.—Ramdohr's paraffine filtering apparatus [Fig. 44, PAGE 174.]—Ramdohr's paraffine filtering ap- paratus [Fig. 45, PAGE 174.]—Ramdohr's charcoal pulverizing drum or cylinder [Figs. 46 and 47, PAGE 175]. XXIX.—Salleron-Urbain tester [Fig. 48, PAGE 223.]—Tagliabue's open tester [Fig. 49, PAGE 224.]—Saybolt's tester [Fig. 50, PAGE 224.]—Abel's tester [Fig. 51, PAGE 224.]—Tagliabue's closed tester [Fig. 52, PAGE 224.]—Tagliabue's closed tester [Fig. 53, PAGE 224.]—Tagliabue's page 225.]—Engler's tester XXXX.—Parrish's naphtometer [Fig. 54, PAGE 224.]—Engler's tester [Fig. 55, PAGE 225.]—Engler's tester			1.1
 XXVI.—Horizontal Section of Cheese-Box-still Setting [Fig. 39, page 162.]—Vertical Section of Cheese-Box- still Setting [Fig. 40, page 162]. XXVII.—Section of condensing drum [Fig. 41, page 162.]—Section of steam-pipe for still head [Fig. 42, page 162.]—Diagram showing arrangement for distributing distillates [Fig. 43, page 163]. XXVIII.—Ramdohr's paraffine filtering apparatus [Fig. 44, page 174.]—Ramdohr's paraffine filtering apparatus [Fig. 45, page 174.]—Ramdohr's drum or cylinder [Figs. 46 and 47, page 175]. XXIX.—Salleron-Urbain tester [Fig. 48, page 223.]—Tagliabue's open tester [Fig. 49, page 224.]—Saybolt's tester [Fig. 50, page 224.]—Abel's tester [Fig. 51, page 224.]—Tagliabue's closed tester [Fig. 52, page 224.]—Tagliabue's closed tester [Fig. 52, page 224.]—Tagliabue's closed tester [Fig. 53, page 224.]. XXX.—Parrish's naphtometer [Fig. 54, page 224.]—Engler's tester [Fig. 55, page 225.]—Engler's tester 			
STILL SETTING [FIG. 40, FAGE 162]			
 XXVII.—Section of condensing drum [Fig. 41, page 162.]—Section of steam-pipe for still head [Fig. 42, page 162.]—Diagram showing arrangement for distributing distillates [Fig. 43, page 163] XXVIII.—Ramdohr's paraffine filtering apparatus [Fig. 44, page 174.]—Ramdohr's paraffine filtering apparatus [Fig. 45, page 174.]—Ramdohr's charcoal pulverizing drum or cylinder [Figs. 46 and 47, page 175] XXIX.—Salleron-Urbain tester [Fig. 48, page 223.]—Tagliabue's open tester [Fig. 49, page 224.]—Saybolt's tester [Fig. 50, page 224.]—Abel's tester [Fig. 51, page 224.]—Tagliabue's closed tester [Fig. 52, page 224.]—Tagliabue's closed tester [Fig. 53, page 224.]—XXX.—Parrish's naphtometer [Fig. 54, page 224.]—Engler's tester [Fig. 55, page 225.]—Engler's tester 			
 162.]DIAGRAM SHOWING ARRANGEMENT FOR DISTRIBUTING DISTILLATES [FIG. 43, PAGE 163] XXVIIIRAMDOHR'S PARAFFINE FILTERING APPARATUS [FIG. 44, PAGE 174.]RAMDOHR'S PARAFFINE FILTERING APPARATUS [FIG. 45, PAGE 174.]RAMDOHR'S PARAFFINE FILTERING APPARATUS [FIG. 46, PAGE 223.]RAMDOHR'S CHARCOAL PULVERIZING DRUM OR CYLINDER [FIGS. 46 and 47, PAGE 175] XXIXSALLERON-URBAIN TESTER [FIG. 48, PAGE 223.]TAGLIABUE'S OPEN TESTER [FIG. 49, PAGE 224.]SAYBOLT'S TESTER [FIG. 50, PAGE 224.]ABEL'S TESTER [FIG. 51, PAGE 224.]TAGLIABUE'S CLOSED TESTER [FIG. 52, PAGE 224.]TAGLIABUE'S CLOSED TESTER [FIG. 53, PAGE 224.]TAGLIABUE'S CLOSED TESTER [FIG. 54, PAGE 224.]XXXXPARRISH'S NAPHTOMETER [FIG. 54, PAGE 224.]ENGLER'S TESTER [FIG. 55, PAGE 225.]-ENGLER'S TESTER 		XXVII.—SECTION OF CONDENSING DRIM [FIG. 41, PAGE 162.]—SECTION OF STEAM-PIPE FOR STILL HEAD [FIG. 42, PAGE	
 XXVIII.—RAMDOHR'S PARAFFINE FILTERING APPARATUS [FIG. 44, PAGE 174.]—RAMDOHR'S PARAFFINE FILTERING APPARATUS [FIG. 45, PAGE 174.]—RAMDOHR'S CHARCOAL PULVERIZING DRUM OR CYLINDER [FIG. 46 and 47, PAGE 175] XXIX.—SALLERON-URBAIN TESTER [FIG. 48, PAGE 223.]—TAGLIABUE'S OPEN TESTER [FIG. 49, PAGE 224.]—SAYBOLT'S TESTER [FIG. 50, PAGE 224.]—ABEL'S TESTER [FIG. 51, PAGE 224.]—TAGLIABUE'S CLOSED TESTER [FIG. 52, PAGE 224.]—TAGLIABUE'S CLOSED TESTER [FIG. 53, PAGE 224.]—XXX.—PARRISH'S NAPHTOMETER [FIG. 54, PAGE 224.]—ENGLER'S TESTER [FIG. 55, PAGE 225.]—ENGLER'S TESTER 		162. 1-DIAGRAM SHOWING ARRANGEMENT FOR DISTRIBUTING DISTRIBUTING DISTRIBUTING AS PAGE 1631	
PARATUS [FIG. 45, PAGE 174.]—RAMDOHR'S CHARCOAL PULVERIZING DRUM OR CYLINDER [FIGS. 46 and 47, PAGE 175] XXIX.—SALLERON-URBAIN TESTER [FIG. 48, PAGE 223.]—TAGLIABDE'S OPEN TESTER [FIG. 49, PAGE 224.]—SAYBOLT'S TESTER [FIG. 50, PAGE 224.]—ABEL'S TESTER [FIG. 51, PAGE 224.]—TAGLIABUE'S CLOSED TESTER [FIG. 52, PAGE 224.]—TAGLIABUE'S CLOSED TESTER [FIG. 53, PAGE 224] XXX.—PARRISH'S NAPHTOMETER [FIG. 54, PAGE 224.]—ENGLER'S TESTER [FIG. 55, PAGE 225.]—ENGLER'S TESTER			
XXIX.—SALLERON-URBAIN TESTER [FIG. 48, PAGE 223.]—TAGLIABUE'S OPEN TESTER [FIG. 49, PAGE 224.]—SAYBOLT'S TESTER [FIG. 50, PAGE 224.]—ABEL'S TESTER [FIG. 51, PAGE 224.]—TAGLIABUE'S CLOSED TESTER [FIG. 52, PAGE 224.]—TAGLIABUE'S CLOSED TESTER [FIG. 53, PAGE 224] XXX.—PARRISH'S NAPHTOMETER [FIG. 54, PAGE 224.]—ENGLER'S TESTER [FIG. 55, PAGE 225.]—ENGLER'S TESTER		PARATUS [FIG. 45, PAGE 174.]-RAMDOHR'S CHARCOAL PULVERIZING DBUM OR CYLINDER [FIGS. 46 and 47,	
TESTER [FIG. 50, PAGE 224.]—ABEL'S TESTER [FIG. 51, PAGE 224.]—TAGLIABUE'S CLOSED TESTER [FIG. 52, PAGE 224.]—TAGLIABUE'S CLOSED TESTER [FIG. 53, PAGE 224] XXX.—PARRISH'S NAPHTOMETER [FIG. 54, PAGE 224.]—ENGLER'S TESTER [FIG. 55, PAGE 225.]—ENGLER'S TESTER			
XXXPARRISH'S NAPHTOMETER [FIG. 54, PAGE 224.]-ENGLER'S TESTER [FIG. 55, PAGE 225.]-ENGLER'S TESTER		TESTER [FIG. 50, PAGE 224.]-ABEL'S TESTER [FIG. 51, PAGE 224.]-TAGLIABUE'S CLOSED TESTER [FIG. 52,	

vi

LETTER OF. TRANSMITTAL.

Hon. C. W. SEATON,

PROVIDENCE, R. I., October 6, 1882.

Superintendent of Census.

SIR: I herewith submit my report as special agent for collecting the statistics of the mining and manufacture of petroleum for the year ending May 31, 1880.

The statistics of mining were gathered, as stated in the chapter devoted to their consideration, by personal interviews with those parties who handled the oil, and from a careful examination of the localities producing it.

The statistics of manufacture were obtained by means of a printed schedule of questions, which was addressed to each firm or corporation engaged in manufacturing petroleum. The answers to the questions contained in these schedules were consolidated into the separate items as given in the report.

An examination of the literature of petroleum revealed a very large number of articles and references, some of which were of even classical antiquity, but the larger number of which had been published within the present century. Very few bound volumes have been devoted to the general consideration of the subject; and none of these, while each valuable as presenting some of its particular aspects, were to be considered as embracing the results of a comprehensive research with reference to all of its varied details. It was therefore thought advisable to make this report an authority upon the subject of which it treats, as embodying the results of a careful examination of the entire literature of petroleum, as well as a careful use of all other available sources of information. The three aspects of the subject—the natural history, technology, and uses of petroleum and its compounds—were each considered under its several appropriate divisions, these forming the subjects of separate chapters. Each of these several chapters, in turn, represents a special research and constitutes a separate independent essay. This arrangement, it is hoped, will facilitate the use of the report for all the varied purposes for which it may be sought. Any further details will, I think, be readily apparent upon an inspection of the work itself.

I wish herewith to express my great obligations to all of those from whom I have solicited assistance in the collection of the statistical material for this report. Without the cordial co-operation of the officers of the great corporations which produce, distribute, and manufacture petroleum, together with a very large number of private individuals, my labors would have been in vain; and I make this statement, appreciating the fact that this assistance in a great number of instances involved a large amount of perplexing labor, gratuitously rendered from an appreciative estimate of the work upon which the Census Office has been engaged. When hundreds of persons throughout the country, engaged in the production, transportation, and manufacture of petroleum, uniformly rendered all of the assistance in their power, it is both difficult and unfair to make distinctions. I had rather repeat what I have said privately: that the patience, forbearance, and uniform courtesy with which I have been met by all parties representing the petroleum interest has been extremely gratifying.

In securing information other than statistical I am under great obligations to Professor J. P. Lesley and his assistants, of the second geological survey of Pennsylvania, particularly Mr. J. F. Carll, of Pleasantville, Pennsylvania. Beside the obligation involved in extensive quotation from Mr. Carll's published reports, his personal assistance in the way of introduction to both persons and places throughout the oil-producing section proved invaluable. I feel that whatever value the report may possess in reference to the geology of West Virginia is due to Mr. F. W. Minshall, of Parkersburg, West Virginia, who, in addition to furnishing the geological sections, rendered me further assistance in introductions and information involving a long correspondence.

vii

In collecting the statistics of foreign localities I am under special obligations to Mr. Boverton Redwood, of London, England; Mr. E. W. Binney, of Manchester, England; Dr. Ferd. Roemer, of Breslau, Silesia; M. P. E. De Ferrari, of Genoa, Italy; Rev. J. N. Cushing, of Prome, Burmah; Dr. James Harris, of Yokohama, Japan; and William Brough, esq., of Franklin, Pennsylvania. To all of these gentlemen I am indebted for the careful collection of statistics and private correspondence.

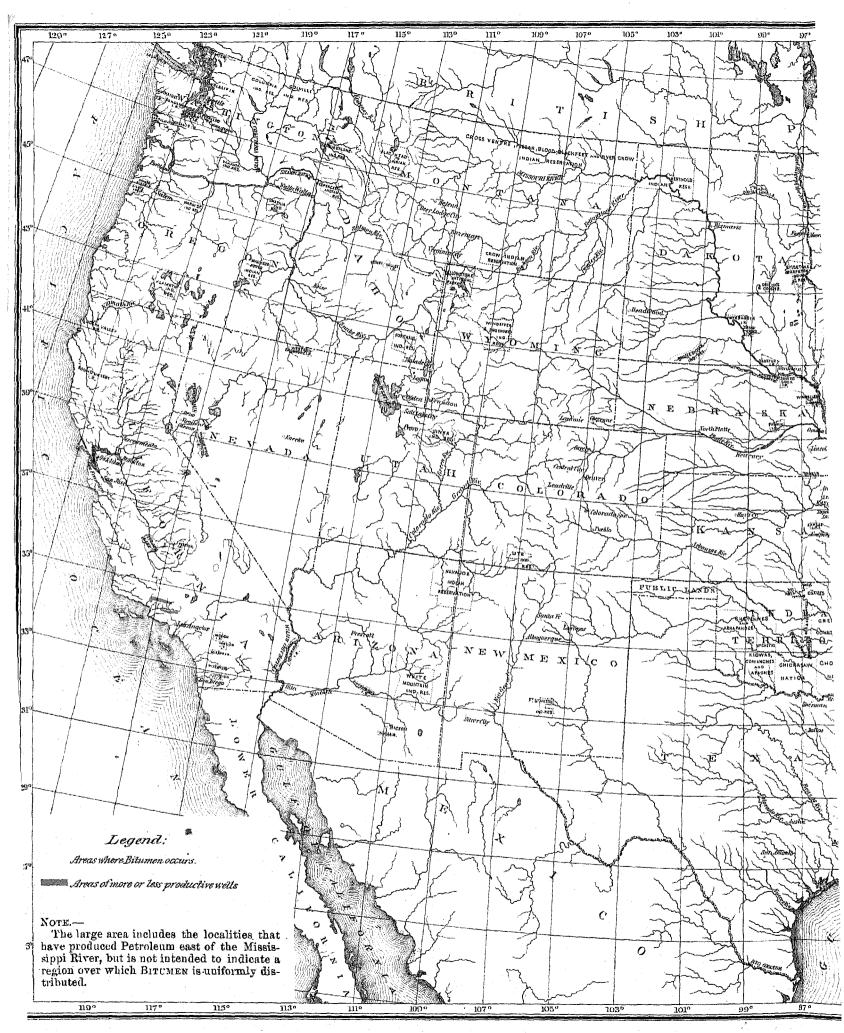
The extent and value of my researches upon the literature of petroleum have been largely due to the assistance that I have received from the librarians of Brown University, Harvard College, the Boston Public Library, and the American Philosophical Society, and especially to Professor J. D. Whitney, whose valuable private library was generously placed at my disposal. With the exception of a few East Indian publications, these libraries enabled me to verify all of the references with which I came in contact.

Mr. J. C. Welch, of New York, whose statistics and reports bear such a deservedly high reputation for reliability, has rendered me much varied and valuable assistance not otherwise available.

I wish further to express my obligations to Miss Laura Linton, who has assisted me in the preparation of this report, and to whose varied accomplishments I am indebted for many of the translations and illustrations that add completeness and embellishment to the work; also to the officials of the Census Office, to whose uniform courtesy I am indebted for assistance in a somewhat arduous and perplexing undertaking.

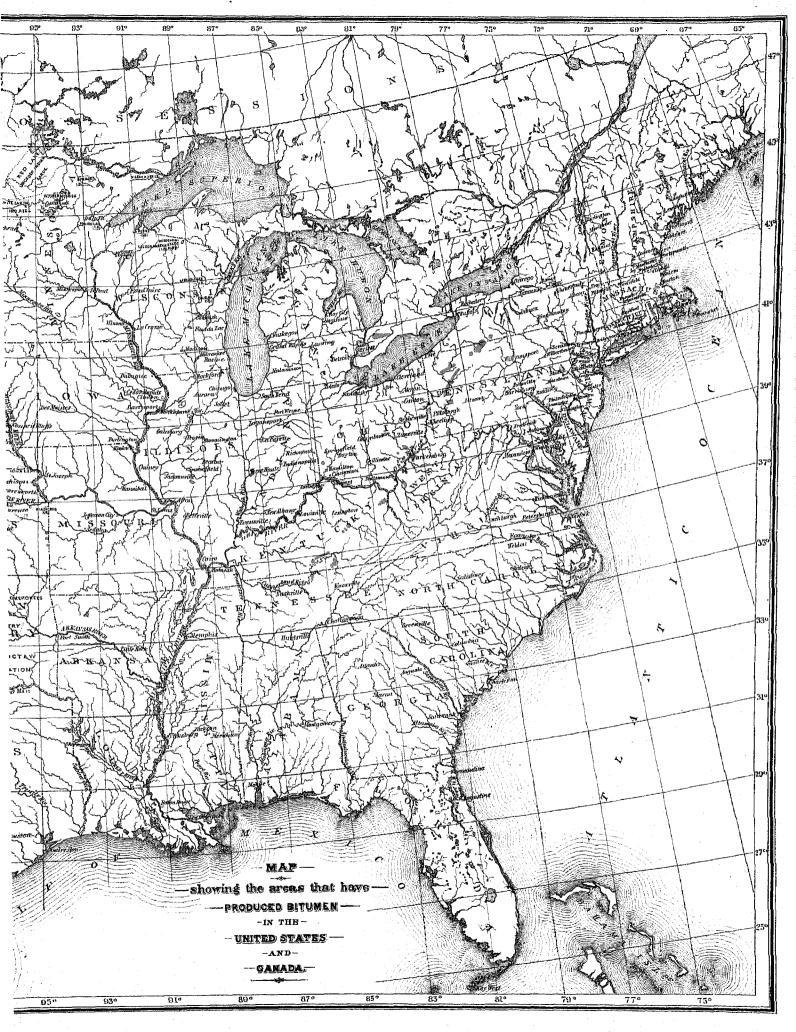
Very respectfully,

S. F. PECKHAM, Special Agent.



' Scale. 100 0 100 200 200

.



400 500 600 Miles