Progress in 3-D Modeling of Wood Fire Growth using a PC

Mark Dietenberger, Ph.D. Wood Preservation and Fire Research USDA -FS - Forest Products Laboratory Madison Wisconsin

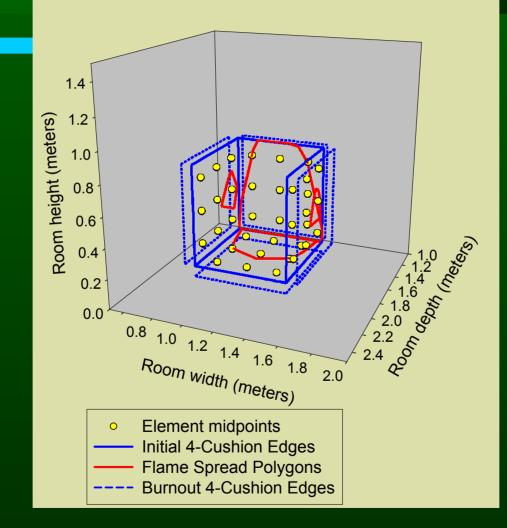
Importance to FPL and Fire Safety

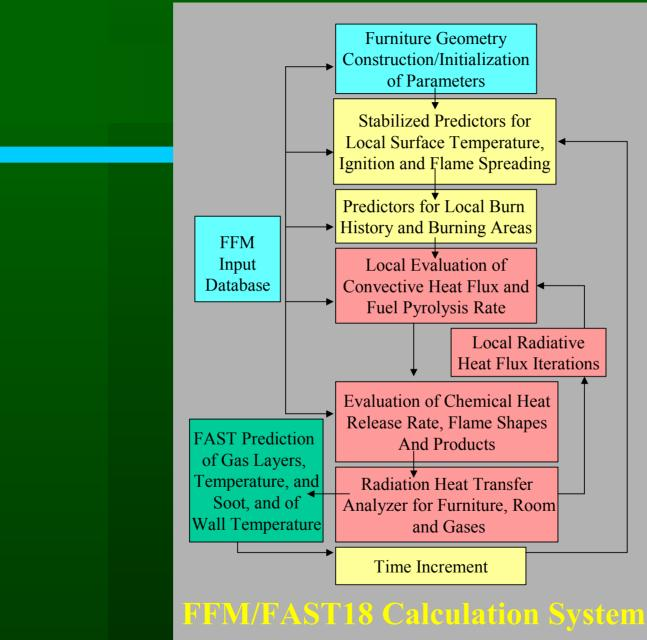
- Importance of ASTM E 84 tunnel test to wood industry
- Future impact of performance-based codes on use of wood products in U.S. and world-wide
- Impact of flammability requirements on use of composites
- Improved evaluation of FRT wood products
- Increasing requests for our fire test data for research studies in fire growth

Presentation Outline

- Refresher on FFM-FAST18 Model
- Furniture Burn in ISO9705 Room
- Evaluation of Bench-Scale Data for Wood
- Insights from Bomb Calorimeter and PyroCat Data for Wood
- Fire Growth Modeling via Analytical Solutions

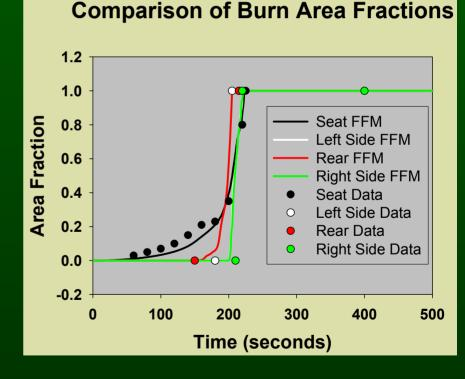
Simulation of Fire Growth on Mockup in ISO9705 Room's center (at 203 s)





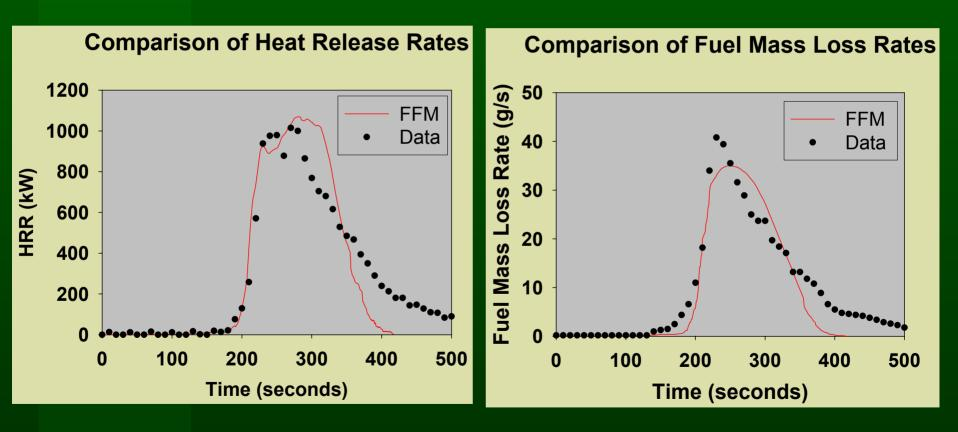
Flame Spread for Heavy Olefin fabric/ FR Polyurethane foam 4-

- **Cushion Chair**
- Calibration of Parameter for Creeping Flame Spread
- CPU time of 3 minutes on Windows 2000, Pentium III
- Fractional Burn Area from VCR Records of Tests
- VCR Records also Show Arm Side Ignitions as Predicted by FFM



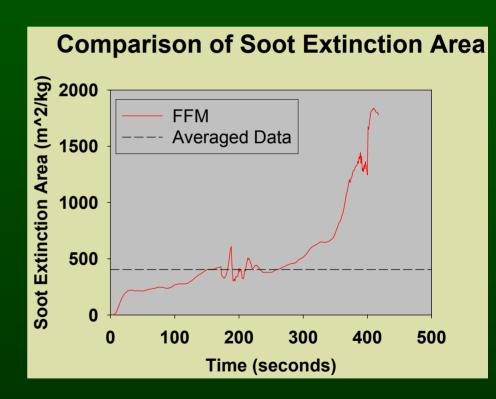
HRR & MLR for Heavy Olefin fabric / FR Polyurethane Foam

Chair

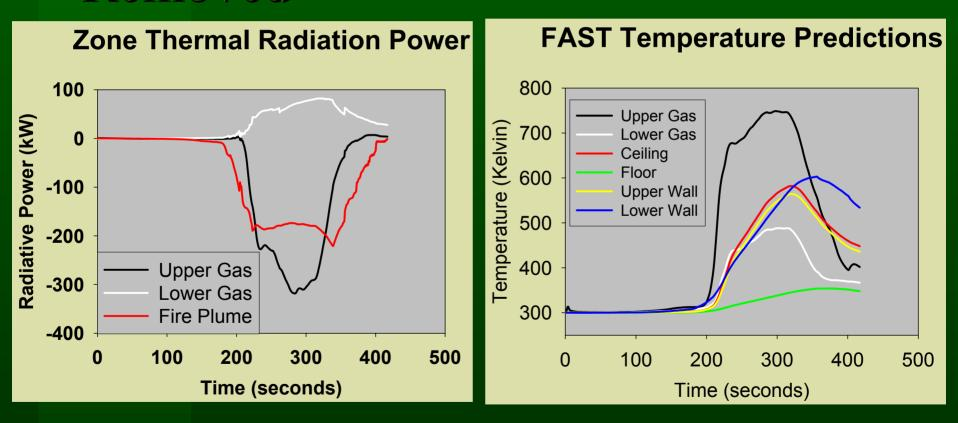


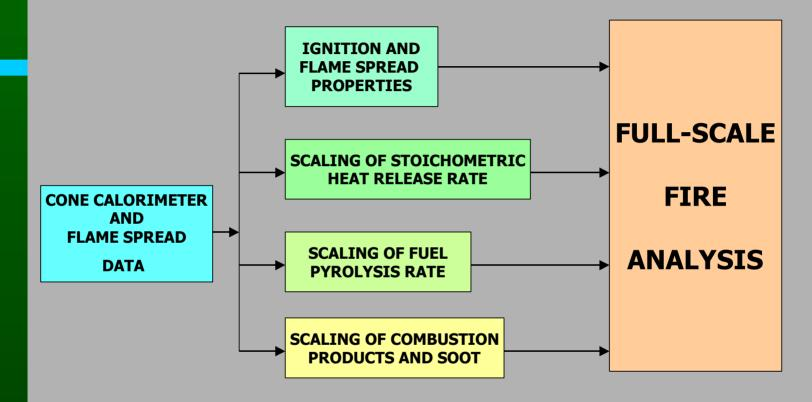
SEA for Heavy Olefin fabric / FR Polyurethane foam 4-cushion Chair

- Black Smoke Exiting the Flame is assumed to be Soot within the Flame
- Maximum Extinction Coefficient is as Measured by Pagni, et.al.
- Soot and CO Flow Rate used to Reduce Stoichiometric HRR



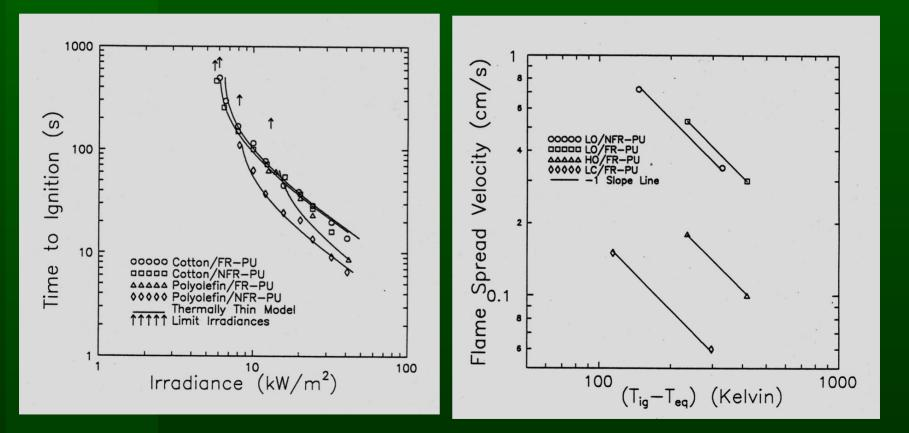
FFM/FAST Predictions for ISO9705 Room with Door Soffit Removed



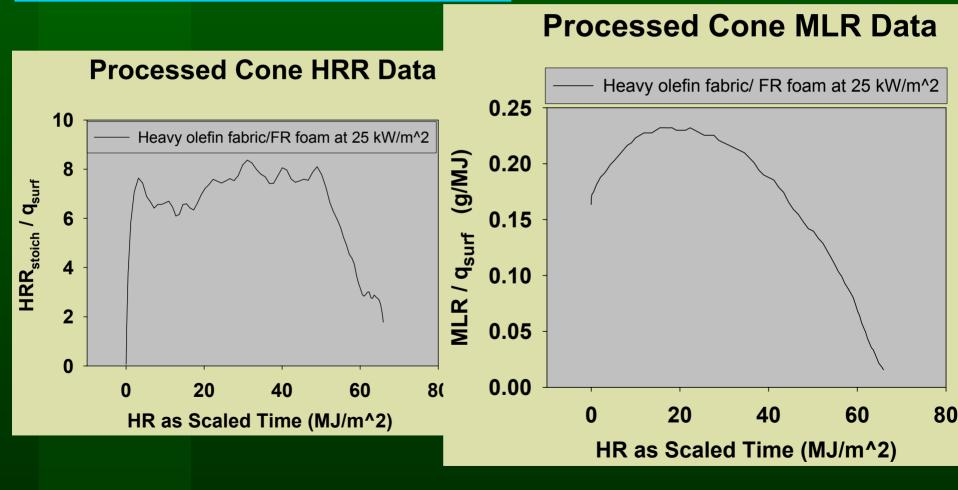


Evaluation of Bench Scale Database

Thermally Thin Behavior for Ignition and Flame Spread on Furniture Cushions



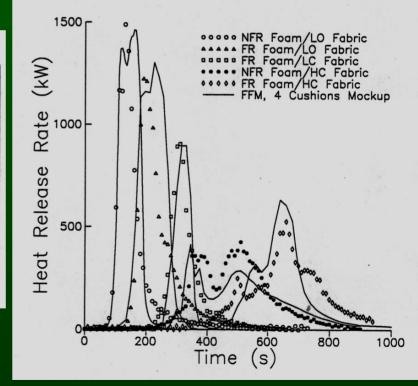
Scaled Cone Data for Heavy Olefin fabric / FR Polyurethane Foam



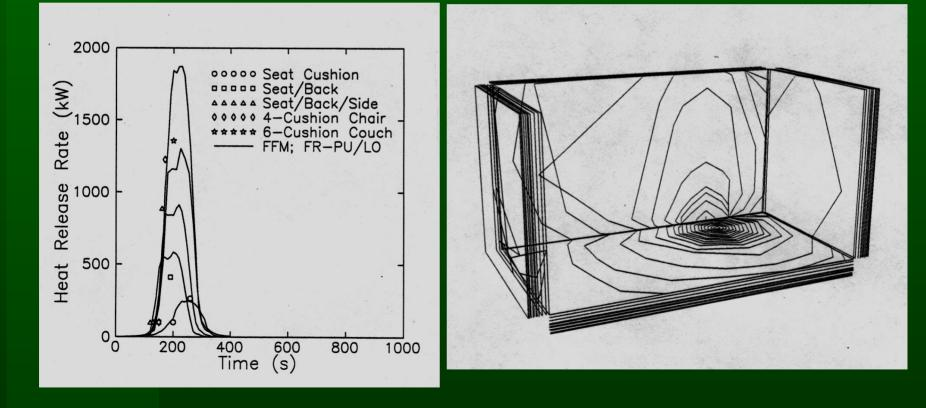
Prediction of HRR of Five Different Materials on 4-Cushion Mockup

Scaling Constants Utilized							
Foam/Fabric (See Ref. 5)	Ignition/Flame Spread Constants			Burn Rate Constants*	Soot Production Constants		
	T _{ig} (°K)	ρcδ (kJ/°Km ²)	Q ^r fl _f (kW/m)	Q ₀ " (kW/m ²)	k _{max} (1/m)	σ <mark>e</mark> (m ² /kg)	
NFR PU/LO	623.3	0.80	0.59	30.0	1.342	5060.0	
FR PU/LO	711.3	0.72	0.43	30.0	1.342	4740.0	
FR PU/HO	711.3	0.72	0.27	30.0	1.342	5300.0	
FR PU/LC	590.7	1.00	0.42	5.0	1.342	3150.0	
NFR PU/HC	580.7	2.13	0.46	20.0	1.342	4690.0	
FR PU/HC	590.7	2.13	0.27	10.0	1.342	3150.0	

*Other burn rate constants are: $T_b = 700^{\circ}K$, e = 0.7, d = 100.0, $\ell_e = 0.07m$



Prediction of HRR for Variation of Mockup Constructions

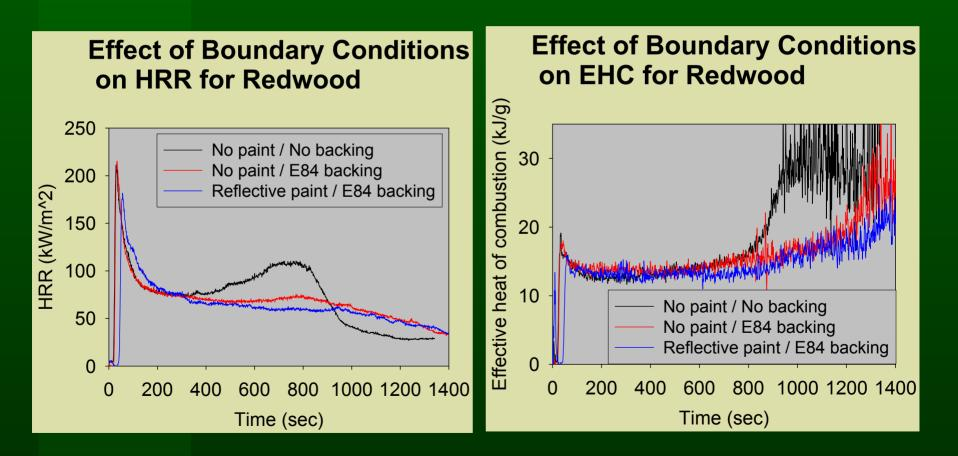


Cone Calorimeter Data Anomalies for Wood Materials

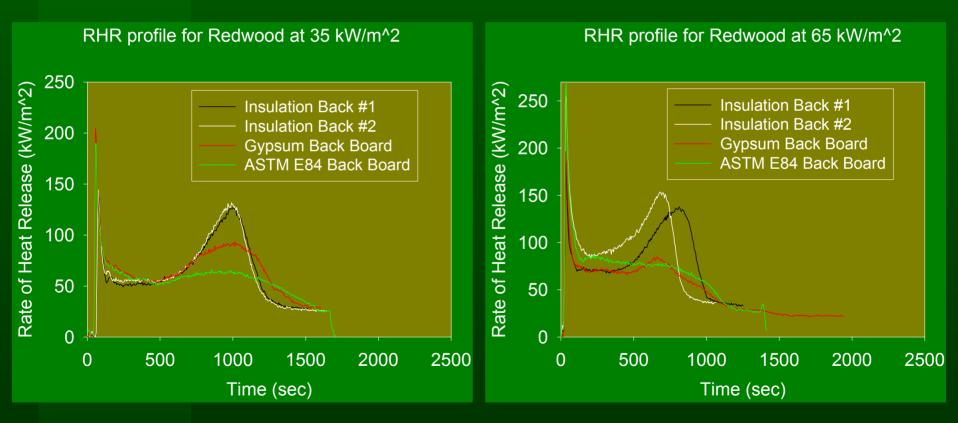
- Effect of backing on HRR profile
- Difficult spark ignition on FRT wood products
- Peak HRR is unreliable
- Choice of irradiant flux is ambiguous
- Smoke production rate affected by smokepoint



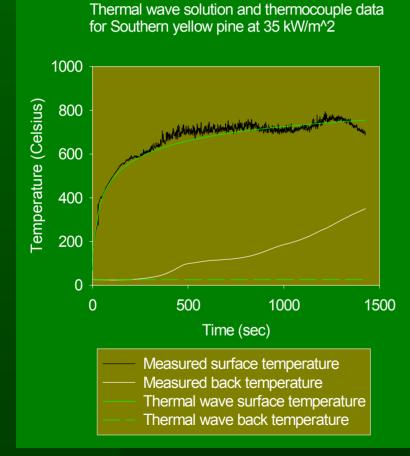
Scaling Wood HRR and MLR is Not Practical Because of Unique Pyrolysis

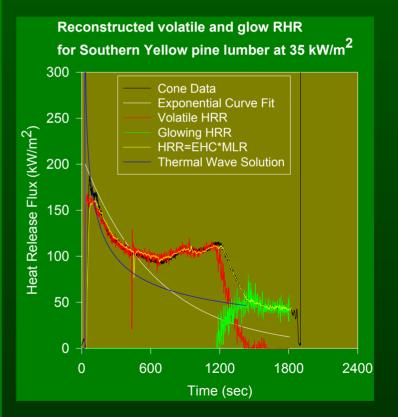


Effect of Backing and Heat Flux on HRR Profile for Redwood



Inadequate Analytical Approximations?

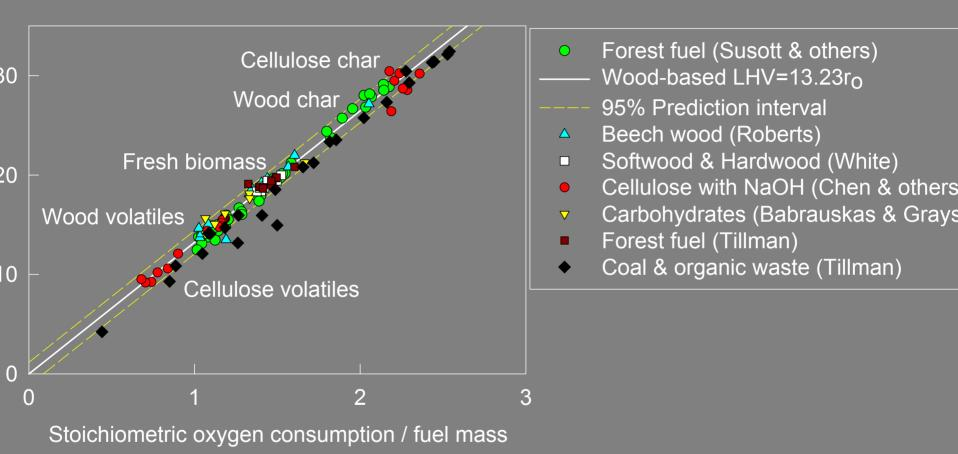




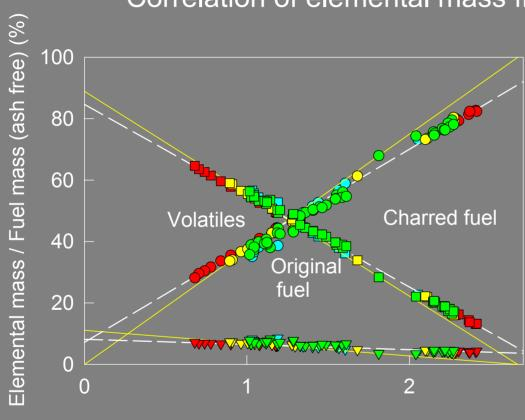
Wood Combustion Fundamentals

- Fundamental Wood Data Needed for Pyrolysis Modeling
- Re-analysis of Bomb Calorimeter and Ultimate Analysis Data
- Re-analysis of Unique PyroCat Data
- Adapting Cone Calorimeter for Fundamental Wood Data





Correlation for net heat of combustion



Correlation of elemental mass fractions

Stoichiometric oxygen consumption / Fuel mass (ash free)

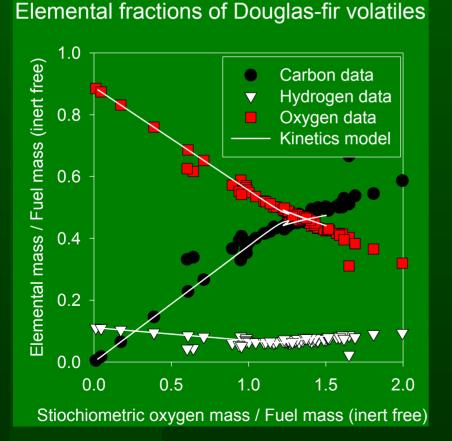
- Beech wood carbon
- Beech wood hydrogen
- Beech wood oxygenCarbohydrate lines
- Treated cellulose carbon
- Treated cellulose hydrogen
- Treated cellulose oxygen
- $-- c = \alpha + \beta r_0, \alpha = 0.07192, \beta = 0.3142$ h = [(1-11\alpha/3) + (1-11\beta/3)r_0] / 9 o = 1 - c - h
- Cellulose carbon
- Cellulose hydrogen
- Cellulose oxygen
- Forest fuel carbon
- ▼ Forest fuel hydrogen
- Forest fuel oxygen

Combustion Exhaust Flow Analysis of PyroCat or Modified Cone

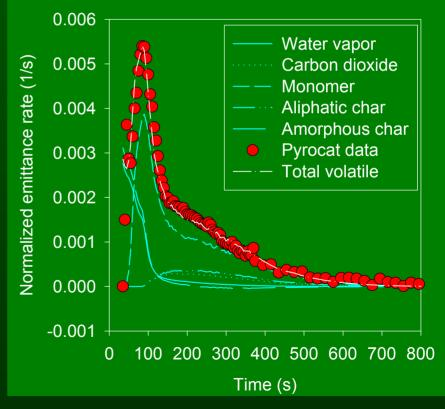
- Calorimeter
 - Stoichiometric oxygen consumption of C & H / fuel ratio, $r_o = (\Delta \dot{m}_{ox} + \frac{16}{28} \dot{m}_{CO} + \frac{32}{12} \dot{m}_{soot} - \frac{32}{64} \dot{m}_{SO2}) / \dot{m}_f$
 - Carbon mass fraction of volatiles,
 - Hydrogen mass fraction of volatiles, $c = (\dot{m}_{soot} + \frac{12}{28} \dot{m}_{CO} + \frac{12}{44} \Delta \dot{m}_{CO2}) / \dot{m}_{f}$
 - Oxygen mass fraction of volatiles, $h = (1 + r_{o} 11c/3 n s)/9$
 - Volatile rate (PyroCat needs only CO2, H2O, O2, and N2),

$$\dot{m}_f = \dot{m}_{soot} + \dot{m}_{CO} + \Delta \dot{m}_{CO2} + \dot{m}_{H2O} + \dot{m}_{SO2} + \Delta \dot{m}_N - \Delta \dot{m}_{ox}$$

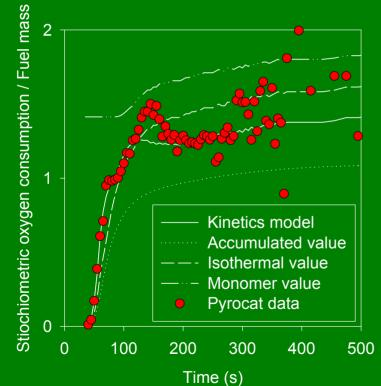
Results with PyroCat Data and Kinetics Pyrolysis Model



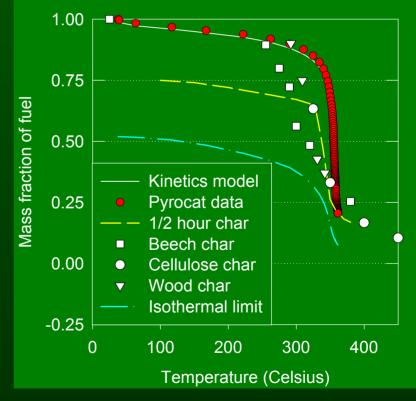
Modeling rates of volatile and char contents



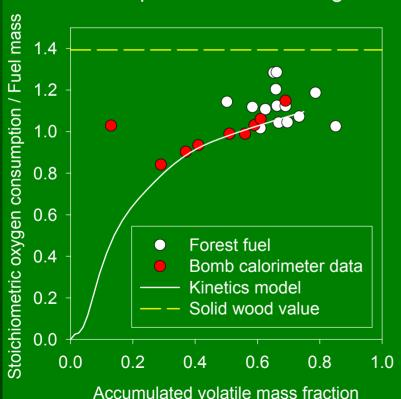
More on PyroCat Data and Kinetics Model



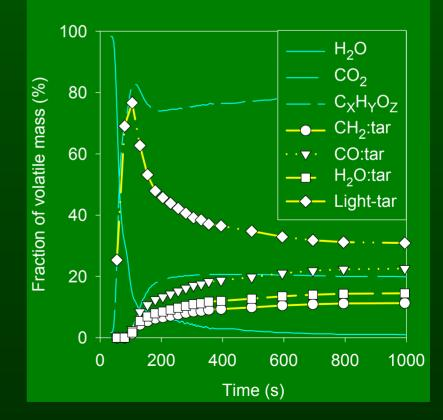
Modeling oxygen consumption to fuel ratio Modeling residual mass fraction



More on Pyrolysis Kinetics Model Results



Accumulated parameters for Douglas-fir Modeling thermal cracking of heavy tar



Modifications to Cone Calorimeter to Emulate PyroCat Functions

- Sample Holder Modified for Thermally Thin Samples
- Accurate Temperature with Inserted Tiny Thermocouples
- Constructed Methane Burner to Burn Volatiles Completely
- Installed Precise and Rapid RH Sensor in Gas Sampling Line
- Digital Camera to Observe Wood Shrinkage as Function of Time



Smoke Correlation at Different Scales

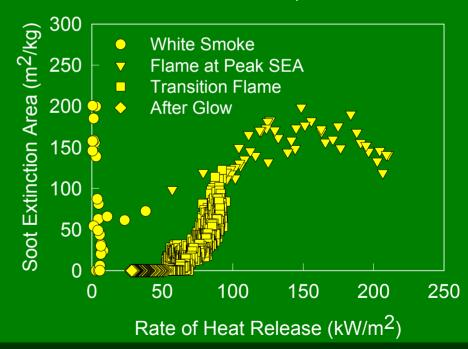
- 18 room tests
- Very extensive cone calorimeter tests
- Smoke literature is nil for wood products
- Need category levels for Smoke Extinction Area (SEA) parameter



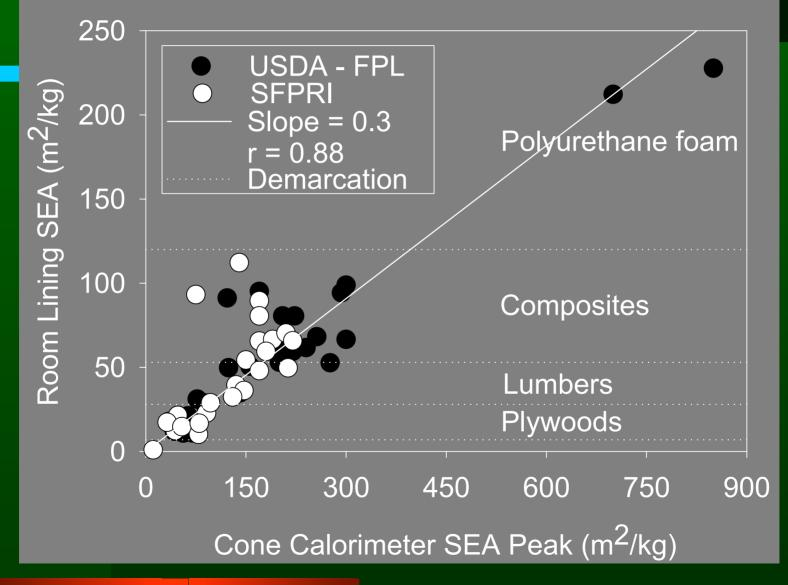
The Problem of Wood Smoke Production in Cone Calorimeter

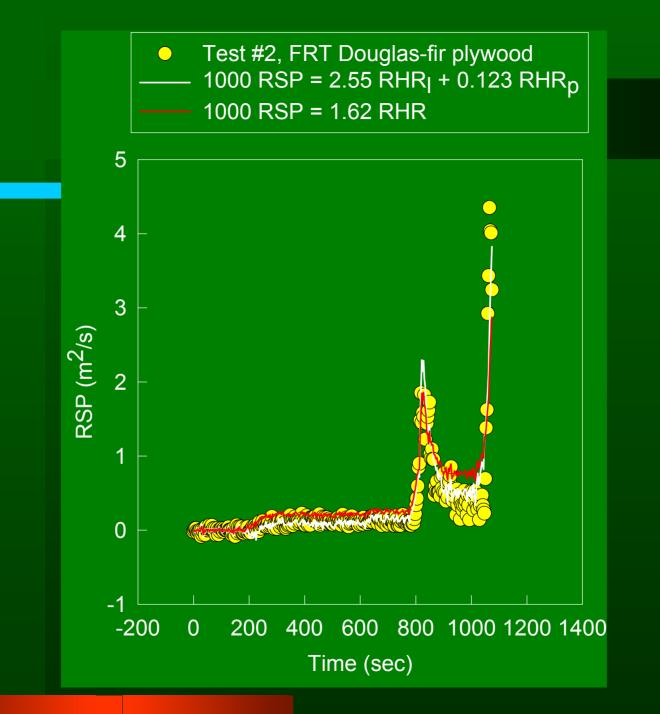
- SEA at High HRR is around 150 m2/kg
- HRR at Smokepoint is Around 100 kW/m2
- Peak HRR & Smokepoint vary little with imposed heat flux or back board
- Peak SEA more Reliable than Averaged SEA

Effect of Smokepoint on Soot Extinction Area for Horizontal Redwood exposed to 35 kW/m²



Prediction of lining SEA from SEA peak of cone calorimeter tests of horizontal specimen at 35 kW/m².

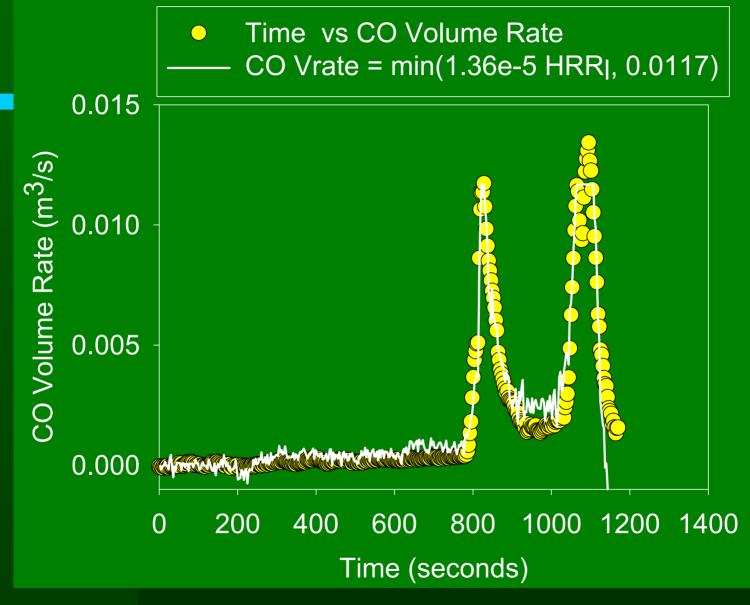




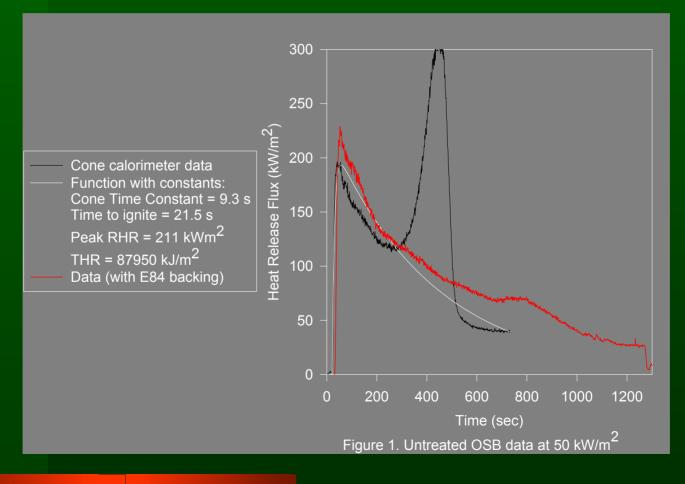
Derived Room Smoke Parameters

Material	Test	a/EHC _{cone}	b/EHC _{cone}	RSP _l /RHŖ	RHR _{smoke-point}
	#	(m^2/MJ)	(m^2/MJ^*kW)	(m^2/MJ)	(kW)
FRT Douglas-fir plywood	2	2.55	0.0	2.55	0.22
Oak veneer plywood	3	1.81		1.81	0.30
Douglas-fir plywood (ASTM)	5	0.94		0.94	0.58
FRT Polyurethane foam	6	33.0	0.0	33.0	0.017
Gypsum board – Type X	7	0.288	0.0	0.288	1.9
FRT SYP plywood	8	2.93	0.0	2.93	0.19
Douglas-fir plywood (MB)	9	1.23		1.23	0.45
Southern pine plywood	10	5.20		5.20	0.11
Particleboard	11	5.67		5.67	0.097
Oriented strand board	12	4.28		4.28	0.13
Hardboard	13	6.56		6.56	0.084
Redwood lumber	14	2.62		2.62	0.21
White spruce lumber	16	2.49		2.49	0.22
Southern pine boards	17	4.14		4.14	0.13
Waferboard	18	6.01		6.01	0.091
Red oak	21	1.6	0.028	4.4	0.12
Stucco on OSB	22	2.35	0.0175	7.6	0.072

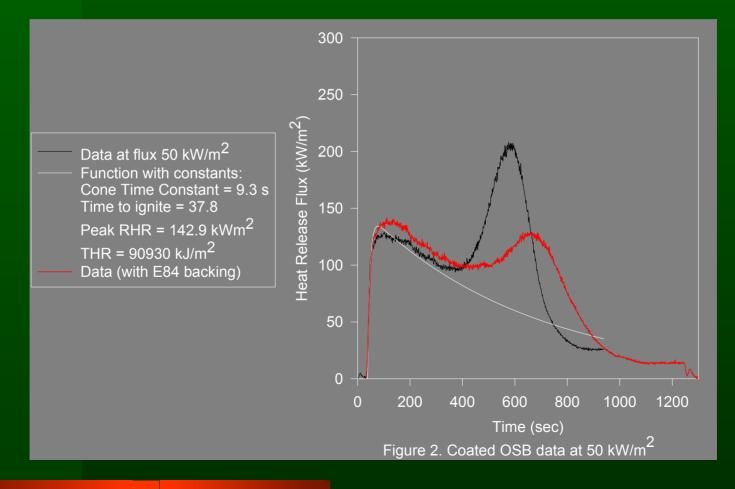
Correlation of CO Volume Rate with HRR for Test #2



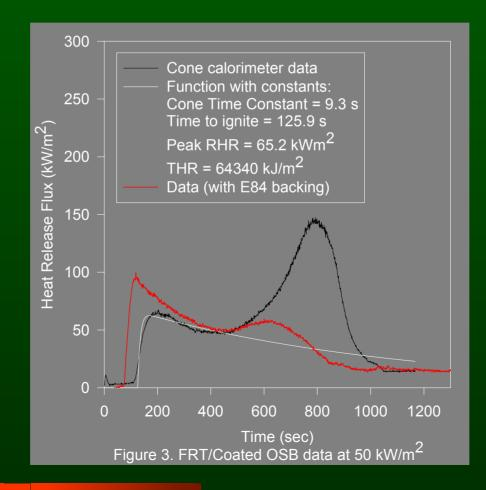
Cone HRR Data of OSB for ASTM E84 Analytical Flame Spread Model



Cone HRR Data of Coated OSB for E84 Analytical Flame Spread Model

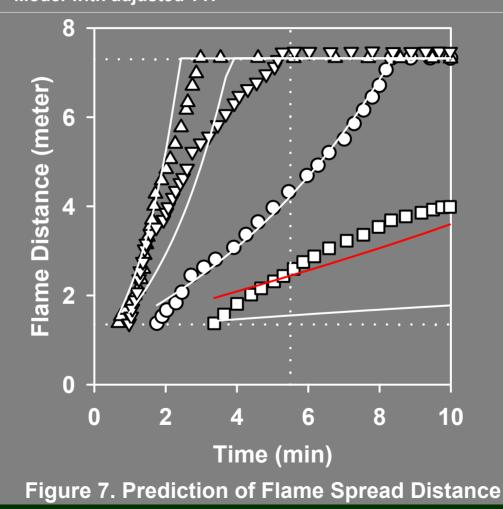


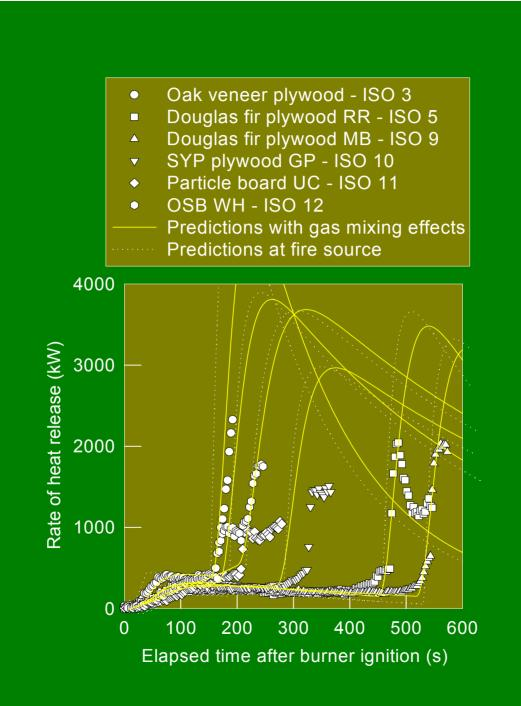
Cone HRR Data of FRT/Coated OSB for E84 Analytical Flame Spread

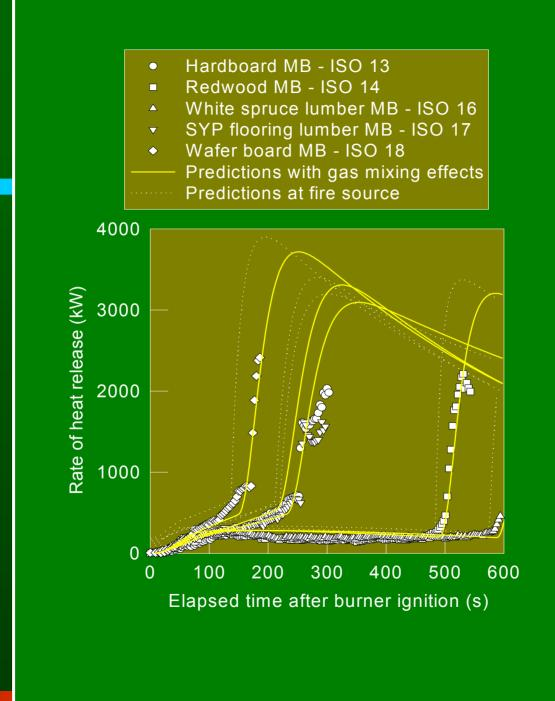


Coat-OSB, TTI=35.6s, PHRR=129 kW/m², THR=90.0 MJ/m²
 Coat-FRT-OSB, TTI=131s, PHRR=67.3 kW/m², THR=64.3 MJ/m²
 ▲ Untreated OSB, TTI=15.8s, PHRR=196 kW/m², THR=87.9 MJ/m²
 ▼ Red Oak data, TTI=26s, PHRR=196 kW/m², THR=133 MJ/m²

- ··· ASTM-E84 Test Boundaries
 - Flame Spread Model
 Model with adjusted TTI







Results of Analytical Fire Growth Modeling

- Steiner tunnel and Room/corner tests complement as full-scale reaction-to-fire tests
- Fire growth is most sensitive to TTI and somewhat sensitive to peak HRR
- New acceleration parameter can classify several material types for both full-scale fire tests
- Guidance of fire retardancy for desirable values of TTI, peak HRR, and THR is obtained
- Serves as Benchmark to Test Numerical Algorithms of Fire Growth Models

Impacts of Smoke Study

- In the order of increasing lining-SEA: gypsum board, plywood, lumber, wood composites and polyurethane foam
- Predicted dynamic RSP profile for 18 room tests
- Paper presented at Wood & Fire Meeting
- Need revised protocol to reduce smoke variability in cone calorimeter

Impacts of Boundary Conditions on Wood MLR and HRR Modeling

- Heavy back board reduced or eliminated the second RHR peak
- Reflective Coating on Surface Delays Ignition and Reduces first Peak HRR
- It could make a difference in fire growth being accelerated or damped
- Kinetics modeling of wood pyrolysis is possible with modified Cone Calorimeter

Impact on Fire Growth Modeling

- Better bench scale tests are needed for determining flame spreading parameters
- Keep focus on Steiner tunnel and Room/corner tests as primary fire growth scenarios using PC
- Quasi-steady predictions of smoke and CO development need some good models
- Robust modeling of wood pyrolysis is in demand by CFD simulations of fire growth and in FEM simulations of fire endurance
 Downloadable Publications at <u>www.fpl.fs.fed.us</u>