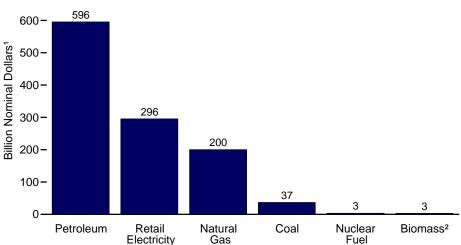
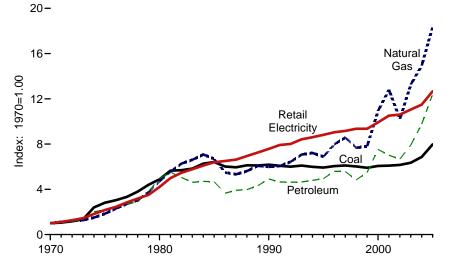


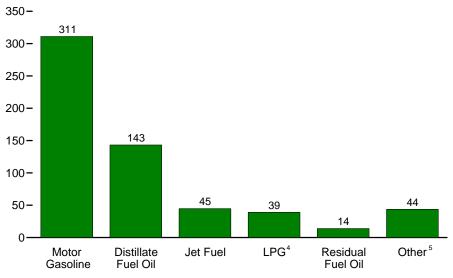
## Figure 3.5 Consumer Expenditure Estimates for Energy by Source



## Expenditures<sup>3</sup> by Energy Type, Indexed, 1970-2005



## By Petroleum Product, 2005



<sup>1</sup> See "Nominal Dollars" in Glossary.

<sup>2</sup> Wood and waste; excludes ethanol and biodiesel.

<sup>3</sup>Based on nominal dollars.

<sup>4</sup>Liquefied petroleum gases.

<sup>5</sup> Asphalt and road oil, aviation gasoline, kerosene, lubricants, petrochemical feedstocks, petroleum coke, special naphthas, waxes, and miscellaneous petroleum products.

Note: Because vertical scales differ, graphs should not be compared.

Source: Table 3.5.

Billion Nominal Dollars<sup>1</sup>