Form 144 - OS Questionnaire Year 4



Data File: f144_av4_os_pub File Date: 07/19/2007 Structure: One row per participant Population: OS participants

Participant ID

Variable # 1	Usage Notes: none
Sas Name: ID Sas Label: Participant ID	Categories: Study: Administration

F144 Days since enrollment

F144 Current weight lbs

What is your current weight?

Variable #	3				Usage Notes	none
Sas Name:	WTCUR_4					N P 11P / 11 P 1.000 P 1.000 /
Sas Label:	Current weight	lbs			Categories:	Medical History: Height/Weight History Physical Measurements: Height/Weight History
N	Min	Max	Mean	Std Dev		
80476	69	425	154.83847	33.17216		

F144 Highest weight in past year (lbs)

In the past year, what was your highest weight?

Variable #	4				Usage Notes	: none
Sas Name:	WTMAX_4				Catanariaa	
Sas Label:	Highest weight	in past ye	ar		Categories:	Medical History: Height/Weight History Physical Measurements: Height/Weight History
N	Min	Max	Mean	Std Dev		
79982	67	425	159.65156	34.85844		

F144 Lowest weight in past year (lbs)

In the past year, what was your lowest weight?

Sas Name: WTMIN_4 Sas Label: Lowest weight in past year Categories: Medical History: Height/Weight History Physical Measurements: Height/Weight History N Max Mean Std Dev 32.1877	Variable #	5				Usage Notes	: none
Sas Label: Lowest weight in past year Physical Measurements: Height/Weight History N Min Max Mean Std Dev	Sas Name:	WTMIN_4				Octomotion	
	Sas Label:	Lowest weight	in past yea	ar		Categories:	
79682 66 420 150.74474 32.1877	N	Min	Max	Mean	Std Dev		
	79682	66	420	150.74474	32.1877		

Form 144 - OS Questionnaire Year 4



Data File: f144_av4_os_pubFile Date: 07/19/2007Structure: One row per participantPopulation:

Population: OS participants

F144 Walk more than 10 minutes

Think about the walking you do outside the home. How often do you walk outside the home for more than 10 minutes without stopping? (Mark only one.)

Varia	ble # 6			Usage Notes	: none
Sas N	lame: WALKSWK_4				
Sas L	abel: Walk more than 10 minutes			Categories:	Physical Activity
Value	es	Ν	%		
0	Rarely or never	14,556	17.6%		
1	1-3 times each month	12,486	15.1%		
2	1 time each week	8,772	10.6%		
3	2-3 times each week	22,751	27.5%		
4	4-6 times each week	17,520	21.2%		
5	7 or more times each week	6,124	7.4%		
	Missing	620	0.7%		
		82,829			

F144 How many minutes walking

When you walk outside the home for more than 10 minutes without stopping, for how many minutes do you usually walk?

Variable # 7				Usage Notes: Sub-question of F144 V1 Q4 "Walk more than 10 minutes".		
Sas	Name: MINSWALK_4					
Sas	Label: How many minutes walking			Categories:	Physical Activity	
Valu	es	Ν	%			
1	Less than 20 min	19,432	23.5%			
2	20-39 min	31,971	38.6%			
3	40-59 min	11,118	13.4%			
4	1 hour or more	4,468	5.4%			
	Missing	15,840	19.1%			
		82,829				

F144 Usual walking speed

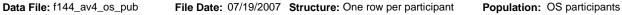
What is your usual speed?

Vari	able # 8		
Sas	Name: WALKSPD_4		
Sas	Label: Usual walking speed		
Valu	ies	Ν	%
2	Casual strolling	13,854	16.7%
3	Average or normal	33,813	40.8%
4	Fairly fast	15,760	19.0%
5	Very fast	674	0.8%
9	Don't know	2,969	3.6%
	Missing	15,759	19.0%
		82,829	

Usage Notes: Sub-question of F144 V1 Q4 "Walk more than 10 minutes".

Categories: Physical Activity

Form 144 - OS Questionnaire Year 4



F144 Strenuous exercise

STRENUOUS OR VERY HARD EXERCISE (You work up a sweat and your heart beats fast). For example, aerobics, aerobic dancing, jogging, tennis, swimming laps.

Varia	able # 9			Usage Notes	: none
Sas	Name: HDEXFREQ_4				
Sas	Label: Strenuous exercise			Categories:	Physical Activity
Valu	es	N	%		
0	None	56,415	68.1%		
1	1 day per week	5,546	6.7%		
2	2 days per week	6,653	8.0%		
3	3 days per week	7,443	9.0%		
4	4 days per week	2,228	2.7%		
5	5 or more days per week	2,673	3.2%		
	Missing	1,871	2.3%		
		82,829			

F144 Strenuous exercise how long

How long do usually exercise like this at one time?

	able # 10			Usage Notes	: Sub-question of F144 V1 Q5.1 "Strenuous exercise".
	Name: HARDMINS_4 Label: Strenuous exercise how long			Categories:	Physical Activity
Valu	es	Ν	%		
1	Less than 20 min	4,389	5.3%		
2	20-39 min	8,281	10.0%		
3	40-59 min	5,916	7.1%		
4	1 hour or more	5,500	6.6%		
	Missing	58,743	70.9%		
		82,829			

F144 Moderate exercise

MODERATE EXERCISE (Not exhausting). For example, biking outdoors, use of an exercise machine (like a stationary bike or treadmill), calisthenics, easy swimming, popular and folk dancing.

Vari	able # 11			Usage Notes	: none
Sas	Name: MDEXFREQ_4				
Sas	Label: Moderate exercise			Categories:	Physical Activity
Valu	les	Ν	%		
0	None	41,573	50.2%		
1	1 day per week	9,014	10.9%		
2	2 days per week	10,121	12.2%		
3	3 days per week	11,209	13.5%		
4	4 days per week	3,664	4.4%		
5	5 or more days per week	5,464	6.6%		
	Missing	1,784	2.2%		
		82,829			

Form 144 - OS Questionnaire Year 4



 Data File: f144_av4_os_pub
 File Date: 07/19/2007
 Structure: One row per participant
 Per

Population: OS participants

F144 Moderate exercise how long

How long do usually exercise like this at one time?

Variable # 12				Usage Notes: Sub-question of F144 V1 Q5.3 "Moderate exercise".		
Sas Name: MODMINS_4 Sas Label: Moderate exercise how long		Cat		Categories: Physical Activity		
Valu	es	N	%			
1	Less than 20 min	9,948	12.0%			
2	20-39 min	16,939	20.5%			
3	40-59 min	6,538	7.9%			
4	1 hour or more	4,947	6.0%			
	Missing	44,457	53.7%			
		82,829				

F144 Mild exercise

MILD EXERCISE. For example, slow dancing, bowling, golf.

Vari	iable # 13			Usage Notes	: none
Sas	Name: MLEXFREQ_4				
Sas	Label: Mild exercise			Categories:	Physical Activity
Valu	les	Ν	%		
0	None	52,322	63.2%		
1	1 day per week	9,929	12.0%		
2	2 days per week	6,916	8.3%		
3	3 days per week	4,757	5.7%		
4	4 days per week	1,689	2.0%		
5	5 or more days per week	3,585	4.3%		
	Missing	3,631	4.4%		
		82,829			

F144 Mild exercise how long

How long do usually exercise like this at one time?

Vari	able # 14			Usage Notes	: Sub-question of F144 V1 Q5.5 "Mild exercise".
Sas	Name: MILDMINS_4				
Sas Label: Mild exercise how long				Categories:	Physical Activity
Valu	es	Ν	%		
1	Less than 20 min	7,057	8.5%		
2	20-39 min	7,230	8.7%		
3	40-59 min	2,702	3.3%		
4	1 hour or more	8,766	10.6%		
	Missing	57,074	68.9%		
		82,829			

Form 144 - OS Questionnaire Year 4



 Data File: f144_av4_os_pub
 File Date: 07/19/2007
 Structure: One row per participant
 Population: OS participants

F144 Skin reaction to sun

After you have been out in the sun for 45-60 minutes for the first time during summer, which describes the reaction of your unprotected skin in exposed areas?

Variable # 15				Usage Notes: none		
Sas	Name: EXPOSURE_4					
Sas	Label: Skin reaction to sun			Categories:	Miscellaneous Exposures	
Valu	es	Ν	%			
0	No change in skin color	7,028	8.5%			
1	Tans but does not burn	26,396	31.9%			
2	Burns, then tans	18,625	22.5%			
3	Burns, then tans a minimal amount	19,586	23.6%			
4	Burns but does not tan	8,634	10.4%			
	Missing	2,560	3.1%			
		82,829				

F144 Time outdoors/summer/childhood

Time outdoors/summer/During childhood (5-12 years old)

Varia	ble # 16			Usage Notes	: none
Sas N	lame: SMSNCHLD_4				
Sas L	abel: Time outdoors/summer/chil	dhood		Categories:	Miscellaneous Exposures
Value	S	N	%		
1	Less than 30 minutes	2,441	2.9%		
2	30 minutes to 2 hours	21,684	26.2%		
3	More than 2 hours	57,304	69.2%		
	Missing	1,400	1.7%		
		82,829			

F144 Time outdoors/summer/teens

Time outdoors/summer/During your teens

Variable # 17				Usage Notes	Usage Notes: none		
Sas N	lame: SMSNTEEN_4			Categories:	Miscellaneous Exposures		
Sas L	abel: Time outdoors/summer/teens			Categories.			
Value	S	Ν	%				
1	Less than 30 minutes	2,981	3.6%				
2	30 minutes to 2 hours	29,446	35.6%				
3	More than 2 hours	48,834	59.0%				
	Missing	1,568	1.9%				
		82,829					

Data File: f144_av4_os_pub

Form 144 - OS Questionnaire Year 4

File Date: 07/19/2007 Structure: One row per participant

Population: OS participants

F144 Time outdoors/summer/thirties

Time outdoors/summer/During your thirties

Varia	able # 18			Usage Notes	: none
Sas	Name: SMSNTHRT_4			Categories:	Miscellaneous Exposures
Sas	Label: Time outdoors/summer/thirties			Categories.	Miscellarieous Exposures
Valu	es	Ν	%		
1	Less than 30 minutes	10,784	13.0%		
2	30 minutes to 2 hours	44,907	54.2%		
3	More than 2 hours	25,680	31.0%		
	Missing	1,458	1.8%		
		82,829			

F144 Time outdoors/summer/this year

Time outdoors/summer/This year

Vari	able # 19			Usage Notes	: none
Sas	Name: SMSNNOW_4				
Sas Label: Time outdoors/summer/this year		r		Categories:	Miscellaneous Exposures
Valu	es	Ν	%		
1	Less than 30 minutes	26,238	31.7%		
2	30 minutes to 2 hours	40,020	48.3%		
3	More than 2 hours	15,246	18.4%		
	Missing	1,325	1.6%		
		82,829			

F144 Time outdoors/other/childhood

Time outdoors/other seasons/During childhood (5-12 years old)

Vari	able # 20		
Sas	Name: OTSNCHLD_4		
Sas	Label: Time outdoors/other/childhood		
Valu	es	Ν	%
1	Less than 30 minutes	7,515	9.1%
2	30 minutes to 2 hours	42,783	51.7%
3	More than 2 hours	30,644	37.0%
	Missing	1,887	2.3%
		82,829	

Usage Notes: none

Form 144 - OS Questionnaire Year 4



Data File: f144_av4_os_pub File Date: 07/19/2007 Structure: One row per participant

Population: OS participants

F144 Time outdoors/other/teens

Time outdoors/other seasons/During your teens

Varia	able # 21			Usage Notes	: none
	Name: OTSNTEEN_4			Categories:	Miscellaneous Exposures
Sas Valu	Label: Time outdoors/other/teens es	N	%	-	
1	Less than 30 minutes	8,687	10.5%		
2	30 minutes to 2 hours	46,353	56.0%		
3	More than 2 hours	25,842	31.2%		
	Missing	1,947	2.4%		
		82,829			

F144 Time outdoors/other/thirties

Time outdoors/other seasons/During your thirties

Variable # 22				Usage Notes	Usage Notes: none			
Sas	Name: OTSNTHRT_4							
Sas	Label: Time outdoors/other/thirties			Categories:	Miscellaneous Exposures			
Valu	es	Ν	%					
1	Less than 30 minutes	18,956	22.9%					
2	30 minutes to 2 hours	47,508	57.4%					
3	More than 2 hours	14,556	17.6%					
	Missing	1,809	2.2%					
		82,829						
		82,829						

F144 Time outdoors/other/this year

Time outdoors/other seasons/This year

N	%
N	0/_
Ν	0/_
	/0
31,239	37.7%
40,731	49.2%
9,368	11.3%
1,491	1.8%
82,829	
	40,731 9,368 1,491

Usage Notes: none

Form 144 - OS Questionnaire Year 4



Data File: f144_av4_os_pub File Date: 07/19/2007 Structure: One row per participant

Population: OS participants

F144 Wear dark glasses/childhood

Wear dark glasses/During childhood (5-12 years old)

Vari	able # 24			Usage Notes	: none
Sas	Name: DGLSCHLD_4				
Sas Label: Wear dark glasses/childhood				Categories:	Miscellaneous Exposures
Valu	es	Ν	%		
0	No	74,449	89.9%		
1	Yes	2,161	2.6%		
9	Don't know	5,316	6.4%		
	Missing	903	1.1%		
		82,829			

F144 Wear dark glasses/teens

Wear dark glasses/During your teens

Variable # 25				Usage Notes: none		
Sas I	Sas Name: DGLSTEEN_4					
Sas I	Sas Label: Wear dark glasses/teens			Categories:	Miscellaneous Exposures	
Valu	es	Ν	%			
0	No	60,504	73.0%			
1	Yes	16,638	20.1%			
9	Don't know	4,610	5.6%			
	Missing	1,077	1.3%			
		82,829				

F144 Wear dark glasses/thirties

Wear dark glasses/During your thirties

Varia	able # 26		
Sas	Name: DGLSTHRT_4		
Sas	Label: Wear dark glasses/thirties		
Valu	es	Ν	%
0	No	28,746	34.7%
1	Yes	51,045	61.6%
9	Don't know	2,117	2.6%
	Missing	921	1.1%
		82,829	

Usage Notes: none

Form 144 - OS Questionnaire Year 4

Data File: f144_av4_os_pub File Date: 07/19/2007 Structure: One row per participant

Population: OS participants

F144 Wear dark glasses/this year

Wear darl	glasses/This	year
-----------	--------------	------

	able # 27			Usage Notes	: none
	Name: DGLSNOW_4 Label: Wear dark glasses/this year			Categories:	Miscellaneous Exposures
Valu	es	Ν	%		
0	No	20,345	24.6%		
1	Yes	61,359	74.1%		
9	Don't know	390	0.5%		
	Missing	735	0.9%		
		82,829			

F144 Wear hat outdoors/childhood

Wear hat outdoors/During childhood (5-12 years old)

Variable # 28				Usage Notes	Usage Notes: none		
Sas I	Name: WRHTCHLD_4						
Sas I	Sas Label: Wear hat outdoors/childhood			Categories:	Miscellaneous Exposures		
Value	es	Ν	%				
0	No	69,897	84.4%				
1	Yes	4,826	5.8%				
9	Don't know	7,315	8.8%				
	Missing	791	1.0%				
		82,829					

F144 Wear hat outdoors/teens

Wear hat outdoors/During your teens

Vari	able # 29		
Sas	Name: WRHTTEEN_4		
Sas	Label: Wear hat outdoors/teens		
Valu	les	Ν	%
0	No	74,436	89.9%
1	Yes	4,686	5.7%
9	Don't know	2,740	3.3%
	Missing	967	1.2%
		82,829	

Usage Notes: none

Form 144 - OS Questionnaire Year 4

 Data File: f144_av4_os_pub
 File Date: 07/19/2007
 Structure: One row per participant
 Population

Population: OS participants

F144 Wear hat outdoors/thirties

Wear hat outdoors/During your thirties

Variable # 30				Usage Notes: none		
Sas Name: WRHTTHRT_4				Categories:	Miscellaneous Exposures	
Sas Label: Wear hat outdoors/thirties Values		N	%	-		
0	No	64,548	77.9%			
1	Yes	15,635	18.9%			
9	Don't know	1,749	2.1%			
	Missing	897	1.1%			
		82,829				

F144 Wear hat outdoors/this year

Wear hat outdoors/This year

Vari	able # 31		Usage Notes: none		
Sas	Name: WRHTNOW_4				
Sas Label: Wear hat outdoors/this year				Categories:	Miscellaneous Exposures
Valu	es	Ν	%		
0	No	42,067	50.8%		
1	Yes	39,740	48.0%		
9	Don't know	320	0.4%		
	Missing	702	0.8%		
-		82,829			

F144 Usually use sunscreen outside

During the past year, when you were outside for more than 10 minutes, did you usually use a sunscreen?

Varia	able # 32			Usage Notes	: none
Sas N	Name: SNSCRN_4				N
Sas L	_abel: Usually use sunscreen outside			Categories:	Miscellaneous Exposures
Value	es	Ν	%		
0	No	39,508	47.7%		
1	Yes	41,368	49.9%		
	Missing	1,953	2.4%		
		82,829			

Form 144 - OS Questionnaire Year 4



 Data File: f144_av4_os_pub
 File Date: 07/19/2007
 Structure: One row per participant
 Population: OS participants

F144 Usual sunscreen SPF

What whas the SPF (Sun Protection Factor) you usually used?

Variable # 33				Usage Notes: Sub-question of F144 V1 Q10 "Usually use sunscreen outside".		
Sas	Sas Name: SPF_4					
Sas	Label: Usual sunscreen SPF			Categories: M	liscellaneous Exposures	
Valu	es	Ν	%			
1	2-9	1,133	1.4%			
2	10-14	2,489	3.0%			
3	15-24	22,593	27.3%			
4	25 or more	13,717	16.6%			
9	Don't know	1,261	1.5%			
	Missing	41,636	50.3%			
		82,829				

F144 Smoke cigarettes now

Do you smoke cigarettes now?

Vari	able # 34	Usage Notes: none			
Sas	Name: SMOKENW_4				
Sas	Label: Smoke cigarettes now			Categories:	Lifestyle: Smoking
Valu	es	Ν	%		
0	No	78,565	94.9%		
1	Yes	3,695	4.5%		
	Missing	569	0.7%		
		82,829			

F144 Cigarettes per day

How many cigarettes do you usually smoke each day? (Mark one.)

Variable # 35			Usage Notes: Sub-question of F144 V1 Q11 "Smoke cigarettes now".	
Sas	Name: CIGSDAY_4			
Sas	Label: Cigarettes per day			Categories: Lifestyle: Smoking
Valu	les	Ν	%	
1	Less than 5	798	1.0%	
2	5-14	1,375	1.7%	
3	15-24	1,080	1.3%	
4	25-34	274	0.3%	
5	35-44	119	0.1%	
6	45 or more	38	0.0%	
	Missing	79,145	95.6%	
		82,829		

Form 144 - OS Questionnaire Year 4



Data File: f144_av4_os_pubFile Date: 07/19/2007Structure: One row per participant

Population: OS participants

F144 Nutrasweet drink/past year

Past year/Diet soda or fruit drink with Nutrasweet (like Diet Coke, Diet Pepsi, Crystal Light)

Vari	able # 36			Usage Notes	: none
Sas	Name: NUTSWTNW_4				
Sas	Label: Nutrasweet drink/past year			Categories:	Diet
Valu	es	Ν	%		
1	Less than 1 per week	53,065	64.1%		
2	1-3 per week	12,157	14.7%		
3	4-6 per week	5,164	6.2%		
4	1 per day	5,271	6.4%		
5	2-3 per day	3,538	4.3%		
6	More than 3 per day	1,090	1.3%		
9	Don't know	1,300	1.6%		
	Missing	1,244	1.5%		
		82,829			

F144 Saccharine drink/past year

Past year/Diet soda or fruit drink with saccharine

Vari	able # 37			s: none		
Sas	Name: SACHARNW_4					
Sas	Label: Saccharine drink/past year			Categories:	Diet	
Valu	es	Ν	%			
1	Less than 1 per week	66,982	80.9%			
2	1-3 per week	2,790	3.4%			
3	4-6 per week	755	0.9%			
4	1 per day	888	1.1%			
5	2-3 per day	470	0.6%			
6	More than 3 per day	192	0.2%			
9	Don't know	7,779	9.4%			
	Missing	2,973	3.6%			
		82,829				

Form 144 - OS Questionnaire Year 4



Data File: f144_av4_os_pub File Date: 07/19/2007 Structure: One row per participant

Population: OS participants

F144 Equal drink/past year

Past year/A drink sweetened with Equal

Vari	able # 38			Usage Notes	: none
Sas	Name: DRKEQLNW_4				
Sas	Label: Equal drink/past year			Categories:	Diet
Valu	es	Ν	%		
1	Less than 1 per week	60,820	73.4%		
2	1-3 per week	5,368	6.5%		
3	4-6 per week	2,169	2.6%		
4	1 per day	2,357	2.8%		
5	2-3 per day	2,205	2.7%		
6	More than 3 per day	774	0.9%		
9	Don't know	6,133	7.4%		
	Missing	3,003	3.6%		
		82,829			

F144 Sweet N Low drink/past year

Past year/A drink sweetened with Sweet N Low

Varia	able # 39			Usage Notes	: none
Sas	Name: DRKSLWNW_4				
Sas	Label: Sweet N Low drink/past year			Categories:	Diet
Valu	es	Ν	%		
1	Less than 1 per week	61,906	74.7%		
2	1-3 per week	4,610	5.6%		
3	4-6 per week	2,126	2.6%		
4	1 per day	2,319	2.8%		
5	2-3 per day	2,412	2.9%		
6	More than 3 per day	880	1.1%		
9	Don't know	5,903	7.1%		
	Missing	2,673	3.2%		
		82,829			

Form 144 - OS Questionnaire Year 4



 Data File: f144_av4_os_pub
 File Date: 07/19/2007
 Structure

File Date: 07/19/2007 Structure: One row per participant

Population: OS participants

F144 Equal dessert/past year

Past year/A dessert made with Equal

Vari	able # 40			Usage Notes	: none
Sas	Name: DESEQLNW_4				
Sas	Label: Equal dessert/past year			Categories:	Diet
Valu	les	N	%		
1	Less than 1 per week	68,394	82.6%		
2	1-3 per week	2,498	3.0%		
3	4-6 per week	446	0.5%		
4	1 per day	333	0.4%		
5	2-3 per day	101	0.1%		
6	More than 3 per day	68	0.1%		
9	Don't know	8,034	9.7%		
	Missing	2,955	3.6%		
		82,829			

F144 Sweet N Low dessert/past year

Past year/A dessert made with Sweet N Low

Vari	able # 41			Usage Notes	: none
Sas	Name: DESSLWNW_4				
Sas	Label: Sweet N Low dessert/past year			Categories:	Diet
Valu	es	Ν	%		
1	Less than 1 per week	69,653	84.1%		
2	1-3 per week	1,439	1.7%		
3	4-6 per week	224	0.3%		
4	1 per day	182	0.2%		
5	2-3 per day	53	0.1%		
6	More than 3 per day	44	0.1%		
9	Don't know	8,410	10.2%		
	Missing	2,824	3.4%		
		82,829			

Page 14 of 39

Form 144 - OS Questionnaire Year 4



Data File: f144_av4_os_pub File Date: 07/19/2007 Structure: One row per participant

Population: OS participants

F144 Olestra/past year

Past year/A food with the fat substitute Olestra

Varia	able # 42			Usage Notes: none			
Sas I	Name: OESTRANW_4						
Sas I	Label: Olestra/past year			Categories:	Diet		
Valu	es	Ν	%				
1	Less than 1 per week	68,753	83.0%				
2	1-3 per week	1,121	1.4%				
3	4-6 per week	214	0.3%				
4	1 per day	120	0.1%				
5	2-3 per day	43	0.1%				
6	More than 3 per day	19	0.0%				
9	Don't know	9,691	11.7%				
	Missing	2,868	3.5%				
		82,829					

F144 Nutrasweet drink/10 years ago

Ten years ago/Diet soda or fruit drink with Nutrasweet (like Diet Coke, Diet Pepsi, Crystal Light)

Varia	able # 43			Usage Notes	: none
Sas I	Name: NUTSWT10_4				
Sas L	_abel: Nutrasweet drink/10 years ago			Categories:	Diet
Value	es	Ν	%		
1	1 per week or less	51,156	61.8%		
2	2-6 per week	17,576	21.2%		
3	1 per day or more	8,400	10.1%		
9	Don't know	4,346	5.2%		
	Missing	1,351	1.6%		
		82,829			

F144 Saccharine drink/10 years ago

Ten years ago/Diet soda or fruit drink with saccharine

Varia	able # 44			Usage Notes	: none
Sas I	Name: SACHAR10_4			•	
Sas I	Label: Saccharine drink/10 years ago			Categories:	Diet
Value	es	Ν	%		
1	1 per week or less	63,054	76.1%		
2	2-6 per week	3,651	4.4%		
3	1 per day or more	1,436	1.7%		
9	Don't know	12,117	14.6%		
	Missing	2,571	3.1%		
		82,829			

Form 144 - OS Questionnaire Year 4



Data File: f144_av4_os_pub File Date: 07/19/2007 Structure: One row per participant

Population: OS participants

F144 Equal drink/10 years ago

Ten years ago/A drink sweetened with Equal

Var	iable # 45			Usage Notes	: none
Sas	Name: DRKEQL10_4			Orterration	Dist
Sas	Label: Equal drink/10 years ago			Categories:	Diet
Valu	ies	Ν	%		
1	1 per week or less	60,754	73.3%		
2	2-6 per week	5,472	6.6%		
3	1 per day or more	3,078	3.7%		
9	Don't know	10,899	13.2%		
	Missing	2,626	3.2%		
		82,829			

F144 Sweet N Low drink/10 years ago

Ten years ago/A drink sweetened with Sweet N Low

Vari	able # 46			Usage Notes: none
Sas	Name: DRKSLW10_4			
Sas	Label: Sweet N Low drink/10 ye	ears ago		Categories: Diet
Valu	les	Ν	%	
1	1 per week or less	60,136	72.6%	
2	2-6 per week	5,935	7.2%	
3	1 per day or more	4,304	5.2%	
9	Don't know	10,044	12.1%	
	Missing	2,410	2.9%	
		82,829		

F144 Equal dessert/10 years ago

Ten years ago/A dessert made with Equal

Vari	able # 47			Usage Notes	: none
Sas	Name: DESEQL10_4			Catamaniaa	Dist
Sas	Label: Equal dessert/10 years ago			Categories:	Diet
Valu	ies	Ν	%		
1	1 per week or less	65,973	79.6%		
2	2-6 per week	1,796	2.2%		
3	1 per day or more	401	0.5%		
9	Don't know	11,943	14.4%		
	Missing	2,716	3.3%		
		82,829			

Form 144 - OS Questionnaire Year 4

 Data File: f144_av4_os_pub
 File Date: 07/19/2007
 Structure: One row per participant
 Population

Population: OS participants

F144 Sweet N Low dessert/10 years ago

Ten years ago/A dessert made with Sweet N Low

Vari	iable # 48		Usage Notes: none		
Sas	Name: DESSLW10_4				D : /
Sas	Label: Sweet N Low dessert/10) years ago		Categories:	Diet
Valu	ies	Ν	%		
1	1 per week or less	66,018	79.7%		
2	2-6 per week	1,280	1.5%		
3	1 per day or more	307	0.4%		
9	Don't know	12,078	14.6%		
	Missing	3,146	3.8%		
		82,829			

F144 Saccharine drink/20 years ago

Twenty years ago/Diet soda with saccharine (like Diet Coke, Diet Pepsi)

able # 49		Usage Notes	: none	
Name: SACHAR20_4				
Label: Saccharine drink/20 years ago			Categories:	Diet
es	Ν	%		
1 per week or less	53,972	65.2%		
2-6 per week	12,973	15.7%		
1 per day or more	5,802	7.0%		
Don't know	8,622	10.4%		
Missing	1,460	1.8%		
	82,829			
	Name: SACHAR20_4 Label: Saccharine drink/20 years ago es 1 per week or less 2-6 per week 1 per day or more Don't know	Name:SACHAR20_4Label:Saccharine drink/20 years agoesN1 per week or less53,9722-6 per week12,9731 per day or more5,802Don't know8,622Missing1,460	Name: SACHAR20_4 Label: Saccharine drink/20 years ago es N % 1 per week or less 53,972 65.2% 2-6 per week 12,973 15.7% 1 per day or more 5,802 7.0% Don't know 8,622 10.4% Missing 1,460 1.8%	Name: SACHAR20_4 Categories: Label: Saccharine drink/20 years ago N % 1 per week or less 53,972 65.2% 2-6 per week 12,973 15.7% 1 per day or more 5,802 7.0% Don't know 8,622 10.4% Missing 1,460 1.8%

F144 Sweet N Low drink/20 years ago

Twenty years ago/A drink sweetened with Sweet N Low

Vari	able # 50		Usage Notes: none		
Sas	Name: DRKSLW20_4				
Sas	Label: Sweet N Low drink/20 years ago)		Categories: Diet	
Valu	les	Ν	%		
1	1 per week or less	59,644	72.0%		
2	2-6 per week	4,815	5.8%		
3	1 per day or more	3,201	3.9%		
9	Don't know	13,009	15.7%		
	Missing	2,160	2.6%		
		82,829			

Form 144 - OS Questionnaire Year 4



Data File: f144_av4_os_pub File Date: 07/19/2007 Structure: One row per participant

Population: OS participants

F144 Sweet N Low dessert/20 years ago

Twenty years ago/A dessert made with Sweet N Low

	able # 51 Name: DESSLW20 4	Usage Notes: none			
	Label: Sweet N Low dessert/2	0 years ago		Categories:	Diet
Valu	es	Ν	%		
1	1 per week or less	64,136	77.4%		
2	2-6 per week	1,476	1.8%		
3	1 per day or more	400	0.5%		
9	Don't know	14,278	17.2%		
	Missing	2,539	3.1%		
		82,829			

F144 Natural hormones in past year

In the past year, did you use any natural hormones that you can get without a doctor's prescription? These are usually made from plants and often obtained from health food stores or by mail order. They may be in the form of a pill, vaginal cream or suppository, or skin cream.

Varia	able # 52			Usage Notes: none			
Sas I	Name: NATHOR_4						
Sas	Label: Natural hormones in past year			Categories:	Medical History: Reproductive Reproductive: Hormones		
Valu	es	Ν	%				
0	No	75,461	91.1%				
1	Yes	5,609	6.8%				
9	Don't know	976	1.2%				
	Missing	783	0.9%				
		82,829					

F144 Natural/wild yam or prog cream

Wild yam or progesterone creams

Variable # 53				Usage Notes	Usage Notes: Sub-question of F144 V1 Q15 "Natural hormones in past year".		
Sas I	Name: YAMCRM_4			• • •			
Sas Label: Natural/wild yam or prog cream		Categories:	Medical History: Reproductive Reproductive: Hormones				
Value	es	Ν	%				
0	No	4,127	5.0%				
1	Yes	1,442	1.7%				
	Missing	77,260	93.3%				
		82,829					

Form 144 - OS Questionnaire Year 4



File Date: 07/19/2007 Structure: One row per participant

F144 Natural/wild yam pills

Vari	able # 54			Usage Notes	: Sub-question of F144 V1 Q15 "Natural hormones in past year".
Sas Name: YAMPLS_4 Sas Label: Natural/wild yam pills Values N %		Categories:	Medical History: Reproductive		
		N	%		Reproductive: Hormones
0	No	5,307	6.4%		
1	Yes	262	0.3%		
	Missing	77,260	93.3%		
		82,829			

F144 Natural/Progest suppositories

Progesterone suppositories

Variable # 55				Usage Notes: Sub-question of F144 V1 Q15 "Natural hormones in past year".			
Sas I	Name: PRGSUP_4						
Sas Label: Natural/Progest suppositories			Categories:	Medical History: Reproductive Reproductive: Hormones			
Value	es	Ν	%				
0	No	5,545	6.7%				
1	Yes	24	0.0%				
	Missing	77,260	93.3%				
		82,829					

F144 Natural/DHEA pills

DHEA (dehydroepiandosterone pills)

Varia	able # 56			Usage Notes	: Sub-question of F144 V1 Q15 "Natural hormones in past year".
Sas I	Name: DHEAPL_4			Categories:	Medical History: Reproductive
Sas	Sas Label: Natural/DHEA pills Values N %		Categories.	Reproductive: Hormones	
Valu			%		
0	No	4,757	5.7%		
1	Yes	812	1.0%		
	Missing	77,260	93.3%		
		82,829			

F144 Natural/Phytoestrogen pills

Phytoestrogen pills (soy or flax)

Varia	ble # 57			Usage Notes	: Sub-question of F144 V1 Q15 "Natural hormones in past year".
Sas N	lame: PHYPLS_4			Cotomorios	Madical History: Deproductive
Sas Label: Natural/Phytoestrogen pills		Categories:	Medical History: Reproductive Reproductive: Hormones		
Value	s	Ν	%		
0	No	4,503	5.4%		
1	Yes	1,066	1.3%		
	Missing	77,260	93.3%		
		82,829			

Form 144 - OS Questionnaire Year 4

Data File: f144_av4_os_pubFile Date: 07/19/2007Structure: One row per participantPopulation: OS participants

F144 Natural/Phytoestrogen creams

Phytoestrogen creams	(soy	or	flax)
----------------------	------	----	-------

Varia	able # 58			Usage Notes	: Sub-question of F144 V1 Q15 "Natural hormones in past year".
Sas Name: PHYCRM_4 Sas Label: Natural/Phytoestrogen creams			Categories:		
	Values		%		Reproductive: Hormones
0	No	5,362	6.5%		
1	Yes	207	0.2%		
	Missing	77,260	93.3%		
		82,829			

F144 Natural/Phytoestrogen foods

Phytoestrogen containing foods (tofu, soybeans)

Varia	able # 59			Usage Notes	: Sub-question of F144 V1 Q15 "Natural hormones in past year".
Sas I	Name: PHYFDS_4				
Sas I	Sas Label: Natural/Phytoestrogen foods			Categories:	Medical History: Reproductive Reproductive: Hormones
Value	es	Ν	%		
0	No	2,720	3.3%		
1	Yes	2,849	3.4%		
	Missing	77,260	93.3%		
		82,829			

F144 Natural/Other

Other	

Varia	able # 60			Usage Notes	: Sub-question of F144 V1 Q15 "Natural hormones in past year".
Sas	Name: NTOTHR_4			0	Mada and Patrice Dense destine
Sas Label: Natural/Other				Categories:	Medical History: Reproductive Reproductive: Hormones
Valu	es	Ν	%		
0	No	4,699	5.7%		
1	Yes	870	1.1%		
	Missing	77,260	93.3%		
		82,829			

F144 Natural/Don't know

Don	i't know				
Vari	iable # 61			Usage Notes	: Sub-question of F144 V1 Q15 "Natural hormones in past year".
Sas Name: NTDNTK_4					
Sas Label: Natural/Don't know				Categories:	Medical History: Reproductive Reproductive: Hormones
Valu	Jes	Ν	%		
0	No	5,320	6.4%		
1	Yes	249	0.3%		
	Missing	77,260	93.3%		
		82,829			

Form 144 - OS Questionnaire Year 4



Data File: f144_av4_os_pubFile Date: 07/19/2007Structure: One row per participantPopulation: OS participants

F144 Used female hormones in past year

In the past year, did you use female hormones (ESTROGEN or PROGESTERONE) that were prescribed by a doctor? (This may have been in the form of a pill, skin patch, shot, or vaginal cream or suppository.)

Variable # 62				Usage Notes: none		
Sas I	Name: HRPST1YR_4					
Sas I	Sas Label: Used female hormones in past year			Categories:	Medical History: Medications Medical History: Reproductive	
Valu	Values N		%		Reproductive: Hormones	
0	No	38,508	46.5%			
1	Yes	13,361	52.4%			
9	Don't know	Don't know 399 0.5%				
	Missing 56'		0.7%			
	8	32,829				

F144 Combined estr/progest pills

In the past year, did you use female hormone PILLS prescribed by a doctor which contained both ESTROGEN and progestin (PROGESTERONE) COMBINED in the same pill or package (for example, Prempro, Premphase)? (Do not include use of two separate estrogen and progestin pills used at the same time.)

Variable # 63		Usage Notes:	Sub-question of F144 V1 Q16 "Used female hormones/past		
Sas N	lame: EPPL_4				year".
	Sas Label: Combined estr/progest pills Values		%	Categories:	Medical History: Medications Medical History: Reproductive Reproductive: Hormones
0	No	31,980	38.6%		
1	Yes	9,663	11.7%		
9	Don't know	1,404	1.7%		
	Missing	39,782	48.0%		
		82,829			

F144 Months used estr/progest pills

In the past year, how many months did you use COMBINED female hormone PILLS which contained both ESTROGEN and PROGESTIN?

	Variable # 64 Sas Name: EPDUR_4			Usage Notes:	Sub-question of F144 V1 Q16 "Used female hormones/past year". Sub-question of F144 V1 Q17 "Combined estr/progest pills".
Sas Label: Months used estr/progest pills Values		N	%	Categories:	Medical History: Medications Medical History: Reproductive
1	Less than 1 month	335	0.4%	Reproductive: Hormones	Reproductive: Hormones
2	1-6 months	1,287	1.6%		
3	7-10 months	769	0.9%		
4	11-12 months	7,202	8.7%		
	Missing	73,236	88.4%		
		82,829			

Form 144 - OS Questionnaire Year 4

 Data File:
 f144_av4_os_pub
 File Date:
 07/19/2007
 Structure:
 One row per participant
 Population:
 OS participants

F144 Combined estr/testost pills

In the past year, did you use female hormone PILLS prescribed by a doctor which contained both ESTROGEN and TESTOSTERONE COMBINED in the same pill (for example, Estratest)?

Variable # 65		Usage Notes:	Sub-question of F144 V1 Q16 "Used female hormones/past vear".		
Sas N	lame: ETPL_4				,
Sas L	Sas Label: Combined estr/testost pills			Categories:	Medical History: Medications Medical History: Reproductive
Value	S	Ν	%		Reproductive: Hormones
0	No	39,434	47.6%		
1	Yes	1,707	2.1%		
9	Don't know	1,674	2.0%		
	Missing	40,014	48.3%		
		82,829			

F144 Months used estr/testost pills

In the past year, how many months did you use COMBINED female hormone PILLS which contained both ESTROGEN and TESTOSTERONE?

Variable # 66 Sas Name: ETDUR_4 Sas Label: Months used estr/testost pills Values				ye ye	:: Sub-question of F144 V1 Q16 "Used female hormones/past year". Sub-question of F144 V1 Q18 "Combined estr/testost pills". Medical History: Medications Medical History: Reproductive
		N	%	C C	
1	Less than 1 month	146	0.2%	Reproductive: Hormones	Reproductive: Hormones
2	1-6 months	349	0.4%		
3	7-10 months	164	0.2%		
4	11-12 months	1,016	1.2%		
	Missing	81,154	98.0%		
		82,829			

F144 Estr/testost pill used longest

In the past year, what type of COMBINED ESTROGEN and TESTOSTERONE pill did you use the longest?

Variable # 67				Usage Notes:	:: Sub-question of F144 V1 Q16 "Used female hormones/past year". Sub-question of F144 V1 Q18 "Combined estr/testost pills". Medical History: Medications Medical History: Reproductive
Sas I	Sas Name: ETTYPE_4 Sas Label: Estr/testost pill used longest Values				
Sas I			%	Categories:	
Value					
1	Estratest	634	0.8%	Reproductive: Hormones	Reproductive: Hormones
2	Estratest HS	488	0.6%		
8	Other	500	0.6%		
	Missing	81,207	98.0%		
		82,829			

Form 144 - OS Questionnaire Year 4



F144 Used estrogen pills

In the past year, did you use ESTROGEN PILLS which were prescribed by a doctor (for example, Premarin, Estrace, Ogen)? (Do not include the combined pill of estrogen progestin or the combined pill of estrogen and testosterone.)

Variable # 68		Usage Notes:	Sub-question of F144 V1 Q16 "Used female hormones/past		
Sas N	Name: EPL_4				year".
Sas L	_abel: Used estrogen pills		%	Categories:	Medical History: Medications Medical History: Reproductive Reproductive: Hormones
Value	25	Ν			
0	No	13,770	16.6%		
1	Yes	28,716	34.7%		
9	Don't know	399	0.5%		
	Missing	39,944	48.2%		
		82,829			

F144 Months used estrogen pills

In the past year, how many months did you use ESTROGEN PILLS?

Variable # 69 Sas Name: EPLDUR_4				Usage Notes:	: Sub-question of F144 V1 Q16 "Used female hormones/past year". Sub-question of F144 V1 Q19 "Used estrogen pills".
	Sas Label: Months used estrogen pills Values		%	Categories:	Medical History: Medications Medical History: Reproductive
1	Less than 1 month	269	0.3%		Reproductive: Hormones
2	1-6 months	1,749	2.1%		
3	7-10 months	1,363	1.6%		
4	11-12 months	25,197	30.4%		
	Missing	54,251	65.5%		
		82,829			

F144 Estrogen pills days per month

In the past year, when you were using ESTROGEN pills, what was the average number of days each month you used the pills?

Varia	Variable # 70 Sas Name: EPLDAYS_4 Sas Label: Estrogen pills days per month Values 0 Less than 1 day 8			Usage Notes:	Sub-question of F144 V1 Q16 "Used female hormones/past
Sas I					year". Sub-guestion of F144 V1 Q19 "Used estrogen pills".
Sas I				Categories:	Medical History: Medications
Valu			%	•	Medical History: Reproductive
0			0.1%		Reproductive: Hormones
1	1-7 days	346	0.4%		
2	8-14 days	444	0.5%		
3	15-21 days	2,053	2.5%		
4	22-27 days	4,027	4.9%		
5	28 or more days	21,609	26.1%		
	Missing	54,261	65.5%		
		82,829			

Form 144 - OS Questionnaire Year 4



Population: OS participants

F144 Estrogen pills used longest

In the past year, what type of ESTROGEN pills did you use the longest?

	ble # 71 lame: EPLTYPE_4			Usage Notes:	Sub-question of F144 V1 Q16 "Used female hormones/past year". Sub-question of F144 V1 Q19 "Used estrogen pills".
	Sas Label: Estrogen pills used longest Values Premarin or conjugated equine estrogens 2 2 Estrace 3 Ogen		%	Categories:	Medical History: Medications Medical History: Reproductive Reproductive: Hormones
1			26.6%		
2			3.8%		
3			1.5%		
8	Other	1,737	2.1%		
9	Don't know	441	0.5%		
	Missing	54,231	65.5%		
		82,829			

F144 Estrogen pill dose per day

What dose did you usually take each day? (Mark one. If you regularly take more than one dose, mark the lowest dose.)

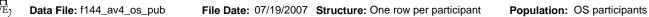
Varia	able # 72			Usage Notes:	Sub-question of F144 V1 Q16 "Used female hormones/past	
Sas I	Sas Name: EPLDOSE_4				year". Sub-question of F144 V1 Q19 "Used estrogen pills".	
Sas L	Sas Label: Estrogen pill dose per day			Categories:	Medical History: Medications	
Value	Values N %		J	Medical History: Reproductive		
1	0.3 mg	3,156 17,940	3.8%		Reproductive: Hormones	
2	0.625 mg		7,940 21.7% 994 1.2%			
3	0.9 mg	994				
4	1 mg	2,145	2.6%			
5	1.25 mg	1,719	2.1%			
6	2 mg	362	0.4%			
7	2.5 mg	413	0.5%			
8	Other	770	0.9%			
9	Don't know	848	1.0%			
	Missing	54,482	65.8%			
		82,829				

F144 Took estrogen shots

In the past year, did you take shots containing the hormone ESTROGEN?

Variable # 73		Usage Notes:	Sub-question of F144 V1 Q16 "Used female hormones/past		
Sas N	Sas Name: ESHT_4				year".
Sas L	Sas Label: Took estrogen shots			Categories:	Medical History: Medications
Value	25	N	%		Medical History: Reproductive Reproductive: Hormones
0	No	42,777	51.6%		
1	Yes	191	0.2%		
9	Don't know	89	0.1%		
	Missing	39,772	48.0%		
		82,829			

Form 144 - OS Questionnaire Year 4



F144 Months took estrogen shots

In the past year, how many months did you take the shots? (Count each shot as one month.)

	Variable # 74 Sas Name: ESHTDUR_4			Usage Notes:	: Sub-question of F144 V1 Q16 "Used female hormones/past year". Sub-question of F144 V1 Q20 "Took estrogen shots".
	Sas Label: Months took estrogen shots Values		%	Categories:	Medical History: Medications Medical History: Reproductive
1	Less than 1 month	31 0.0% Reproductive: Hormones		Reproductive: Hormones	
2	1-6 months	34	0.0%		
3	7-10 months	14	0.0%		
4	11-12 months	100	0.1%		
	Missing	82,650	99.8%		
		82,829			

F144 Used estrogen vaginally

In the past year, did you use a vaginal cream or suppository containing ESTROGEN which was prescribed by a doctor?

	nble # 75 Name: ECRM_4			Usage Notes:	Sub-question of F144 V1 Q16 "Used female hormones/past year".
	abel: Used estrogen vaginally	N	%	Categories:	Medical History: Medications Medical History: Reproductive Reproductive: Hormones
value	25	IN			
0	No	36,655	44.3%		
1	Yes	6,305	7.6%		
9	Don't know	143	0.2%		
	Missing	39,726	48.0%		
		82,829			

F144 Months used vaginal estrogen

In the past year, how many months did you use the vaginal cream or suppository?

Values	Nonths used vaginal estrogen	N			
1 Less th	Sas Label: Months used vaginal estrogen Values Less than 1 month		%	Categories:	Medical History: Medications Medical History: Reproductive Reproductive: Hormones
			2.2%		
2 1-6 m	onths	1,814	2.2%		
3 7-10 m	nonths	581	0.7%		
4 11-12	months	2,060	2.5%		
. Missin	ng	76,550	92.4%		
		82,829			

Form 144 - OS Questionnaire Year 4



F144 Used estrogen skin patch

In the past year, did you use a SKIN PATCH containing the hormone ESTROGEN with or without PROGESTOERONE (for example, Estraderm, Climara, Vivelle)?

ies/past ation
Medical History: Reproductive Reproductive: Hormones

F144 Months used skin patch

In the past year, how many months did you use the patch?

Variable # 78 Sas Name: EPCHDUR_4 Sas Label: Months used skin patch Values				Usage Notes:	Sub-question of F144 V1 Q16 "Used female hormones/past year". Sub-guestion of F144 V1 Q22 "Used estrogen skin patch".
		N	%	Categories:	Medical History: Medications Medical History: Reproductive
1	Less than 1 month	166	0.2%		Reproductive: Hormones
2	1-6 months	439	0.5%		
3	7-10 months	206	0.2%		
4	11-12 months	2,086	2.5%		
	Missing	79,932	96.5%		
		82,829			

F144 Skin patch used longest

In the past year, what type of patch did you use the longest?

Vari	able # 79		
Sas	Name: EPCHTYPE_4		
Sas	Label: Skin patch used longest		
Valu	les	Ν	%
1	Estrogen	2,565	3.1%
2	Estrogen plus progesterone	203	0.2%
8	Other	37	0.0%
9	Don't know	72	0.1%
	Missing	79,952	96.5%
		82,829	

Usage Notes:	Sub-question of F144 V1 Q16 "Used female hormones/past year". Sub-question of F144 V1 Q22 "Used estrogen skin patch".
Categories:	Medical History: Medications Medical History: Reproductive Reproductive: Hormones

Form 144 - OS Questionnaire Year 4



 Data File: f144_av4_os_pub
 File Date: 07/19/2007
 Structure: One row per participant
 Population: OS participants

F144 Skin patch dose

What does of ESTROGEN was in the skin patch you usually used?

Variable # 80 Sas Name: EPCHDOSE_4 Sas Label: Skin patch dose Values				Usage Notes Categories:	: Sub-question of F144 V1 Q16 "Used female hormones/past year". Sub-question of F144 V1 Q22 "Used estrogen skin patch". Medical History: Medications Medical History: Reproductive
		N	%		
1	0.05 mg	1,960	2.4%	Reproductive: Hormones	Reproductive: Hormones
2	0.1 mg	509	0.6%		
8	Other	176	0.2%		
9	Don't know	212	0.3%		
	Missing	79,972	96.6%		
		82,829			

F144 Skin patch changed per week

What was the average number of times each week that you changed your skin patch?

Variable # 81 Sas Name: EPCHCHNG_4 Sas Label: Skin patch changed per week Values			%	Usage Notes:	Sub-question of F144 V1 Q16 "Used female hormones/past year". Sub-guestion of F144 V1 Q22 "Used estrogen skin patch".
		N		Categories:	Medical History: Medications Medical History: Reproductive
1	Less than once each week	227	0.3%		Reproductive: Hormones
2	1-2 times each week	2,575	3.1%		
3	3-4 times each week	75	0.1%		
4	5 or more times each week	8	0.0%		
	Missing	79,944	96.5%		
		82,829			

F144 Used progesterone pills

In the past year, did you use the female hormone PILL called PROGESTERONE or progestin (for example, Provera, Cycrin, Aman, Megace)? (Do not included the combined pill of estrogen and progestin.)

Sas Name: PPL_4		Usage Notes:	Sub-question of F144 V1 Q16 "Used female hormones/past year".		
		N 9/		Categories:	Medical History: Medications Medical History: Reproductive Reproductive: Hormones
0			40.0%		
1	Yes	9,229	11.1%		
9	Don't know	433	0.5%		
	Missing	40,052	48.4%		
		82,829			

Form 144 - OS Questionnaire Year 4

 Data File: f144_av4_os_pub
 File Date: 07/19/2007
 Structure: One row per participant
 Population: OS participants

F144 Months used progest pills

In the past year, how many months did you use PROGESTERONE or progestin pills?

Variable # 83 Sas Name: PPLDUR_4 Sas Label: Months used progest pills Values				Usage Notes: Sub-question of F144 V1 Q16 "Used female hormones/ year". Sub-question of F144 V1 Q23 "Used progesterone pills"	
		N	%	Categories: Medical History: Medications Medical History: Reproductive	
1	Less than 1 month	144	0.2%	Reproductive: Hormones	
2	1-6 months	1,094	1.3%		
3	7-10 months	672	0.8%		
4	11-12 months	7,184	8.7%		
	Missing	73,735	89.0%		
		82,829			

F144 Progest pills days per month

In the past year, when you were using PROGESTERONE or progestin pills, what was the average number of days each month you used the pills?


Variable # 84				Usage Notes: Sub-question of F144 \	/1 Q16 "Used female hormones/past
Sas	Name: PPLDAY_4			year". Sub-question of F144 \	/1 Q23 "Used progesterone pills".
	Sas Label: Progest pills days per month		0/	Categories: Medical History: Medical Medical History: Repro	ations
Valu		N	%	Reproductive: Hormon	
0	Less than 1 day	34	0.0%		
1	1-9 days	430	0.5%		
2	10-12 days	1,760	2.1%		
3	13-18 days	562	0.7%		
4	19-27 days	670	0.8%		
5	28 or more days	5,637	6.8%		
	Missing	73,736	89.0%		
		82,829			

F144 Progest pills used longest

In the past year, what type of PROGESTERONE or progestin pills did you use the longest?

	Variable # 85			Usage Notes:	Sub-question of F144 V1 Q16 "Used female hormones/past year".
Sas	Name: PPLTYPE_4				Sub-question of F144 V1 Q23 "Used progesterone pills".
Sas	Sas Label: Progest pills used longest Values			Categories:	Medical History: Medications
Valu			%	Ū	Medical History: Reproductive
1	Provera, Cycrin, Amen	7,994	9.7%		Reproductive: Hormones
2	Megace	34	0.0%		
3	Micronized progesterone	229	0.3%		
8	Other	622	0.8%		
9	Don't know	224	0.3%		
	Missing	73,726	89.0%		
		82,829			

Form 144 - OS Questionnaire Year 4



File Date: 07/19/2007 Structure: One row per participant

F144 Progest pill dose per day

What dose did you usually take each day? (Mark one. If you regularly take more than one dose, mark the lowest dose).

Varia	ble # 86			Usage Notes:	Sub-question of F144 V1 Q16 "Used female hormones/past
Sas N	lame: PPLDOSE_4				year". Sub-guestion of F144 V1 Q23 "Used progesterone pills".
Sas L	abel: Progest pill dose per day			Categories:	Medical History: Medications
Value	es	Ν	%	g	Medical History: Reproductive
1	2.5 mg	5,394	6.5%		Reproductive: Hormones
2	5 mg	1,555	1.9%		
3	7.5 mg	13	0.0%		
4	10 mg	953	1.2%		
5	20 mg	21	0.0%		
6	40 mg	17	0.0%		
7	More than 40 mg	369	0.4%		
8	Other	247	0.3%		
9	Don't know	508	0.6%		
	Missing	73,752	89.0%		
		82,829			

F144 Cataract(s)

Cataracts(s)

Vari	able # 87			Usage Notes	: none
Sas Name: CATARACT_4 Sas Label: Cataract(s)				Categories:	Medical History: Other Disease/Condition
Valu	es	Ν	%		
0	No	62,405	75.3%		
1	Yes	18,914	22.8%		
	Missing	1,510	1.8%		
		82,829			

F144 Macular degeneration of retina

Macular degeneration of the retina

Variable # 88			Usage Notes	Usage Notes: none		
Sas	Name: MACDEGNR_4			Catamaniaa		
Sas Label: Macular degeneration of retina				Categories:	Medical History: Other Disease/Condition	
Valu	es	Ν	%			
0	No	76,802	92.7%			
1	Yes	3,605	4.4%			
	Missing	2,422	2.9%			
		82,829				

Form 144 - OS Questionnaire Year 4



 Data File: f144_av4_os_pub
 File Date: 07/19/2007
 Structure: One row per participant
 Pop

Population: OS participants

F144 Asthma

Asth							
	able # 89			Usage Notes: none			
Sas	Name: ASTHMA_4			Cotogorios	Medical History: Other Disease/Condition		
Sas	Label: Asthma			Categories:	Medical History. Other Disease/Condition		
Valu	les	Ν	%				
0	No	75,364	91.0%				
1	Yes	4,948	6.0%				
	Missing	2,517	3.0%				
		82,829					

F144 Emphysema / chronic bronchitis

Emphysema or chronic bronchitis

Variable # 90				Usage Notes	Usage Notes: none		
Sas I	Name: EMPHYSEM_4			Ostanadas	Madia de la contra de		
Sas I	Sas Label: Emphysema / chronic bronchitis			Categories:	Medical History: Other Disease/Condition		
Value	es	Ν	%				
0	No	77,367	93.4%				
1	Yes	2,939	3.5%				
	Missing		3.0%				
		82,829					

F144 Heart failure

Heart failure or congestive heart failure

	Variable # 91		Usage Notes: none		
Sas Name: CHF_4 Sas Label: Heart failure		Categories:	Medical History: Cardiovascular		
Value	es	Ν	%		
0	No	78,828	95.2%		
1	Yes	1,387	1.7%		
	Missing	2,614	3.2%		
		82,829			

F144 Angina

Angina (chest pains from the heart)

Vari	able # 92			Usage Notes	s: none		
Sas Name: ANGINA_4 Sas Label: Angina				Categories:	Medical History: Cardiovascular		
Valu	les	Ν	%				
0	No	77,618	93.7%				
1	Yes	2,718	3.3%				
	Missing	2,493	3.0%				
		82,829					

Form 144 - OS Questionnaire Year 4



 Data File: f144_av4_os_pub
 File Date: 07/19/2007
 Structure: One row per participant

Population: OS participants

F144 Atrial fibrillation

Variable # 93			Usage Notes	: none
Sas Name: ATRIALFB_4 Sas Label: Atrial fibrillation			Categories:	Medical History: Cardiovascular
Values	N	%		
0 No	77,246	93.3%		
1 Yes	2,875	3.5%		
. Missing	2,708	3.3%		
	82,829			

F144 Kidney or bladder stones

Kidney or bladder stones (renal or urinary calculi)

Variable # 94		Usage Notes	Usage Notes: none		
Sas I	Name: KIDNEYST_4				
Sas Label: Kidney or bladder stones		Categories:	Medical History: Other Disease/Condition		
Valu	es	Ν	%		
0	No	79,462	95.9%		
1	Yes	801	1.0%		
	Missing	2,566	3.1%		
		82,829			

F144 Dialysis for kidney failure

Dialysis for kidney or renal failure

Variable # 95			Usage Notes	Usage Notes: none		
Sas N	lame: KIDDIALY_4			Categories:	Medical History: Other Disease/Condition	
Sas Label: Dialysis for kidney failure				Galegones.		
Value	S	N	%			
0	No	79,991	96.6%			
1	Yes	200	0.2%			
	Missing	2,638	3.2%			
		82,829				

F144 Stomach or duodenal ulcer

Stomach or duodenal ulcer

Variable # 96				Usage Notes	s: none		
Sas I	Name: STOMULCR_4			•			
Sas I	Sas Label: Stomach or duodenal ulcer			Categories:	Medical History: Other Disease/Condition		
Value	es	Ν	%				
0	No	78,865	95.2%				
1	Yes	1,399	1.7%				
	Missing	2,565	3.1%				
		82,829					

Form 144 - OS Questionnaire Year 4



 Data File:
 f144_av4_os_pub
 File Date:
 07/19/2007
 Structure:
 One row per participant
 Pop

Population: OS participants

F144 Diverticulitis

Vari	iable # 97			Usage Notes	: none
Sas	Name: DIVERTIC_4				
Sas Label: Diverticulitis				Categories:	Medical History: Other Disease/Condition
Valu	les	N	%		
0	No	75,012	90.6%		
1	Yes	5,272	6.4%		
	Missing	2,545	3.1%		
		82,829			

F144 Pancreatitis

Pancreatitis (inflamed pancreas)

Variable # 98		Usage Notes	Usage Notes: none		
	Name: PANCREAT_4			Categories:	Medical History: Other Disease/Condition
Sas Label: Pancreatitis				outegories.	
Valu	es	Ν	%		
0	No	79,811	96.4%		
1	Yes	335	0.4%		
	Missing	2,683	3.2%		
		82,829			

F144 Liver disease

Liver disease (chronic active hepatitis, cirrhosis, or yellow jaundice)

Varia	able # 99			Usage Notes	: none
	Name: LIVRDIS_4 Label: Liver disease			Categories:	Medical History: Other Disease/Condition
Values		Ν	%		
0	No	79,714	96.2%		
1	Yes	441	0.5%		
	Missing	2,674	3.2%		
		82,829			

F144 Overactive thyroid

Overa	active thyroid				
Varia	ble # 100			Usage Notes	: none
Sas N	lame: OVRTHY_4				
Sas L	abel: Overactive thyroid			Categories:	Medical History: Thyroid
Value	es	Ν	%		
0	No	78,950	95.3%		
1	Yes	1,022	1.2%		
	Missing	2,857	3.4%		
		82,829			

Form 144 - OS Questionnaire Year 4



File Date: 07/19/2007 Structure: One row per participant

Population: OS participants

F144 Underactive thyroid

/ari	able # 101			Usage Notes	: none
Sas	Name: UNDTHY_4			•	N
Sas Label: Underactive thyroid				Categories:	Medical History: Thyroid
Valu	es	Ν	%		
0	No	72,019	86.9%		
1	Yes	8,262	10.0%		
	Missing	2,548	3.1%		
		82,829			

F144 Alzheimer's disease

Alzheimer's disease

Variable # 102		Usage Notes	Usage Notes: none		
	Name: ALZHEIM_4			Categories:	Medical History: Other Disease/Condition
	Sas Label: Alzheimer's disease		0/	eatogeneer	
Valu	es	N	%		
0	No	79,984	96.6%		
1	Yes	249	0.3%		
	Missing	2,596	3.1%		
		82,829			

F144 Multiple sclerosis

Multiple sclerosis

Variable	# 103			Usage Notes	: none
Sas Name: MS_4		Catagoriaa	Madiaal History, Other Disease (Canditian		
Sas Lab	el: Multiple sclerosis			Categories:	Medical History: Other Disease/Condition
Values		Ν	%		
0 N	10	79,929	96.5%		
1 Y	′es	224	0.3%		
. N	lissing	2,676	3.2%		
		82,829			

F144 Parkinson's disease

Park	inson's disease				
Vari	able # 104			Usage Notes	: none
Sas	Name: PARKINS_4				
Sas	Label: Parkinson's disease			Categories:	Medical History: Other Disease/Condition
Valu	es	Ν	%		
0	No	79,793	96.3%		
1	Yes	360	0.4%		
	Missing	2,676	3.2%		
		82,829			

Form 144 - OS Questionnaire Year 4

 Data File: f144_av4_os_pub
 File Date: 07/19/2007
 Structure: One row per participant
 Population: OS participants

F144 ALS/Lou Gehrig's disease

Amyotropic Lateral Sclerosis (ALS, motor neuron disease, or Lou Gehrig's disease)

Varia	able # 105			Usage Notes: none		
Sas	Name: ALS_4					
Sas	Label: ALS/Lou Gehrig's disease			Categories:	Medical History: Other Disease/Condition	
Valu	es	N	%			
0	No	79,719	96.2%			
1	Yes	140	0.2%			
	Missing	2,970	3.6%			
		82,829				

F144 Current marital status

What is your current marital status? (Mark the one that best describes you.)

Varia	able # 106			Usage Notes	: none
Sas	Name: MARITAL_4				
Sas	Label: Current marital status			Categories:	Demographic
Valu	es	Ν	%		
1	Never married	3,709	4.5%		
2	Divorced or separated	11,840	14.3%		
3	Widowed	17,116	20.7%		
4	Presently married	47,664	57.5%		
5	Living in a marriage-like relationship	2,093	2.5%		
	Missing	407	0.5%		
		82,829			

Recreational phys activity per week

Computed from Form 144, questions 4, 5.1, 5.3, and 5.5. Total number of episodes per week of recreational physical activity (includes walking, mild, moderate and strenuous physical activity).

Variable #	107				Usage Notes	: none
Sas Name:	TEPIWK_4					
Sas Label:	Recreational ph	ys activity	Categories:	Computed Variables Physical Activity		
Ν	Min	Max	Mean	Std Dev		
82574	0	25	5.31486	4.1125		

Recr. phys activity per week >= 20 Min

Computed from Form 144, questions 4, 4.1, 5.1, 5.2, 5.3, 5.4, 5.5 and 5.6. Episodes per week of recreational physical activity of >=20 minutes duration (includes walking, mild, moderate and strenuous physical activity).

Variable #	108		Usage Notes: none			
Sas Name:	LEPITOT_4					
Sas Label:	Recr. phys activ	Categories:	Computed Variables Physical Activity			
Ν	Min	Max	Mean	Std Dev		
82574	0	25	4.20219	3.93012		

Form 144 - OS Questionnaire Year 4



Data File: f144_av4_os_pubFile Date: 07/19/2007Structure: One row per participantPopulation: OS participants

Mod. to strenuous phys activity per week

Computed from Form 144, questions 4.2, 5.1, and 5.3. Episodes per week of moderate and strenuous recreational physical activity (includes walking fairly fast or very fast, moderate physical activity and strenuous physical activity).

Variable # 109					Usage Notes	none	
Sas Name:	MSEPIWK_4						
Sas Label: Mod. to strenuous phys activity per week				ĸ	Categories:	Categories: Computed Variables Physical Activity	
Ν	Min	Мах	Mean	Std Dev			
82574	0	19	2.87875	3.25218			

Mod-stren activity > 20 min/week

Computed from Form 144, questions 4, 4.1, 4.2, 5.1, 5.2, 5.3 and 5.4. Episodes per week of moderate and strenuous recreational physical activity of >=20 minutes duration (includes walking fairly fast or very fast, moderate physical activity and strenuous physical activity).

Variable # 110			Usage Notes	Usage Notes: none		
Sas Name: XLMSEPI_4						
Sas Label: Mod-stren activity	> 20 min/wee		Categories:	Computed Variables Physical Activity		
N Min	Max M	ean Std Dev				
82574 0	19 2.3	457 3.08905				

Mod-stren activity >20 min/week (categ)

Computed from Form 144, questions 4, 4.1, 4.2, 5.1, 5.2, 5.3, and 5.4. Categorical variable of episodes per week of moderate and strenuous recreational physical activity of >= 20 minutes duration (includes walking fairly fast or very fast, moderate physical activity and strenuous physical activity). Computed from XLMSEPI and TEPIWK.

Sas N	ame: LMSEPI_4			Usage Notes	
Sas Label: Mod-stren activity >20 min/week (categ)				Categories:	Computed Variables Physical Activity
Value	S	Ν	%		
1	No activity	11,805	14.3%		
2	Some activity of limited duration	31,617	38.2%		
3	2 to <4 episodes per week	16,170	19.5%		
4	4 episodes per week	22,982	27.7%		
	Missing	255	0.3%		
		82,829			

Form 144 - OS Questionnaire Year 4



 Data File:
 f144_av4_os_pub
 File Date:
 07/19/2007
 Structure:
 One row per participant
 Pop

Population: OS participants

Strenuous activity episodes per week

Computed from Form 144, question 5.1. Episodes per week of strenuous recreational physical activity.

Varia	able # 112	Usage Notes	: none		
Sas I	Name: SEPIWK_4				
Sas	Label: Strenuous activity	Categories:	Computed Variables Physical Activity		
Valu	es	N	%		
0	0	58,031	70.1%		
1	1	5,546	6.7%		
2	2	6,653	8.0%		
3	3	7,443	9.0%		
4	4	2,228	2.7%		
6	5 or more	2,673	3.2%		
	Missing	255	0.3%		
		82,829			

Minutes of recr. phys activity per week

Computed from Form 144, questions 4, 4.1, 5.1, 5.2, 5.3, 5.4, 5.5, and 5.6. Total minutes per week of recreational physical activity (includes walking, mild, moderate and strenuous physical activity).

Variable #	113				Usage Notes	: none
Sas Name:	TMINWK_4					
Sas Label:	Minutes of recr.	phys acti	vity per week		Categories:	Computed Variables Physical Activity
Ν	Min	Max	Mean	Std Dev		
82574	0	1750	192.40987	181.55451		

Minutes of mod-stren activity per week

Computed from Form 144, questions 4, 4.2, 5.1, and 5.3. Minutes per week of moderate and strenuous recreational physical activity (includes walking fairly fast or very fast, moderate physical activity and strenuous physical activity).

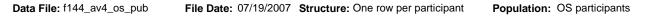
Variable #	114				Usage Notes	: none
Sas Name:	MSMINWK_4					
Sas Label:	Minutes of mod	l-stren act	ivity per week		Categories:	Computed Variables Physical Activity
Ν	Min	Max	Mean	Std Dev		
82574	0	1330	108.13952	144.1342		

Minutes of stren. phys activity per week

Computed from Form 144, questions 5.1 and 5.2. Minutes per week of strenuous recreational physical activity.

Variable #	115			Usage Notes: none		
Sas Name:	SMINWK_4			0		
Sas Label:	Minutes of strer	n. phys act	Categories:	Computed Variables Physical Activity		
N	Min	Max	Mean	Std Dev		
82574	0	420	33.51915	71.42062		

Form 144 - OS Questionnaire Year 4



Total MET-hours per week

Computed from Form 144, questions 4, 4.1, 4.2, 5.1, 5.2, 5.3, 5.4, 5.5, and 5.6. Total MET-hours per week. Expenditure of energy from recreational physical activity (includes walking, mild, moderate and strenuous physical activity in kcal/week/kg).

Variable #	116				Usage Notes	: none	
Sas Name:	TEXPWK_4	ļ					
Sas Label:	Total MET-h	nours per weel	k		Categories:	Computed Variables Physical Activity	
Ν	Min	Мах	Mean	Std Dev			
82574	0	134.16667	13.34098	13.90806			

MET-hours per week from walking

Computed from Form 144, questions 4, 4.1, and 4.2. Expenditure of energy from physical activity from walking in kcal/week/kg (MET-hours per week).

Variable #	117				Usage Notes	Usage Notes: none		
Sas Name:	WALKEXP_	4						
Sas Label:	MET-hours p	per week from	walking		Categories:	Computed Variables Physical Activity		
N	Min	Max	Mean	Std Dev				
82574	0	40.83333	4.49374	5.76517				

Energy expend from avg walking

Computed from Form 144, questions 4, 4.1 and 4.2. Energy expenditure from average walking (2-3 mph) in MET-hours per week. If question 6.2 (speed of walking) was marked as ¿don¿t know¿ or was missing, the speed was assumed to be 2-3 mph.

Variable #	118				Usage Notes	: none
Sas Name:	AVWKEXP_4					
Sas Label:	Energy expend	from avg w	Categories:	Computed Variables Physical Activity		
Ν	Min	Мах	Mean	Std Dev		
82574	0	24.5	2.17448	3.96299		

Energy expend from walking fairly fast

Computed from Form 144, questions 4, 4.1 and 4.2. Energy expenditure form walking fairly fast (3-4 mph) in MET-hours per week.

Variable #	119				Usage Notes: none			
Sas Name:	FFWKEXP_	4						
Sas Label:	Energy expe	end fr walking	fairly fast		Categories:	Computed Variables Physical Activity		
Ν	Min	Мах	Mean	Std Dev				
82574	0	32.66667	1.86415	4.97103				

Energy expend from walking very fast

Computed from Form 144, questions 4, 4.1, and 4.2. Energy expenditure from walking very fast (> 4 mph) in MET-hours per week.

Variable #	120				Usage Notes: none		
Sas Name:	VFWKEXP_	4					
Sas Label:	Energy expe	nd from walking	Categories:	Computed Variables Physical Activity			
Ν	Min	Мах	Mean	Std Dev			
82574	0	40.83333	.1349	1.76302			

Form 144 - OS Questionnaire Year 4



Data File: f144_av4_os_pubFile Date: 07/19/2007Structure: One row per participantPopulation: OS participants

Energy expenditure from hard exercise

Computed from Form 144, questions 5.1 and 5.2. Energy expenditure from strenuous or very hard exercise (for example, aerobics, aerobic dancing, jogging, tennis, swimming laps) in MET-hours per week.

Variable #	121				Usage Notes	: none	
Sas Name:	HARDEXP_4						
Sas Label:	Energy expend	liture from h	hard exercise		Categories:	Categories: Computed Variables Physical Activity	
Ν	Min	Max	Mean	Std Dev			
82574	0	49	3.91057	8.33241			

Energy expenditure from mod. exercise

Computed from Form 144, questions 5.3 and 5.4. Energy expenditure from moderate exercise (for example, biking outdoors, using an exercise machine, calisthenics, easy swimming, popular or folk dancing) in MET-hours per week.

Variable #	122				Usage Notes	Usage Notes: none		
Sas Name:	MODEXP_4							
Sas Label:	Energy expend	from mode	rate exercise		Categories:	Computed Variables Physical Activity		
N	Min	Max	Mean	Std Dev				
82574	0	31.5	3.37794	5.42626				

Energy expenditure from mild exercise

Computed from Form 144, questions 5.5 and 5.6. Energy expenditure from mild exercise (for example, slow dancing, bowling, golf) in MET-hours per week.

Variable #	123				Usage Notes	none	
Sas Name:	MILDEXP_4						
Sas Label:	Energy expend	liture from n	nild exercise	Categories:	Computed Variables Physical Activity		
N	Min	Max	Mean	Std Dev			
82574	0	21	1.55874	3.3574			

Estrogen use last year

Computed from Form 144 questions 16, 17, 18, 19 and 22.

ST_4 strogen use last year		Categories:	Computed Variables
strogen use last year		Categories:	
		-	Computed Variables Reproductive: Hormones
	N %		
41,56	1 50.2%		
39,55	0 47.7%		
g 1,7 [,]	8 2.1%		
82,82	9		
g	1,71	,	1,718 2.1%

Form 144 - OS Questionnaire Year 4



 Data File:
 f144_av4_os_pub
 File Date:
 07/19/2007
 Structure:
 One row per participant
 Pop

Population: OS participants

Progesterone use last year

Computed from Form 144 questions 16, 17, 22, 22.2 and 23.

Vari	able # 125			Usage Notes	es: none		
Sas	Name: PRG_4			a			
Sas	Label: Progesterone use last year			Categories:	Computed Variables Reproductive: Hormones		
Valu	es	Ν	%				
0	No	61,548	74.3%				
1	Yes	18,021	21.8%				
	Missing	3,260	3.9%				
		82,829					

Hormone use last year (estrog. or progest.)

Computed from variables "Progesterone use last year" and "Estrogen use last year".

Varia	able # 126			Usage Notes: none			
Sas I	Name: HRT_4			- · ·	-		
Sas I	Label: Hormone use last year (estrogen or	proges	terone)	Categories:	Computed Variables Reproductive: Hormones		
Valu	es	Ν	%				
0	No 4	1,315	49.9%				
1	Yes 3	9,848	48.1%				
	Missing	1,666	2.0%				
	8	2,829					