1 **Ellence**[®]

2 epirubicin hydrochloride injection

3

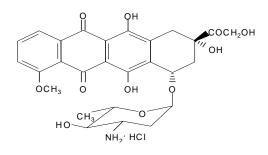
4 **DESCRIPTION**

- 5 ELLENCE Injection (epirubicin hydrochloride injection) is an anthracycline cytotoxic
- 6 agent, intended for intravenous administration. ELLENCE is supplied as a sterile, clear,

WARNING

- 1. Severe local tissue necrosis will occur if there is extravasation during administration (See PRECAUTIONS). Epirubicin must not be given by the intramuscular or subcutaneous route.
- 2. Myocardial toxicity, manifested in its most severe form by potentially fatal congestive heart failure (CHF), may occur either during therapy with epirubicin or months to years after termination of therapy. The probability of developing clinically evident CHF is estimated as approximately 0.9% at a cumulative dose of 550 mg/m², 1.6% at 700 mg/m², and 3.3% at 900 mg/m². In the adjuvant treatment of breast cancer, the maximum cumulative dose used in clinical trials was 720 mg/m². The risk of developing CHF increases rapidly with increasing total cumulative doses of epirubicin in excess of 900 mg/m²; this cumulative dose should only be exceeded with extreme caution. Active or dormant cardiovascular disease, prior or concomitant radiotherapy to the mediastinal/pericardial area, previous therapy with other anthracyclines or anthracenediones, or concomitant use of other cardiotoxic drugs may increase the risk of cardiac toxicity. Cardiac toxicity with ELLENCE may occur at lower cumulative doses whether or not cardiac risk factors are present.
- 3. Secondary acute myelogenous leukemia (AML) has been reported in patients with breast cancer treated with anthracyclines, including epirubicin. The occurrence of refractory secondary leukemia is more common when such drugs are given in combination with DNA-damaging antineoplastic agents, when patients have been heavily pretreated with cytotoxic drugs, or when doses of anthracyclines have been escalated. The cumulative risk of developing treatment-related AML or myelodysplastic syndrome (MDS), in 7110 patients with breast cancer who received adjuvant treatment with epirubicin-containing regimens, was estimated as 0.27% at 3 years, 0.46% at 5 years, and 0.55% at 8 years.
- 4. Dosage should be reduced in patients with impaired hepatic function (see DOSAGE AND ADMINISTRATION).
- 5. Severe myelosuppression may occur.
- 6. Epirubicin should be administered only under the supervision of a physician who is experienced in the use of cancer chemotherapeutic agents.
- 7 red solution and is available in polypropylene vials containing 50 and 200 mg of
- 8 epirubicin hydrochloride as a preservative-free, ready-to-use solution. Each milliliter of
- 9 solution contains 2 mg of epirubicin hydrochloride. Inactive ingredients include sodium
- 10 chloride, USP, and water for injection, USP. The pH of the solution has been adjusted to
- 11 3.0 with hydrochloric acid, NF.
- 12 Epirubicin hydrochloride is the 4-epimer of doxorubicin and is a semi-synthetic

- 13 derivative of daunorubicin. The chemical name is (8S- *cis*)-10-[(3-amino-2,3,6-trideoxy-
- 14 α-L- *arabino*-hexopyranosyl)oxy]-7,8,9,10- tetrahydro6,8,11-trihydroxy-8-
- 15 (hydroxyacetyl)-1-methoxy-5,12-naphthacenedione hydrochloride. The active ingredient
- 16 is a red-orange hygroscopic powder, with the empirical formula $C_{27} H_{29} NO_{11} HCl$ and a
- 17 molecular weight of 579.95. The structural formula is as follows:
- 18
- 19



20 21

21 22

23 CLINICAL PHARMACOLOGY

- 24 Epirubicin is an anthracycline cytotoxic agent. Although it is known that anthracyclines
- 25 can interfere with a number of biochemical and biological functions within eukaryotic
- cells, the precise mechanisms of epirubicin's cytotoxic and/or antiproliferative properties
 have not been completely elucidated.
- 28 Epirubicin forms a complex with DNA by intercalation of its
- 29 planar rings between nucleotide base pairs, with consequent inhibition of nucleic acid
- 30 (DNA and RNA) and protein synthesis.
- Such intercalation triggers DNA cleavage by topoisomerase II, resulting in cytocidal activity. Epirubicin also inhibits DNA helicase activity, preventing the enzymatic separation of double-stranded DNA and interfering with replication and transcription. Epirubicin is also involved in oxidation/reduction reactions by generating cytotoxic free radicals. The antiproliferative and cytotoxic activity of epirubicin is thought to result
- 36 from these or other possible mechanisms.
- Epirubicin is cytotoxic in vitro to a variety of established murine and human cell lines and primary cultures of human tumors. It is also active in vivo against a variety of murine
- 39 tumors and human xenografts in athymic mice, including breast tumors.

40 **Pharmacokinetics**

- Epirubicin pharmacokinetics are linear over the dose range of 60 to 150 mg/m² and plasma clearance is not affected by the duration of infusion or administration schedule. Pharmacokinetic parameters for epirubicin following 6- to 10-minute, single-dose intravenous infusions of epirubicin at doses of 60 to 150 mg/m² in patients with solid tumors are shown in Table 1. The plasma concentration declined in a triphasic manner with mean half-lives for the alpha, beta, and gamma phases of about 3 minutes, 2.5 hours, and 33 hours, respectively.
- 48
- 49
- 50
- 51
- 52

	Solia Tumors R	eceiving Intraven	ious Epirubici	n 60 to 150 mg	/m
Dose 2 (mg/m ²)	$\frac{{\rm C_{max}}^3}{(\mu g/mL)}$	(µg AUC ⁴	t 1/2 5 (hours)	CL ⁶ (L/hour)	Vss ⁷ (L/kg)
<u>(ing/in/)</u> 60	5.7±1.6	1.6 ± 0.2	35.3 ± 9	$\frac{(2,1001)}{65\pm8}$	21 ± 2
75	5.3±1.5	1.7 ± 0.3	32.1±5	83 ± 14	27 ± 11
120	9.0± 3.5	3.4 ± 0.7	33.7±4	65 ± 13	23 ± 7
150	9.3±2.9	4.2 ± 0.8	31.1±6	69 ± 13	21 ± 7

Table 1. Summary of Mean (±SD) Pharmacokinetic Parameters in Patients ¹ with Solid Tumors Receiving Intravenous Entrubicin 60 to 150 mg/m² 53 54

¹ Advanced solid tumor cancers, primarily of the lung ² N=6 patients per dose level ³ Plasma concentration at the end of 6 to 10 minute infusion ⁴ Area under the plasma concentration curve ⁵ Half-life of terminal phase ⁶ Plasma classifier

55 56 57 58 59 60 61

⁶ Plasma clearance

⁷ Steady state volume of distribution

- 62 *Distribution.* Following intravenous administration, epirubicin is rapidly and widely 63 distributed into the tissues. Binding of epirubicin to plasma proteins, predominantly 64 albumin, is about 77% and is not affected by drug concentration. Epirubicin also appears to
- 65 concentrate in red blood cells; whole blood concentrations are approximately twice those
- 66 of plasma.
- 67 *Metabolism.* Epirubicin is extensively and rapidly metabolized by the liver and is also
- 68 metabolized by other organs and cells, including red blood cells. Four main metabolic
- 69 routes have been identified:
- (1) reduction of the C-13 keto-group with the formation of the 13(S)-dihydro derivative,epirubicinol;
- 72 (2) conjugation of both the unchanged drug and epirubicinol with glucuronic acid; (3) loss
- 73 of the amino sugar moiety through a hydrolytic process with the formation of the
- 74 doxorubicin and doxorubicinol aglycones; and (4) loss of the amino sugar moiety through
- 75 a redox process with the formation of the 7-deoxy-doxorubicin aglycone and 7-deoxy-
- 76 doxorubicinol aglycone. Epirubicinol has in vitro cytotoxic activity one-tenth that of
- epirubicin. As plasma levels of epirubicinol are lower than those of the unchanged drug,
- they are unlikely to reach in vivo concentrations sufficient for cytotoxicity. No significant
- 79 activity or toxicity has been reported for the other metabolites.
- 80 *Excretion*. Epirubicin and its major metabolites are eliminated through biliary excretion
- 81 and, to a lesser extent, by urinary excretion. Mass-balance data from 1 patient found about
- 82 60% of the total radioactive dose in feces (34%) and urine (27%). These data are consistent
- 83 with those from 3 patients with extrahepatic obstruction and percutaneous drainage, in
- 84 whom approximately 35% and 20% of the administered dose were recovered as epirubicin
- 85 or its major metabolites in bile and urine, respectively, in the 4 days after treatment.

86 Pharmacokinetics in Special Populations

- *Age.* A population analysis of plasma data from 36 cancer patients (13 males and 23 females, 20 to 73 years) showed that age affects plasma clearance of epirubicin in female patients. The predicted plasma clearance for a female patient of 70 years of age was about
- 90 35% lower than that for a female patient of 25 years of age. An insufficient number of
- 91 males > 50 years of age were included in the study to draw conclusions about age-related
- 92 alterations in clearance in males. Although a lower epirubicin starting dose does not appear
- 93 necessary in elderly female patients, and was not used in clinical trials, particular care
- 94 should be taken in monitoring toxicity when epirubicin is administered to female patients >
- 95 70 years of age. (See PRECAUTIONS.)
- 96 *Gender.* In patients \leq 50 years of age, mean clearance values in adult male and female
- 97 patients were similar. The clearance of epirubicin is decreased in elderly women (see
- 98 Pharmacokinetics in Special Populations Age).
- 99 *Pediatric*. The pharmacokinetics of epirubicin in pediatric patients have not been
- 100 evaluated.
- 101 *Race.* The influence of race on the pharmacokinetics of epirubicin has not been evaluated.
- 102 *Hepatic Impairment*. Epirubicin is eliminated by both hepatic metabolism and biliary
- 103 excretion and clearance is reduced in patients with hepatic dysfunction. In a study of the
- 104 effect of hepatic dysfunction, patients with solid tumors were classified into 3 groups.
- 105 Patients in Group 1 (n=22) had serum AST (SGOT) levels above the upper limit of normal
- 106 (median: 93 IU/L) and normal serum bilirubin levels (median: 0.5 mg/dL) and were given
- 107 epirubicin doses of 12.5 to 90 mg/m². Patients in Group 2 had alterations in both serum

- 108 AST (median: 175 IU/L) and bilirubin levels (median: 2.7 mg/dL) and were treated with an
- epirubicin dose of 25 mg/m² (n=8). Their pharmacokinetics were compared to those of 110
- 110 patients with normal serum AST and bilirubin values, who received epirubicin doses of 125.5 ± 120 ms (m^2). The median planes of animaliain median set of animaliain set of a set of the set
- 111 12.5 to 120 mg/m^2 . The median plasma clearance of epirubicin was decreased compared to patients with normal hepatic function by about 30% in patients in Group 1 and by 50% in
- patients with normal negatic function by about 50% in patients in Group 1 and by 50% in patients in Group 2. Patients with more severe hepatic impairment have not been evaluated.
- 114 (See WARNINGS and DOSAGE AND ADMINISTRATION.)
- 115 *Renal Impairment.* No significant alterations in the pharmacokinetics of epirubicin or its
- 116 major metabolite, epirubicinol, have been observed in patients with serum creatinine < 5
- 117 mg/dL. A 50% reduction in plasma clearance was reported in four patients with serum
- 118 creatinine \geq 5 mg/dL (see WARNINGS and DOSAGE AND ADMINISTRATION). Patients on
- 119 dialysis have not been studied.

120 Drug-Drug Interactions

- 121 *Taxanes.* Coadministration of paclitaxel or docetaxel did not affect the pharmacokinetics
- 122 of epirubicin when given immediately following the taxane.
- 123 *Cimetidine*. Coadministration of cimetidine (400 mg twice daily for 7 days starting 5 days
- before chemotherapy) increased the mean AUC of epirubicin (100 mg/m²) by 50% and decreased its plasma clearance by 30% (see PRECAUTIONS).
- 126 Drugs metabolized by cytochrome P-450 enzymes. No systematic in vitro or in vivo
- evaluation has been performed to examine the potential for inhibition or induction by
- epirubicin of oxidative cytochrome P-450 isoenzymes.

129 CLINICAL STUDIES

- 130 Two randomized, open-label, multicenter studies evaluated the use of ELLENCE 131 Injection 100 to 120 mg/m² in combination with cyclophosphamide and fluorouracil for the 132 adjuvant treatment of patients with axillary-node positive breast cancer and no evidence of 133 distant metastatic disease (Stage II or III). Study MA-5 evaluated 120 mg/m² of epirubicin 134 per course in combination with cyclophosphamide and fluorouracil (CEF-120 regimen). 135 This study randomized premenopausal and perimenopausal women with one or more positive lymph nodes to an epirubicin-containing CEF-120 regimen or to a CMF regimen. 136 137 Study GFEA-05 evaluated the use of 100 mg/m^2 of epirubicin per course in combination 138 with fluorouracil and cyclophosphamide (FEC-100). This study randomized pre- and 139 postmenopausal women to the FEC-100 regimen or to a lower-dose FEC-50 regimen. In 140 the GFEA-05 study, eligible patients were either required to have ≥ 4 nodes involved with 141 tumor or, if only 1 to 3 nodes were positive, to have negative estrogen- and progesterone-142 receptors and a histologic tumor grade of 2 or 3. A total of 1281 women participated in 143 these studies. Patients with T4 tumors were not eligible for either study. Table 2 shows the 144 treatment regimens that the patients received. The primary endpoint of the trials was 145 relapse-free survival, ie, time to occurrence of a local, regional, or distant recurrence, or 146 disease-related death. Patients with contralateral breast cancer, second primary malignancy 147 or death from causes other than breast cancer were censored at the time of the last visit
- 148 prior to these events.

150 Table 2. Treatment Regimens Used in Phase 3 Studies of Patients with Early Breast Cancer

	Treatment Groups	Agent	Regimen
MA-5 ¹ N=716	CEF-120 (total, 6 cycles) ² N=356 CMF (total, 6 cycles) N=360	Cyclophosphamide ELLENCE Fluorouracil Cyclophosphamide Methotrexate Fluorouracil	75 mg/m ² PO, d 1-14, q 28 days 60 mg/m ² IV, d 1 & 8, q 28 days 500 mg/m ² IV, d 1 & 8, q 28 days 100 mg/m ² PO, d 1-14, q 28 days 40 mg/m ² IV, d 1 & 8, q 28 days 600 mg/m ² IV, d 1 & 8, q 28 days
GFEA-05 ³ N=565	FEC-100 (total, 6 cycles) N=276 FEC-50 (total, 6 cycles) N=289 Tamoxifen 30 mg daily x 3 years, postmenopausal women, any receptor status	Fluorouracil ELLENCE Cyclophosphamide Fluorouracil ELLENCE Cyclophosphamide	500 mg/m ² IV, d 1, q 21 days 100 mg/m ² IV, d 1, q 21 days 500 mg/m ² IV, d 1, q 21 days 500 mg/m ² IV, d 1, q 21 days 50 mg/m ² IV, d 1, q 21 days 500 mg/m ² IV, d 1, 21 days

¹⁵¹ ¹ In women who underwent lumpectomy, breast irradiation was to be administered after completion of study chemotherapy.

² Patients also received prophylactic antibiotic therapy with trimethoprim-sulfamethoxazole or

154 fluoroquinolone for the duration of their chemotherapy.

³ All women were to receive breast irradiation after the completion of chemotherapy.

156

In the MA-5 trial, the median age of the study population was 45 years. Approximately 60% of patients had 1 to 3 involved nodes and approximately 40% had \geq 4 nodes involved with tumor. In the GFEA-05 study, the median age was 51 years and approximately half of the patients were postmenopausal. About 17% of the study population had 1 to 3 positive nodes and 80% of patients had \geq 4 involved lymph nodes. Demographic and tumor characteristics were well-balanced between treatment arms in each study.

163 The efficacy endpoints of relapse-free survival (RFS) and overall survival (OS) were 164 analyzed using Kaplan-Meier methods in the intent-to-treat (ITT) patient populations in 165 each study. Results for endpoints were initially analyzed after up to 5 years of follow-up 166 and these results are presented in the text below and in Table 3. Results after up to 10 167 years of follow-up are presented in Table 3. In Study MA-5, epirubicin-containing 168 combination therapy (CEF-120) showed significantly longer RFS than CMF (5-year estimates were 62% versus 53%, stratified logrank for the overall RFS p=0.013). The 169 170 estimated reduction in the risk of relapse was 24% at 5 years. The OS was also greater for 171 the epirubicin-containing CEF-120 regimen than for the CMF regimen (5-year estimate 172 77% versus 70%; stratified logrank for overall survival p=0.043; non-stratified logrank 173 p=0.13). The estimated reduction in the risk of death was 29% at 5 years.

174 In Study GFEA-05, patients treated with the higher-dose epirubicin regimen (FEC-100) 175 had a significantly longer 5-year RFS (estimated 65% versus 52%, logrank for the overall

RFS p=0.007) and OS (estimated 76% versus 65%, logrank for the overall survival p=0.007) than patients given the lower dose regimen (FEC-50). The estimated reduction in risk of relapse was 32% at 5 years. The estimated reduction in the risk of death was 31% at 5 years. Results of follow-up up to 10 years (median follow-up = 8.8 years and 8.3 years, respectively for Study MA-5 and Study GFEA05), are presented in Table 3.

- Although the trials were not powered for subgroup analyses, in the MA-5 study improvements in favor of CEF-120 vs. CMF were observed,, in RFS and OS both in patients with 1-3 node positive and in those with \geq 4 node positive tumor involvement. In the GFEA-05 study improvements in RFS and OS were observed in both pre- and postmenopausal women treated with FEC-100 compared to FEC-50.
- 187 188

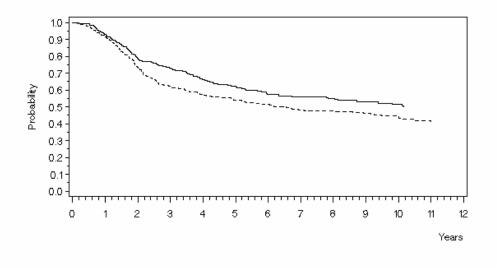
Table 3. Efficacy Results	from Phase 3 S	tudies of Patien	ts with Early Br	reast Cancer*
	MA-5 Study		GFEA-	05 Study
	CEF-120	CMF	FEC-100	FEC-50
	N=356	N=360	N=276	N=289
RFS at 5 yrs (%)	62	53	65	52
Hazard ratio [±]	0.	76	0	.68
2-sided 95% CI	(0.60,	0.96)	(0.52	, 0.89)
Log-rank Test	(p = 0)	0.013)	(p =	0.007)
stratified**	_			
OS at 5 yrs (%)	77	70	76	65
Hazard ratio [‡]	0.	71	0.69	
2-sided 95% CI	(0.52, 0.98)		(0.51, 0.92)	
Log-rank Test	(p = 0.043)			0.007)
stratified**	(unstratified $p = 0.13$)			
RFS at 10 yrs (%)	51	44	49	43
Hazard ratio [†]	0.	78	0.78	
2-sided 95% CI	(0.63, 0.96)		(0.62, 0.99)	
Log-rank Test	(p = 0.017)		(p = 0.040)	
stratified**	(unstratified	1 p = 0.023)	(unstratifie	ed p = 0.09)
OS at 10 yrs (%)	61	57	56	50
Hazard ratio [†]	0.82		0.75	
2-sided 95% CI	(0.65, 1.04)		(0.58, 0.96)	
Log-rank Test	(p = 0.100)		(p = 0.023)	
stratified**	(unstratified $p = 0.18$)		(unstratified $p = 0.039$)	

*Based on Kaplan-Meier estimates

**Patients in MA-5 were stratified by nodal status (1-3, 4-10, and >10 positive nodes), type of initial surgery (lumpectomy versus mastectomy), and by hormone receptor status (ER or PR positive (\geq 10 fmol), both negative (<10 fmol), or unknown status). Patients in GFEA-05 were stratified by nodal status (1-3, 4-10, and >10 positive nodes). [†]Hazard ratio: CMF:CEF-120 in MA-5, FEC-50:FEC-100 in GFEA-05

- 191 The Kaplan-Meier curves for RFS and OS from Study MA-5 are shown in Figures 1 and 2 and 192 those for Study GFEA-05 are shown in Figures 3 and 4.
- 194 Figure 1. Relapse-Free Survival in Study MA-5

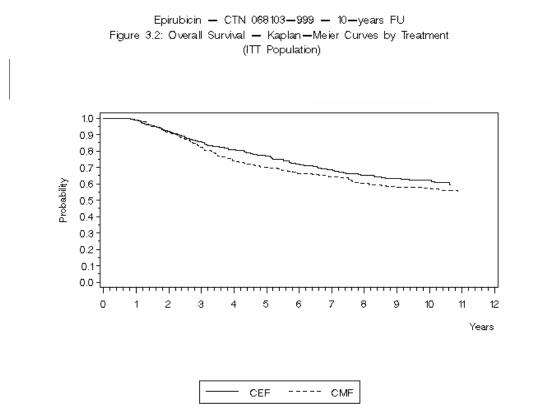
Epirubicin — CTN 068103—999 — 10—years FU Figure 2.2: Relapse—Free Survival — Kaplan—Meier Curves by Treatment (ITT Population)



----- CEF ----- CMF

Figure 2. Overall Survival in Study MA-5 214

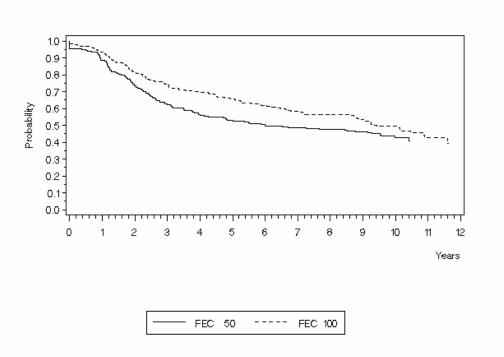
215



216 217

Figure 3. Relapse-Free Survival in Study GFEA-05 218

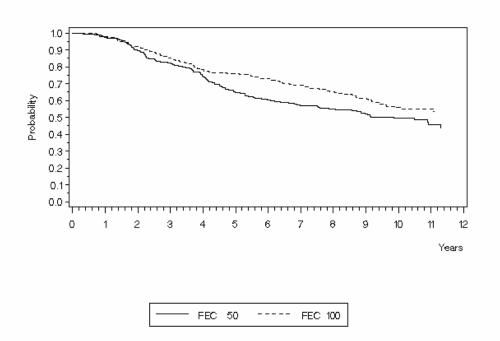
219

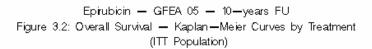


Epirubicin — GFEA 05 — 10—years FU Figure 2.2: Relapse—Free Survival — Kaplan—Meier Curves by Treatment (ITT Population)

Figure 4. Overall Survival in Study GFEA-005

223





224 225

See Table 3 for statistics on 5 and 10 year analyses.

226

:

227 INDICATIONS AND USAGE

ELLENCE Injection is indicated as a component of adjuvant therapy in patients with evidence of axillary node tumor involvement following resection of primary breast cancer.

230 CONTRAINDICATIONS

Patients should not be treated with ELLENCE Injection if they have any of the following conditions: baseline neutrophil count < 1500 cells/mm³; severe myocardial insufficiency, recent myocardial infarction, severe arrhythmias; previous treatment with anthracyclines up to the maximum cumulative dose; hypersensitivity to epirubicin, other anthracyclines, or anthracenediones; or severe hepatic dysfunction (see WARNINGS and DOSAGE AND ADMINISTRATION).

237 WARNINGS

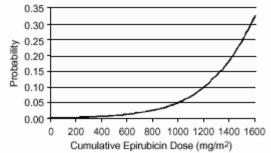
238 ELLENCE Injection should be administered only under the supervision of qualified 239 physicians experienced in the use of cytotoxic therapy. Before beginning treatment with 240 epirubicin, patients should recover from acute toxicities (such as stomatitis, neutropenia, 241 thrombocytopenia, and generalized infections) of prior cytotoxic treatment. Also, initial treatment with ELLENCE should be preceded by a careful baseline assessment of blood 242 243 counts; serum levels of total bilirubin, AST, and creatinine; and cardiac function as 244 measured by left ventricular ejection function (LVEF). Patients should be carefully 245 monitored during treatment for possible clinical complications due to myelosuppression.

Supportive care may be necessary for the treatment of severe neutropenia and severe
infectious complications. Monitoring for potential cardiotoxicity is also important,
especially with greater cumulative exposure to epirubicin.

249 Hematologic Toxicity. A dose-dependent, reversible leukopenia and/or neutropenia is the 250 predominant manifestation of hematologic toxicity associated with epirubicin and 251 represents the most common acute doselimiting toxicity of this drug. In most cases, the 252 white blood cell (WBC) nadir is reached 10 to 14 days from drug administration. 253 Leukopenia/neutropenia is usually transient, with WBC and neutrophil counts generally 254 returning to normal values by Day 21 after drug administration. As with other cytotoxic 255 agents, ELLENCE at the recommended dose in combination with cyclophosphamide and 256 fluorouracil can produce severe leukopenia and neutropenia. Severe thrombocytopenia and 257 anemia may also occur. Clinical consequences of severe myelosuppression include fever, 258 infection, septicemia, septic shock, hemorrhage, tissue hypoxia, symptomatic anemia, or 259 death. If myelosuppressive complications occur, appropriate supportive measures (e.g., 260 intravenous antibiotics, colony stimulating factors, transfusions) may be required. 261 Myelosuppression requires careful monitoring. Total and differential WBC, red blood cell 262 (RBC), and platelet counts should be assessed before and during each cycle of therapy with 263 ELLENCE.

264 Cardiac Function. Cardiotoxicity is a known risk of anthracycline treatment. 265 Anthracycline-induced cardiac toxicity may be manifested by early (or acute) or late 266 (delayed) events. Early cardiac toxicity of epirubicin consists mainly of sinus tachycardia 267 and/or ECG abnormalities such as non-specific ST-T wave changes, but tachyarrhythmias, 268 including premature ventricular contractions and ventricular tachycardia, bradycardia, as 269 well as atrioventricular and bundle-branch block have also been reported. These effects do 270 not usually predict subsequent development of delayed cardiotoxicity, are rarely of clinical 271 importance, and are generally not considered an indication for the suspension of epirubicin 272 treatment. Delayed cardiac toxicity results from a characteristic cardiomyopathy that is manifested by reduced LVEF and/or signs and symptoms of congestive heart failure (CHF) 273 274 such as tachycardia, dyspnea, pulmonary edema, dependent edema, hepatomegaly, ascites, 275 pleural effusion, gallop rhythm. Lifethreatening CHF is the most severe form of 276 anthracycline-induced cardiomyopathy. This toxicity appears to be dependent on the 277 cumulative dose of ELLENCE and represents the cumulative dose-limiting toxicity of the drug. If it occurs, delayed cardiotoxicity usually develops late in the course of therapy with 278 279 ELLENCE or within 2 to 3 months after completion of treatment, but later events (several 280 months to years after treatment termination) have been reported.

In a retrospective survey, including 9144 patients, mostly with solid tumors in advanced stages, the probability of developing CHF increased with increasing cumulative doses of ELLENCE (Figure 5). The estimated risk of epirubicin-treated patients developing clinically evident CHF was 0.9% at a cumulative dose of 550 mg/m², 1.6% at 700 mg/m², and 3.3% at 900 mg/m². The risk of developing CHF in the absence of other cardiac risk factors increased steeply after an epirubicin cumulative dose of 900 mg/m². Figure 5. Risk of CHF in 9144 Patients Treated with Epirubicin



287 288

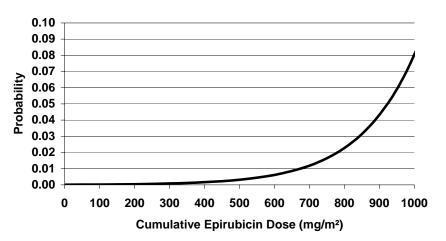
In another retrospective survey of 469 epirubicin-treated patients with metastatic or early 289 breast cancer, the reported risk of CHF was comparable to that observed in the larger study 290 of over 9000 patients.

Given the risk of cardiomyopathy, a cumulative dose of 900 mg/m² ELLENCE should be 291 292 exceeded only with extreme caution. Risk factors (active or dormant cardiovascular 293 disease, prior or concomitant radiotherapy to the mediastinal/pericardial area, previous 294 therapy with other anthracyclines or anthracenediones, concomitant use of other drugs with 295 the ability to suppress cardiac contractility) may increase the risk of cardiac toxicity. 296 Although not formally tested, it is probable that the toxicity of epirubicin and other 297 anthracyclines or anthracenediones is additive. Cardiac toxicity with ELLENCE may occur 298 at lower cumulative doses whether or not cardiac risk factors are present.

299 Although endomyocardial biopsy is recognized as the most sensitive diagnostic tool to 300 detect anthracyclineinduced cardiomyopathy, this invasive examination is not practically 301 performed on a routine basis. Electrocardiogram (ECG) changes such as dysrhythmias, a 302 reduction of the ORS voltage, or a prolongation beyond normal limits of the systolic time 303 interval may be indicative of anthracycline-induced cardiomyopathy, but ECG is not a 304 sensitive or specific method for following anthracycline-related cardiotoxicity. The risk of 305 serious cardiac impairment may be decreased through regular monitoring of LVEF during 306 the course of treatment with prompt discontinuation of ELLENCE at the first sign of 307 impaired function. The preferred method for repeated assessment of cardiac function is 308 evaluation of LVEF measured by multi-gated radionuclide angiography (MUGA) or 309 echocardiography (ECHO). A baseline cardiac evaluation with an ECG and a MUGA scan 310 or an ECHO is recommended, especially in patients with risk factors for increased cardiac 311 toxicity. Repeated MUGA or ECHO determinations of LVEF should be performed. 312 particularly with higher, cumulative anthracycline doses. The technique used for 313 assessment should be consistent through follow-up. In patients with risk factors, 314 particularly prior anthracycline or anthracenedione use, the monitoring of cardiac function 315 must be particularly strict and the risk-benefit of continuing treatment with ELLENCE in 316 patients with impaired cardiac function must be carefully evaluated. 317 Secondary Leukemia. The occurrence of secondary acute myelogenous leukemia, with or 318 without a preleukemic phase, has been reported in patients treated with anthracyclines. 319 Secondary leukemia is more common when such drugs are given in combination with 320 DNA-damaging antineoplastic agents, when patients have been heavily pretreated with 321 cytotoxic drugs, or when doses of the anthracyclines have been escalated. These leukemias can have a short 1- to 3- year latency period. An analysis of 7110 patients who received 322 323 adjuvant treatment with epirubicin in controlled clinical trials as a component of poly-324 chemotherapy regimens for early breast cancer, showed a cumulative risk of secondary

- 325 acute myelogenous leukemia or myelodysplastic syndrome (AML/MDS) of about 0.27%
- (approximate 95% CI, 0.14-0.40) at 3 years, 0.46% (approximate 95% CI, 0.28-0.65) at 5 326
- vears and 0.55% (approximate 95% CI, 0.33-0.78) at 8 years. The risk of developing 327
- AML/MDS increased with increasing epirubicin cumulative doses as shown in Figure 6. 328
- 329
- 330

Figure 6. Risk of AML/MDS in 7110 Patients Treated with Epirubicin



331 332

333 334

335

336

337

338

2	The cumulative probability of developing AML/MDS was found to be particularly
3	increased in patients who received more than the maximum recommended cumulative dose
4	of epirubicin (720 mg/m ²) or cyclophosphamide (6,300 mg/m ²), as shown in Table 4.
5	

Table 4. Cumulative probability of AML/MDS in relation to cumulative doses of
epirubicin and cyclophosphamide

Years	Cumulative Probability of Developing AML/MDS					
from	% (95% CI)					
Treatment	Cyclophosphamid	Cyclophosphamide Cumulative Dose Cyclophosphamide Cumulative Dose				
Start	≤6,300	mg/m^2	$>6,300 \text{ mg/m}^2$			
	Epirubicin	Epirubicin	Epirubicin	Epirubicin		
	Cumulative Dose	Cumulative Dose	Cumulative Dose	Cumulative Dose		
	\leq 720 mg/m ²	$>720 \text{ mg/m}^2$	\leq 720 mg/m ²	$>720 \text{ mg/m}^2$		
	N=4760	N=111	N=890	N=261		
3	0.12 (0.01-0.22)	0.00 (0.00-0.00)	0.12 (0.00-0.37)	4.37 (1.69-7.05)		
5	0.25 (0.08-0.42)	2.38 (0.00-6.99)	0.31 (0.00-0.75)	4.97 (2.06-7.87)		
8	0.37 (0.13-0.61)	2.38 (0.00-6.99)	0.31 (0.00-0.75)	4.97 (2.06-7.87)		

339

340

341 ELLENCE is mutagenic, clastogenic, and carcinogenic in animals (see next section,

342 Carcinogenesis, Mutagenesis and Impairment of Fertility).

343 Carcinogenesis, Mutagenesis & Impairment of Fertility. Treatment-related acute 344 myelogenous leukemia has been reported in women treated with epirubicin-based adjuvant 345 chemotherapy regimens (see above section, WARNINGS, Secondary Leukemia). 346 Conventional long-term animal studies to evaluate the carcinogenic potential of epirubicin

347 have not been conducted, but intravenous administration of a single 3.6 mg/kg epirubicin 348 dose to female rats (about 0.2 times the maximum recommended human dose on a body 349 surface area basis) approximately doubled the incidence of mammary tumors (primarily 350 fibroadenomas) observed at 1 year. Administration of 0.5 mg/kg epirubicin intravenously 351 to rats (about 0.025 times the maximum recommended human dose on a body surface area 352 basis) every 3 weeks for ten doses increased the incidence of subcutaneous fibromas in 353 males over an 18-month observation period. In addition, subcutaneous administration of 354 0.75 or 1.0 mg/kg/day (about 0.015 times the maximum recommended human dose on a 355 body surface area basis) to newborn rats for 4 days on both the first and tenth day after 356 birth for a total of eight doses increased the incidence of animals with tumors compared to 357 controls during a 24-month observation period.

Epirubicin was mutagenic in vitro to bacteria (Ames test) either in the presence or absence of metabolic activation and to mammalian cells (HGPRT assay in V79 Chinese hamster lung fibroblasts) in the absence but not in the presence of metabolic activation. Epirubicin was clastogenic in vitro (chromosome aberrations in human lymphocytes) both in the presence and absence of metabolic activation and was also clastogenic in vivo (chromosome aberration in mouse bone marrow).

364 In fertility studies in rats, males were given epirubicin daily for 9 weeks and mated with 365 females that were given epirubicin daily for 2 weeks prior to mating and through Day 7 of 366 gestation. When 0.3 mg/kg/day (about 0.015 times the maximum recommended human 367 single dose on a body surface area basis) was administered to both sexes, no pregnancies 368 resulted. No effects on mating behavior or fertility were observed at 0.1 mg/kg/day, but 369 male rats had atrophy of the testes and epididymis, and reduced spermatogenesis. The 0.1 370 mg/kg/day dose also caused embryolethality. An increased incidence of fetal growth 371 retardation was observed in these studies at 0.03 mg/kg/day (about 0.0015 times the 372 maximum recommended human single dose on a body surface area basis). Multiple daily 373 doses of epirubicin to rabbits and dogs also caused atrophy of male reproductive organs. 374 Single 20.5 and 12 mg/kg doses of intravenous epirubicin caused testicular atrophy in mice 375 and rats, respectively (both approximately 0.5 times the maximum recommended human 376 dose on a body surface area basis). A single dose of 16.7 mg/kg epirubicin caused uterine 377 atrophy in rats.

Although experimental data are not available, ELLENCE could induce chromosomal
damage in human spermatozoa due to its genotoxic potential. Men undergoing treatment
with ELLENCE should use effective contraceptive methods. ELLENCE may cause
irreversible amenorrhea (premature menopause) in premenopausal women.

Liver Function. The major route of elimination of epirubicin is the hepatobiliary system (see CLINICAL PHARMACOLOGY, Pharmacokinetics in Special Populations). Serum total bilirubin and AST levels should be evaluated before and during treatment with ELLENCE. Patients with elevated bilirubin or AST may experience slower clearance of drug with an increase in overall toxicity. Lower doses are recommended in these patients (see DOSAGE AND ADMINISTRATION). Patients with severe hepatic impairment have not been evaluated; therefore, epirubicin should not be used in this patient population.

Renal Function. Serum creatinine should be assessed before and during therapy. Dosage
 adjustment is necessary in patients with serum creatinine >5 mg/dL (see DOSAGE AND
 ADMINISTRATION). Patients undergoing dialysis have not been studied.

392 *Tumor-Lysis Syndrome*. As with other cytotoxic agents, ELLENCE may induce

393 hyperuricemia as a consequence of the extensive purine catabolism that accompanies drug-394 induced rapid lysis of highly chemosensitive neoplastic cells (tumor lysis syndrome). 395 Other metabolic abnormalities may also occur. While not generally a problem in patients 396 with breast cancer, physicians should consider the potential for tumor-lysis syndrome in 397 potentially susceptible patients and should consider monitoring serum uric acid, potassium, 398 calcium, phosphate, and creatinine immediately after initial chemotherapy administration. 399 Hydration, urine alkalinization, and prophylaxis with allopurinol to prevent hyperuricemia 400 may minimize potential complications of tumor-lysis syndrome. 401 **Pregnancy - Category D.** ELLENCE may cause fetal harm when administered to a 402 pregnant woman. Administration of 0.8 mg/kg/day intravenously of epirubicin to rats 403 (about 0.04 times the maximum recommended single human dose on a body surface area 404 basis) during Days 5 to 15 of gestation was embryotoxic (increased resorptions and post-405 implantation loss) and caused fetal growth retardation (decreased body weight), but was 406 not teratogenic up to this dose. Administration of 2 mg/kg/day intravenously of epirubicin 407 to rats (about 0.1 times the maximum recommended single human dose on a body surface

408 area basis) on Days 9 and 10 of gestation was embryotoxic (increased late resorptions,

- 409 post-implantation losses, and dead fetuses; and decreased live fetuses), retarded fetal
- 410 growth (decreased body weight), and caused decreased placental weight. This dose was
- 411 also teratogenic, causing numerous external (anal atresia, misshapen tail, abnormal genital 412 tubercle), visceral (primarily gastrointestinal, urinary, and cardiovascular systems), and
- 412 tubercle), visceral (primarily gastrointestinal, urinary, and cardiovascular systems), and 413 skeletal (deformed long bones and girdles, rib abnormalities, irregular spinal ossification)
- 414 malformations. Administration of intravenous epirubicin to rabbits at doses up to 0.2
- 415 mg/kg/day (about 0.02 times the maximum recommended single human dose on a body
- 416 surface area basis) during Days 6 to 18 of gestation was not embryotoxic or teratogenic,
- 417 but a maternally toxic dose of 0.32 mg/kg/day increased abortions and delayed
- 418 ossification. Administration of a maternally toxic intravenous dose of 1 mg/kg/day
- 419 epirubicin to rabbits (about 0.1 times the maximum recommended single human dose on a
 420 body surface area basis) on Days 10 to 12 of gestation induced abortion, but no other signs
- 421 of embryofetal toxicity or teratogenicity were observed. When doses up to 0.5 mg/kg/day
- 422 epirubicin were administered to rat dams from Day 17 of gestation to Day 21 after delivery
- 423 (about 0.025 times the maximum recommended single human dose on a body surface area
- 424 basis), no permanent changes were observed in the development, functional activity,
- 425 behavior, or reproductive performance of the offspring.
- 426 There are no adequate and well-controlled studies in pregnant women. Two pregnancies 427 have been reported in women taking epirubicin. A 34-year-old woman, 28 weeks pregnant 428 at her diagnosis of breast cancer, was treated with cyclophosphamide and epirubicin every 429 3 weeks for 3 cycles. She received the last dose at 34 weeks of pregnancy and delivered a 430 healthy baby at 35 weeks. A second 34-year-old woman with breast cancer metastatic to 431 the liver was randomized to FEC-50 but was removed from study because of pregnancy. 432 She experienced a spontaneous abortion. If epirubicin is used during pregnancy, or if the 433 patient becomes pregnant while taking this drug, the patient should be apprised of the 434 potential hazard to the fetus. Women of childbearing potential should be advised to avoid 435 becoming pregnant.

436 **PRECAUTIONS**

- 437 General
- 438 ELLENCE Injection is administered by intravenous infusion. Venous sclerosis may result

- 439 from an injection into a small vessel or from repeated injections into the same vein. 440 Extravasation of epirubicin during the infusion may cause local pain, severe tissue lesions 441 (vesication, severe cellulitis) and necrosis. It is recommended that ELLENCE be slowly 442 administered into the tubing of a freely running intravenous infusion. Patients receiving 443 initial therapy at the recommended starting doses of 100-120 mg/m^2 should generally have 444 epirubicin infused over 15-20 minutes. For patients who require lower epirubicin starting 445 doses due to organ dysfunction or who require modification of epirubicin doses during 446 therapy, the epirubicin infusion time may be proportionally decreased, but should not be 447 less than 3 minutes. (see DOSAGE AND ADMINISTRATION, Preparation of Infusion Solution). If possible, veins over joints or in extremities with compromised venous or 448 449 lymphatic drainage should be avoided. A burning or stinging sensation may be indicative 450 of perivenous infiltration, and the infusion should be immediately terminated and restarted 451 in another vein. Perivenous infiltration may occur without causing pain.
- 452 Facial flushing, as well as local erythematous streaking along the vein, may be indicative 453 of excessively rapid administration. It may precede local phlebitis or thrombophlebitis.
- Patients administered the 120-mg/m² regimen of ELLENCE as a component of
 combination chemotherapy should also receive prophylactic antibiotic therapy with
 trimethoprim-sulfamethoxazole (e.g., Septra[®], Bactrim[®]) or a fluoroquinolone (see
 CLINICAL STUDIES, Early Breast Cancer, and DOSAGE AND ADMINISTRATION).
- 458 Epirubicin is emetigenic. Antiemetics may reduce nausea and vomiting; prophylactic use 459 of antiemetics should be considered before administration of ELLENCE, particularly when 460 given in conjunction with other emetigenic drugs.
- 461 As with other anthracyclines, administration of ELLENCE after previous radiation 462 therapy may induce an inflammatory recall reaction at the site of the irradiation.
- 463 As with other cytotoxic agents, thrombophlebitis and thromboembolic phenomena,
- 464 including pulmonary embolism (in some cases fatal) have been coincidentally reported

465 with the use of epirubicin.

466 Information for Patients

467 Patients should be informed of the expected adverse effects of epirubicin, including 468 gastrointestinal symptoms (nausea, vomiting, diarrhea, and stomatitis) and potential 469 neutropenic complications. Patients should consult their physician if vomiting, 470 dehydration, fever, evidence of infection, symptoms of CHF, or injection-site pain occurs 471 following therapy with ELLENCE. Patients should be informed that they will almost 472 certainly develop alopecia. Patients should be advised that their urine may appear red for 1 473 to 2 days after administration of ELLENCE and that they should not be alarmed. Patients 474 should understand that there is a risk of irreversible myocardial damage associated with 475 treatment with ELLENCE, as well as a risk of treatment-related leukemia. Because 476 epirubicin may induce chromosomal damage in sperm, men undergoing treatment with 477 ELLENCE should use effective contraceptive methods. Women treated with ELLENCE 478 may develop irreversible amenorrhea, or premature menopause.

479 Laboratory Testing

- 480 See WARNINGS. Blood counts, including absolute neutrophil counts, and liver function
- 481 should be assessed before and during each cycle of therapy with epirubicin. Repeated
- 482 evaluations of LVEF should be performed during therapy.
- 483 **Drug Interactions**
- 484 ELLENCE when used in combination with other cytotoxic drugs may show on-treatment

March 2, 2005 Final Version 6

- 485 additive toxicity, especially hematologic and gastrointestinal effects.
- 486 Concomitant use of ELLENCE with other cardioactive compounds that could cause heart
- 487 failure (e.g., calcium channel blockers), requires close monitoring of cardiac function
- 488 throughout treatment.

489 There are few data regarding the coadministration of radiation therapy and epirubicin. In 490 adjuvant trials of epirubicin-containing CEF-120 or FEC-100 chemotherapies, breast 491 irradiation was delayed until after chemotherapy was completed. This practice resulted in 492 no apparent increase in local breast cancer recurrence relative to published accounts in the 493 literature. A small number of patients received epirubicin-based chemotherapy 494 concomitantly with radiation therapy but had chemotherapy interrupted in order to avoid 495 potential overlapping toxicities. It is likely that use of epirubicin with radiotherapy may 496 sensitize tissues to the cytotoxic actions of irradiation. Administration of ELLENCE after 497 previous radiation therapy may induce an inflammatory recall reaction at the site of the 498 irradiation.

- 499 Epirubicin is extensively metabolized by the liver. Changes in hepatic function induced
- 500 by concomitant therapies may affect epirubicin metabolism, pharmacokinetics, therapeutic 501 efficacy, and/or toxicity.
- 502 Cimetidine increased the AUC of epirubicin by 50%. Cimetidine treatment should be
- 503 stopped during treatment with ELLENCE (see CLINICAL PHARMACOLOGY).

504 **Drug-Laboratory Test Interactions**

- 505 There are no known interactions between ELLENCE and laboratory tests.
- 506 Carcinogenesis, Mutagenesis & Impairment of Fertility
- 507 See WARNINGS.

508 **Pregnancy**

509 Pregnancy Category D - see WARNINGS.

510 Nursing Mothers

- 511 Epirubicin was excreted into the milk of rats treated with 0.50 mg/kg/day of epirubicin
- 512 during peri- and postnatal periods. It is not known whether epirubicin is excreted in human 513 milk. Because many drugs, including other anthracyclines, are excreted in human milk and
- because of the potential for serious adverse reactions in nursing infants from epirubicin,
- 514 because of the potential for senous adverse reactions in nursing infan 515 mothers should discontinue nursing prior to taking this drug.
- 516 Geriatric Use
- 517 Although a lower starting dose of ELLENCE was not used in trials in elderly female 518 patients, particular care should be taken in monitoring toxicity when ELLENCE is 519 administered to female patients \geq 70 years of age. (See CLINICAL PHARMACOLOGY,
- 520 Pharmacokinetics in Special Populations.)

521 Pediatric Use

522 The safety and effectiveness of epirubicin in pediatric patients have not been established 523 in adequate and wellcontrolled clinical trials. Pediatric patients may be at greater risk for 524 anthracycline-induced acute manifestations of cardiotoxicity and for chronic CHF.

525 ADVERSE REACTIONS

526 **On-Study Events**

- 527 Integrated safety data are available from two studies (Studies MA-5 and GFEA-05, see 528 CLINICAL STUDIES) evaluating epirubicin-containing combination regimens in patients
- 529 with early breast cancer. Of the 1260 patients treated in these studies, 620 patients received
- 530 the higher-dose epirubicin regimen (FEC-100/CEF-120), 280 patients received the

- 531 lowerdose epirubicin regimen (FEC-50), and 360 patients received CMF. Serotonin-
- specific antiemetic therapy and colonystimulating factors were not used in these trials.Clinically relevant acute adverse events are summarized in Table 5.

534

 Table 5. Clinically Relevant Acute Adverse Events in Patients with Early Breast Cancer

 536 537

Event	% of Patients						
	FEC-100/CEF-120 (N=620)		FEC-50 (N=280)		CMF (N=360)		
	Grades 1-4	Grades 3/4	Grades 1-4	Grades 3/4	Grades 1-4	Grades 3/4	
Hematologic							
Leukopenia	80.3	58.6	49.6	1.5	98.1	60.3	
Neutropenia	80.3	67.2	53.9	10.5	95.8	78.1	
Anemia	72.2	5.8	12.9	0	70.9	0.9	
Thrombocytopenia	48.8	5.4	4.6	0	51.4	3.6	
Endocrine	71.8	0	69.3	0	67.7	0	
Amenorrhea	38.9	4.0	5.4	0	69.1	6.4	
Hot flashes							
Body as a Whole							
Lethargy	45.8	1.9	1.1	0	72.7	0.3	
Fever	5.2	0	1.4	0	4.5	0	
Gastrointestinal							
Nausea/vomiting	92.4	25.0	83.2	22.1	85.0	6.4	
Mucositis	58.5	8.9	9.3	0	52.9	1.9	
Diarrhea	24.8	0.8	7.1	0	50.7	2.8	
Anorexia	2.9	0	1.8	0	5.8	0.3	
T 6 /							
Infection	21.5	1.0	15.0	0	25.0	0.0	
Infection	21.5	1.6	15.0	0	25.9	0.6	
Febrile neutropenia	NA	6.1	0	0	NA	1.1	
Ocular							
Conjunctivitis/keratitis	14.8	0	1.1	0	38.4	0	
Skin							
Alopecia	95.5	56.6	69.6	19.3	84.4	6.7	
Local toxicity	19.5	0.3	2.5	0.4	8.1	0	
Rash/itch	8.9	0.3	1.4	0	14.2	0	
Skin changes	4.7	0	0.7	0	7.2	0	

- 540 FEC & CEF = cyclophosphamide + epirubicin + fluorouracil; CMF = cyclophosphamide
- 541 + methotrexate + fluorouracil NA = not available
- 542 Grade 1 or 2 changes in transaminase levels were observed but were more frequently 543 seen with CMF than with CEF.

544 **Delayed Events**

- 545 Table 6 describes the incidence of delayed adverse events in patients participating in the
- 546 MA-5 and GFEA-05 trials.

	% of Patients			
Event	FEC-100/CEF-120 (N=620)	FEC- 50	CMF (N=360)	
Cardiac events				
Asymptomatic drops in LVEF	2.1*	1.4	0.8*	
CHF	1.5	0.4	0.3	
Leukemia				
AML	0.8	0	0.3	

⁵⁴⁸ *In study MA-5 cardiac function was not monitored after 5 years.

549

550 Two cases of acute lymphoid leukemia (ALL) were also observed in patients receiving

epirubicin. However, an association between anthracyclines such as epirubicin and ALL
 has not been clearly established.

553 **Overview of Acute and Delayed Toxicities**

554 *Hematologic* - See WARNINGS.

555 *Gastrointestinal.* A dose-dependent mucositis (mainly oral stomatitis, less often 556 esophagitis) may occur in patients treated with epirubicin. Clinical manifestations of 557 mucositis may include a pain or burning sensation, erythema, erosions, ulcerations, 558 bleeding, or infections. Mucositis generally appears early after drug administration and, if 559 severe, may progress over a few days to mucosal ulcerations; most patients recover from 560 this adverse event by the third week of therapy. Hyperpigmentation of the oral mucosa 561 may also occur.

562 Nausea, vomiting, and occasionally diarrhea and abdominal pain can also occur. Severe 563 vomiting and diarrhea may produce dehydration. Antiemetics may reduce nausea and 564 vomiting; prophylactic use of antiemetics should be considered before therapy (see 565 PRECAUTIONS).

566 Cutaneous and Hypersensitivity Reactions. Alopecia occurs frequently, but is usually

reversible, with hair regrowth occurring within 2 to 3 months from the termination of therapy. Flushes, skin and nail hyperpigmentation, photosensitivity, and hypersensitivity

- 569 to irradiated skin (radiation-recall reaction) have been observed. Urticaria and
- 570 anaphylaxis have been reported in patients treated with epirubicin; signs and symptoms
- 571 of these reactions may vary from skin rash and pruritus to fever, chills, and shock.
- 572 *Cardiovascular* See WARNINGS.
- 573 Secondary Leukemia See WARNINGS.
- 574 *Injection-Site Reactions* See PRECAUTIONS.

575 **OVERDOSAGE**

A 36-year-old man with non-Hodgkin's lymphoma received a daily 95 mg/m² dose of 576 ELLENCE Injection for 5 consecutive days. Five days later, he developed bone marrow 577 578 aplasia, grade 4 mucositis, and gastrointestinal bleeding. No signs of acute cardiac 579 toxicity were observed. He was treated with antibiotics, colony-stimulating factors, and 580 antifungal agents, and recovered completely. A 63-year-old woman with breast cancer and liver metastasis received a single 320 mg/m^2 dose of ELLENCE. She was 581 582 hospitalized with hyperthermia and developed multiple organ failure (respiratory and 583 renal), with lactic acidosis, increased lactate dehydrogenase, and anuria. Death occurred 584 within 24 hours after administration of ELLENCE. Additional instances of administration 585 of doses higher than recommended have been reported at doses ranging from 150 to 250 586 mg/m^2 . The observed adverse events in these patients were qualitatively similar to known 587 toxicities of epirubicin. Most of the patients recovered with appropriate supportive care.

588 If an overdose occurs, supportive treatment (including antibiotic therapy, blood and 589 platelet transfusions, colonystimulating factors, and intensive care as needed) should be 590 provided until the recovery of toxicities. Delayed CHF has been observed months after 591 anthracycline administration. Patients must be observed carefully over time for signs of 592 CHF and provided with appropriate supportive therapy.

593 **DOSAGE AND ADMINISTRATION**

594 ELLENCE Injection is administered to patients by intravenous infusion. ELLENCE is 595 given in repeated 3- to 4-week cycles. The total dose of ELLENCE may be given on Day 596 1 of each cycle or divided equally and given on Days 1 and 8 of each cycle. The 597 recommended dosages of ELLENCE are as follows:

598 Starting Doses

- 599 The recommended starting dose of ELLENCE is 100 to 120 mg/m^2 . The following
- 600 regimens were used in the trials supporting use of ELLENCE as a component of adjuvant
- 601 therapy in patients with axillary-node positive breast cancer:

Cyclophosphamide	75 mg/m ² PO D 1-14
ELLENCE	$60 \text{ mg/m}^2 \text{ IV D 1, 8}$
5-Fluorouracil	500 mg/m ² IV D 1, 8
Repeated every 28 days for 6 cycles	
5-Fluorouracil	500 mg/m^2
ELLENCE	100 mg/m^2
Cyclophosphamide	500 mg/m^2
	ELLENCE 5-Fluorouracil Repeated every 28 days for 6 cycles 5-Fluorouracil ELLENCE

All drugs administered intravenously on Day 1 and repeated every 21 days for 6 cycles

- 602
- 603 Patients administered the 120-mg/m² regimen of ELLENCE also received prophylactic
- 604 antibiotic therapy with trimethoprim-sulfamethoxazole (e.g., Septra[®], Bactrim[®]) or a 605 fluoroquinolone.

606 *Bone Marrow Dysfunction*. Consideration should be given to administration of lower

607 starting doses (75-90 mg/m²) for heavily pretreated patients, patients with pre-existing

bone marrow depression, or in the presence of neoplastic bone marrow infiltration (see

609 WARNINGS and PRECAUTIONS).

610 *Hepatic Dysfunction*. Definitive recommendations regarding use of ELLENCE in

- 611 patients with hepatic dysfunction are not available because patients with hepatic
- abnormalities were excluded from participation in adjuvant trials of FEC-100/CEF-120
- 613 therapy. In patients with elevated serum AST or serum total bilirubin concentrations, the
- 614 following dose reductions were recommended in clinical trials, although few patients
- 615 experienced hepatic impairment:
- Bilirubin 1.2 to 3 mg/dL or AST 2 to 4 times upper limit of normal 1/2 of
- 617 recommended starting dose
- Bilirubin > 3 mg/dL or AST > 4 times upper limit of normal 1/4 of recommended starting dose
- 620 Information regarding experience in patients with hepatic dysfunction is provided in 621 CLINICAL PHARMACOLOGY, Pharmacokinetics In Special Populations.
- 622 *Renal Dysfunction.* While no specific dose recommendation can be made based on the 623 limited available data in patients with renal impairment, lower doses should be
- 624 considered in patients with severe renal impairment (serum creatinine > 5 mg/dL).

625 **Dose Modifications**

- 626 Dosage adjustments after the first treatment cycle should be made based on hematologic
- and nonhematologic toxicities. Patients experiencing during treatment cycle nadir platelet
- 628 counts <50,000/mm³, absolute neutrophil counts (ANC) <250/mm³, neutropenic fever, or
- 629 Grades 3/4 nonhematologic toxicity should have the Day 1 dose in subsequent cycles
- reduced to 75% of the Day 1 dose given in the current cycle. Day 1 chemotherapy in
- 631 subsequent courses of treatment should be delayed until platelet counts are $\geq 100,000/\text{mm}^3$,
- 632 ANC \geq 1500/mm³, and nonhematologic toxicities have recovered to \leq Grade 1.
- For patients receiving a divided dose of ELLENCE (Day 1 and Day 8), the Day 8 dose should be 75% of Day 1 if platelet counts are 75,000-100,000/mm³ and ANC is 1000 to 1499/mm³. If Day 8 platelet counts are <75,000/mm³, ANC <1000/mm³, or Grade 3/4
- nonhematologic toxicity has occurred, the Day 8 dose should be omitted.

637 **Preparation & Administration Precautions**

- Parenteral drug products should be inspected visually for particulate matter and
 discoloration prior to administration, whenever solution and container permit. Procedures
 normally used for proper handling and disposal of anticancer drugs should be considered
- 641 for use with ELLENCE. Several guidelines on this subject have
- 642 been published.¹⁻⁸
- 643 *Protective measures.* The following protective measures should be taken when handling 644 ELLENCE:
- Personnel should be trained in appropriate techniques for reconstitution and handling.
- Pregnant staff should be excluded from working with this drug.
- Personnel handling ELLENCE should wear protective clothing: goggles, gowns and disposable gloves and masks.
- A designated area should be defined for syringe preparation (preferably under a laminar flow system), with the work surface protected by disposable, plastic-backed, absorbent paper.
- All items used for reconstitution, administration or cleaning (including gloves) should
- be placed in high-risk, waste-disposal bags for high temperature incineration.
- 654 Spillage or leakage should be treated with dilute sodium hypochlorite (1% available
- 655 chlorine) solution, preferably by soaking, and then water. All contaminated and cleaning
- materials should be placed in high-risk, waste-disposal bags for incineration. Accidental

- 657 contact with the skin or eves should be treated immediately by copious lavage with water.
- 658 or soap and water, or sodium bicarbonate solution. However, do not abrade the skin by
- 659 using a scrub brush. Medical attention should be sought. Always wash hands after 660 removing gloves.
- *Incompatibilities.* Prolonged contact with any solution of an alkaline pH should be avoided 661
- 662 as it will result in hydrolysis of the drug. ELLENCE should not be mixed with heparin or
- 663 fluorouracil due to chemical incompatibility that may lead to precipitation.
- 664 ELLENCE can be used in combination with other antitumor agents, but it is not
- 665 recommended that it be mixed with other drugs in the same syringe.

666 **Preparation of Infusion Solution**

667 ELLENCE is provided as a preservative-free, ready-to-use solution.

668 ELLENCE should be administered into the tubing of a freely flowing intravenous 669 infusion (0.9% sodium chloride or 5% glucose solution). Patients receiving initial therapy 670 at the recommended starting doses of 100-120 mg/m^2 should generally have epirubicin infused over 15-20 minutes. For patients who require lower epirubicin starting doses due to 671 672 organ dysfunction or who require modification of epirubicin doses during therapy, the 673 epirubicin infusion time may be proportionally decreased, but should not be less than 3 674 minutes. This technique is intended to minimize the risk of thrombosis or perivenous 675 extravasation, which could lead to severe cellulitis, vesication, or tissue necrosis. A direct 676 push injection is not recommended due to the risk of extravasation, which may occur even 677 in the presence of adequate blood return upon needle aspiration. Venous sclerosis may 678 result from injection into small vessels or repeated injections into the same vein (see 679 PRECAUTIONS). ELLENCE should be used within 24 hours of first penetration of the

680 rubber stopper. Discard any unused solution.

HOW SUPPLIED 681

- 682 ELLENCE Injection is available in polypropylene single-use vials containing 2 mg
- epirubicin hydrochloride per mL as a sterile, preservative-free, ready-to-use solution in the 683 684 following strengths:
- 50 mg/25 mL single-use vial NDC 0009-5091-01 685
- 686 200 mg/100 mL single-use vial NDC 0009-5093-01
- 687 Store refrigerated between 2°C and 8°C (36°F and 46°F). Do not freeze. Protect from light.
- 688 Discard unused portion.

689 **Rx** only

- 690 US Patent No. 5,977,082
- 691 Manufactured for: Pharmacia & Upjohn Company, A subsidiary of Pharmacia Corporation,

TBDTBD

- 692 Kalamazoo, MI 49001 USA
- 693 By: Pharmacia (Perth) Pty Limited, Bentley WA 6102 Australia
- 694 February 2005
- 695

696 REFERENCES

- 697 1. ONS Clinical Practice Committee. Cancer Chemotherapy Guidelines and 698 Recommendations for Practice. Pittsburgh, PA: Oncology Nursing Society; 1999: 699 32-41.
- 2. Recommendations for the Safe Handling of Parenteral Antineoplastic Drugs. 700 701
 - Washington, DC: Division of Safety, Clinical Center Pharmacy Department and

702		Cancer Nursing Services, National Institutes of Health; 1992 US Dept of Health
703		1992 US Dept of Health and Human Services. Public Health Service Publication
704		NIH 92-2621.
705	3.	AMA Council on Scientific Affairs. Guidelines for Handling Parenteral
706		Antineoplastics. JAMA 1985; 253(11):1590-1592.
707	4.	National Study Commision on Cytotoxic Exposure – Recommendations for
708		Handling of Cytotoxi Agents. 1987. Available from Louis P. Jeffrey, ScD.,
709		Chairman, National Study Commission on Cytotoxic Exposure, Massachusetts
710		College of Pharmacy and Allied Health Sciences, 179 Longwood Avenue,
711		Boston, MA 02115.
712	5.	Clinical Oncology Society of Australia, Guidelines and Recommendations for
713		Safe Handling of Antineoplastic Agents. Med J Australia 1983; 1:426-428.
714	6.	Jones RB, Frank R, Mass T. Safe Handling of Chemotherapeutic Agents: A
715		Report from the Mount Sinai Medical Center. CA-A Cancer J for Clin 1983;
716		33:258-263.
717	7.	American Society of Hospital Pharmacists. ASHP Technical Assistance Bulletin
718		on Handling Cytotoxic and Hazardous Drugs. AM J Hosp Pharm 1990; 47:1033-
719		1049.
720	8.	Controlling Occupational Exposure to Hazardous Drugs (OSHA Work-Practice
721		Guidelines). Am J Health-Syst Pharm1996; 53:1669-1685.