REQUEST FOR TEXTILE AND APPAREL SAFEGUARD ACTIONS ON IMPORTS FROM CHINA

WOOL TROUSERS (CATEGORY 447) IMPORTED FROM THE PEOPLE'S REPUBLIC OF CHINA

filed November 10, 2004

Authority for Action: Section 204 of the Agriculture Act of 1956, as amended, and § 11.242 of the Report of the Working Party on the Accession of China to the World Trade Organization.

Subject of Petition: Imports of wool trousers from China, classified as category 447 by the U.S. Textile and Apparel Category System.

TABLE OF CONTENTS

	I CHINA1
A.	INTRODUCTION3
В.	SUMMARY OF THE CASE
C.	PETITIONERS5
D.	PRODUCT DESCRIPTION6
E.	IMPORT DATA6
	1. Table Showing Total US Imports11
	2. Table Showing Imports from China into the US
	3. Potential Misclassification of Trouser Imports from China12
F.	PRODUCTION DATA16
G.	-
H.	THE THREAT OF INCREASED IMPORTS FROM CHINA18
	1. Growth in China's Productive Capacity for Textiles and Apparel18
	2. China Dominates the Market in Textile Product Categories Previously Removed From
	Quotas
	3. China Engages in Significant Price Cutting in Categories Removed From Quota
	23
	4. Academicians, Analysts and International Institutions Agree that China Will
	Dominate World and US Trade in Apparel24
	5. Major Suppliers, Retailers and Sourcing Agents Indicate China Will Dominate World
	And US Trade in Apparel
	6. In Markets Similar to the US, China Quickly Dominated Categories Removed From
	Quota
	7. China Engages in a Variety Of Unfair Trade Practices, Including Currency
	Manipulation
I.	ADDITIONAL INFORMATION
	1. Economic Condition of the U.S. Textile and Apparel Industries
т	2. Threat to Outward Processing Trade
J.	ACTION AUTHORIZED UNDER THE AGREEMENT
K.	REQUESTED ACTION
	EAGIDIA 18

A. INTRODUCTION

This Petition is filed requesting action under the authority of § 204 of the Agriculture Act of 1956, as amended, and § 11.242 of the Report of the Working Party on the Accession of China to the World Trade Organization with respect to imports of wool trousers (classified in the U.S. Textile and Apparel Category System as category 447, the "subject products") of Chinese origin. The Committee for the Implementation of Textile Agreements (CITA) is hereby requested to take all appropriate steps in order to avoid market disruption in 2005 with respect to imports from China of such products. Petitioners submit that such market disruption can only be avoided by the timely imposition of limitations on imports of the subject products from China according to the provisions of Section 11.242 of the Report of the Working Party and the guidelines issued by the Committee for the Implementation of Textile Agreements (68 F.R. 27788, May 21, 2003).

Upon the lifting of quotas on January 1, 2005, the U.S. market will experience an increase in imports of the subject products from all sources. These increasing imports threaten the U.S. with market disruption, and imports of the subject products from China will play a role in that increase and in the threat of market disruption. Imports of the subject products have increased and will increase in 2005.

This petition establishes:

- That imports will increase in 2005 as a result of the lifting of quotas;
- That imports from China will play a role in that increase;
- That the increase in imports will contribute to a decline in U.S. production of the subject products and a decline in U.S. market share;
- That the U.S. market for the subject products will be disrupted in January and throughout 2005 by increasing imports of the subject products; and
- That imports of the subject products from China play a role in the threatened market disruption to the U.S. market.

By demonstrating the threat of market disruption and the role of Chinese imports in that disruption, Petitioners have established sufficient grounds for action to be taken under section 11.242 of the Report of the Working Party. The imminent threat of substantial increases in imports of the subject products from China and of market disruption will impede the orderly development of trade in the subject products.

This Petition is filed on behalf of organizations¹ which represent U.S. manufacturers and workers involved in the production of apparel and components of apparel (including fabric). Some of these organizations' members produce products like or directly competitive with the subject products. The production of the subject products occurs in the United States and under outward processing arrangements.

B. SUMMARY OF THE CASE

This petition proves that total imports of the subject products into the United States will rise upon the expiration of quotas on January 1, 2005. Imports from the People's Republic of China

¹ A description of each organization and its membership is included in section C of this report and in Exhibit 1.

will play a role in the rise of overall imports in the subject product categories. As a result of these rising imports, U.S. production of the subject products will decrease. Consequently, the percentage of U.S. market share held by domestic producers will also decline and there will be disruption to the U.S. market.

It is evident that imports of the subject products into the United States will increase because 1) imports of the subject products are currently increasing; 2) the removal of import quotas on January 1 will provide greater opportunity for imports to increase; 3) in all other textile or apparel categories where quotas have been removed, imports have increased; 4) the price of imports typically falls after import quotas are removed, making them more attractive in the U.S. market; and 5) the world's textile and apparel producing countries continue to build capacity.

Imports of the subject products into the United States have risen by 56.18 percent since 1999 and will continue to increase when import limitations are removed on January 1, 2005. Increasing imports of the subject products threaten to disrupt the U.S. market and impede the orderly development of trade in the subject products. U.S. production of the subject products increased from 1998 through 2002, but year-to-date production figures for 2003 show a 25 percent decline over year-to-date figures for 2002.²

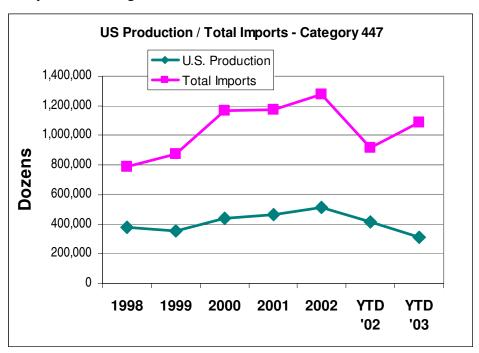


Chart 1 - US Production and Total Imports - Category 447

The petition provides evidence that China is well positioned to play a role in the increase of imports from the world into the United States in the subject product categories. China is already a major producer and exporter of the products in question. China filled or had high rates of fill for its import quota for the subject products in every year since 1999, except for 2001.

4

² While U.S. production increased over this period, it increased at a lower rate than imports increased.

The petition demonstrates that China is increasing its textile and apparel production capacity at unprecedented rates. Chinese government statistics reveal that China has invested \$22.2 billion in its textile and apparel operations over the past three years.

China's ability to penetrate and capture world markets is substantially aided by the existence of numerous unfair trading practices. For example, China's ability to undercut the prices of its competitors, including U.S. producers, is a direct result of its resort to unfair trade practices, such as the manipulation of its currency, direct state subsidization, export tax rebates and the proliferation of non-performing loans - many of which are in the textile and apparel sectors. All of these practices have enabled China to undermine free market conditions and give it substantial capability to disrupt world markets, including the United States.

China's ability to disrupt the U.S. market is clearly evident from recent quota removal experience. In virtually every apparel category where quotas were removed in 2002, China has increased its imports to the U.S. substantially, while cutting prices dramatically. In addition, in overseas markets similar to the United States where China has not faced quota restraints, it has moved quickly to dominate those markets.

Further reinforcing the threat of disruption is the fact that the financial condition of the U.S. industry producing the subject products has worsened, with recent declines in virtually every measure of financial health, including recent declines in sales, volume, production, and employment.

Petitioners also believe that Imports from China of the subject product have already begun to surge - even in advance of the lifting of quotas. There is strong evidence that some imports of wool trousers from China are being classified as category 847 products (silk and vegetable fiber trousers), when in all likelihood some portion of those imports should be classified as category 447 products.

Virtually every independent study or report that has considered the quota removal issue has come to the same conclusion - China textile and apparel exports to the U.S. will accelerate dramatically after quotas are lifted.

Historical trends, current levels of import, price considerations, recent history in other textile and apparel categories where quotas were lifted, examples from other markets where quotas were lifted, productive capacity, retail business operations and voluminous studies by experts and market participants demonstrate conclusively that imports of the subject products from China will surge after quotas are lifted.

Implementation of appropriate limitations in January 2005 as provided for in paragraph 11.242 of the Working Party Report is the only avenue by which CITA can avoid market disruption and the disruption of the orderly development of trade due to imminent increases in imports from China and the world.

C. PETITIONERS

Petitioners are trade associations and unions which are representative of either domestic producers of products that are like or directly competitive with the subject products or of domestic producers of a component used in the production of products that are like or directly competitive with the subject products.

This Petition is filed on behalf of the following organizations³ which represent U.S. manufacturers of the subject products or U.S. workers who produce the subject products:

SEAMS The American Manufacturing Trade Action

Coalition (AMTAC)

The National Council of Textile Organizations (NCTO)

UNITE HERE!

The National Textile Association (NTA)

D. PRODUCT DESCRIPTION

This Petition is brought with respect to U.S. imports from China of products which are classified within category 447 of the U.S. Textile and Apparel Category System.

The subheadings of the Harmonized Tariff Schedule of the United States applicable to Category 447 are set out in Exhibit 2.

Imports classified in category 447 were covered by the WTO Agreement on Textiles and Clothing as of the date the WTO Agreement entered into force and are under quota restraints until January 1, 2005. The U.S. quota on imports of the subject product from China is about 75,000 dozen in the category 447. Data from OTEXA⁴ indicates that China has filled 68.5% of this category's quota as of November 9th.

Imports of the subject product compete directly with products produced in the U.S. market that are classified as category 447.

E. IMPORT DATA

As required by the guidelines issued by CITA, this section provides import data concerning the subject products from all sources and from China.

With respect to total imports, the data shows significant increases in the subject products with total imports rising by 56% from 1999 to 2003. Imports from China of the subject products have been restrained by a quota, yet managed to rise substantially from 2001 to 2003. China has had high fill rates under its quota for the subject products in every year since 1999, except for 2001. The quota applicable to the subject products from China is about 76,000 dozen in 2003.

³ A description of each organization and its membership is included in Exhibit 1.

⁴ Office of Textile and Apparel, International Trade Administration, U.S. Department of Commerce.

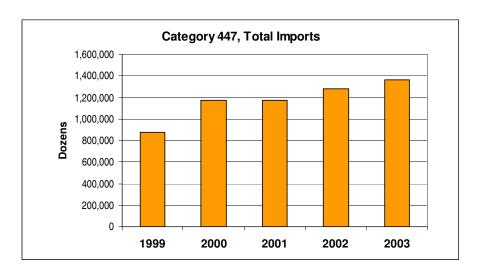
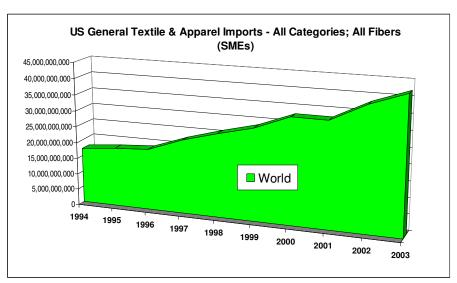


Chart 2 - Total US Imports 447

Imports of the subject products from China increased by 146 percent from 2001 to 2003, despite the presence of import quotas. Imports of the subject products from China slowed during the second quarter 2004, probably due to several factors: 1) Imports of the subject product from China remain subject to quota⁵; 2) CITA has announced it may not allow entry into the United States of any product shipped before January 1, 2005, unless such product is covered by a quota visa; 3) CITA has announced it will not allow any over-shipment of quota in 2004; and 4) CITA has precluded any carry-forward provisions for 2005. These actions have encouraged China not to increase its exports of the subject products to the United States until January 1, 2005.

Imports of the subject product, in general, are likely to rise significantly once quotas are removed.

Such an increase is consistent with the fact that imports of textiles and apparel into the United States have increased for the last 10 years. History strongly implies that imports of the subject product will surge once quotas are removed.



Imports surged in most product categories when quotas were removed in 2002. In the 44 textile and apparel categories removed from quota control, imports from the world rose by an average 19 percent during the twelve months following the removal of quotas. Large increases occurred in each kind of textile product, with yarn imports increasing by 12 percent, fabric imports

⁵ The discrepancy between imports from China as recorded by the U.S. Customs Services for 2003 (123,000 dozen) and that counted by Commerce against China's import quota (75,205) leaves a difference of almost 48,000 dozen that must be appropriately dealt with in 2004.

increasing by 22 percent, made-up articles increasing by 16 percent and apparel products increasing by 12 percent.

Imports of apparel continued to grow according to data compiled by the Department of Commerce. Imports of apparel from the world surged following the removal of quota restraints on 25 apparel categories on January 1, 2002. Imports in these categories increased by 60 percent (675 million square meters) in two and one-half years.

Table 1 - Overal	l Import C	irowth F	First 12	Months	Following	Quota F	Removal

Increases in Imports during the 12 Months following Quota Removal					
	Increase in square meters (2002-2001)	Percentage			
All textiles	1,244,685,214	17%			
- Yarn	155,284,502	12%			
- Fabric	641,673,905	22%			
- Made-ups	447,726,808	16%			
Apparel	129,203,805	12%			

Increases in imports in de-controlled categories continued into 2002, 2003 and 2004. As of year-ending August 2004, the following increases in world wide imports had occurred:

Table 2 - Overall Import Growth Following Quota Removal

Increases in Imports Since Quotas were Removed						
	Increase in square meters (YE 2004-2001)	Percentage				
All textiles	3,817,716,392	54%				
- Yarn	243,056,375	19%				
- Fabric	1,652,493,106	56%				
- Made-ups	745,506,327	71%				
Apparel	1,922,166,910	67%				

China played the overwhelming role in the increase in apparel imports, with imports increasing by 1 billion square meters while apparel imports from other countries declined by 369 million square meters. By June 2004, China's share of these apparel imports rose to 72 percent from 10 percent in 2001 while the share held by the rest of world fell from 90 percent to 28 percent.

Imports of textile and apparel from China in all de-controlled categories increased by 185 percent during the first 12 months following quota removal, with imports of yarn increasing by 1,425 percent, fabric by 310 percent, made-ups by 155 percent. Overall, imports from China of textile products increased by 165% during 2002. Imports of apparel products increased by 279 percent during the same time period.

Increases in Imports from China during the 12 months Following Quota Removal					
	Increase in square meters (2002-2001)	Percentage			
All textiles	793,477,911	165%			
- Yarn	13,068,613	1,425%			
- Fabric	69,623,244	310%			
- Made-ups	710,786,054	155%			
Apparel	. 292,105,642	279%			

Table 3 - Imports from China - First 12 Months Following Quota Removal

Again, China continued to dramatically increase its exports into 2002, 2003 and 2004, with several categories (including apparel) registering increases of over 1,000 percent. As of year-ending August 2004, the following increases in imports from China had occurred:

Increases from China since Quotas were Removed				
	Increase in square meters (YE 8/2004-2001)	Percentage		
All textiles	3,817,716,392	581%		
- Yarn	243,056,375	1,062%		
- Fabric	1,652,493,106	1,400%		
- Made-ups	745,506,327	540%		
Apparel	1,922,166,910	1,061%		

As the tables above illustrate, China will undoubtedly play a significant role in the overall increase in imports of the subject products. As discussed more fully in section H below, other factors also demonstrate that imports from China will rise once quotas are removed. These include the combination of China's productive capacity in textile and apparel, its substantial investment in its textile and apparel sectors, its use of unfair trade practices, its performance in other apparel categories and in other, similar, apparel markets, and a virtually unanimous chorus of opinions by experts in the textile and apparel field.

As a result, there can be no serious question as to whether China will increase its exports of the subject products as well as other textile products to the United States once import quotas are lifted. The general surge of textile and apparel imports from China has already begun. OTEXA's report on textile and apparel imports for the January-August 2004 time period already reads like a competition between China and the rest of the world - with China taking almost every category.

China is --

- the number one shipper of textiles and apparel to the United States
- the number one shipper of textiles to the United States
- the number one shipper of apparel to the United States
- the number one shipper of other miscellaneous textile and apparel products to the United States.

A comparison of growth between imports from the entire world and imports from China is also compelling:

Increase in Imports: Jan-Aug 2004

<u>Article</u>	From World	From China
Textiles and apparel	10.8%	47.4%
Apparel	1.3%	26.7%
Textiles	18.7%	55.5%
Made-ups and home furnishings	27.6%	58.9%

When the OTEXA report lists the countries accounting for 80 percent of the growth in imports to the United States, China is the only country listed for all textiles and apparel (81 percent of total growth), for apparel (244 percent of the growth), and for other miscellaneous imports (93. percent of the growth) and is one of three countries listed for textiles (but claims 72 percent of the growth).

Given the high value added of the subject products and high corresponding fill rates for quotas imposed on these products, it is even more likely that imports from the world will increase once quotas are removed. For example, in another high value added category that often competes with the subject products, category 847 silk and vegetable fiber trousers, the United States experienced enormous increases in total imports. As discussed below (section E-3), imports in category 847 have increased over 400 percent during the past two and half years due to the lifting of quotas.

China exports of wool trousers to the world have increased by over 40 percent since 1999.

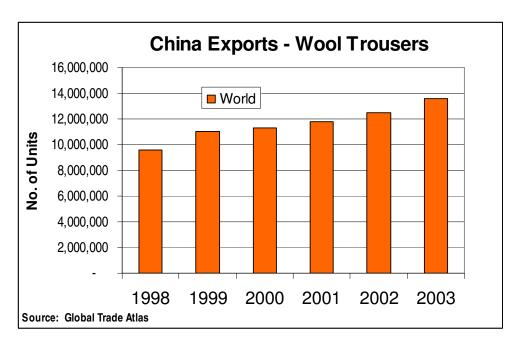


Chart 3 - China Wool Trouser Exports to the World

The lifting of quotas on January 1, 2005, threatens the outward processing component of the U.S. market for the subject products with market disruption and threatens to disrupt the orderly development of this portion of the U.S. market.⁶

1. Table Showing Total US Imports

Table 5 - Total US Imports 447

		Category 447			
Total Imports		Quantity (dozens)	Value (U.S. Dollars)		
5 Full Years	1999	874,000	\$233,884,000		
	2000	1,170,000	\$294,094,000		
	2001	1,171,000	\$293,096,000		
	2002	1,277,000	\$297,042,000		
	2003	1,365,000	\$310,878,000		
YTD	YTD '03	774,000	\$177,590,000		
January - July	YTD '04	676,000	\$170,807,000		
Quarterly Data	1Q '03	333,000	\$77,208,000		
	2Q '03	303,000	\$67,770,000		
	1Q '04	291,000	\$71,693,000		
	2Q '04	254,000	\$66,346,000		

_

⁶ See discussion concerning outward processing, *infra*, section I-2.

2. Table Showing Imports from China into the US

Table 6 - Imports from China - 447

		Category 447		
Imports From China		Quantity (Dozen)	Value (U.S. Dollars)	
5 Full Years	1999	70,000	11,818,000	
	2000	76,000	12,584,000	
	2001	50,000	9,093,000	
	2002	75,000	11,475,000	
	2003	123,000	13,984,000	
YTD	YTD '03	67,000	10,135,000	
January-July	YTD '04	38,000	5,874,000	
Quarterly Data	1Q '03	29,000	3,896,000	
	2Q '03	26,000	4,116,000	
	1Q '04	21,000	3,049,000	
	2Q '04	11,000	1,906,000	

Table 7 - China Quota and Quota Fill Rates 447

		Category 447			
China Quota Performance		Quantity (Dozen)	Quota Limits (dozen)	Percent quota filled	
5 Full Years	1999	73,666	73,666	100.00%	
	2000	69,526	72,893	95.38%	
	2001	49,932	73,455	67.98%	
	2002	77,061	77,061	100.00%	
	2003	75,205	75,617	99.46%	
YTD as of 11/09	2004	52,282	76,352	68.5%	

Source: 1999-2003 data from China Performance Reports available at http://otexa.ita.doc.gov/chinaperform.htm. YTD 2004 data from U.S. Customs and Border Protection Textile Status Report for China accessed at http://www.customs.gov/quotas/files/cntxtrpt.htm.

3. Potential Misclassification of Trouser Imports from China

It appears that imports of the subject products from China may exceed the levels indicated in official U.S. Customs data. China export data available from the Global Trade Atlas Database,

together with OTEXA import data and STS Group⁷ panel data, suggest a very strong probability that imports of wool trousers from China are being classified as trousers made from silk, linen, or ramie (category 847, silk and vegetable fiber trousers) - trousers that have no current quota limit and that have low or no levels of import duty. This apparent misclassification is being done either 1) inappropriately in order to avoid applicable duties and quota limits or 2) deliberately by altering the fabric content to contain more of these vegetable fibers. The misclassification could be overstating imports of category 847 trousers by as much as 47.7 million units⁸ and significantly understating imports of the subject products.

Table 4 reflecting Global Trade Atlas Database exports as reported by China, shows Chinese Exports of M/B and W/G trousers during 2003 to (a) the world, (b) the U.S., (c) Australia, and (d) Japan. The data indicate that M/B trousers made of fibers other than cotton, manmade fibers and wool accounted for 42% of China's trouser exports to the U.S. compared with 12.4% to the world, 11.2% to Australia and 9.9% to Japan. This data is strong evidence of misclassifications of this product in order to avoid the application of quotas and to avoid the payment of the appropriate import duty.

Table 8 - China Exports Trousers

Exports of M/B & W/G Trousers from China in 2003 World and Selected Developed Countries										
Fiber Content		US		Australi	ia	Japan				
	(Units)	%	(Units)	%	(Units)	%	(Units)	%		
Cotton	1,536,625,935	52.5%	36,137,751	28.5%	58,398,013	57.1%	220,043,470	59.0%		
MMF	1,016,514,717	34.7%	20,860,322	16.4%	32,395,521	31.7%	111,112,149	29.8%		
Wool	13,593,434	0.5%	907,990	0.7%	143,077	0.1%	6,761,918	1.8%		
All Other*	362,476,587	12.4%	68,996,767	54.4%	11,329,894	11.1%	34,971,582	9.4%		
TOTAL	2,929,210,673	100.0%	126,902,830	100.0%	102,266,505	100.0%	372,889,119	100.0%		

Exports of M/B Trousers from China in 2003 World and Selected Developed Countries								
Fiber Content	World		US		Australia		Japan	
	(Units)	%	(Units)	%	(Units)	%	(Units)	%
Cotton	623,145,135	46.2%	13,221,184	28.7%	24,480,160	52.1%	88,615,201	49.6%
MMF	567,469,323	42.0%	12,581,891	27.3%	17,274,865	36.8%	68,360,935	38.2%
Wool	8,718,934	0.6%	895,340	1.9%	120,008	0.3%	4,101,669	2.3%
All Other*	150,601,340	11.2%	19,356,131	42.0%	5,088,605	10.8%	17,737,983	9.9%
TOTAL	1,349,934,732	100.0%	46,054,546	100.0%	46,963,638	100.0%	178,815,788	100.0%

Exports of W/G Trousers from China in 2003 World and Selected Developed Countries								
Fiber Content	World		US		Australia		Japan	
	(Units)	%	(Units)	%	(Units)	%	(Units)	%
Cotton	913,480,800	57.8%	22,916,567	28.3%	33,917,853	61.3%	131,428,269	67.7%
MMF	449,045,394	28.4%	8,278,431	10.2%	15,120,656	27.3%	42,751,214	22.0%
Wool	4,874,500	0.3%	12,650	0.0%	23,069	0.0%	2,660,249	1.4%
All Other*	211,875,247	13.4%	49,640,636	61.4%	6,241,289	11.3%	17,233,599	8.9%
TOTAL	1,579,275,941	100.0%	80,848,284	100.0%	55,302,867	100.0%	194,073,331	100.0%

Source: Global Trade Atlas Database - China Exports

OTEXA data showing U.S. imports of trousers from China show similar fiber distribution patterns. Chart 2 shows that category 847 trouser imports from China accounted for 10.6% of total imports into the U.S. in 2001, rising to a startling 62% during the first seven months of

⁷ The STS Group conducts surveys of retail consumption pattern as a part of its overall market research enterprise.

^{*} Includes artificial fibers such as viscose rayon, cellulose acetate, cupro or alginates

⁸ Based on the probability that the actual level of Chinese silk, ramie and linen M/B trouser exports to the U.S. is closer to 1% (as is the case of imports from the rest of the world, according to OTEXA data) than 62%.

2004. In contrast, category 847 trouser imports into the U.S. from the rest of the world were sharply lower and a flat 1% from 2001 through the first seven months of 2004.

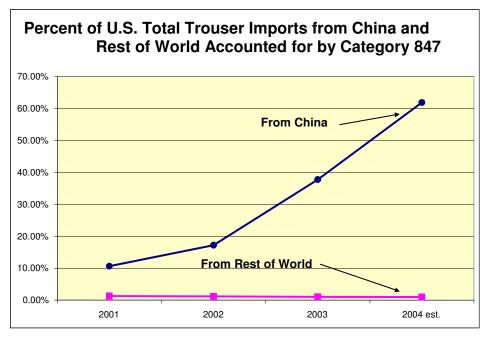


Chart 4 - Trouser Imports & ROW (847)⁹

The substantial increase in category 847 trouser imports coincides with removal of the quota on the category in January 2002. In the opinion of Petitioners, quota removal provided the opportunity for a shifting of cotton, wool or man-made fiber trouser imports from China into category 847, either illegitimately or by altering fabric blends. In the first seven months of 2004, trousers classified as category 847 were entering the U.S. market at an annualized rate of 229 million pair from China alone. Imports from China increased more than 2,000 percent in less than four years, from 11 million pair in 2001 to an annual rate of 229 million pair for 2004. Imports from China in 2004 are over four times the total imports from the world in 2002.

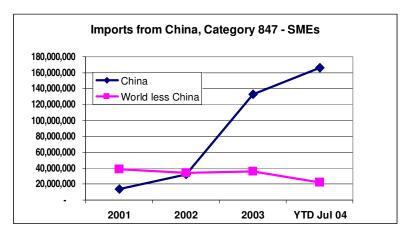


Chart 5 - Imports from China, 847

_

⁹ Source, OTEXA

China accounted for <u>all</u> the increase in U.S. imports classified as category 847. This is an incredibly high level of imports for trousers other than cotton, manmade fibers or wool. If the U.S. retail market in fact supported the increased level of 847 imports, it is reasonable to expect that at least some of the demand would have been satisfied by imports from sources other than China.

In order to be believed, the increase in imports of this category of trousers would have to correspond with an unprecedented increase in total U.S. apparent consumption of this same product. The Commerce Department does not keep production data on this category of trousers as it believes there is virtually no U.S. production. Therefore, Commerce data treats total imports as total apparent consumption. As the following chart demonstrates, there has been a supposed increase in apparent consumption for linen, ramie and silk trousers from under 5 million dozen in 2002 to over 20 million dozen in 2004.

When the imports are further broken down, the bulk of the Chinese imports in category 847 are entering as women's shorts and trousers made of ramie or linen. If these imports are classified correctly, then a startling transformation of buying patterns will have taken place. American women would have changed their buying habits to become enormous purchasers of ramie and linen trousers, which would account for one out of every eight women's trousers and pants sold in the United States.¹⁰

U.S. Imports of Category 847 (total apparent consumption)
Silk & Non-Cotton Vegetable Fiber Trousers

Chart 6 - Total US Consumption, Category 847 / Imports from China

However, retail market data gathered by petitioners shows no comparable increase in the market for this product. Petitioners believe that such fibers account for less than 1% of the U.S. retail market for trousers. Panel data from STS Group which provides insight into the makeup of the

_

Linen and ramie imports of women's trousers from China totaled 8.5 million dozen for year-to-date July 2004, out of total worldwide imports of women's trousers of 62.8 million dozen, or 13.5 percent.

U.S. trouser market gets so few responses from panelists that purchase mens and boys trousers of this fabric that no data are even reported for the category.

Petitioners have uncovered no domestic data on retail purchases of trousers that remotely supports any increase in consumption in this category - much less a **400% increase**. This data indicates that either there would have to be a sea change in demand for linen, ramie, and silk trousers in the United States and all other market indicators would have to be wrong, or that much of the product from China being classified as category 847 is, in fact, cotton, wool, or man-made product.

If only one-third of this increase in shipments is estimated to be wool trousers (with one-third man-made and one-third cotton products), this would equate to around 5.6 million dozen wool trousers. China's import limitation for wool trousers in 2003 was about 76,000 dozen.

This is strong evidence that (1) exports from China of 847 trousers into the U.S. market are being misclassified for purposes of quota circumvention and duty avoidance, ¹¹ (2) imports of wool trousers from China are being significantly understated by official Customs and OTEXA data, ¹² (3) exporters and importers of wool trousers are taking extreme measures in order to increase market share in the United States even in advance of the lifting of quotas, and (4) there is a threat of even greater disruption of the orderly development of trade when remaining textile quotas are removed on January 1, 2005.

F. PRODUCTION DATA

U.S. production of the subject products actually increased from 1998 to 2002, but year-to-date production for 2003 shows a 25 percent decline over year-to-date production for 2002.

Table 9 - U.S. P.	Production Data,	category 447
-------------------	------------------	--------------

Category 447 **U.S. Production Quantity (Thousand Dozen)** 5 Full Years 1998 378,000 1999 355,000 2000 441,000 2001 465,000 2002 512,000 **YTD** YTD '02 416,000 January - Sept. YTD '03 310,000

The following report from Women's Wear Daily is insightful: "At denim manufacturer Changzhou Shuangyan Dyeing & Weaving Co., deputy general manager Chen Xu Da said one of his company's key products is denim fabric made with a blend of ramie fibers, rather than the fabric's traditional cotton construction. Demand for ramie denim took off last year after importers realized China was rarely filling its quotas for ramie fabrics -- and thus the quota charges remained low. Chen said his factory, based in Changzhou in Jiangsu province, wouldn't likely have much demand for ramie cotton blends once the restraints are lifted." Malone, Scott, Chinese prep for 2005; World Trade Organization nations will drop apparel and textile import quotas on January 1, Women's Wear Daily, June 22, 2004.

Duty savings from misclassifying these goods are substantial. Duties for cotton and wool trousers range from 13.6 to 28.6 percent. Over three quarters of the imports from China in 847 are entering under a duty rate of 2.8 percent.

Year Ending	Sept. 02	535,000
	Sept. 03	407,000

According to the Bureau of Labor Statistics, the U.S. cut and sew apparel manufacturing sector employed an average of 703,800 people in 1994. By 2003, the number of employees in this sector had declined to an annual average of 244,600.

U.S. Cut and Sew Apparel Employees



Chart 7- U.S. Cut & Sew Apparel Employees

G. MARKET SHARE DATA

The U.S. industry's share of the U.S. market of the subject products has declined since 1998, while import market share has increased. China's share of the U.S. market has been constrained by the existence of import quotas on the subject products.

Table 10 - Compiled Production & Imports, category 447

•	ed Data /	Catego	Category 447 (Quantity = Thousand Dozen) Total Domestic					
Prod. &	Imports	US Production Total Imports			China Imports			
Calendar	1998	378,000	791,000	1,169,000	76,000			
Years	1999	355,000	874,000	1,229,000	70,000			
	2000	441,000	1,170,000	1,611,000	76,000			
	2001	465,000	1,171,000	1,636,000	50,000			
	2002	512,000	1,277,000	1,789,000	75,000			
YTD	YTD '02	416,000	918,000	1,334,000	40,000			
Jan - Sept	YTD '03	310,000	1,087,000	1,397,000	67,000			
YE	YE '02	535,000	1,203,000	1,738,000	57,000			
Sept	YE '03	407,000	1,445,000	1,852,000	103,000			

Table 11 - Market Share data, category 447

Compile		Category 447 (% of total market based on quantities) Total Domestic					
Market Shares		U.S. Market Share (% of total market)	Import Market Share (% of total market)	Market (Unit?)	China Mkt. Share (% of total market)		
5 Full Years	1998	32.34%	67.66%	1,169,000	6.50%		
	1999	28.89%	71.11%	1,229,000	5.70%		
	2000	27.37%	72.63%	1,611,000	4.72%		
	2001	28.42%	71.58%	1,636,000	3.06%		
	2002	28.62%	71.38%	1,789,000	4.19%		
YTD	YTD '02	31.18%	68.82%	1,334,000	3.00%		
Jan - Sept	YTD '03	22.19%	77.81%	1,397,000	4.80%		
				•			
YE	YE '02	30.78%	69.22%	1,738,000	3.28%		
Sept	YE '03	21.98%	78.02%	1,852,000	5.56%		

H. THE THREAT OF INCREASED IMPORTS FROM CHINA

There is strong and compelling evidence from many sources that imports of the subject products from China will increase when quotas are removed on January 1.

- 1. Growth in textile and apparel production capacity in China has occurred at an astounding rate, demonstrating the country's commitment to accelerated market share in textiles and apparel worldwide;
- 2. China has moved quickly to dominate the market in virtually all apparel categories removed from quota control;
- 3. China has engaged in significant price cutting in order to rapidly accumulate orders in every category removed from quota in the U.S. market;
- 4. There is a general agreement by academicians, analysts and international institutions that China will dominate world trade in apparel, and particularly the U.S. market;
- 5. There have been consistent statements by executives from major suppliers, retailers and sourcing agents that China will dominate world trade in apparel, and particularly the U.S. market;
- 6. In other developed markets similar to the United States where quotas were removed, China moved quickly to dominate them; and
- 7. China continues to engage in a variety of unfair trade practices, including currency manipulation, that allow Chinese textile and apparel manufacturers to undercut U.S. and other competitors' prices.

1. Growth in China's Productive Capacity for Textiles and Apparel

China's capacity to produce the subject products and other apparel products has increased dramatically in recent years¹³ and this increase will fuel growth in U.S. imports from China.

12

[&]quot;In 2001, China imported the advanced textile machinery in value of US\$2.5 billion, 31.4% up as against 2000. And the textile machinery imports for the first half of 2002 has already reached US\$1.3 billion, a 5.82% up against the same period of last year; 2001 saw an import of 5.9526 million tons of dyestuffs and textile chemicals, 22.75% up against 2000, and from 1-6 months this year, this import arrived at 3.69 million tons, 37.71% growth compared with the same period of last year."

China has been aggressively buying textile and apparel machinery for the past four years, in some cases consuming up to two-thirds of world production of textile machinery (i.e. broadwoven fabric looms). Chinese government statistics reveal that China has invested \$22.2 billion in textile and apparel sector since 2001.

China's garment industry, already by far the largest in the world, has been expanding rapidly in order to take advantage of the removal of quotas. According to the CEIC Economic Database, ¹⁴ China's production of garments has expanded by 50 percent during just the past four years, growing from 6.9 billion pieces in 2000 to 10.3 billion pieces in 2003.

As noted by the International Trade Commission, the "size and performance of the world textile industry can be measured in terms of mill consumption of fibers, installed spinning and weaving capacity, and investment in new production equipment....there has been a shift of world yarn spinning and fabric weaving capacity from developed countries to developing countries in the past two decades. Most of the increase in production capacity has occurred in Asia, particularly China, which along with India, has the largest number of spindles and weaving machines in the world. Growth of spinning and weaving capacity in China and India has been facilitated by strong demand for their exports of downstream textile goods." ¹⁵

The ITC report goes on to note that "mill fiber consumption in China far exceeded that of any other developing country China alone accounted for 29 percent (34.7 billion pounds) of the world total in 2001; its mill consumption rose three times as fast as that for the world during 1997 through 2001 (39 percent versus 13 percent)."¹⁶

Wool Statistics, 2002-03 Published by the International Wool Textile Organisation ISSN 0260-2016.

Data supplied to the IWTO by the China Wool Textile Association.

Statement of Mr. Du Yuzhou, President of China National Textile Industry Council (2002), as reported at http://www.cntextile.com/cntex/english2/2002_du.htm.

Also see, "The country's import textile machinery reached 4,372,090,000 US dollars in 2003, an increase of 24.26 percent over the previous year. Of this, import in December was 452.04 million US dollars, rising 27.6 percent over the previous month. The biggest importers of textile machinery were Zhejiang Province to reach 1,167,210,000 US dollars and Jiangsu Province to 1,118,070,000. The two accounted for 48.67 percent of the total, rising 3.6 percentage points over the previous year. ... Looms and knitting machinery took up the biggest part of the import, followed by spinning and dyeing and printing machinery. Import of looms was 921.40 million US dollars; knitting machine, 834.85 million US dollars; spinning machinery, 732.72 million US dollars, and dyeing and printing machine, 745.38 million US dollars. Import value of knitting machinery jumped 34.72 percent and the price increased 52.54 percent." China's fast development of textile industry has spurred a fast growth of imports of textile machinery, Xinhua Economic News Service, April 7, 2004.

CEIC Data Ltd ("CEIC") has had over 12 years of well-regarded reputation in the financial information service industry, specializing in providing high quality, comprehensive databases, focusing on Asia economic, industrial and financial time series data. CEIC is headquartered in Hong Kong with physical and strategic presence in Singapore, Kuala Lumpur, Jakarta, Manila, Bangkok and Beijing. Website: www.ceicdata.com

¹⁵ ITC Report, page 1-19.

¹⁶ Id. See, ITC discussion of Yarn and Fabric production Capacity, pp. 1-19 - 1-22 of the ITC Report.

Table 12 - World Wool Production and Supply in thousands of metric tonnes (clean).

	1999-00	2000-01	2001-02	2002-03	2003-04
Australia	438	429	394	353	307
NewZealand	193	178	174	178	176
China	142	147	149	151	154
WORLD	1,380	1,361	1,308	1,274	1,230

Note that China is the third largest producer of wool fiber in the world.

Table 13 - Consumption of virgin wool by the wool textile industry, at the spinning state, in metric tonnes (clean).

	1998	1999	2000	2001	2002
China	266,278	320,787	432,064	439,770	368,269
WORLD	1,302,635	1,305,884	1,418,337	1,383,233	1,249,554

The textile industry in China consumes more wool than the industry in any other country, and more than twice as much as the next largest consumer.

In 1991 China consumed (at the spinning stage) 17 percent of the world's production of wool fiber; by 2002 China's consumption rose to 30 percent of the world's production.

Table 14 - Trade in virgin wool, in metric tonnes.

	1999	2000	2001	2002
China	154,923	239,244	249,722	192,163
WORLD	893,273	990,188	938,617	837,415

China is the world's largest importer of wool fiber.

Table 15 - Total Production of Yarns by the Wool Textile Industry (of wool and other fibres) in metric tonnes

	1998	1999	2000	2001	2002
U.S.	472,523	447,884	447,506	39,7434	410,818
Italy	426,000	413,911	446,336	433,291	383,491
China	307,000	383,600	423,200	462,581	473,702
WORLD	2,132,779	2,092,971	2,185,958	2,090,465	2,009,254

China is the third largest producer in the world of yarns on the woolen and worsted systems (these data include yarns of wool fiber, other animal hair fibers, and some yarns of man-made fibers).

Table 16 - Production of finished woven fabrics (apparel and non-apparel), including blankets, by the Wool Textile Industry (of wool or other fibers) by thousands of square meters.

	1998	1999	2000	2001	2002
China (total)	551,092	484,341	550,372	709,481	.979,005
China (principally	366,841	374,248	381,304	469,965	485,887
apparel fabrics)					
Italy (total)	502,808	474,638	505,537	469,912	417,222
WORLD	2,465,927	2,243,624	2,305,689	2,286,789	2,455,745

Employment in the wool textile industry in China in 2000 was 480,000 workers.

In 2000 China was reported as having 3,054,000 worsted spindles installed and capable of operation, making the Chinese worsted industry the largest in the world as measured in spinning capacity.

In 2000 China was reported as having 24,000 looms (excluding carpet looms) installed and capable of operation, making the Chinese textile industry and the Italian textile industry tied for the largest in the world as measured in weaving capacity.

Petitioners attempted to discover the names and addresses of manufacturers of wool trousers in China. A list of those manufacturers reasonably believed by Petitioners to produce the subject products is attached as Exhibit 3. Petitioners do not assert that this list is complete. Petitioners attempted, but could not determine what manufacturers were producing wool trousers primarily for export to the United States, as opposed to production for domestic consumption or for export to other countries.

In its 2004 Report to Congress, the U.S.-China Economic and Security Review Commission stated:

China is continuing to attract massive levels of foreign direct investment (FDI), including \$57 billion in 2003. Its policies to attract FDI have been supplemented by industrial policies aimed at developing national productive capacity in selected "pillar" industries. These policies support Chinese corporations through a wide range of measures that include tariffs, limitations on access to domestic marketing channels, requirements for technology transfer, government selection of partners for major international joint ventures, preferential loans from state banks, subsidized credit, privileged access to listings on national and international stock markets, discriminatory tax relief, privileged access to land, and direct support for R&D from the government budget. Such policies give Chinese industry an unfair competitive advantage, thereby contributing to erosion of the U.S. manufacturing base. Many of these policies are not permitted under World Trade Organization (WTO) and U.S. trade rules.¹⁷

China has now overtaken the United States as the world's largest recipient of foreign direct investment.

Table 17 - Major Textile Machinery Imports into China

Major Textile Machinery Imports						
Item	2002 (in units)	% Change from 2001				
Automatic Spooling	1,186	23.54%				
Rapier Looms	5,873	67.61%				
Water-jet Looms	9,589	71.82%				
Air-Jet Looms	14,963	108.31%				
Washing, Bleaching, Dyeing Machines	4,582	51.82%				

Source: China National Textile Industry Council, 2002/2003 Report on China Textile Industry Development

_

¹⁷ 2004 Report to Congress of the U.S.-China Economic and Security Review Commission, June 2004. The report is available online at http://www.uscc.gov/researchreports/2004/04annual.report.pdf.

News reports consistently cite increases in the buildup of production capacity in China. 18

- Chinese government statistics showed that last year there were 3,784 textile plants under construction in China, with \$180 billion in outstanding planned investment and \$78 billion poured into new production in 2003.
- A new survey of Chinese apparel manufacturers by Global Sources, a large broker for many Chinese exports, found that 89 percent of them were planning to expand output after the global end of apparel quotas. Half the 215 companies surveyed planned to increase production capacity by 20 to 50 percent, and several other companies intended to expand capacity by more than 50 percent.²⁰
- Total investment in the textile sector is up significantly in China. It is reported that there are 90 million people directly or indirectly employed in the Chinese textile industry.²¹

Table 18 - China Investment in Textile Industry

China: Cumulative Fixed Asset Investment in the Textile Industry (Bil US\$)

Cumulative Annual Total									
•	Amount	% Change							
1999	1.64318	-							
2000	2.48413	51.2%							
2001	3.54893	42.9%							
2002	4.34511	22.4%							
2003	7.24306	66.7%							
Jan-Aug 2004	7.06277	72.6%							

Note: Excluding investment by rural collectives and urban and rural individuals.

Sources: State Development Planning Commission, National Bureau of Statistics and SIC.

2. China Dominates the Market in Textile Product Categories Previously Removed From Quotas

China consistently dominates trade in those textile product categories where quotas have been removed. U.S. Commerce Department data show that China increased its market share from 10 percent in 2001 (quotas still in place) to 72 percent as of year to date June 2004 with respect to categories where quotas had been removed. China's share is still increasing and is predicted to reach between 75 percent and 80 percent of the U.S. market by the end of the year.²²

See also, Gerber Technology Embarks on Chinese Expansion, just-style.com, September 24, 2004, CAD/CAM supplier Gerber Technology has expanded its Advanced Technology Center in China in anticipation of a surge in business after quota phase-out.

¹⁹ China Surge Big Topic at Cotton Meet, Women's Wear Daily, March 3, 2004.

²⁰ U.S. Weighs Import Limits on China, The New York Times, September 11, 2004.

²¹ China: Stick to WTO Rules, Commerce Minister Urges, just-style.com, September 20, 2004.

Results of a tracking study by the National Council of Textile Organizations (NCTO) on the impact of China on the apparel categories released from quota control in 2002.

Imports from China in these product categories grew by 1,009 percent or 1.05 billion square meters during the two and half year period after quotas were removed. Imports by the rest of the world fell from a 90 percent market share to 28 percent while shipments by the rest of the world fell by 370 million square meters. The difference between of the rise in imports from China and the decline in imports from other suppliers – a difference of 635 million square meters – indicates that damage was inflicted both on U.S. domestic producers and other foreign suppliers.

China's share of the U.S. market increased dramatically in every single apparel category removed from quota control. China's lowest share in a product category in June 2004 was 42 percent of the market (category 630 - man-made fiber gloves); the highest was 100% (category 834 – men's vegetable fiber coats).

For example, quotas were removed from the 847 category on January 1, 2002. The results follow the pattern for other apparel categories removed from quota as described in the previous paragraph. In 2001, China filled only seventy percent of its category 847 quota and shipped less than one million dozen of these trousers, holding a 26 percent share of the U.S. import market. From an average price of \$96.45 per dozen in 2001, the last year of the quota, China's prices fell to \$59.75 for the year ending June 2004, a 38 percent decline over a two and one half year period. U.S. imports of category 847 from China rose from 932 thousand dozen in 2001 to 15 million dozen for the year ending July 2004, an increase of 1,510%. As a result, China now holds an 88 percent import market share for the year ending July 2004.

By contrast, the four succeeding suppliers ranked second through fifth accounted for 42.5 percent of U.S. imports of category 847 trousers in 2001. For the year ending July 2004, they accounted for just 7.2 percent of total U.S. imports of these products. Indonesia, the second largest supplier in 2001 with a 16 percent import share, saw its share fall to 3 percent in June 2004. The import share for Bangladesh fell from 11 percent to 2 percent, the share for Hong Kong from 10 to 2 percent and the Philippines from 6 to 1 percent over the same time period.

3. China Engages in Significant Price Cutting in Categories Removed From Quota

Once quotas are lifted, there will be significant price cutting with respect to imports from China, providing added incentive and push to its import growth. All the evidence points to a significant price decline in imports from China of the subject products once quotas are lifted in the United States. Price declines have been evident in other import categories where quotas have been lifted and have been evident in other markets where quotas were lifted on products from China.

U.S. Commerce Department data show that China dropped its prices by an average of 53 percent, with average prices falling from \$6.23/square meter in 2001 (with quotas still in place) to \$3.12/square meter for year-to-date June 2004.²³

China's prices dropped in every single apparel category removed from quota control, with the largest drop being 89% and the smallest drop being 4 percent. However, the 4 percent price drop occurred in a category (silk gloves) where China already had an 80 percent share of the market.

In the category with the 89 percent price drop (wool hosiery), China went from a 4 percent share of the U.S. import market to a 48 percent share in two and a half years.

23

Results of a tracking study by the National Council of Textile Organizations (NCTO) on the impact of China on the apparel categories released from quota control in 2002.

Of the twenty five apparel categories that had quotas removed, China's prices were below average world prices in every single category except one, vegetable fiber knit shirts. However, China's prices only climbed above average world prices after the China had gained an import market share of 95 percent.

China's average price for wool trousers imported during the 12-month period ending July 2004 was \$ 103.66 per dozen. If China's price for the subject products declines at the same rate that prices fell in the apparel categories removed from quota in 2002 (53%), the price for the subject products will drop to \$ 49 per dozen after January 2005. This predicted price decline on imports from China compares with an estimated average U.S. production price of \$280²⁴ per dozen.

Data from Australia demonstrates China's ability to undersell other suppliers. As recorded by the Australian Bureau of Statistics, prices of imports of trousers into Australia from China are extraordinarily low, with men's trousers averaging \$75.24/doz or \$6.27 per pair in 2003-4. The Chinese price was 65% lower than the price for all other suppliers, which averaged \$211.20/doz or \$17.60 per pair. China supplies approximately 85 percent of the woven trouser market in Australia.

Petitioners submit that, absent implementation of timely threat-based safeguard action, similar price declines can be expected to occur for imports of the subject products when remaining quotas are removed on January 1, 2005.

4. Academicians, Analysts and International Institutions Agree that China Will Dominate World and US Trade in Apparel

The anticipated growth in imports from China is supported by a wide array of economic literature and independent studies. Virtually every study produced by private consulting groups, governments and international agencies has concluded that once quotas are removed China will rapidly increase its share of world trade in apparel, and particularly the U.S. market. These studies include:

Goldman Sachs: "China's Textile/Apparel Manufacturing: The big bang in 2005," June 2004.

Goldman Sachs concludes that "without quotas, China's exports are set to expand immediately" and that "China has the ability to grow its textile and apparel exports rapidly once trade barriers are removed."

The Sachs study cites China's domination of similar sectors "such as footwear or toys or sporting goods – equally labor-intensive and low-value added" with Chinese market shares of 66 and 67 percent as an example of the kind of market control China can assert. The study also cites the development of a "complete food chain in textile and apparel manufacturing" in China and the likelihood that "once quotas are removed, wholesalers and retailers are likely to immediately consolidate their orders."

The study concludes that "we expect a rapid increase in textile and apparel manufacturing" from China and warns that "China is likely to have rapid market dominance in certain products, and exert tremendous price pressure and destructive

This figure was derived for comparison purposes from an informal survey of manufacturers of wool trousers (from U.S. fabric) in the U.S. market.

power on other exporters as well as domestic manufacturers in the importing countries once quotas are removed."

The study also concludes that safeguard measures *based on market disruption* are not likely to be successful because of China's ability to rapidly capture market share. Sachs says that such safeguards may be approved but because "there is likely a lead time for China's exports to prove to be market disruptive, and by which time, China's exports in these product may already be very substantial.

World Trade Organization, Hilegunn Nordds: "The Global Textile and Clothing Industry post the Agreement on Textiles and Clothing," 2004

Nordds concludes "the predicted changes (from quota elimination) are a substantial increase in market shares for China and India, while previously unrestricted (no quota or non-binding quotas) countries will lose market share as well as *local producers in North America* and the European Union." [emphasis supplied]

Using a GTAP general equilibrium model, Nordds predicts that China (including Hong Kong) "triples its share" and takes a 56 percent share of the U.S. import market for apparel while the Mexico and the rest of Latin American loses 70 percent, with the Mexican share falling to 3 percent (from 10 percent) and the South and Central American share falling to 5 percent (from 16 percent).

Nordds also notes the consensus view among researchers: "Most analyses of the phasing out of impact of the ATC conclude that China and India will come to dominate world trade in textiles and clothing, with post-ATC share of China alone estimated at more than 50 percent or more. This study replicates those predictions."

United States International Trade Commission, publication 3671: "Assessment of the Competitiveness of Certain Foreign Suppliers to the U.S. Market"

The United States International Trade Commission study of the impact of the quota phase-out concluded that "China is expected to become the 'supplier of choice' for most importers because of its large ability to make almost any type of textile and apparel product at any quality at a competitive price." The Commission cited importers who said "there is no garment that they would not make in China."

The Commission also concluded a primary reason that importers were unlikely to concentrate sourcing entirely in China was "because of uncertainty over the use by the United States of the textile-specific safeguard provision."

The Commission reviewed a number of recent studies concerning the quota phase-out, all of which predicted a large increase in Asian market share (China share was not generally extrapolated). One study by Avisse and Fouquin (2001) extrapolates China's apparel exports, predicting that it would jump 87 percent once quotas are removed.

The Commission noted many reasons for China's predicted dominant position, including that "China is the world's largest producer and exporter of textiles and apparel and it has invested more in spinning and weaving equipment than any other country during the last five years. Moreover, China's huge supply of inexpensive labor and skilled sewers, coupled with access to indigenous raw materials, has enabled China's textile and apparel

industries to remain highly price competitive and attract foreign direct investment in facilities and technologies."

The World Bank, Elena Ianchovichina and Will Martin: "Trade Liberalization in China's Accession to the World Trade Organization," 2001.

The World Bank study concludes that China will gain a 47 percent share of the world's export market in apparel once quotas are removed. While the study does not break out the U.S. import market, most studies and commentators agree that the U.S. import market is more susceptible to Chinese import penetration than others because of its "big box" retail concentration, intense price competition and long standing ties that U.S. importers and retailers have already developed with China.

The World Bank concludes that "the most important impact of [WTO accession] is on China's output of apparel" and predicts that production of apparel in China, which is already by far the largest producer in the world, will increase by 57 percent once quotas are removed.

McKinsey & Company – DHL: "DHL-McKinsey Apparel and Textile Trade Report," March 2004.

The McKinsey study concluded that China will account for 50 percent of world apparel exports once quotas are removed, noting that "many commentators have expressed concern that China will wipe out less competitive exporting countries." McKinsey concludes that China's apparel exports of apparel will grow from 12 percent to 50 percent in four years time, with actual value of apparel exports from China increasing by \$72 billion dollars to \$126 billion by 2008.

5. Major Suppliers, Retailers and Sourcing Agents Indicate China Will Dominate World And US Trade in Apparel

The companies that supply the U.S. consumer with textile and apparel merchandize believe imports from China into the United States will dramatically increase. Numerous statements from major importers and retailers have appeared in the media that confirm the executives who make the sourcing decisions regarding the purchase of textiles and apparel in the United States plan to quickly move sourcing to China.

Of these statements perhaps most significant was a confidential survey earlier this year of top US executives for major importing and retailing firms who predicted that China would dominate trade in apparel once quotas are removed. The poll, which was conducted in January at the Cotton Sourcing Summit in Miami, asked what percentage of the U.S. apparel market China would take once quotas were removed. 87% of the respondents said China's share would exceed 50 percent and half of those predicted that China would gain between 75 and 90 percent.

Regarding major suppliers, 96 textile and apparel trade associations from 54 countries around the world have joined together in the Global Alliance for Fair Trade in Textiles (GAFTT) to raise concerns about China's ability to disrupt markets around the world once quotas are lifted. Citing member concerns, GAFTT recently stated: "Since China joined the WTO at the end of 2001, it has engaged in a premeditated and systematic effort to monopolize world trade in textiles and clothing by undercutting free market prices through a complex scheme of industrial subsidization

and currency manipulation" and that "China has used and continues to use the following unfair trade practices to artificially undercut the prices of every other country in the world."

Regarding sourcing agents, one leading sourcing executive recently sketched his scenario for the end of quotas and the likely Chinese response. In a Women's Wear Daily article, Robert Zane, of Liz Claiborne, described why China would move to quickly flood the U.S. market. Zane, who is senior vice president of sourcing, distribution and logistics at New York-based Liz Claiborne Inc., said the likelihood of safeguards will probably prompt a flood of Chinese goods into the U.S. market starting in January.

"We should not underestimate what many Chinese factories will do at the end of this year to prepare to ship early next year," he told the group of mill, importer and apparel manufacturer executives. "They will be looking for incentives to offer their buyers."

In a later interview, Zane said price cuts of as much as 20 percent might be reasonably expected in the opening months of the year. He added that for a brief period companies might resort to selling goods at or below cost to drive volume.

Chinese exporters will be looking to quickly fill their order books for a simple tactical reason, Zane said. The U.S. is allowed to impose one-year safeguard quotas that would limit Chinese exports in any given category to no more than 7.5 percent higher than the volume of goods imported over the past year. Even a few months of sharply higher imports could lead to significantly higher safeguard quotas.

According to several sources, including Zane, Chinese officials have indicated they will not negotiate safeguard quotas until the U.S. can show evidence that their exports are growing rapidly enough to meet the standard of market disruption called for in the bilateral agreement. That suggests that if safeguard quotas were imposed after a few months of enormous export growth, those quotas would be higher than they would have been if they were imposed in January, when they would have been based on a restricted level of trade.

"They're going to assume there will be a quota number and the new quota will be based on actual business," said Zane.

Another speaker suggested that idea will also motivate Chinese negotiators to delay and prolong talks.

"What they may try to do is extend the period of time under which negotiations take place," said Martin Trust, president of Salem, N.H.-based Brandot International Ltd., a sourcing company with investments in countries including Sri Lanka and Madagascar. "They'll look to buy time. The longer they can stretch it out, the better the performance is going to be and the higher amount of quota they can get."

Other leading retail, importing and sourcing executives have regularly expressed their own expectations regarding how China will quickly move to dominate the US market:

South China Morning Post 6/11/04 – "A lot of importers in the US and Europe are placing huge orders for basic items like jeans and polo shirts, in anticipation of the lifting of quotas. These importers want to grab market share. These are not normal purchases but speculative. In the end they may depress prices and prompt dumping." – Hong Kong Textile Council vice-chairman Willy Lin Sun-mo

Women's Wear Daily 3/3/04 – 300 importers and retailers who participated in a survey at the Cotton Sourcing Summit in Miami if February 2004 were asked to predict what percentage of U.S. market share China would capture after quotas expire. 43 percent of the respondents thought China would capture 50 to 75 percent market share while another 44 percent thought China share would total 75 to 90 percent.

Bloomberg News 8/4/04 – Bruce Rockowitz, an executive director at Hong Kong-based Li & Fung, which sources clothing worldwide for retailers including American Eagle Outfitters and Abercrombie and Fitch, estimates that 70 to 80 percent of all clothing production will move to China after January 1. Mr Rockowitz said that the Li & Fung has seen a sharp rise in U.S. orders for Chinese clothing. "The surge probably reflects fears that the US will impose anti-surge quotas on Chinese clothing," stated Rockowitz.

Financial Times 7/20/04 – Bob Zane, head of global sourcing and manufacturing for Liz Claiborne, told the Financial Times that he expects Liz Claiborne to halve the number of countries from which it sources clothes in the next three to four years. In the process, China's share of company direct overseas sourcing will go from about 15 percent to about half, a ratio that Zane expects other big U.S. purchasers will match. He sees China becoming "the factory of the world."

Textile Asia, June 2004 - Alex To Man-yau, head of Chinese operations for Hong Kong trade facilitator, Trade Easy, said: "We are seeing a lot of inquiries and orders for Chinese garments from the US, Europe and Canada." Mr. To said that the average value of orders placed through his firm for Chinese garments by US, Canadian and European buyers has increased fivefold this year over last year."

Textile Asia, June 2004 - Mr. Neeraj Sawhney, a director for the Hong Kong textile trade, Topnet International, said: "There are many more queries for orders and shipments of Chinese garments from the U.S. for 2005 and beyond."

Textile Asia, July 2004 - Steven Feninger, Chief Executive of Linmark Group, a trading firm, said: "Garment orders are rushing to the Mainland from Southeast Asia and Central America in anticipation of the lifting of global textile quotas next January. The scale of the move to China is going to affect national economies." Linmark notes that "once textile quotas are eliminated under World Trade Organization rules, buyers are expected to shift en masse to cheaper Chinese goods." Linmark estimated "that the proportion of its sourcing from Mainland, Hong Kong and Taiwan will rise to 70 percent in two years."

6. In Markets Similar to the US, China Quickly Dominated Categories Removed From Quota.

It is expected that imports from China into the United States will increase on January 1 because textile and apparel imports from China quickly took a dominant position upon the lifting of quotas in other markets similar to the United States. In her WTO study, Nordds confirmed this by stating, "a high and rapidly increasing market share is observed for China following its accession to the WTO in 2001 in Australia, Japan and South Africa." In 2001, Chinese share of the apparel market in South Africa was 56%, Japan was 78% and Australia was 70 percent (source: Comtrade database). WTO figures also show that by 2003 China had achieved an 80 percent share of the Japanese apparel market.

As cited by the US International Trade Commission report, "China has proven its ability to compete in other developed country markets, particularly Australia and Japan, for which it accounted for 69 percent (2002) and 77 percent (2001) of their apparel import markets, respectively." In the trouser market itself, China has gained a monopoly share of the Australian market for trousers. Australia is significant because it represents a developed market with similar consumption patterns and preferences as the United States but for whom quotas were removed ten years ago.

According to the Australian Bureau of Statistics, imports from China of men's woven trousers accounted for 81% of total Australian imports and 91% of all imports of women's trousers in 2003/4.

As discussed earlier, data from Australia demonstrates China's ability to undersell other suppliers and take market share. As recorded by the Australian Bureau of Statistics, prices of imports of trousers into Australia from China are 65% lower than the price for all other suppliers. China supplies approximately 85 percent of the woven trouser market in Australia.

Similarly, the ITMF Country Statements Publication²⁵ for Australia stated: "China has maintained its dominance and has demonstrated sustained growth and increasing share in the last year. Over the past five years, imports from China in value terms have roughly doubled and now account for 70% of clothing imports. As average fob prices from China are low relative to other countries, in quantitative terms, this share is significantly higher."

7. China Engages in a Variety Of Unfair Trade Practices, Including Currency Manipulation

China's persistent use of unfair trade practices will provide additional fuel to its export surge. In a major review last June by the U.S.-China Economic and Security Review Commission of China's industrial policies²⁶, Commissioners cited a wide range of unfair and mercantilist trade practices. In summation, the Commissioners noted that major areas of concern were "China's manipulation of its currency, continued provision of direct and indirect subsidies to Chinese producers, use of unjustified technical and safety standards to exclude foreign products and poor enforcement of intellectual property rights."

Regarding the textile and apparel sector, the Commission noted that the Chinese government had selected this sector as one of its "pillar industries." According the Commission, the Chinese government supports these pillar industries "through a wide range of measures that include tariffs, limitations on access to domestic marketing channels, requirements for technology transfer, government selection of partners for major international joint ventures, preferential loans from state banks, subsidized credit, privileged access to listings on national and international stock markets, tax relief, privileged access to land, and direct support from R&D from the government budget."

For its annual conference, the International Textile Manufacturers Federation (ITMF) publishes a review of the current state of the textile industry in each member country. Included are data relating to the general economic situation, textile manufacturing capacities, activity levels and trade in textiles. ITMF is an international association for the world's textile industries.

²⁶ Ibid.

Of particular note, China's tax rebates of 13 percent for textile and apparel products exported to the United States, China's government subsidization of state-owned textile and apparel enterprises and the proliferation of "free credit" for both these enterprises and private enterprises have created a "playing field" in textiles and apparel where China can choose to underprice its competitors, including U.S. producers, virtually at will. Indeed with a non-performing loan rate at near fifty percent by its state banks and an apparent enormous increase in apparel capacity, Chinese manufacturers are poised to meet and break price points set by its free market competitors in the U.S. and around the world.

China's manipulation of its currency over the past ten years by pegging the yuan to the U.S. dollar has had a particularly disruptive impact on world trade of textiles and apparel, and this disruption has been even more pronounced since 1999. The undervaluation of China's currency has enabled China to sell the subject products at prices that are lower than fair value and enabled it to undercut prices for the products in many markets around the world. Further, the continued devaluation of the yuan ensures that China retains significant price flexibility once quotas are lifted on January 1, 2005. It is clear that China is positioned to repeat the type and degree of price undercutting it has practiced with respect to other products and in other markets.

According to the Federal Reserve, over the past five years, the yuan has been valued at an average of 8.2775 yuan to the U.S. dollar, with only a very narrow fluctuation range of plus or minus 0.1 percent (essentially equal to 1/100th of one U.S. cent). In the last year, the range has narrowed even further to plus or minus 0.01 percent (equal to 1/1000th of one U.S. cent). Such microscopic variations in the yuan vis-à-vis the U.S. dollar clearly constitute a fixed-peg currency system, and as a consequence it is the consensus view among economists, academicians and policy makers that the yuan has been artificially undervalued by a significant margin, possibly as much as 40 percent.

Moreover, this fixed-peg currency system, when combined with the absence of quantitative restraints, has given China such an unbeatable and unfair competitive advantage that it has enabled China to literally manipulate and seize control of textile and apparel markets worldwide.

China's currency manipulation, which has been acknowledged by the Administration as harmful to U.S. manufacturing, violates a number of international agreements and legal obligations, including those which prohibit export subsidies, and it circumvents the basic goal of the World Trade Organization -- to promote the orderly development of world trade. It also violates the International Monetary Fund's Articles of Agreement, which states that each IMF member shall "avoid manipulating exchange rates or the international monetary system in order to prevent effective balance of payments adjustment or to gain an unfair competitive advantage over other members."

I. ADDITIONAL INFORMATION

1. Economic Condition of the U.S. Textile and Apparel Industries

U.S. apparel shipments have been consistently contracting in recent years. For 2003, the end of the year total of \$52.7 billion marked the sixth consecutive year in which shipments declined since they peaked at \$68.0 billion in 1997. Looking at the first six months of 2004, shipments

_

²⁷ International Monetary Fund Articles of Agreement, Article IV, Section 1 (iii).

were at \$28.3 billion, which was \$3.5 billion lower than they were in the first six months of 1999. While shipments rose during the second quarter, inventories continued to decline. At \$7 billion, inventories were \$2.6 billion lower than the comparable period in 1999.²⁸

Employment in U.S. apparel manufacturing continued to fall in 2004. In August, employment in this industry stood at 282,300 workers, which was 21,400 or 7 percent below August 2003 levels. August 2004 employment levels are almost half of August 1999 levels, representing a 48.6 percent decrease in total U.S. apparel jobs.²⁹

U.S. apparel production is continuing to show the same negative trends evident in both the employment and shipment sectors of the industry. For 2003, apparel production was at \$23.9 billion or 11.8 percent below 2002 levels. Like the continuing decline in shipments and employment, production has declined year in and year out. Since reaching the \$41.6 billion mark in production in 1999, U.S. apparel production has dropped \$17.5 billion or 42.5 percent.³⁰

Apparel sales at the wholesale stage of the pipeline dropped considerably in 2003 with more than a 5.5 percent decline for the year from the previous year 2002. At \$84.7 billion, wholesale U.S. apparel sales are now at their lowest levels since 1998. End of period inventories are also on the decline and are 12.3 percent lower than 1998 levels.³¹

The expected increase in imports of trousers and other apparel products from China when quotas are lifted will exacerbate these negative trends.³²

²⁹ Source: U.S. Bureau of Labor Statistics

²⁸ Source: U.S. Census Bureau

³⁰ Source: U.S. Census Bureau

³¹ Source: U.S. Census Bureau

Bruce Raynor, President of the Union of Needle, Trades, Industrial and Textile Employees predicts that an additional 500,000 domestic jobs will be lost if textile quotas, which were set when China entered the WTO, are lifted. In 2001, Wal-Mart brought its international buying division in-house and almost half of Wal-Mart's global sourcing employees work in China. Daniels, Alex, "Suppliers Move Jobs Overseas," Arkansas Democratic – Gazette, November 12, 2003.

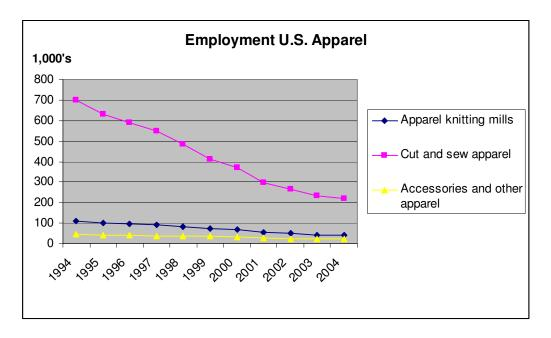


Chart 8 - Employment in US Apparel

Since the late 1990s, and despite spending over \$2 billion annually³³ in capital investments in an effort to modernize and increase productivity, the United States textile sector has experienced an unprecedented wave of plant closings and job losses. In the last six years, the United States has lost some 220,000 textile jobs, fully 33 percent of its entire workforce. The textile industry lost 50,000 jobs in 2003 alone, fully 10 percent of the workforce, jobs which paid an average of between \$11 and \$12 per hour, depending on the position.³⁴ (For apparel, the damage has been even worse, as 347,000 jobs have been lost in the last six years, equal to 55 percent of that workforce.) Using a 50-year timeframe, the 10 percent rate of decline in textiles employment in 2003 was second only to the 13 percent rate the industry suffered in 2001.³⁵

³⁵ Source for all employment data: U.S. Bureau of Labor Statistics

³³ Source: U.S. Census Bureau (industry record for capital expenditures was \$3.4 billion in 1997; because of industry contraction, capital expenditures had dropped to \$2.3 billion in 2001, the most recent year for which figures are available)

³⁴ Source: U.S. Bureau of Labor Statistics

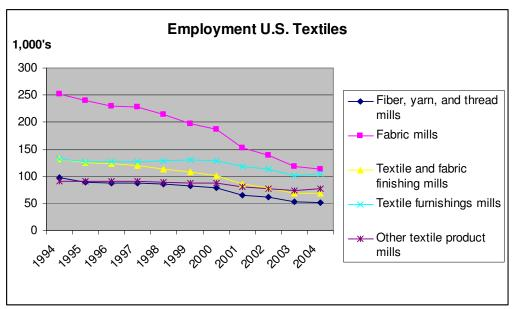


Chart 9 - Employment in U.S. Textiles

By virtually every measure, the textile industry's fortunes continued to suffer in 2003 and did not rebound significantly in 2004, even as the rest of the economy was reported to be recovering. Textile mill shipments fell in 2003 by eight percent to \$39.8 billion and, while they have risen in 2004 by a small percentage, 3.5% over last year, in year-to-date figures through August, they are still 6% lower than the comparable period in 2002. Textile corporate sales also declined in 2003 by three percent to \$47 billion and, while corporate sales are up somewhat in 2004, so far they are still barely three percent above the comparable period in 2002. The Textile Mill workweek throughout 2003 was consistently below that of comparable months in 2002, and for the year the average industry workweek was down by one hour and 36 minutes from 2002. (Although the unadjusted textile mill workweek has rebounded slightly in 2004 to 40.2 hours, this workweek is still below the levels consistently recorded from 1993 through 2000.)³⁸

Also, total fiber consumption on the cotton spinning system, where yarn for most apparel and home furnishings use is produced, fell ten percent in 2003 and through August of this year has fallen by another 12 percent, meaning 2004 will assuredly be the seventh consecutive year in which such consumption has declined.³⁹ The drop in 2003 brought consumption last year to its lowest level since the early 1980's. This contraction in the consumption of raw material is the result of a consolidation which saw the industry lose more than 1,600,000 ring spindles, nearly 300,000 open-end rotors, and 27,000 air-jet positions between year-end 2000 and year-end 2003.⁴⁰ Finally, seasonally adjusted capacity utilization continued to fall in 2003 to 71.8% and has fallen further in the first eight months of 2004 to a year-to-date average of 71.4 percent,

³⁶ Source: U.S. Census Bureau

³⁷ Source: U.S. Census Bureau Quarterly Financial Report

^{38 .}Source: U.S. Bureau of Labor Statistics (NOTE: From 1993 through 2000, the monthly textile mill workweek exceeded 40.2 in 94 months out of 96, the only exceptions being two months adversely affected by severe winter weather in textile producing states)

³⁹ Source: U.S. Census Bureau, M313P (data unadjusted for variation)

⁴⁰ Ibid.

nearly a full percent below the first eight months of 2002 and far below the average mark of 84.3% realized for the years 1995-2000.⁴¹

As imports have risen, the U.S. textile industry has experienced losses in employment and an increased number of plant closings. The charts below show job losses over the past five years in textiles nationally and in key textile producing states, as well as plant closing data:

Table 19 - Textile Job Losses - US

Textile Job Losses Over the Past 5 Years

(Thousands of jobs)

		Change Since:					
	Latest Employment	Over 12 Per		Over 5 Year Period			
	Figures	(June-03)		(June-99)			
		Jobs		Jobs			
	(June 2004)	Lost	Percent	Lost	Percent		
United States Textile Workers:	414.6	-29.9	-6.70%	-199.4	-32.50%		
Alabama	23.8	-1.4	-5.60%	-8.8	-27.00%		
North Carolina	78.9	-10.2	-11.40%	-61.1	-43.60%		
South Carolina	47.8	-1.9	-3.80%	-27.8	-36.80%		
Virginia	12.8	-1.1	-7.9%	-7.1	-35.70%		

Source: U.S. Bureau of Labor Statistics

Textile Plant Closings

(as of July 1, 2004)

	Since Crisis Began								
	2004	2003	2002	2001	2000	1999	1998	1997	(1997 – to date)
United States	21	50	42	116	29	35	26	14	328
- North Carolina	5	24	20	31	14	16	9	6	125
- South Carolina	2	11	5	31	6	5	4	6	70
- Georgia	4	1	1	16	2	4	6	0	34
- Virginia	1	1	3	4	1	3	2	1	16
- Alabama	1	4	1	7	0	0	0	1	14
- All other states	8	9	12	22	6	7	5	0	69

Sources: various media and company reports.

A partial listing of textile plant closings can be found by visiting the following website: http://www.ncto.org/ustextiles/plantclosingsUSA.html

This decline would have been far more pronounced had it not been for a successful transition into an increased outward processing trade. U.S. participation in an outward processing trade

⁴¹ Source: Federal Reserve, "Industrial Production and Capacity Utilization"

has increased substantially over the last 10 years. Increased imports of the subject products from China seriously threaten the continuation of the outward processing trade. 42

According to the U.S. Department of Labor Bureau of Labor Statistics there are 220,000 U.S. workers in the apparel cut and sew industry.

Series Id: CEU3231520001 Not Seasonally Adjusted Super Sector: Manufacturing Industry: Cut and sew apparel

NAICS Code: 3152

Data Type: ALL EMPLOYEES, THOUSANDS

Table 20 - Employees Cut & Sew Apparel

Year	Jan	Feb	Mar	Apr	May	Jun	Jul	Aug	Sep	Oct	Nov	Dec	Annual
1999	472.7	464.7	462.1	454.6	453.2	451.5	435.0	438.6	432.9	428.7	424.1	413.6	444.3
2000	401.8	405.7	409.0	403.9	401.7	404.5	388.6	389.2	385.7	382.3	379.8	369.9	393.5
2001	359.7	361.4	362.3	354.3	348.3	346.3	331.8	320.9	319.2	311.5	304.1	296.4	334.7
2002	286.4	286.8	287.8	284.2	287.0	292.4	281.9	281.9	282.9	278.6	277.3	267.0	282.9
2003	259.6	255.3	255.7	250.2	251.1	251.8	235.4	236.3	236.2	237.2	235.1	231.5	244.6
2004	227.8	232.8	233.4	229.8	231.0	231.1	219.9(p)						

p: preliminary - [SOURCE: U.S. Dept. of Labor Bureau of Labor Statistics]

Those 220,000 apparel workers are employed on all sorts of fabrics for all sorts of garments. Petitioners attempted, but were unable to determine the exact number of workers engaged in the production of the subject products.

2. Threat to Outward Processing Trade

U.S. trade in the subject products has participated in a growing outward processing trade, primarily with Western Hemisphere countries which has been beneficial for all trading partners (Charts 10^{43} and 11).

⁴² See discussion of Preferential trade in section I.2 below.

⁴³ Export data for cut parts are recorded with apparel exports and cannot be broken out separately.

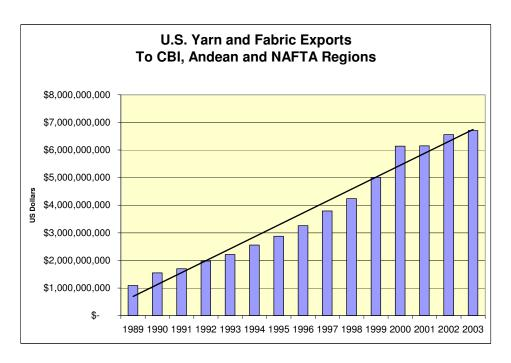


Chart 10 - US Exports in Outward Processing Trade

Source: OTEXA data.

U.S. yarn and fabric exports to Mexico, Canada and the CBI and Andean regions have been in a strong upward trend. Many U.S. textile and apparel manufacturing companies currently have a significant level of participation in the outward processing trade. A December 2003 study conducted jointly by the National Cotton Council and the Jassin-O'Rourke Group⁴⁴ revealed a 2003 U.S. retail market for apparel totaling 25.7 billion SMEs, sourced as follows:

24.9% - apparel made in the U.S. from yarn and fabric made in the U.S.

25.3% - apparel made in the Americas, excluding the U.S.

49.8% - apparel from the rest of the world

At least three-fourths of the yarns and fabrics consumed in apparel made in the Americas (excluding the U.S.) are of U.S. origin. The substantial volume of yarn and fabric production involved in the outward processing part of the trade has been beneficial to the U.S. textile industry.

⁴⁴ Merits of A Free Trade Area of the Americas, December 2003.

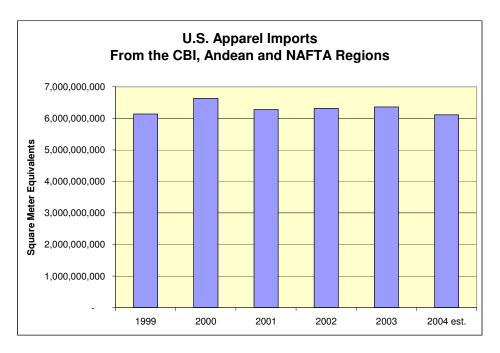


Chart 11 - US Apparel Imports in Connection With Outward Processing Arrangements

In a February 9, 2004, news release announcing findings of its study on Competitiveness of apparel manufacturing, the U.S. International Trade Commission (ITC) underscores the importance of textile safeguard action. The ITC study cites findings of a 2001 study by Avisse and Fouquin (see table reproduced below as Table 12) reflecting a commonly held view of China's dominance of global apparel markets. Asian exporters, led by China, are expected to increase substantially their apparel exports at the expense of other countries and regions, with the biggest losses occurring among Western Hemisphere trading partners of the U.S., many of which are involved in outward processing arrangements with the U.S. industry producing the subject products.

Table 21 - Impact of removing quotas

Likely Impact of Removing Quotas on Apparel Exports

Region	Percent Change
NAFTA	-27
Latin America (Excluding Mexico)	-39
China	87

Source: Avisse, Richard and Michel Fouquin (2001) "Textiles and Clothing, The End of Discriminatory Protection," La Lettre du CEPII, No 198, Feb 2001.

The ITC study cites work by Francois and Spinanger⁴⁵ showing Asia to be the biggest winner from quota removal, with Mexico and Latin America being among the biggest losers. The ITC study, together with findings of numerous other studies, support petitioners' contention that

4

⁴⁵ Francois, Joseph and Dean Spinanger (2001), "With Rags to Riches but Then What? Hong Kong's T & C Industry vs. the ATC and China's WTO Accession," Paper prepared for The Fourth Annual Conference on Global Economic Analysis, Purdue University, West Lafayette, Indiana, June 27-29, 2001.

removal of quotas is an imminent threat to the orderly development of trade. The only way in which this threat can be avoided is through the imposition of a timely safeguard action.

J. ACTION AUTHORIZED UNDER THE AGREEMENT

Action by the United States under paragraph 11.242 of the Report of the Working Party is authorized, warranted and appropriate upon the belief of the United States that there is a threat of market disruption concerning the subject products and that imports from China of the subject products played a role in the threat of market disruption.

The WTO Report of the Working Party—Special Safeguard Authorization provides, in pertinent part, as follows:

"... The Member requesting consultations would provide China, at the time of the request, with a detailed factual statement of reasons and justifications for its request for consultations with current data which, in the view of the requesting Member, showed: (1) the existence or threat of market disruption; and (2) the role of products of Chinese origin in that disruption;..."

K. REQUESTED ACTION

The Committee for the Implementation of Textile Agreements (CITA) is hereby requested to take all appropriate steps in order to avoid market disruption in 2005 with respect to imports from China of such products. Petitioners submit that such market disruption can only be avoided by the imposition of limitations on imports of the subject products from China according to the provisions of Section 11.242 of the Report of the Working Party and the guidelines issued by the Committee for the Implementation of Textile Agreements (68 F.R. 27788 (May 21, 2003).

L. EXHIBITS

Exhibit 1 - Description of Petitioners

Exhibit 2 - HTSUS Codes of articles covered by the applicable category

Exhibit 3 - List of China manufacturers (as complete as possible)

EXHIBIT 1

Description of Petitioners

<u>SEAMS</u> – SEAMS is a not-for-profit association that represents the all U.S.A. soft goods supply chain. It is comprised of manufacturing and contract manufacturing companies, and their suppliers in the sewn products industry. The mission of SEAMS is to work for the promotion of the sewn products industry by keeping members informed about federal issues that could affect them, and by offering members a variety of educational and other programs. SEAMS is headquartered in Columbia, SC. (<u>www.seams.org</u>)

SEAMS represents at least 6 companies that manufacture the subject products in the United States.

<u>The American Manufacturing Trade Action Coalition (AMTAC)</u> – AMTAC is a not-for-profit manufacturing trade association established for the purpose of preserving and creating American manufacturing jobs through the establishment of trade policy and other measures necessary for the U.S. manufacturing sector to stabilize and grow. Its members are involved in a wide variety of manufacturing, including textiles, throughout the United States. Its office is in Washington, DC. (<u>www.amtacdc.org</u>)

<u>National Council of Textile Organizations (NCTO)</u> – NCTO is a not-for-profit trade association established to represent the entire spectrum of the United States textile sector, from fibers to yarns to fabrics to finished products, as well as suppliers in the textile machinery, chemical and other such sectors which have a stake in the prosperity and survival of the U.S. textile sector. Its headquarters is in Washington, DC, and it also maintains an office in Gastonia, NC. (www.ncto.org)

<u>The National Textile Association (NTA)</u> – NTA is a not-for-profit trade association of companies who knit or weave fabrics in the United States, dye, print or otherwise finish fabrics in the United States, or supply fibers, yarns, or other supplies or services to the American textile industry. NTA's office is in Boston, MA. (www.nationaltextile.org)

<u>UNITE HERE!</u> – Formed by a merger in 2004 of UNITE (formerly the Union of Needletrades, Textiles and Industrial Employees) and HERE (Hotel Employees and Restaurant Employees International Union), the union UNITE HERE represents more than 440,000 active members and more than 400,000 retirees throughout North America. UNITE HERE's headquarters are in New York, NY. (<u>www.unitehere.org</u>)

It is difficult for UNITE HERE! to determine the exact number of its members that make the subject products exclusively as it represents numerous contract apparel workers who make all types of apparel, including the subject products. UNITE HERE! has as many as 5,496 members who are engaged in the production of the subject products in the United States on a constant basis.

EXHIBIT 2

HTSUS Codes of articles covered by the applicable category

CATEGORY 447 * M&B WOOL TROUSERS/BREECHES/SHORTS

(Conversion Factor to Square Meters= 15.00; Unit=DOZ)

HTS CODE	DESCRIPTION
6103.21.0030	M/B ENSEMBLES OF TROUSERS ETC OF WOOL, KNIT
6103.23.0010	M/B ENS OF TRSRS ETC OF SYN FIB 23% MORE WOOL, KNIT
6103.41.1010	M/B TROUSERS AND BREECHES OF WOOL, KNIT
6103.41.1020	M/B SHORTS OF WOOL, KNIT
6103.43.1010	M/B TROUSER & BREECHES SYN FIB 23% MORE WOOL, KNIT
6103.43.1020	M/B SHORTS OF SYN FIBERS CONT 23% MORE WOOL, KNIT
6103.49.1010	M/B TROUSER ETC OF ART FIB CONT 23% MORE WOOL, KNIT
6103.49.8012	M/B TROUSERS ETC OF OT TEX MAT SUBJ WOOL RES, KNIT
6203.21.3020	M/B ENSMB/TRS ETC OF WOOL, NOT KNT, WWF DI<=18.5 MIC
6203.21.9020	M/B ENSMB/TRS ETC OF WOOL, NOT KNT, WWF DI>18.5 MICR
6203.23.0020	M/B ENS OF TRSRS ETC OF SYN FIB 36% MORE WOOL, N KT
6203.41.0510	MEN'S TROUSERS & BREECHES OF WOOL, NOT KNIT
6203.41.0520	BOYS' TROUSERS & BREECHES OF WOOL, N KNIT OR CROCH
6203.41.1210	MN TRSRS/BRCHS OF WL, NT KNT, WW W/DI<=18.5 MICRONS
6203.41.1220	BYS TRSR/BRCHS OF WOOL, NT KNT OR CRCH, DI<=18.5MI
6203.41.1810	MN TRSRS/BRCHS OF WL, NT KNT, WW W/DI>18.5 MICRONS
6203.41.1820	BYS TRSR/BRCHS OF WOOL, NT KNT OR CRCH, DI>18.5MIC
6203.41.1830	MN OR BYS SHRTS OF WL, NT KNT OR CRCHT, D>18.5 MICR
6203.43.3010	MEN'S TROUSER & BREECHES SYN FIB>36% WOOL, NT KT
6203.43.3020	BOYS' TROUSER & BREECHES SYN FIB>36% WOOL, NT KT
6203.43.3030	M/B SHORTS OF SYN FIBERS CONT 36% MORE WOOL, NT KT
6203.49.2005	TROUSERS, BREECHES, ETC.,>=36% WL/FAH, ART, KNIT
6203.49.8025	M/B TROUSER ETC OT TEX MTRL SUBJ WOOL RSTRT, NT KT
6211.20.3400	M/B SKI-SUIT TROUSERS & BREECHES WOOL, NOT KNIT
6211.31.0010	M/B TRACK SUIT TROUSERS OF WOOL, NOT KNIT OR CROCH

Ехнівіт 3

List of China manufacturers (as complete as possible)

The attached list was compiled using the best available information. Petitioners cannot be certain this list is complete.

CHINESE WOOL TROUSER MANUFACTURERS

Source: China Commodity Net http://ccn.mofcom.gov.cn/cbg/zgsp/zgsp en.html

	JIANGSU HUIFENG CASHMERE CO., LTD.	
PostCode:	225500	
Address:	ECONOMIC DEVELOPMENT ZONE, JIANGYAN, JIANGSU, CHINA	
Management Nature:	Manufacturer	
Operating rights of Import & Export:	YES	
Establishment:	January ,1985	
Number of Employees:	1600persons	
Capital:		
Last Year Exports:		
Name of Sell Manager:	Jiang Hongbin	
Duty:	Legal Representative	
Tel:	0523-5803918	
Fax:	0523-8816010 0523-8816111	
E-mail:	jshf.jy@public.tz.js.cn	
Website:	www.kaisimei.com	
Overseas Office:		
City:		
Business Activity:	Woolen textile	
Parent Company:		
Products:	BLENDED ANGORA YARN CARDED WOOLEN YARN CASHMERE OVERCOAT CASHMERE TOPS CASHMERE YARN COMBED NO-KNOT YARN COTTON/CASHMERE BLENDED YARN KNITTED CASHMERE CLOTHES KNITTED WOOLEN SWEATER KNITTED WOOLEN UNDERWEAR MERINO WOOL TROUSERS PURE CASHMERE CARDIGAN PURE CASHMERE JACKET PURE CASHMERE SCARF PURE CASHMERE TROUSERS PURE CASHMERE TROUSERS PURE CASHMERE BLENDED YARN SLUB RAISED PILE OVERCOAT CLOTH SLUB SEQUENCE PILE OVERCOAT CLOTH SUPER THIN WOOL TOP WOOL/CASHMERE BLENDED YARN WORSTED GABARDINE	

ZHEJIANG JINWEI TEXTILE CO., LTD.	
PostCode:	322000
Address:	NO.53, 2/F, KNITWEAR MARKET, YIWU, ZHEJIANG, CHINA
Management Nature:	Manufacturer Franchiser
Operating rights of Import & Export:	NO
Establishment:	
Number of Employees:	80persons

Capital:	
Last Year Exports:	
Name of Sell Manager:	Mao Jinping
Duty:	Chairman of the Board
Tel:	0579-5418379 0579-3594470
Fax:	
E-mail:	
Website:	
Overseas Office:	
City:	
Business Activity:	Silk stockings, Cotton socks, Wool trousers
Parent Company:	
Products:	CHILDREN'S SILK STOCKINGS COTTON SOCKS MEN'S SILK SOCKS WOMEN'S SILK STOCKINGS WOOL TROUSERS

	ZHEJIANG BUSEN GROUP CO., LTD.	
PostCode:	311811	
Address:	BUSEN ROAD, FENGQIAO TOWN, ZHUJI, ZHEJIANG, CHINA	
Management Nature:	Manufacturer Franchiser	
Operating rights of Import & Export:	YES	
Establishment:	November ,1993	
Number of Employees:	3060persons	
Capital:	RMB6668(ten thousand)	
Last Year Exports:	RMB2500(ten thousand)	
Name of Sell Manager:	Wu Yongjie	
Duty:	Manager of Foreign Trade Dept.	
Tel:	0575-7046281 0575-7049155	
Fax:	0575-7040929	
E-mail:	busen@mail.sxptt.zj.cn	
Website:	www.busen-group.com	
Overseas Office:		
City:		
Business Activity:	Shirt, Trousers, Neck-tie, T-shirt, Suit.	
Parent Company:		
Products:	100% COTTON MERCERIZED T-SHIRT 100% COTTON RAYON T-SHIRT 100% COTTON T-SHIRT 100% COTTON T-SHIRT ANORAK BLOUSE BODY WARMER CHILDREN'S GARMENTS CHINESE LADIES'DRESS COAT COATS COTTON SHIRT COTTON WRINKLE-FREE TROUSERS FUR CLOTHING GYMNASTICS CLOTHES	

HATS & CAPS HOSIERIES JACKETS KNITTED GARMENT LEATHER BELT MEN'S WESTERN-STYLE SUITS OVERALL PANTIES POLYESTER JACQUARD NECK-TIE POLYESTER PRINTING NECK-TIE PURE SILK JACQUARD NECK-TIE PURE SILK PRINTING NECK-TIE PYJAMAS RAMIE SHIRT SPORTS SHOES SWIM-SUIT T/C SHIRT T/C T-SHIRT T/C TROUSERS T/R SHIRT T/R TROUSERS TROUSERS UNDER WEAR WATERPROOF CLOTHES WOOL TROUSERS

ZAOZHUANG HUAXIN KNITWEAR CO., LTD.	
PostCode:	277117
Address:	XIANTAI EAST ROAD, ZAOZHUANG, SHANDONG, CHINA
Management Nature:	Manufacturer
Operating rights of Import & Export:	YES
Establishment:	December ,1995
Number of Employees:	650persons
Capital:	RMB80(ten thousand)
Last Year Exports:	
Name of Sell Manager:	Wang Shuhua
Duty:	General Manager
Tel:	0632-3711082 0632-3711542
Fax:	0632-3711183
E-mail:	
Website:	www.zzhxzz.com
Overseas Office:	
City:	
Business Activity:	Bleaching and dyeing knitting cloth, Knitting underclothes, T-shirt, Elasticity culottes, Cotton woolen skirt & trousers, Wool skirt & trousers, Garments.
Parent Company:	
Products:	BLEACHING AND DYEING KNITTING CLOTH COTTON WOOLEN SKIRT COTTON WOOLEN TROUSERS ELASTICITY CULOTTES KNITTING UNDERCLOTHES PURE COTTON KNITTED FABRIC SWEATER T-SHIRT WOOL TROUSERS

INNER MONGOLIA MUWANG LIVESTOCK PRODUCT JOINT-STOCK CO., LTD	
PostCode:	010030
Address:	NO. 10, YINGFANGDAO STREET, HUIMIN DISTRICT, HUHEHAOTE, INNER MONGOLIA, CHINA
Management Nature:	Manufacturer
Operating rights of Import & Export:	YES
Establishment:	January ,1999
Number of Employees:	
Capital:	
Last Year Exports:	
Name of Sell Manager:	Zhang Linlong
Duty:	President
Tel:	0471-6670179 0471-6670776
Fax:	0471-6965179
E-mail:	muwang@muwanggroup.com.cn
Website:	muwanggroup.com.cn
Overseas Office:	
City:	
Business Activity:	Wool clothes, Cashmere clothes, Leather.
Parent Company:	
Products:	CAMEL SKIN CASHMERE SCARF CASHMERE SWEATER CASHMERE TROUSERS CATTLE HIDE PASHMINA TWEED SHEEPSKIN VELVET SWEATER WOOL SWEATER WOOL TROUSERS

SHANXI WOOL TOPMAKER WOOL DEPARTMENT	
PostCode:	030031
Address:	NO.180 JINYANG ST., BEIYING, TAIYUAN, SHANXI, CHINA
Management Nature:	Manufacturer
Operating rights of Import & Export:	NO
Establishment:	January ,1994
Number of Employees:	96persons
Capital:	
Last Year Exports:	
Name of Sell Manager:	Zhang Lianwen
Duty:	General Manager
Tel:	0351-7122732
Fax:	
E-mail:	
Website:	
Overseas Office:	
City:	
Business Activity:	Wool sweater

Parent Company:	
Products:	HAND-KNITTED SWEATER WOOL SWEATER WOOL TROUSERS

WUWEI SWEATER FACTORY	
PostCode:	733000
Address:	NO. 69, PARK ROAD OF WEST AVENUE, LIANGZHOU DIST., WUWEI, GANSU, CHINA
Management Nature:	Manufacturer
Operating rights of Import & Export:	NO
Establishment:	January ,1988
Number of Employees:	100persons
Capital:	
Last Year Exports:	
Name of Sell Manager:	Zhang Yongnian
Duty:	General Manager
Tel:	0935-2212995
Fax:	0935-2212995
E-mail:	
Website:	
Overseas Office:	
City:	
Business Activity:	Wool sweater.
Parent Company:	
Products:	CAMEL'S HAIR SWEATER CATTLE'HAIR SWEATER KNITTED WOOL SWEATER WOOL TROUSERS

QINGDAO ZHONGDA GROUP STOCK O., LTD.	
PostCode:	266031
Address:	NO.5, JIADING ROAD, SIFANG DISTRICT, QINGDAO, SHANDONG, CHINA
Management Nature:	
Operating rights of Import & Export:	NO
Establishment:	January ,1979
Number of Employees:	2000persons
Capital:	
Last Year Exports:	
Name of Sell Manager:	Ge Shuhuan
Duty:	General Manager
Tel:	0532-3750277
Fax:	0532-3717112
E-mail:	qdzzg@public.qd.sd.cn
Website:	
Overseas Office:	
City:	

Business Activity:	Knitted underwear.
Parent Company:	
	COTTON-WOOL BRIEFS COTTON-WOOL LONG GOWN COTTON-WOOL SHORT GOWN COTTON-WOOL TROUSERS ELASTIC BRIEFS ELASTIC EIGHT-TENTHS-LONG SLEEVE ELASTIC LONG GOWN ELASTIC SHORT GOWN ELASTIC TROUSERS ELASTIC TROUSERS ELASTIC VEST SWEAT CLOTH BRIEFS SWEAT CLOTH SHORT GOWN

SHOUGUANG CHUNGUANG TEXTILE CO., LTD.	
PostCode:	262724
Address:	HOUZHEN, SHOUGUANG, SHANDONG, CHINA
Management Nature:	Manufacturer
Operating rights of Import & Export:	YES
Establishment:	August ,1986
Number of Employees:	2000persons
Capital:	RMB12000(ten thousand)
Last Year Exports:	RMB16000(ten thousand)
Name of Sell Manager:	Liu Wenyan
Duty:	President
Tel:	0536-5391888
Fax:	0536-5391688
E-mail:	
Website:	www.chunguanglei.com
Overseas Office:	
City:	
Business Activity:	Knitted fabric, Cotton yarn, Flaxen grey yarn, Natural color cotton yarn, Polypr opylene short-staple fibre, Spandex fasciated yarn.
Parent Company:	
Products:	AUTUMN CLOTHES BLACK DACRON SPUN YARN BRIEFS FOR TIGHTENING WAIST COTTON WOOL TROUSERS COTTON/DACRON FLAX REEL YARN CRUDE WHITE COTTON TYPE POLYPROPYLENE FIBRE CULTURAL SHIRT DACRON SPUN YARN FULL COTTON BROWN REEL YARN FULL COTTON FINE COMBED SELF-BOBBIN PRODUCT FULL COTTON FLAX GREY REEL YARN HIGH-COLLAR SHIRT JINGLUN SPUN YARN PAJAMAS PURE COTTON FLAX GREY YARN ROUGH COTTON WOOL FABRIC ROUGH SWEAT FABRIC T-SHIRT T/C FLAX GREY REEL YARN VEST WHITENED COTTON TYPE POLYPROPYLENE FIBRE

WOOL TYPE BRIGHT RED POLYPROPYLENE FIBRE
WOOL TYPE CRUDE WHITE POLYPROPYLENE FIBRE
WOOL TYPE ORANGE POLYPROPYLENE FIBRE
WOOL TYPE WHITENED POLYPROPYLENE FIBRE

HAIMEN JIACHENG GARMENTS MAKING CO., LTD.	
PostCode:	226142
Address:	BEICHEKOU, CHANGLE TOWN, HAIMEN, JIANGSU, CHINA
Management Nature:	Manufacturer
Operating rights of Import & Export:	NO
Establishment:	January ,1998
Number of Employees:	208persons
Capital:	
Last Year Exports:	
Name of Sell Manager:	Shi Yongbiao
Duty:	General Manager
Tel:	0513-2682555
Fax:	0513-2685800
E-mail:	
Website:	
Overseas Office:	
City:	
Business Activity:	Woollen sweater, Wool trousers, T shirt
Parent Company:	
Products:	T SHIRT WOOL TROUSERS WOOLLEN SWEATER

W	WEIHAI TIANYILONG NANOMETER SCIENCE AND TECHNOLOGY DEVELOPMENT CO., LTD.	
PostCode:	264209	
Address:	3/F, HAIKANG MANSION, WEIHAI, SHANDONG, CHINA	
Management Nature:	Manufacturer	
Operating rights of Import & Export:	NO	
Establishment:		
Number of Employees:	850persons	
Capital:		
Last Year Exports:		
Name of Sell Manager:	Liang Xiuning	
Duty:	General Manager	
Tel:	0631-5620950	
Fax:	0631-5627083	
E-mail:		
Website:	www.tianlong-china.com	

Overseas Office:	
City:	
Business Activity:	Nanometer product
Parent Company:	
Products:	MAN'S NANOMETER LONG SLEVE SHIRT MAN'S NANOMETER PANTIES MAN'S NANOMETER SHORT SLEEVE SHIRT NANOMETER ANTISESIS PRODUCT NANOMETER ANTISESIS PRODUCT NANOMETER BED SHEET NANOMETER BED SHEET NANOMETER BED SHEET NANOMETER BED SHEEF NANOMETER BERASSIERE NANOMETER CHECK SKIRT NANOMETER COTTON TROUSERS NANOMETER COTTON TROUSERS NANOMETER COTTON TROUSERS NANOMETER DOUBLE-PERSON QUILT NANOMETER POUBLE-PERSON QUILT NANOMETER FACIAL MASK NANOMETER FACIAL MASK NANOMETER FACIAL MASK NANOMETER FLAT-FOOT PANTIES NANOMETER GLOVE NANOMETER BINGER NANOMETER SINGLE NANOMETER INSPARED YARN NANOMETER INSPARED YARN NANOMETER NISPARED YARN NANOMETER MASK NANOMETER MATTRESS NANOMETER MEDICAL HEALTH CARE PILLOW NANOMETER PANTIES NANOMETER PANTIES NANOMETER PRINTED SKIRT NANOMETER PRINTED SKIRT NANOMETER PRINTED SKIRT NANOMETER SINGLE-PERSON QUILT NANOMETER SUNGLE-PERSON QUILT NANOMETER SINGLE-PERSON QUILT NANOMETER SUNGLE-PERSON QUILT NANOMETER SU

ZHUHAI YIXING KNITTING CO., LTD.	
PostCode:	519085
Address:	GUANTANG VILLAGE, JINDING TOWN, ZHUHAI, GUANGDONG, CHINA
Management Nature:	
Operating rights of Import & Export:	YES
Establishment:	January ,1990
Number of Employees:	80persons
Capital:	
Last Year Exports:	
Name of Sell Manager:	Huang Huaqiang
Duty:	

Tel:	0756-3381320
Fax:	0756-3381796
E-mail:	
Website:	
Overseas Office:	
City:	
Business Activity:	Wool sweater, Trousers.
Parent Company:	
Products:	WOOL SWEATER WOOL TROUSERS

DOUMEN XINGLONG WEAVING AND DYEING CO., LTD.	
PostCode:	519100
Address:	NO.28, LONGJING EAST ROAD, JING'AN TOWN, DOUMEN DISTRICT, ZHUHAI, GUANGDONG, CHINA
Management Nature:	Manufacturer
Operating rights of Import & Export:	NO
Establishment:	January ,1994
Number of Employees:	100persons
Capital:	
Last Year Exports:	
Name of Sell Manager:	Hong Hui
Duty:	Manager
Tel:	0756-5530122
Fax:	0756-5530122
E-mail:	
Website:	
Overseas Office:	
City:	
Business Activity:	Knitted wool sweater.
Parent Company:	
Products:	KNITTED WOOL SWEATER WOOL TROUSERS

	ZHUHAI ZHUOFU COSTUME CO., LTD.	
PostCode:	519000	
Address:	NO.63 EAST RENMIN ROAD, ZHUHAI, GUANGDONG, CHINA	
Management Nature:	Manufacturer	
Operating rights of Import & Export:	NO	
Establishment:	January ,1996	
Number of Employees:	100persons	
Capital:		
Last Year Exports:		
Name of Sell Manager:	Zhang Cuihua	
Duty:		

Tel:	0756-8618615
Fax:	0756-8618920
E-mail:	
Website:	
Overseas Office:	
City:	
Business Activity:	Sport clothes
Parent Company:	
Products:	CHEMICAL FIBRE SHIRTS CLOTHING DAILY GENERAL MERCHANDISE FABRICS FINE SPINNED SHIRTS KNITTED T-SHIRT PURE COTTON SHIRTS PURE-WOOL TROUSERS SILK TIE SPORTS CLOTHING TEXTILE WOOLEN SUITS

I	DONGGUAN XINMA WOOLEN FASHIONABLE DRESS CO., LTD.	
PostCode:	523797	
Address:	XINMALIAN ADMINISTRATIVE ZONE, DALNG TOWN, DONGGUAN, GUANGDONG, CHINA	
Management Nature:	Manufacturer	
Operating rights of Import & Export:	YES	
Establishment:	January ,1992	
Number of Employees:	286persons	
Capital:		
Last Year Exports:		
Name of Sell Manager:	Liang Yao	
Duty:	Manager	
Tel:	0769-3313441	
Fax:	0769-3314216	
E-mail:		
Website:		
Overseas Office:		
City:		
Business Activity:	Wool trousers, Wool coat, Sweater.	
Parent Company:		
Products:	SWEATERS WOOL COAT WOOL TROUSERS	

TIANJIN SYNTHETIC FIBRE FACTORY	
PostCode:	300400
Address:	NO.332, JINGJIN HIGHWAY, BEICHEN DISTRICT, TIANJIN, CHINA
Management Nature:	Manufacturer
Operating rights of Import &	NO

Parent Company: ADHESIVE BROC COTTON AND BR FAR INFRARED B FAR INFRARED C FAR INFRARED C FAR INFRARED C	usand)
Number of Employees: 1587persons Capital: RMB32000(ten thouse the content of the	usand)
Capital: RMB32000(ten thou Last Year Exports: Name of Sell Manager: Li Wei Duty: Factory Director Tel: 022-26390245 Fax: 022-26393767 E-mail: tishcxwc@public.tp Website: www.tjsff.com Overseas Office: City: Business Activity: Chemical fiber prod Parent Company: ADHESIVE BROC COTTON AND BR FAR INFRARED OF F	usand)
Last Year Exports: Name of Sell Manager: Duty: Factory Director Tel: 022-26390245 Fax: 022-26393767 E-mail: tjshcxwc@public.tp Website: www.tjsff.com Overseas Office: City: Business Activity: Chemical fiber prod Parent Company: ADHESIVE BROC COTTON AND BR FAR INFRARED OF FAR	usand)
Name of Sell Manager: Li Wei Duty: Factory Director Tel: 022-26390245 Fax: 022-26393767 E-mail: tjshcxwc@public.tp Website: www.tjsff.com Overseas Office: City: Business Activity: Chemical fiber prod Parent Company: ADHESIVE BROC COTTON AND BR FAR INFRARED B FAR INFRARED C	
Duty: Factory Director Tel: 022-26390245 Fax: 022-26393767 E-mail: tishcxwc@public.tp Website: www.tjsff.com Overseas Office: City: Business Activity: Chemical fiber prod Parent Company: ADHESIVE BROC COTTON AND BR FAR INFRARED OF FAR INFRARED O	
Tel: 022-26390245 Fax: 022-26393767 E-mail: tjshcxwc@public.tp Website: www.tjsff.com Overseas Office: City: Business Activity: Chemical fiber prod Parent Company: ADHESIVE BROC COTTON AND BR FAR INFRARED B FAR INFRARED C FAR INFRARED C FAR INFRARED C FAR INFRARED C	
Fax: 022-26393767 E-mail: tjshcxwc@public.tp Website: www.tjsff.com Overseas Office: City: Business Activity: Chemical fiber prod Parent Company: ADHESIVE BROC COTTON AND BR FAR INFRARED B FAR INFRARED C FAR INFRARED C FAR INFRARED C FAR INFRARED C	
E-mail: tishexwe@public.tp Website: www.tjsff.com Overseas Office: City: Business Activity: Chemical fiber prod Parent Company: ADHESIVE BROC COTTON AND BR FAR INFRARED B FAR INFRARED C FAR INFRARED C FAR INFRARED C FAR INFRARED C	
Website: www.tjsff.com Overseas Office: City: Business Activity: Chemical fiber prod Parent Company: ADHESIVE BROC COTTON AND BR FAR INFRARED B FAR INFRARED C FAR INFRARED C FAR INFRARED C	
Overseas Office: City: Business Activity: Chemical fiber prod Parent Company: ADHESIVE BROC COTTON AND BR FAR INFRARED B FAR INFRARED C FAR INFRARED C FAR INFRARED C	t.tj.cn
Overseas Office: City: Business Activity: Chemical fiber prod Parent Company: ADHESIVE BROC COTTON AND BR FAR INFRARED B FAR INFRARED C FAR INFRARED C FAR INFRARED C	
City: Business Activity: Chemical fiber prod Parent Company: ADHESIVE BROC COTTON AND BR FAR INFRARED B FAR INFRARED C FAR INFRARED C FAR INFRARED C	
Business Activity: Chemical fiber prod Parent Company: ADHESIVE BROC COTTON AND BR FAR INFRARED B FAR INFRARED C FAR INFRARED C FAR INFRARED C	
Parent Company: ADHESIVE BROC COTTON AND BR FAR INFRARED B FAR INFRARED C FAR INFRARED C FAR INFRARED C	luct, Chemical fiber raw material, Functional health dress and ornament product
ADHESIVE BROC COTTON AND BR FAR INFRARED B FAR INFRARED C FAR INFRARED C	naci, chemical noci raw material, i unctional ficatul dress and ornament product
FAR INFRARED C FAR INFRARED C FAR INFRARED C	ADE FUNCTIONAL YARN OCADE FUNCTIONAL YARN RIFES
FAR INFRARED OF FAR INFRARED INFARED INFARED INFARED INFARED INFARITION INFARED INFARE	RRIEFS COTTON-WADDED TROUSERS COVERED PILLOW GIRL'S PANTIES GIRL'S SUIT GIRL'S VEST GEALTH CARE CARD ACQUARD AUTUMN SUIT ENEEPAD MAGNET THERAPY PILLOW MEN'S AUTUMN SUIT MEN'S WOOL TROUSERS QUARE BODY-BEAUTIFYING SUIT TRAIGHT ANGLE TROUSERS VAIST PAD WOMEN'S AUTUMN SUIT VOMEN'S LONG-SLEEVE COOLING LINEN SHIRT WOMEN'S WOOL TROUSERS WOOLEN GLOVES WERING YARN TING GRANULE KWN YARN AMENT ICTIONAL FILAMENT ICTIONAL SHORT THREAD ICTIONAL STRETCH TEXTURED YARN
POLYAMIDE STR	

GUANGZHOU BAICHENG KNITTED WOOL GARMENT CO., LTD.	
PostCode:	510460
Address:	SHILONGXU NORTH STREET, SHENSHAN TOWN, BAIYUN DISTRICT, GUANGZHOU,GUANGDONG, CHINA
Management Nature:	Manufacturer

0	
Operating rights of Import & Export:	YES
Establishment:	January ,1992
Number of Employees:	126persons
Capital:	
Last Year Exports:	
Name of Sell Manager:	Mai Ziru
	Manager
Tel:	020-36356541
	020-36356626
E-mail:	
Website:	
Overseas Office:	
City:	
Business Activity:	Garments
Parent Company:	
	GARMENTS
Products:	SWEATER
	WOOL TROUSERS
	BEIJING SHUNYI DISTRICT GAOLIYING WOOLEN MILL
PostCode:	
Address:	4TH VILLAGE, GAOLIYING TOWN, SHUNYI DIST., BEIJING, CHINA
Management Nature:	Manufacturer
Operating rights of Import & Export:	NO
Establishment:	January ,1976
Number of Employees:	1000persons
Capital:	
Last Year Exports:	2388(ten thousand)
Name of Sell Manager:	Qin Shiwang
	Manager
	010-69455276
	010-69455944
E-mail:	
Website:	
Overseas Office:	
City:	
	Wool sweater, Cashmere sweater, Angora sweater
Parent Company:	
Products:	ANGORA SWEATER CASHMERE SWEATER SWEATER WOOL SKIRT WOOL SWEATER WOOL TROUSERS

BELJING YALONG WOOL SWEATER FACTORY	
PostCode:	102100
Address:	NO.14, GUISHUI NANJIE, YANQING, BEIJING, CHINA

No.	No. C.
Management Nature:	
Operating rights of Import & Export:	NO
Establishment:	January ,1987
Number of Employees:	400persons
Capital:	RMB50(ten thousand)
Last Year Exports:	2725(ten thousand)
Name of Sell Manager:	Yang Shuhai
Duty:	Factory Director
Tel:	010-61131881
Fax:	010-81193956
E-mail:	sgf70@sohu.com
Website:	www.longqingxia.com.cn
Overseas Office:	
City:	
Business Activity:	Cashmere sweater, Wool trousers
Parent Company:	
Products:	CASHMERE SWEATER WOOL TROUSERS

HUBEI YINZHU KNITTING FACTORY	
PostCode:	433000
Address:	NO. 3, QINGYU HU, XIANTAO, HUBEI, CHINA
Management Nature:	Manufacturer
Operating rights of Import & Export:	NO
Establishment:	January ,1979
Number of Employees:	1200persons
Capital:	
Last Year Exports:	3571(ten thousand)
Name of Sell Manager:	Luo Yuanming
Duty:	Manager
Tel:	0728-3222680
Fax:	0728-3222680
E-mail:	
Website:	
Overseas Office:	
City:	
Business Activity:	Garment
Parent Company:	
Products:	COTTON VEST COTTON WOOLEN SHIRT COTTON-WOOL TROUSERS DOUBLE SIDE KNITTED GREY CLOTH SINGLE SIDE KNITTED GREY CLOTH SINGLE-SIDED CLOTH TROUSERS SKIRT SUITS T-SHIRT

JIAOZUO KNITTING FACTORY	
PostCode:	454000
Address:	NO. 52, MINZHU MID. RD., JIAOZUO, HENAN, CHINA
Management Nature:	Manufacturer
Operating rights of Import & Export:	NO
Establishment:	January ,1971
Number of Employees:	400persons
Capital:	RMB800(ten thousand)
Last Year Exports:	1176(ten thousand)
Name of Sell Manager:	Chen Zhenzhao
Duty:	
Tel:	0391-2924319 0391-2923296
Fax:	0391-2909668 0391-2924355
E-mail:	
Website:	
Overseas Office:	
City:	
Business Activity:	Garment.
Parent Company:	
Products:	COTTON/WOOL TROUSERS KNITTED GARMENT PANTIES POLO-SHIRT

YANCHENG YANFU SWEATER FACTORY	
PostCode:	224002
Address:	NO. 81, HUANGHAI EAST RD., YANCHENG, JIANGSU, CHINA
Management Nature:	Manufacturer
Operating rights of Import & Export:	NO
Establishment:	January ,1982
Number of Employees:	120persons
Capital:	RMB23(ten thousand)
Last Year Exports:	500(ten thousand)
Name of Sell Manager:	Gong Mingluan
Duty:	
Tel:	0515-8335868
Fax:	
E-mail:	
Website:	
Overseas Office:	
City:	
Business Activity:	Sweater.
Parent Company:	
Products:	FULL WOOL WORSTED SWEATER WOOL TROUSERS WOOL VEST

JINGZHOU NO. 3 KNITTING FACTORY	
PostCode:	434000
Address:	NO. 37 HONGMEN ROAD, SHASHI DIST., JINGZHOU, HUBEI, CHINA
Management Nature:	Manufacturer
Operating rights of Import & Export:	NO
Establishment:	January ,1966
Number of Employees:	283persons
Capital:	
Last Year Exports:	175(ten thousand)
Name of Sell Manager:	Wen Deguo
Duty:	Factory Director
Tel:	0716-8212037
Fax:	
E-mail:	
Website:	
Overseas Office:	
City:	
Business Activity:	Knitted garment
Parent Company:	
Products:	COTTON-WOOL SWEATER COTTON-WOOL TROUSERS JERSEY SHIRTS JERSEY TROUSERS SINGLE SIDE FABRIC TROUSERS SINGLE-SIDE FABRIC SHIRTS STRETCH FABRIC SHIRTS STRETCH FABRIC TROUSERS

NANJING NO. 2 KNITTED UNDERWEAR FACTORY	
PostCode:	211500
Address:	NO. 129, BEIWAI ST., LIUHE, JIANGSU, CHINA
Management Nature:	
Operating rights of Import & Export:	NO
Establishment:	January ,1968
Number of Employees:	300persons
Capital:	
Last Year Exports:	
Name of Sell Manager:	Mr. Ding
Duty:	Factory Director
Tel:	025-7758329
Fax:	
E-mail:	
Website:	
Overseas Office:	
City:	
Business Activity:	Knitwear.

Parent Company:	
Products:	ADULT'S NITRILON/SILK SOCKS CHILDREN'S NITRILON/SILK SOCKS CHILDREN'S PRINTED SWEATER CHILDREN'S PRINTED TROUSERS COMBED REFINED BLEACHED AND PRINTED STRETCH SWEATER COMBED REFINED BLEACHED AND PRINTED SWEATER COMBED REFINED BLEACHED AND PRINTED TROUSERS KNITTED UNDERWEAR NITRILON SWEATER NITRILON TROUSERS NITRILON TROUSERS NITRILON/COTTON INTERWOVEN SWEATER NITRILON/COTTON STRETCH SWEATER PRINTED COTTON/WOOL SWEATER PRINTED COTTON/WOOL TROUSERS

FUDING YOUYI KNITTING MILL	
PostCode:	355209
Address:	QINQI TOWN, FUDING, FUJIAN, CHINA
Management Nature:	Manufacturer
Operating rights of Import & Export:	NO
Establishment:	January ,1995
Number of Employees:	
Capital:	
Last Year Exports:	
Name of Sell Manager:	Zhang Zhansheng
Duty:	Factory Director
Tel:	0593-7261127
Fax:	0593-7261127
E-mail:	
Website:	
Overseas Office:	
City:	
Business Activity:	Pure cotton knitted underwear
Parent Company:	
Products:	CHEMICAL FIBER BLENDED INTERWOVEN GARMENTS CHILDREN'S PRINTED WEAR PURE COTTON KNITTED UNDERWEAR THICKENED COTTON-WOOL TROUSERS THICKENED WOOL SWEATER

SHANDONG RESOURCES IMPORT AND EXPORT CO., LTD.	
PostCode:	266001
Address:	A, B, C, 12/F, UNITED MANSION, NO. 9, NANJING ROAD, QINGDAO, SHANDONG, CHINA
Management Nature:	Manufacturer Franchiser
Operating rights of Import & Export:	YES
Establishment:	
Number of Employees:	30persons
Capital:	

Last Year Exports:	
Name of Sell Manager:	Li Wei
Duty:	Business Dept. No.2 Manager
Tel:	0532-5753270 0532-5753276
Fax:	0532-5753280 0532-5753280
E-mail:	nancy5918@sina.com
Website:	
Overseas Office:	
City:	
Business Activity:	Chemical fiber product, Pure cotton product.
Parent Company:	
Products:	APRON BATH TOWEL BED SHEET BEDCOVER CHEMICAL FIBER BED SHEET DENIM DECORATIVE CLOTH DENIM GARMENTS DIAPER FLOOR TOWEL GLOVES HANDKERCHIEF HAT KNITTED GREY CLOTH KNITTED UNDERWEAR MATTRESS COVER NAPKIN QUILT COVER RAG RAG RUB-BACK COVER SCARF SCARF SCARF SCARF SCARF SCARF SCHEN SOUCK SQUARE TOWEL TOWEL TOWEL TOWEL TOWELLING TOWELLING COVERLET TRAVELLING BAG VEST WOOL WOOL BLANKET

SHANGHAI SUNJAZZ ENTERPRISE DEVELOPMENT CO., LTD.	
PostCode:	200023
Address:	D BLOCK, 18/F, NO.468, XIETU ROAD, XUHUI DIST., SHANGHAI, CHINA
	Manufacturer Franchiser
Operating rights of Import & Export:	NO
Establishment:	
Number of Employees:	
Capital:	
Last Year Exports:	
Name of Sell Manager:	Gong Yihui
Duty:	Chairman of the Board

Tel:	021-63032769 021-63056694
Fax:	
E-mail:	sunjazz@china.com
Website:	www.sunjazz.com
Overseas Office:	
City:	
Business Activity:	Underwear
Parent Company:	
Products:	BEACH PANTS CHILDREN'S GARMENTS COTTON-WOOL TROUSERS KNITTED GREY CLOTH LONG SLEEVE SHIRTS T-SHIRTS UNDER WEAR

YANGZHOU RAINBOW KNITTING GROUP	
PostCode:	225003
Address:	NO. 433, XIANDU RD., YANGZHOU, JIANGSU, CHINA
Management Nature:	Manufacturer
Operating rights of Import & Export:	YES
Establishment:	January ,1958
Number of Employees:	1159persons
Capital:	RMB2025(ten thousand)
Last Year Exports:	9028(ten thousand)
Name of Sell Manager:	Mr. Duan
Duty:	Manager
Tel:	0514-7234737
Fax:	0514-7231017
E-mail:	yz.ch@public.yz.js.cn
Website:	www.china-rainbow.com
Overseas Office:	
City:	
Business Activity:	Knitwear
Parent Company:	
Products:	COTTON JERSEY TROUSER COTTON RETICULATED JERSEY TROUSERS KNITTED UNDERWEAR POLYESTER-COTTON-WOOL TROUSERS T-SHIRT T/C RETICULATED T-SHIRT WINCEYETTE JERSEY TROUSERS

SHANGHAI JINHUI KNITTING CO., LTD.	
PostCode:	201404
Address:	NO. 93, QIJIN ROAD, JINHUI TOWN, FENGXIAN, SHANGHAI, CHINA
Management Nature:	Manufacturer Franchiser
Operating rights of Import & Export:	NO

Establishment:	January ,1978
Number of Employees:	362persons
Capital:	RMB1098(ten thousand)
Last Year Exports:	1013(ten thousand)
Name of Sell Manager:	Ms. Dong
Duty:	
Tel:	021-57481398
Fax:	021-57481401
E-mail:	
Website:	
Overseas Office:	
City:	
Business Activity:	Wool sweater, Wool trousers, Nitrilon sweater, Shetland wool sweater
Parent Company:	
Products:	NITRILON SWEATER SHETLAND WOOL SWEATER WOOL SWEATER WOOL TROUSERS

SHANGHAI DALIAN WOOL SWEATER CO., LTD.	
PostCode:	201202
Address:	NO. 915, SIXIN ROAD, JICHANG TOWN, PUDONG NEW AREA, SHANGHAI, CHINA
Management Nature:	Manufacturer
Operating rights of Import & Export:	NO
Establishment:	January ,1972
Number of Employees:	550persons
Capital:	RMB896(ten thousand)
Last Year Exports:	1193(ten thousand)
Name of Sell Manager:	
Duty:	
Tel:	021-68961272
Fax:	021-50530031
E-mail:	
Website:	
Overseas Office:	
City:	
Business Activity:	Wool sweater
Parent Company:	
Products:	ANGORA SWEATER ANIMAL WOOL SWEATER COTTON THREAD SWEATER NITRILON WOOL SWEATER SCARF WOOL SWEATER WOOL TROUSERS

CHANGSHU HUAWEI SWEATER WEAVING CO., LTD.	
PostCode: 215536	

Address:	WUSHI, XINGANG TOWN, CHANGSHU, JIANGSU, CHINA
Management Nature:	Manufacturer
Operating rights of Import & Export:	NO
Establishment:	January ,2000
Number of Employees:	100persons
Capital:	
Last Year Exports:	
Name of Sell Manager:	Gu Weiming
Duty:	General Manager
Tel:	0512-52651998
Fax:	0512-52655006
E-mail:	
Website:	
Overseas Office:	
City:	
Business Activity:	Sweater.
Parent Company:	
Products:	KNITWEAR SWEATER WOOL TROUSERS

RUIAN HENGFENG KNITTING CO., LTD.	
PostCode:	325200
Address:	INDUSTRIAL PARK, SHENCHENG ZHEN, RUIAN, ZHEJIANG, CHINA
Management Nature:	Manufacturer
Operating rights of Import & Export:	NO
Establishment:	January ,1987
Number of Employees:	200persons
Capital:	RMB308(ten thousand)
Last Year Exports:	
Name of Sell Manager:	Zhou Yumeng
Duty:	
Tel:	0577-65530200 0577-5397684
Fax:	0577-65537038
E-mail:	hjd@hongjindiao.com
Website:	www.hongjindiao.com
Overseas Office:	
City:	
Business Activity:	Wool pants
Parent Company:	
Products:	COMPUTER DECORATIVE BORDER WOOL TROUSERS DRAW NINE POINTS OF TROUSERS OF FINE HAIR SPECIALLY THICK DRAW THE ABDOMEN AND CARRY NINE POINTS OF LONG WOOLEN UNDERWEARS OF BUTTOCKS. ERMINE PANTIE-HOSE OF FINE HAIR MEN'S DRAW NINE POINTS OF TROUSERS. NINE POINTS OF TROUSERS OF FINE HAIR OF ERMINE. NINE POINTS OF TROUSERS OF FINE WORK OF FINE HAIR OF SPACE

PURE COTTON FRAGRANT TROUSERS
SPECIAL THICK WARM-KEEPING DRAW NINE POINTS OF TROUSERS
VELVET CHILDREN'S NINE POINTS OF TROUSERS.
VELVET CHILDREN'S PANTIE-HOSE
VELVET PANTIE-HOSE
WOOL PANTS

YANTAI AILIGEN COMPUTER KNITTING CO., LTD.	
PostCode:	264002
Address:	GONGJIADAOCUN, ZHICHU TOWN, ZHIFU DISTRICT, YANTAI, SHANDONG, CHINA
Management Nature:	Manufacturer Franchiser
Operating rights of Import & Export:	NO
Establishment:	January ,1991
Number of Employees:	150persons
Capital:	
Last Year Exports:	2797(ten thousand)
Name of Sell Manager:	Liu Bo
Duty:	Manager
Tel:	0535-6844293
Fax:	0535-6844293
E-mail:	
Website:	
Overseas Office:	
City:	
Business Activity:	Woollen sweater
Parent Company:	
Products:	COMPUTER JACQUARD KNITTED SWEATER COMPUTER JACQUARD KNITTED WOOL TROUSERS WOOLLEN SWEATER

XIANGFAN NO. 1 KNITWEAR MILL	
PostCode:	441002
Address:	NO. 130, JIANSHE LU, XIANGFAN, HUBEI, CHINA
	Manufacturer Franchiser
Operating rights of Import & Export:	NO
Establishment:	January ,1959
Number of Employees:	1272persons
Capital:	RMB2531(ten thousand)
Last Year Exports:	RMB1808(ten thousand)
Name of Sell Manager:	Hu Mingde
Duty:	
Tel:	0710-3224191
Fax:	0710-3224491
E-mail:	
Website:	
Overseas Office:	
City:	

Business Activity:	Garments
Parent Company:	
Products:	COTTON-WOOL SWEATER COTTON-WOOL TROUSERS PAJAMA SET THICK SWEAT PANTS

CHANGSHU FANSHUN SWEATER CO., LTD.	
PostCode:	215513
Address:	TONGGANG VILLAGE, XINGANG TOWN, CHANGSHU, JIANGSU, CHINA
Management Nature:	
Operating rights of Import & Export:	NO
Establishment:	
Number of Employees:	
Capital:	
Last Year Exports:	
Name of Sell Manager:	Pu Songjian
Duty:	General Manager
Tel:	0512-52690582
Fax:	
E-mail:	
Website:	
Overseas Office:	
City:	
Business Activity:	Sweater and wool trousers.
Parent Company:	
Products:	KNITTED APPAREL KNITTED RAW MATERIAL SWEATER WOOL TROUSERS

CHANGSHU CHENGYU KNITTED APPAREL CO., LTD.	
PostCode:	215513
Address:	XINAN VILLAGE, XINGANG TOWN, CHANGSHU, JIANGSU, CHINA
Management Nature:	
Operating rights of Import & Export:	NO
Establishment:	January ,2001
Number of Employees:	60persons
Capital:	
Last Year Exports:	
Name of Sell Manager:	Chen Jianfeng
Duty:	Manager
Tel:	0512-52698188
Fax:	0512-52698188
E-mail:	
Website:	

Overseas Office:	
City:	
Business Activity:	Sweater and wool trousers.
Parent Company:	
Products:	KNITTING APPAREL KNITTING RAW MATERIAL SWEATER WOOL TROUSERS

CHANGSHU HAIYU ZHONGXING XINSHENG KNITTING FACTORY	
PostCode:	215517
Address:	GROUP 4, HENGJING VILLAGE, ZHOUXING, HAIYU TOWN, CHANGSHU, JIANGSU, CHINA
Management Nature:	
Operating rights of Import & Export:	NO
Establishment:	January ,2001
Number of Employees:	120persons
Capital:	
Last Year Exports:	
Name of Sell Manager:	Chen Wenzhong
Duty:	General Manager
Tel:	13906237815
Fax:	
E-mail:	
Website:	
Overseas Office:	
City:	
Business Activity:	Trousers
Parent Company:	
Products:	SWEATER WOOL TROUSERS

CHANGSHU MINGLIU SWEATER WEAVING CO., LTD.	
PostCode:	215513
Address:	GANGNAN VILLAGE, XINGANG TOWN, CHANGSHU, JIANGSU, CHINA
	Manufacturer Franchiser
Operating rights of Import & Export:	NO
Establishment:	January ,1992
Number of Employees:	100persons
Capital:	
Last Year Exports:	
Name of Sell Manager:	Li Weiliu
Duty:	Manager
Tel:	0512-52691939 13906234218
Fax:	0512-52691939
E-mail:	
Website:	

Overseas Office:	
City:	
Business Activity:	Sweater, Wool trousers, Knitted garment, Warp-weft woven cloth.
Parent Company:	
	KNITTED GARMENT SWEATER WARP-WEFT WOVEN CLOTH WOOL TROUSERS

	CHANGSHU SHANLIN CLOTHES MAKING CO., LTD.	
PostCode:	215555	
Address:	XINZHUANG TOWN, CHANGSHU, JIANGSU, CHINA	
	Manufacturer Franchiser	
Operating rights of Import & Export:	NO	
Establishment:	January ,2000	
Number of Employees:	100persons	
Capital:		
Last Year Exports:		
Name of Sell Manager:	Lu Quanxing	
Duty:	General Manager	
Tel:	0512-52486724	
Fax:	0512-52487143	
E-mail:		
Website:		
Overseas Office:		
City:		
Business Activity:	Sweater, Wool trousers, Shoes, Cap, Arts and crafts.	
Parent Company:		
Products:	ARTS AND CRAFTS FOOTWEAR HATS SWEATER WOOL TROUSERS	

CHANGSHU QIANGSHENG KNITTED CLOTHES CO., LTD.	
PostCode:	215513
Address:	BIXI, XINGANG TOWN, CHANGSHU, JIANGSU, CHINA
	Manufacturer Franchiser
Operating rights of Import & Export:	NO
Establishment:	January ,1996
Number of Employees:	16persons
Capital:	
Last Year Exports:	
Name of Sell Manager:	Ye Jianqiang
Duty:	Manager
Tel:	0512-52693688
Fax:	

E-mail:	
Website:	
Overseas Office:	
City:	
Business Activity:	Wool sweater, Wool trousers, Garment, Textile materials.
Parent Company:	
Products:	CLOTHING TEXTILE MATERIALS WOOL TROUSERS WOOLEN SWEATER

	CHANGSHU HAIYU DALI KNITTED GARMENTS FACTORY	
PostCode:	215517	
Address:	GROUP 5, DAICUN VILLAGE, HAIYU TOWN, CHANGSHU, JIANGSU, CHINA	
Management Nature:		
Operating rights of Import & Export:	NO	
Establishment:	January ,2001	
Number of Employees:	40persons	
Capital:		
Last Year Exports:		
Name of Sell Manager:	Dai Jinda	
Duty:	Factory Director	
Tel:	0512-52591423	
Fax:	0512-52591423	
E-mail:		
Website:		
Overseas Office:		
City:		
Business Activity:	Wool trousers, Men's wool trousers, Women's trousers.	
Parent Company:		
Products:	MEN'S WOOL TROUSERS WOMEN'S WOOL TROUSERS WOOL TROUSERS	

CHANGSHU YEHAN KNITTED COSTUME CO., LTD.	
PostCode:	215513
Address:	GANXIANG CUN, XINGANG TOWN, CHANGSHU, JIANGSU, CHINA
	Manufacturer Franchiser
Operating rights of Import & Export:	NO
Establishment:	January ,2001
Number of Employees:	
Capital:	
Last Year Exports:	
Name of Sell Manager:	Zhu Yejun
Duty:	Manager
Tel:	0512-52692675

Fax:	
E-mail:	
Website:	
Overseas Office:	
City:	
Business Activity:	Wool sweater & trousers
Parent Company:	
Producte:	KNITTED COSTUME KNITTING RAW MATERIAL WOOL TROUSERS WOOLEN SWEATER

CHANGSHU JINGLI KNITTING DRESS CO., LTD.	
PostCode:	215542
Address:	NO.121, ZHONGHUAN RD., TANGSHI TOWN, CHANGSHU, JIANGSU, CHINA
Management Nature:	Manufacturer
Operating rights of Import & Export:	NO
Establishment:	
Number of Employees:	100persons
Capital:	
Last Year Exports:	
Name of Sell Manager:	Liping Zou
Duty:	Manager
Tel:	0512-52571625
Fax:	0512-52574625
E-mail:	
Website:	www.cs-gsjl.com
Overseas Office:	
City:	
Business Activity:	Knitted underwear, Cotton fabric, Chemical fibre clothing, Wool sweater, Bedding, Leather goods
Parent Company:	
Products:	BEDDINGS CHEMICAL FIBRE CLOTHING COTTON FABRIC KNITTED UNDERWEAR LEATHER GOODS WOOL TROUSERS WOOLEN SWEATER

NINGBO NINGJI DRESS INTERNATIONAL TRADE CO., LTD.	
PostCode:	315200
Address:	TOWER D, 12/F, BLDG. A, INTERNATIONAL EXHIBITION CENTER, NO.168, BAIZHANG LU, NINGBO, ZHEJIANG
Management Nature:	Manufacturer Franchiser
Operating rights of Import & Export:	NO
Establishment:	
Number of Employees:	
Capital:	

Last Year Exports:	
Name of Sell Manager:	
Duty:	
Tel:	0574-87715011
Fax:	0574-87715033
E-mail:	nj@ningji.net
Website:	www.ningji.net
Overseas Office:	
City:	
Business Activity:	Clothing
Parent Company:	
Products:	BOXER SHORTS CHILDREN'S COTTON JACKET CONY HAIR AND WOOL PRINTING SWEATER COTTON SWEATER WITH MEDIUM-COLOR AND LONG-SLEEVE COTTON SWEATER WITH ROUND-COLOR AND LONG-SLEEVE EMBROIDERED SINGLET FOOTBALL SPORTSWEAR FREE-IRONING LEISURE TROUSERS HOSIERIES JACKETS LATTICE SUITS LONG-SLEEVE SHIRT MEN'S COTTON SWEATER MILITARY SHIRT OXFORD SHIRT PRINTING SINGLET PURE WOOL TROUSERS RABBIT WOOL AND WOOL LATTICE SWEATER ROUND-COLOR PRINTING SWEATER SINGLE-SIDED MEN'S FLUFF SUIT SPORT TROUSERS SUIT SWEAT LATTICE SHIRT T-SHIRT WITH LONG SLEEVES T-SHIRT WITH SHORT SLEEVES VELVET GIRL'S SUIT VERTICAL-COLOR ZIPPER SWEATER WASHABLE PURE COTTON SHIRT WOOL-TERYLENE TROUSERS YARN-DYED LATTICE SHIRT

ZHONGSHAN SHAXI KANXI FUHE GARMENT MAKING FACTORY	
PostCode:	528471
Address:	NO.24, INDUSTRIAL ZONE, KANXI VILLAGE, SHAXI TOWN, ZHONGSHAN, GUANGDONG, CHINA
Management Nature:	
Operating rights of Import & Export:	NO
Establishment:	
Number of Employees:	20persons
Capital:	
Last Year Exports:	
Name of Sell Manager:	Mr. Zhou
Duty:	Factory Director
Tel:	0760-7793995

Fax:	0760-7793967
E-mail:	
Website:	
Overseas Office:	
City:	
Business Activity:	Garments
Parent Company:	
Products:	KNITTED COTTON SWEATER KNITTED COTTON TROUSERS KNITTED SINGLE-SIDE-CLOTH SWEATER KNITTED SINGLE-SIDED CLOTH TROUSERS KNITTED SWEATER KNITTED SWEATER KNITTED WOOL TROUSERS

LIXIAN WAN'AN BEIHUANGZHUANG HUOJU FUR FACTORY	
PostCode:	071400
Address:	BEIHUANGZHUANG, WAN'AN ZHEN, LIXIAN, HEBEI, CHINA
Management Nature:	Manufacturer
Operating rights of Import & Export:	NO
Establishment:	January ,1988
Number of Employees:	
Capital:	
Last Year Exports:	
Name of Sell Manager:	Liu Xinyuan
Duty:	Factory Director
Tel:	0312-6590833 0312-6509086
Fax:	
E-mail:	
Website:	www.xtinfonet.com
Overseas Office:	
City:	
Business Activity:	Artificial wool trousers, Artificial leather product
Parent Company:	
Products:	ARTIFICIAL LEATHER PRODUCT ARTIFICIAL WOOL TROUSERS

DANYANG CHUNFENG WOOL SWEATER FACTORY	
PostCode:	212332
Address:	HOUCHENG CUN, QUANZHOU, DANYANG, JIANGSU, CHINA
Management Nature:	Manufacturer
Operating rights of Import & Export:	NO
Establishment:	
Number of Employees:	88persons
Capital:	
Last Year Exports:	
Name of Sell Manager:	Mr. Tang
Duty:	Factory Director

Tel:	0511-6812648
Fax:	
E-mail:	
Website:	
Overseas Office:	
City:	
Business Activity:	Wool sweater, Wool trousers
Parent Company:	
Products:	WOOL SWEATER WOOL TROUSERS

TAIZHOU HUAGAO KNITTING CO., LTD.	
PostCode:	225538
Address:	NO. 1, QINGYAN ROAD, SHENGAO TOWN, JIANGYAN, JIANGSU, CHINA
Management Nature:	
Operating rights of Import & Export:	YES
Establishment:	January ,1996
Number of Employees:	120persons
Capital:	RMB124.5(ten thousand)
Last Year Exports:	
Name of Sell Manager:	Lu Shuanghong
Duty:	General Manager
Tel:	0523-8651193 0523-8651586
Fax:	0523-8651286
E-mail:	hggsjy@pub.tz.jninfo.net
Website:	
Overseas Office:	
City:	
Business Activity:	Knitted socks
Parent Company:	
Products:	KNITTED SOCKS WOOL TROUSERS

DONGGUAN CHANGPING WOOL FABRIC FACTORY	
PostCode:	523000
Address:	CHANGPING MANAGEMENT ZONE, DONGGUAN, GUANGDONG, CHINA
Management Nature:	
Operating rights of Import & Export:	NO
Establishment:	January ,1996
Number of Employees:	60persons
Capital:	
Last Year Exports:	
Name of Sell Manager:	Mr. Lai
Duty:	Factory Director
Tel:	0769-8831083

Fax:	
E-mail:	
Website:	
Overseas Office:	
City:	
Business Activity:	Sweater, Wool trousers, Wool gloves
Parent Company:	
Products:	SWEATER WOOL GLOVES WOOL TROUSERS

DONGGUAN QIAOTOU SHISHUIKOU YONGMING KNITTED GRAMENT FACTORY	
PostCode:	523528
Address:	SHISHUIKOU ADMINISTRATIVE AREA, QIAOTOU TOWN, DONGGUAN, GUANGDONG, CHINA
Management Nature:	
Operating rights of Import & Export:	NO
Establishment:	January ,1997
Number of Employees:	108persons
Capital:	
Last Year Exports:	
Name of Sell Manager:	Mo Mansen
Duty:	Factory Director
Tel:	0769-3340591
Fax:	0769-3348342
E-mail:	
Website:	
Overseas Office:	
City:	
Business Activity:	Wool sweater, Wool trousers
Parent Company:	
Products:	WOOL SWEATER WOOL TROUSERS

HAIMEN XINLONG CLOTHES MAKING FACTORY	
PostCode:	226125
Address:	WEST OF QILIN TOWN, HAIMEN, JIANGSU, CHINA
Management Nature:	
Operating rights of Import & Export:	NO
Establishment:	January ,1980
Number of Employees:	
Capital:	
Last Year Exports:	
Name of Sell Manager:	Mr. Wang
Duty:	Factory Director
Tel:	0513-2615136

Fax:	0513-2700888
E-mail:	senmond@hi2000.com
Website:	www.xlgarment.com
Overseas Office:	
City:	
Business Activity:	Garments, Bedclothes.
Parent Company:	
Products:	BEDCLOTHES CASUAL PANTS COTTON PANTS PAJAMAS POLYESTER PANTS WOOL TROUSERS

XIEGANG XINFANG WOOL FABRIC FACTORY	
PostCode:	523603
Address:	NANMIAN VILLAGE, XIEGANG TOWN, DONGGUAN, GUANGDONG, CHINA
Management Nature:	Manufacturer
Operating rights of Import & Export:	NO
Establishment:	January ,1993
Number of Employees:	20persons
Capital:	
Last Year Exports:	
Name of Sell Manager:	Mr. Xin
Duty:	Factory Director
Tel:	0769-7763298
Fax:	0769-7763298
E-mail:	
Website:	
Overseas Office:	
City:	
Business Activity:	Sweater.
Parent Company:	
Products:	SWEATER WOOL TROUSERS

DONGGUAN DALANG ZHUSHAN YINGNING WOOL FABRIC FACTORY	
PostCode:	523003
Address:	ZHUSHAN MANAGEMENT ZONE, DALANG TOWN, DONGGUAN, GUANGDONG, CHINA
Management Nature:	Manufacturer
Operating rights of Import & Export:	NO
Establishment:	
Number of Employees:	30persons
Capital:	
Last Year Exports:	
Name of Sell Manager:	Mr. Xie

Duty:	Factory Director
Tel:	0769-3316153
Fax:	0769-3316153
E-mail:	
Website:	
Overseas Office:	
City:	
Business Activity:	Sweater.
Parent Company:	
Products:	SWEATER WOOL SWEATER WOOL TROUSERS

DONGGUAN DALANG HUANGCAOLANG JINYUAN WOOL FABRIC FACTORY	
PostCode:	523003
Address:	HUANGCAOLANG MANAGEMENT ZONE, DALANG TOWN, DONGGUAN, GUANGDONG, CHINA
Management Nature:	Manufacturer
Operating rights of Import & Export:	NO
Establishment:	January ,1993
Number of Employees:	20persons
Capital:	
Last Year Exports:	
Name of Sell Manager:	Mr. Li
Duty:	Factory Director
Tel:	0769-3316832
Fax:	
E-mail:	
Website:	
Overseas Office:	
City:	
Business Activity:	Sweater, Wool trousers, Wool waistcoat
Parent Company:	
Products:	SWEATER WOOL TROUSERS WOOL WAISTCOAT

CHANGPING SUKENG ZHOULINFA WOOL FACTORY	
PostCode:	523003
Address:	DADITANG VILLAGE, SUKENG, DONGGUAN, GUANGDONG, CHINA
Management Nature:	Manufacturer
Operating rights of Import & Export:	NO
Establishment:	January ,1990
Number of Employees:	20persons
Capital:	
Last Year Exports:	

Name of Sell Manager:	Zhou Linfa
Duty:	Factory Director
Tel:	0769-3332665
Fax:	
E-mail:	
Website:	
Overseas Office:	
City:	
Business Activity:	Sweater.
Parent Company:	
Products:	SWEATER WOOL JACKET WOOL TROUSERS WOOL WAISTCOAT

CHANGPING QIAOZI XUEPEI WOOL FABRIC FACTORY	
PostCode:	523003
Address:	QIAOZI MANAGEMENT ZONE, DONGGUAN, GUANGDONG, CHINA
Management Nature:	
Operating rights of Import & Export:	NO
Establishment:	January ,1993
Number of Employees:	18persons
Capital:	
Last Year Exports:	
Name of Sell Manager:	Mr. Zhou
Duty:	Factory Director
Tel:	0769-3333983
Fax:	
E-mail:	
Website:	
Overseas Office:	
City:	
Business Activity:	Sweater.
Parent Company:	
Products:	SWEATER WOOL JACKET WOOL TROUSERS WOOL WAISTCOAT

CHANGPING SUKENG ZHOUJINHUA WOOL FABRIC FACTORY	
PostCode:	523003
Address:	HUNAN VILLAGE, SUKENG MANAGEMENT ZONE, DONGGUAN, GUANGDONG, CHINA
Management Nature:	Manufacturer
Operating rights of Import & Export:	NO
Establishment:	January ,1995
Number of Employees:	40persons

Capital:	
Last Year Exports:	
Name of Sell Manager:	Zhou Jinhua
Duty:	Factory Director
Tel:	0769-3336132
Fax:	
E-mail:	
Website:	
Overseas Office:	
City:	
Business Activity:	Sweater.
Parent Company:	
Products:	SWEATER WIRE DRESS WOOL JACKET WOOL TROUSERS WOOL WAISTCOAT

CHANGPING HUANZHULI LISHEN WOOL FABRIC FACTORY	
PostCode:	523003
Address:	HUANZHULI MANAGEMENT ZONE, DONGGUAN, GUANGDONG, CHINA
Management Nature:	
Operating rights of Import & Export:	NO
Establishment:	January ,1992
Number of Employees:	50persons
Capital:	
Last Year Exports:	
Name of Sell Manager:	Mr. Li
Duty:	Factory Director
Tel:	0769-3912027
Fax:	
E-mail:	
Website:	
Overseas Office:	
City:	
Business Activity:	Sweater.
Parent Company:	
Products:	SWEATER WOOL JACKET WOOL TROUSERS

DONGGUAN DALANG XIANGTOU LINXING WOOL KNITTING MILL	
PostCode:	523770
Address:	XIANGTOU ADMINISTRATION AREA, DALANG TOWN, DONGGUAN, GUANGDONG
Management Nature:	Manufacturer
Operating rights of Import & Export:	NO

Establishment:	January ,1999
Number of Employees:	30persons
Capital:	
Last Year Exports:	
Name of Sell Manager:	Mr. Chen
Duty:	Factory Director
Tel:	0769-3317469
Fax:	
E-mail:	
Website:	
Overseas Office:	
City:	
Business Activity:	Sweater
Parent Company:	
Products:	SWEATER WOOL GLOVES WOOL TROUSERS

CHENCHAL DONGLI DEH IAN WOOL KNIPPING MILL	
CHENGHAI DONGLI BEILIAN WOOL KNITTING MILL	
PostCode:	515800
Address:	WUCUOWEI, BEILIAN ADMINISTRATION AREA, CHENGHAI DIST., GUANGDONG, CHINA
Management Nature:	
Operating rights of Import & Export:	NO
Establishment:	January ,1999
Number of Employees:	100persons
Capital:	RMB50(ten thousand)
Last Year Exports:	
Name of Sell Manager:	Mr. Song
Duty:	Factory Director
Tel:	0754-5754325
Fax:	
E-mail:	
Website:	
Overseas Office:	
City:	
Business Activity:	Textile
Parent Company:	
Products:	CASHMERE SWEATER CASHMERE TROUSERS TEXTILES WOOL SWEATER WOOL TROUSERS

DONGGUAN YIYI WEAVING FACTORY	
PostCode:	523003
Address:	GONGLIAN ADMINISTRATION AREA, DONGGUAN, GUANGDONG, CHINA

Management Nature:	
Operating rights of Import & Export:	NO
Establishment:	January ,1999
Number of Employees:	200persons
Capital:	
Last Year Exports:	
Name of Sell Manager:	Mr. Guo
Duty:	Factory Director
Tel:	0769-2283155
Fax:	0769-2277150
E-mail:	
Website:	
Overseas Office:	
City:	
Business Activity:	Sweater
Parent Company:	
Products:	SWEATER WOOL SWEATER WOOL TROUSERS

DONGGUAN DALANG SHENGTANG YONGXING WOOL KNITTING FACTORY	
PostCode:	523003
Address:	SHENGTANG ADMINISTRATION AREA, DONGGUAN, GUANGDONG
Management Nature:	
Operating rights of Import & Export:	NO
Establishment:	January ,1999
Number of Employees:	300persons
Capital:	
Last Year Exports:	
Name of Sell Manager:	Mr. Ye
Duty:	Factory Director
Tel:	0769-3312429
Fax:	
E-mail:	
Website:	
Overseas Office:	
City:	
Business Activity:	Textile
Parent Company:	
Products:	SWEATER TEXTILES WOOL TROUSERS WOOL WAISTCOAT

YIXING JINGDA KNITTING ENTERPRISE CO., LTD.	
PostCode: 214226	

Address:	DAPU TOWN, YIXING, JIANGSU, CHINA
Management Nature:	Manufacturer
Operating rights of Import & Export:	
Establishment:	January ,1995
Number of Employees:	150persons
Capital:	RMB249(ten thousand)
Last Year Exports:	
Name of Sell Manager:	Xu Zhengxin
Duty:	Manager
Tel:	0510-7452888
Fax:	0510-7451905
E-mail:	
Website:	
Overseas Office:	
City:	
Business Activity:	Knitwear
Parent Company:	
Products:	CASHMERE SWEATER KNITTED CLOTHES KNITTED SWEATER KNITWEAR WOOL SWEATER WOOL TROUSERS

SHANGHAI SHIJIE KNITTING CO., LTD.	
PostCode:	200245
Address:	NO. 68 NANSHA ROAD, MINHANG DIST., SHANGHAI, CHINA
Management Nature:	Manufacturer Franchiser
Operating rights of Import & Export:	NO
Establishment:	January ,1990
Number of Employees:	473persons
Capital:	RMB1536(ten thousand)
Last Year Exports:	4155(ten thousand)
Name of Sell Manager:	Mr. Li
Duty:	Manager
Tel:	021-64302222
Fax:	021-64302565
E-mail:	
Website:	
Overseas Office:	
City:	
Business Activity:	Wool sweater, Wool trousers
Parent Company:	
Products:	WOOL SWEATER WOOL TROUSERS

GUANGZHOU BAICHENG KNITTED WOOL GARMENT CO., LTD.	
PostCode:	510460
Address:	SHILONGXU NORTH STREET, SHENSHAN TOWN, BAIYUN DISTRICT, GUANGZHOU,GUANGDONG, CHINA
Management Nature:	Manufacturer
Operating rights of Import & Export:	YES
Establishment:	January ,1992
Number of Employees:	126persons
Capital:	
Last Year Exports:	
Name of Sell Manager:	Mai Ziru
Duty:	Manager
Tel:	020-36356541
Fax:	020-36356626
E-mail:	
Website:	
Overseas Office:	
City:	
Business Activity:	Garments
Parent Company:	
Products:	GARMENTS SWEATER WOOL TROUSERS

BEIGUAN TEXTILE COMPANY	
PostCode:	455000
Address:	JIANKANG LU, BEIGUAN QU, ANYANG, HENAN, CHINA
Management Nature:	Manufacturer
Operating rights of Import & Export:	NO
Establishment:	January ,1985
Number of Employees:	10persons
Capital:	
Last Year Exports:	
Name of Sell Manager:	Mr. Li
Duty:	Manager
Tel:	0372-5924645
Fax:	
E-mail:	
Website:	
Overseas Office:	
City:	
Business Activity:	Wool
Parent Company:	
Products:	BLANKET TOWEL WOOL WOOL TROUSERS

SHANGHAI YIJIANMEI WOOL SWEATER FACTORY	
PostCode:	202162
Address:	EAST END, CHENJIA TOWN, CHONGMING, SHANGHAI, CHINA
Management Nature:	Manufacturer
Operating rights of Import & Export:	NO
Establishment:	January ,1990
Number of Employees:	300persons
Capital:	
Last Year Exports:	
Name of Sell Manager:	Zhang Xuelang
Duty:	Legal Representative
Tel:	021-59431255
Fax:	
E-mail:	
Website:	
Overseas Office:	
City:	
Business Activity:	Wool sweater
Parent Company:	
Products:	WOOL SWEATER WOOL TROUSERS

CHANGSHU ZHUQIANG KNITTING MILL	
PostCode:	213000
Address:	2ND DEVELOPMENT ZONE, HAIYU TOWN, CHANGZHOU, JIANGSU, CHINA
Management Nature:	Manufacturer
Operating rights of Import & Export:	NO
Establishment:	
Number of Employees:	
Capital:	
Last Year Exports:	
Name of Sell Manager:	Zhu Guiqin
Duty:	General Manager
Tel:	0519-52592175 0519-52598708
Fax:	0512-52592175
E-mail:	master@zhu-qiang.com
Website:	www.zhu-qiang.com
Overseas Office:	
City:	
Business Activity:	Wool trousers
Parent Company:	
Products:	ABDOMEN CONTRACTING PELVIS LIFTING WOOL TROUSERS ABDOMEN CONTRACTING TAILLE HAUTE TROUSERS BOTH SIDES MERCERIZED AUSTRALIAN WOOL TROUSERS DOUBLE-LAYER AUSTRALIAN WOOL TROUSERS

JACQUARD WOMEN'S TYPE TIGHTS
TAILLE HAUTE ABDOMEN CONTRACTING TROUSERS
ULTRATHIN SEAMLESS WOOL TROUSERS

WUXI JUJINLI APPAREL CO., LTD.	
PostCode:	214074
Address:	NO.15, SHANMING 4 VILLAGE, BINHU DIST., WUXI, JIANGSU, CHINA
Management Nature:	Manufacturer
Operating rights of Import & Export:	NO
Establishment:	January ,1999
Number of Employees:	30persons
Capital:	
Last Year Exports:	
Name of Sell Manager:	Xu Guifang
Duty:	Manager
Tel:	0510-5125608
Fax:	0510-5124842
E-mail:	
Website:	
Overseas Office:	
City:	
Business Activity:	Sweater.
Parent Company:	
Products:	CASHMERE SWEATER SWEATER WOOL TROUSERS

CHANGSHU HAIYU DALI KNITTED GARMENTS FACTORY	
PostCode:	215517
Address:	GROUP 5, DAICUN VILLAGE, HAIYU TOWN, CHANGSHU, JIANGSU, CHINA
Management Nature:	
Operating rights of Import & Export:	NO
Establishment:	January ,2001
Number of Employees:	40persons
Capital:	
Last Year Exports:	
Name of Sell Manager:	Dai Jinda
Duty:	Factory Director
Tel:	0512-52591423
Fax:	0512-52591423
E-mail:	
Website:	
Overseas Office:	
City:	
Business Activity:	Wool trousers, Men's wool trousers, Women's trousers.
Parent Company:	

Products:	MEN'S WOOL TROUSERS WOMEN'S WOOL TROUSERS WOOL TROUSERS
-----------	---------------------------------------------------------

JIAXING WEIKESAI GROUP	
PostCode:	314503
Address:	NO.3, ANLE RD., BAITAOJI TOWN, BAITAO TOWNSHIP, TONGXIANG, ZHEJIANG, CHINA
Management Nature:	Manufacturer
Operating rights of Import & Export:	NO
Establishment:	January ,1995
Number of Employees:	60persons
Capital:	
Last Year Exports:	
Name of Sell Manager:	Wu Mingsong
Duty:	General Manager
Tel:	0573-8899190 0573-8899182
Fax:	0573-8891718 0573-8899182
E-mail:	
Website:	www.weikesai.com
Overseas Office:	
City:	
Business Activity:	Sweater.
Parent Company:	
Products:	SWEATER WOOL TROUSERS