This is preliminary material, in draft form, for purposes of review. This material must not be quoted, cited, or in any other way considered or used as final work.

9.2.1 Fertilizer Application

9.2.1.1 General¹⁻⁴

The role of fertilizers in the agriculture industry is to supply essential plant nutrients to improve crop production. There are 16 essential elements or nutrients necessary for plant growth, three of which (carbon, hydrogen, and oxygen) are supplied from the atmosphere or water. The other 13 elements (nitrogen, phosphorus, potassium, calcium, magnesium, sulfur, copper, zinc, boron, manganese, iron, chlorine, and molybdenum) are principally supplied through the soil medium. Concentrations of some of these elements are limited in most soils and must be supplemented by fertilizers.

Fertilizers are produced by the following types of industries: fertilizer plant foods; nitrogen and organic fertilizers; and phosphate potash and other fertilizers. Fertilizers are distributed through agricultural supply retailers, farmers' cooperatives, and fertilizer dealers. Application is performed by farmers and by fertilizer dealers using specialized application equipment.

9.2.1.2 Process Description³⁻⁶

Fertilizer application is based on the physical form of the fertilizer, i. e., a gaseous, fluid, or solid form.

Gaseous Fertilizer -

Anhydrous ammonia, which supplies nitrogen, is the only gaseous fertilizer used. Farmers usually hire trained specialists to apply the 5.7 million tons of ammonia used annually in the United States. Anhydrous ammonia is typically stored in a liquid form, most commonly under pressure, and to a lesser degree, under refrigeration. Anhydrous liquified ammonia is applied by subsurface injection. The ammonia quickly vaporizes, but is captured by several components in the soil including water, clay, and other minerals.

The equipment for the injection of anhydrous ammonia consists of a vehicle (tractor), a pressurized tank containing anhydrous ammonia, a metering system, manifolds, and injection knives. The critical components of the injection system are the metering assembly and injection knives. The meter assembly controls release of the fertilizer in direct proportion to the speed of the vehicle. Generally, the depth settings

for injection are from 4 to 10 inches (10 to 25 centimeters) below the surface, depending on soil type, soil conditions, and spacing of injection knives. Figure 9.2.1-1 shows a simplified trailer used to apply anhydrous ammonia and liquid fertilizers.

Fluid Fertilizer -

Fluid fertilizers are typically classified as either solutions or suspensions. Solution fertilizers are free of solid particles. Suspension fertilizers are two-phase fertilizers in which solid particles are maintained in suspension in the aqueous phase.

The equipment for surface spraying of fertilizers consists of the vehicle, a tank holding the fluid, a metering system, manifolds, and spray nozzles. The manifolds are mounted inside long booms (20 to 40 feet) having no more than 20 nozzles. Fluid fertilizers are most commonly sprayed onto the surface of freshly tilled soils. Figure 9.2.1-2 shows a side view and rear view of a typical spray nozzle system. By varying the height of the nozzles above the ground and the flow of the fluid fertilizer, the applicator can apply the fertilizer in discreet bands (band and row) or as overlapping coverage (broadcast).

Solid Fertilizers — In the United States, solid fertilizers are typically either straight nitrogen fertilizers (urea or ammonium nitrate) or mixed fertilizers containing nitrogen and phosphate, potassium, and other nutrients. The equipment for broadcast application of fertilizers consists of the vehicle, a dry hopper containing solid fertilizer, a metering system, and either fan-type spreaders or boomed spreaders. The flow is controlled by a sprocket-driven belt that feeds the dry fertilizer into the spreader. The application rate is dependent on the position of the spinner blades, the position where the fertilizer drops on the spinner blades, the spinner speed, and the particle size of the fertilizer. Figure 9.2.1-3 shows an example of a centrifugal spreader.

9.2.1.3 Emission And Controls^{3,5-8}

Both particulate matter (PM) and gaseous air emissions are generated from the application of nutrients as fertilizers or manures. Emissions from the storage and application of animal wastes and green manures are not considered in this section; see Section 9.4.1, Cattle Feedlots; 9.4.2 Swine Feedlots; 9.4.3, Poultry Houses; and 9.4.4 Dairy Farms. For emissions from the production of commercial dry manure fertilizers, see Section 9.5.4, Manure Processing. Emissions may be immediate (occurring during or shortly after application), and latent (occurring days or weeks following application). Four possible sources of uncontrolled emissions have been observed with the process of fertilizer application. These sources are (1) soil reactions with the applied fertilizer generating increased gaseous emissions including NO, N_2O ,

EMISSION FACTORS

 NH_3 , and SO_2 , (2) volatilization of the fertilizer immediately behind the vehicle generating gaseous emissions including NH_3 and the fertilizer itself, (3) soil disturbance creating PM emissions with constituents that become airborne, and (4) volatilization of the fertilizer immediately above the solid fertilizer trailer, generating gaseous emissions including NH_3 and the fertilizer. Figure 9.2.1-4 shows these sources for emissions.

Recent scientific papers discussing the biological mechanisms for NO_x emissions from the soil have cited evidence to show that essentially all (over 90 percent) NO_x emissions are in the form of NO and little, if any, are in the form of NO_2 . The formation of NO_2 occurs through the rapid oxidation of the NO by ozone present in the soil or the air immediately above the soil surface. There is no evidence to conclude that appreciable quantities of NO_2 are formed directly in the soil.

Wind-blown dust is created immediately during the application of dry fertilizers and later from disturbances caused by mechanical operations (e. g., tilling) and/or wind erosion. Gaseous air emissions can be generated after application by the immediate volatilization of gaseous fertilizers (i. e., anhydrous ammonia) or after some period of time by the chemical/biological transformation of nitrogen (N) added as fertilizers or manures to the soil. Table 9.2.1-1 provides equivalent nitrogen contents of common chemical fertilizers.

Emission factors are not presently available for PM. A number of heavy elements listed as Hazardous Air Pollutants in the 1990 Clean Air Act Amendments have been identified in soils treated with phosphate, nitrogen, and manure fertilizers, and could become airborne with fugitive dust. These elements are: cadmium, mercury, nickel, selenium, chromium, manganese, lead, and cobalt. Some of these elements also occur naturally in some soils. Research is needed to quantify fertilizer and manure contributions to airborne heavy metals.

At present, only gaseous air emission factors have been developed for nitrogen fertilizers. These emission factors, which are shown in Table 9.2.1-2, are based on equivalent nitrogen applied to the soil. Note that the studies that were used to develop these emission factors indicate that emissions can exhibit substantial temporal and spatial variability. Factors that affect this variability include soil type and composition, soil properties such as moisture content and pH, and ambient temperature. These factors result in wide differences in emissions from site-to-site as well as day-to-day variations and diurnal emission variation at a given site. Consequently, the emissions factors shown in Table 9.2.1-2 should be used with caution because data from the 15 studies used to develop them were extremely variable. The variability is

partly due to variances in soils, temperatures, and precipitation between sites, and is also partly due to differences in experimental procedures.

It should not be inferred from these data that any degree of emission control could result from the use of different types of fertilizers. To date, the best form of emission control is through "nutrient management." In other words, the form, placement, and timing of the fertilizer relative to the need of the fertilizer is the best available control of the uncontrolled emissions of fertilizer application.

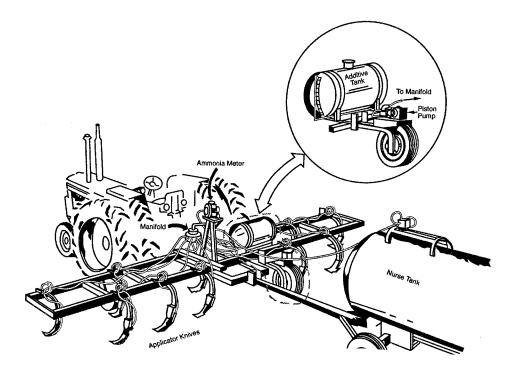


Figure 9.2.1-1. Typical trailer for application of anhydrous ammonia and fluid fertilizers.

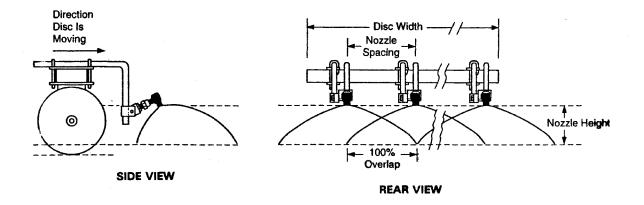


Figure 9.2.1-2. Side view and rear view of a typical spray nozzle system used for application of fluid fertilizers.

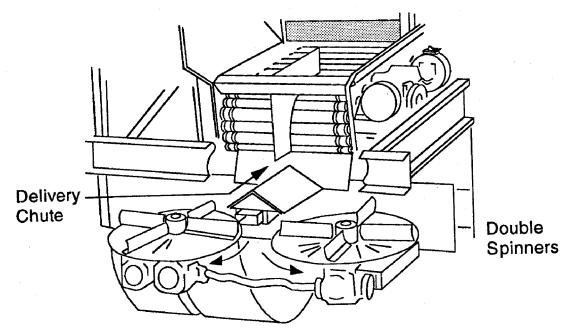
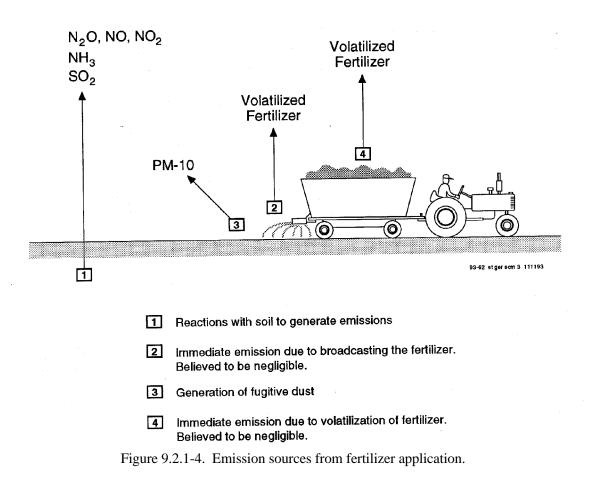


Figure 9.2.1-3. Example of centrifugal spreader.



Type of fertilizer	Chemical formula	Nitrogen content ^b (weight percent)	Equivalent nitrogen content, lb fertilizer per lb N ^C
Anhydrous ammonia	NH3	82.3	1.2
Urea	$CO(NH_2)_2$	46.7	2.1
Ammonium nitrate	NH ₄ NO ₃	35.0	2.9
Ammonium sulfate	$(NH_4)_2SO_4$	21.2	4.7
Ammonium chloride	NH ₄ Cl	26.2	3.8

Draft Table 9.2.1-1 EQUIVALENT NITROGEN CONTENT OF COMMON CHEMICAL FERTILIZERS^a

^aEquivalents for pure chemicals.

$$b_{\text{Nitrogen content (weight percent)}} = \frac{\text{atomic weight of nitrogen}}{\text{molecular weight of fertilizer}} * 100\%$$

e.g., for ammonia: wt% = $\frac{14}{17}$ * 100% = 82.3%

To determine the pounds of nitrogen per ton of fertilizer, multiply the nitrogen content (weight percent) times the tons of fertilizer. Then convert tons to pounds by multiplying by 2000.

e.g., for one ton of urea:

1 ton x 46.7 x $\frac{1}{100}$ = 0.467 tons of nitrogen

0.467 tons x 2,000 lb/ton = 934 lb of nitrogen/ton of urea

For fliud fertilizers, the weight of the solvent should <u>not</u> be included in calculating the weight of the fertilizer.

^cAmount of fertilizer (lb) to produce 1 lb equivalent nitrogen application. To convert pounds of nitrogen to pounds of fertilizer, multiply pounds of nitrogen by the equivalent nitrogen content.

e.g.: 934 lb N x $\frac{1.2 \text{ lb ammonia}}{\text{ lb N}}$ = 1,121 lb ammonia

Draft Table 9.2.1-2 SUMMARY OF EMISSION FACTORS FOR FERTILIZER APPLICATION^a

EMISSION FACTOR RATING: E

Fertilizer/application	PM-10	NH ₃	NO	N ₂ O	
Gaseous fertilizer:					
• Injection					
Anhydrous ammonia	NA	12 ^b 0.41 ^c	ND	ND	
Fluid fertilizer:					
• Injection or deep band					
Aqueous ammonia	NA	ND	ND	ND	
Urea	NA	ND	ND	ND	
Ammonium nitrate	NA	ND	ND	ND	
Nitrogen mixtures ^d	NA	ND	ND	ND	
• Band, row, and broadcast application ^e					
Urea	ND	ND	140 ^f	10 ^g	
Ammonium nitrate	ND	ND	29 ^f	3.0 ^h	
Nitrogen mixtures ^d	ND	ND	ND	ND	
Calcium nitrate	ND	NA	7.6 ^j	1.7 ^k	
Sodium nitrate	ND	NA	5.1 ^m	ND	
Ammonium chloride	ND	ND	58 ^f	ND	
Ammonium sulfate	ND	ND	ND	39 ⁿ 290 ^p	
• Aerial					
• Irrigation					
Solid fertilizer:					
• Broadcast application ^e					
Urea	ND	260 ^q	ND	ND	
Ammonium nitrate	ND	ND	240 ^r	160 ⁸	
 Nitrogen mixtures^d without manure with manure 	ND	ND	ND	16 ^t 120 ^u	
Ammonium sulfate	ND	ND	140 ^v	12 ^v	

^a ND = no data available. NA = not applicable. All emission factors in terms of pounds of pollutant per ton of nitrogen in fertilizer applied (lb pollutant/ton N applied). To convert from lb/ton to kg/Mg, multiply by 0.5. ^b References 13-14, 18. Volatilization immediately (1-3 hr) after application.

Draft Table 9.2.1-2 (cont'd)

- ^c Reference 18. Fugitive emissions (6 to 9 hours). ^d Fertilizer mixtures in which nitrogen is the predominant component. ^e Latent emissions from soil reactions.
- f Reference 11.
- ^g References 11-12,15. h References 11-12.
- j Reference 23.
- k Reference 15.
- References 11,23. m
- ⁿ References 15,24. Conventional till plots. ^p Reference 24. Zero-till plot.
- ^q Reference 17.
- ^r References 9,21. ^s References 9,19,21-22.
- ^t Reference 16.
- ^u Reference 10. Mixture of feedlot cattle manure and added nitrogen source (ammonium nitrate, urea).
- ^v Reference 20.

REFERENCES FOR SECTION 9.2.1

- 1. H. L. Hargett, *et al.*, *Fertilizer Use By Class*, National Fertilizer Development Center, Muscle Shoals, AL, 1989.
- 2. J. T. Berry, *Commercial Fertilizers 1994*, Environmental Research Center, Tennessee Valley Authority, Muscle Shoals, Al, December 1994.
- 3. O. P. Engelstad, editor, *Fertilizer Technology And Use*, Third Edition, Soil Science Society of America Inc., Madison, WI, 1985.
- 4. *Standard Industrial Classification Manual*, Fertilizer Application (p. 31-33), National Technical Information Service, Springfield, VA, 1987.
- 5. R. J. Haynes and R. R. Sherlock, "Gaseous Losses Of Nitrogen", In *Mineral Nitrogen And The Plant-Soil System*, Academic Press, San Diego, CA, 1986.
- 6. K. Simpson, *Fertilizers And Manures*, Longman Inc., New York, 1986.
- 7. *Emission Factor Documentation For AP-42 Section 9.2.1, Fertilizer Application*, EPA Contract No. 68-D2-0159, Midwest Research Institute, Cary, NC. September 1997.
- 8. A. Kabata-Pendias and H. Pendias, *Trace Elements In Soils And Plants*, CRC Press, Boca Raton, FL, 1984.
- 9. M. F. Shepard *et al.*, "The Production Of Atmospheric NO_x and N₂O From A Fertilized Agricultural Soil", *Atmospheric Environment*, 25A(9):1961-1968, 1991.
- 10. R. L. Cates and D. R. Keeney, "Nitrous Oxide Production Throughout The Year From Fertilized And Manured Maize Fields", *Journal Of Environmental Quality*, 16(4):443-447, 1987.
- 11. R. Slemr and W. Seiler, "Field Measurements Of NO And NO₂ Emissions From Fertilized And Unfertilized Soils", *Journal Of Atmospheric Chemistry*, 2:1-24, 1984.
- 12. R. Slemr *et al.*, "Nitrous Oxide Emissions From Fertilized And Unfertilized Soils In A Subtropical Region (Andalusia, Spain)", *Journal Of Atmospheric Chemistry*, 1:159-169, 1984.
- 13. O. T. Denmead *et al.*, "Atmospheric Dispersion Of Ammonia During Application Of Anhydrous Ammonia Fertilizer", *Journal Of Environmental Quality*, 11(4):568-572, 1982.
- 14. O. T. Denmead *et al.*, "A Direct Field Measurement Of Ammonia Emission After Injection Of Anhydrous Ammonia", *Soil Science Society Of America Journal*, 41:1001-1004, 1977.
- 15. G. A. Breitenbeck *et al.*, "Effects Of Different Nitrogen Fertilizers On Emissions Of Nitrous Oxide From Soil", *Geophysical Research Letters*, 7(1), January 1980.
- 16. D. J. McKenney *et al.*, "Nitrous Oxide Evolution Rates From Fertilized Soil: Effect Of Applied Nitrogen", *Canadian Journal Of Soil Science*, 60:429-438, 1980.

- R. W. Sheard and E. G. Beauchamp, "Aerodynamic Measurement Of Ammonia Volatilization From Ureas Applied To Bluegrass-Fescue Turf", Chapter 48, p. 549-556, in F. L. Lemaire (ed.), *Proceedings Of 5th International Turf-grass Research Conference*, Avignon, France, 1-5 July 1985.
- 18. J. H. Baker *et al.*, "Determination Of Application Losses Of Anhydrous Ammonia", *Agronomy Journal*, 51:361-362, 1959.
- 19. S. Hansen, *et al.*, "N₂O and CH₄ Fluxes In Soil Influenced By Fertilization And Tractor Traffic", *Soil Biology And Biochemistry*, 25(5):621-630, 1993.
- 20. G.L. Hutchinson and E.A. Brams, "NO Versus N₂O Emissions From An NH₄⁺-Amended Bermuda Grass Pasture," *Journal of Geophysical Research*, 97(D9):9889-9896, 1992.
- 21. F.C. Thornton and R.J. Valente, "Soil Emissions Of Nitric Oxide And Nitrous Oxide From No-Till Corn, *Soil Science Society of America Journal*, 60:1127-1133, 1996.
- 22. G. Benckiser et al, "N₂O Emissions From Different Cropping Systems And From Aerated, Nitrifying And Denitrifying Tanks Of A Municipal Waste Water Treatment Plant," *Biology And Fertility Of Soils*, 23:257-265, 1996.
- 23. C. Johansson, "Field Measurements of Emission Of Nitric Oxide From Fertilized And Unfertilized Forest Soils In Sweden," *Journal Of Atmospheric Chemistry*, 1:429-442, 1984.
- 24. M. S. Aulakh, et al., "The Influence Of Plant Residues On Denitrification Rates In Conventional And Zero Tilled Soils," *Soil Science Society Of America Journal*, 48:790-794, 1984.