201-15756

04 JAN - 3 PH 12: 52

 NCIC OPPT/DC/USEPA/US
 TO
 NCIC HPV@EPA

 Sent by: JuanB Perez
 CC

 12/27/2004 08:39 AM
 bcc

 Subject
 Re: HPV Submisssion ▶

US Environmental Protection Agency Office of Pollution Prevention and Toxics Docket Non-Confidential Information Center (MC 7407T) (operated by ASRC Aerospace Corporation) 1301 Constitution Ave NW Room B146 EPA West Washington DC 20460 phone 202-566-0280 \* fax 202-566-0282 \* e-mail oppt.ncic@epa.gov EJ Rauckman <erauckman@charter.net>



EJ Rauckman <erauckman@charter.net> 12/24/2004 03:41 PM

To NCIC OPPT@EPA, Rtk Chem@EPA

cc Ralph Parod <parodr@basf.com>

Subject HPV Submisssion

HPV Coordinator,

On behalf of BASF Corporation, I am submitting the test plan and robust summaries for the HPV substance "Distillation by-products from manufacture of 2-ethyl-1-hexanol" (CAS Number 68909-68-7). This is an update of a test plan and robust summaries originally submitted on 31 December 2003. The documents have been revised and are now ready for posting and review.

These documents are in PDF format (unlocked). If you have any questions or require the documents in another format please contact me by email or telephone

Best regards,

Elmer Rauckman, PhD, DABT (for BASF)

Toxicology and Regulatory Affairs

Freeburg IL 62243

rauckman@toxicsolutions.com

<u>114</u> <u>.</u>

618-539-5380 68609-68-7-TP.pdf 68609-68-7-RS.pdf

201-15756A

04 JAN - 3 PH 12: 52

# Distillation by-products from manufacture of 2-ethyl-1-hexanol

CAS Number 68909-68-7

## A Variable Mixture Also Know as:

- 2-Ethylhexanol distillation residuum
- 2-Ethylhexanol heavies
- EP-204
- Oxoel 800

# **U.S. EPA HPV Challenge Program Submission**

December 31, 2003

Submitted by:

BASF Corporation 100 Campus Drive Florham Park, NJ 07932

Prepared by: Toxicology and Regulatory Affairs 1201 Anise Court Freeburg IL 62243 618-539-5280

## **Table of Contents**

Sesting Plan and Rationale	5
Testing Plan in Tabular Format	
Introduction	
Chemistry	8
Figure 1. Intended Reaction to form 2-Ethylhexanol	9
Table 1. Categories of Components in EP-204	10
Table 2. Typical Composition of EP-204 (identified components)	10
Figure 2. Carbon-13 NMR Spectrum of E-204	
Table 3. Composition Based on NMR Data	12
Figure 3. Formation of some C-8 and C-12 diols in EP-204	13
Figure 4. Possible Mechanism of 2,4-Diethyl-1,5-octanediol Formation	
Figure 5. Potential Higher Diols Formation.	
Figure 6. GC-MS Identification of All Components Above 1% in EP-204	15
Figure 7. Mechanisms of 2,4-diethyloctane-1-ol Formation	16
Figure 8. Ether Formation in EP-204	17
Figure 9. Acetal formation in EP-204	
Physicochemical Data	18
Table 4: Physicochemical Summary Data for EP-204	18
Table 5: Water Solubility and Octanol-Water Partition Coefficients for EP-204	19
Environmental Fate and Pathways	
Table 6. Predicted Hydrolytic Stability of Ester Components of EP-204	21
Table 7. Summary of Photodegradation Estimates	22
Table 8: Theoretical Distribution (Fugacity) of EP-204 in the environment	
Ecotoxicity	24
Table 9: Aquatic Toxicity of EP-204 Components	24
Table 10. Analysis of EP-204 sample used for daphnia study	26
Health Effects	26
Metabolism	27
Figure 10. Major Excretion Routes for 2-Ethylhexanol and 2-Ethyl-1,3-hexanediol	28
Figure 11. Common Metabolic Pathways of Major Components	29
Acute Toxicity	30
Oral Exposure	30
Inhalation Exposure	30
Dermal Exposure	31
Repeated Dose Toxicity	31
Oral Exposure	31
Genetic Toxicity	34
Table 11. Genotoxicity of EP-202 Components	34
Genetic Toxicology in vivo	35
Reproductive Toxicity	35
Developmental Toxicity	
Conclusions	
References	39

## **Executive Overview**

The high-boiling fraction from the manufacture of 2-ethyl-1-hexanol CAS no. 68609-68-7 is known by several names in commerce including the more generic name "2-Ethylhexanol Heavies" as well as the more specific names "EP-204" (in the United States) and "Oxoel 800" (in Germany) that are used by BASF to designate this particular byproduct, which is called EP-204 in this document. EP-204 is a clear, pale yellow to green liquid with a mild characteristic odor. Most of the product is utilized for its heat value as a fuel and a portion is used in ore flotation applications. Annual production of EP-204 by BASF in the United States is estimated to be 3 to 5 million pounds and is limited to one plant. Production is in a closed system with storage in closed tanks. Shipping is limited to bulk transport by rail car or tank truck. Occupational exposure in manufacture is restricted by the use of essentially closed systems for production. Inhalation and dermal exposure during sampling and loading is controlled by the use of personal protective equipment. Inhalation exposure is also limited by low volatility. Available compositional information and the chemistry involved in the genesis of EP-204 are discussed in detail to understand the composition and possible components, and this information is used to conduct a hazard assessment of the material based on its known and possible components.

Some physicochemical, fate and toxicity studies have been conducted with commercial EP-204 and/or Oxoel 800. Studies have also been conducted on pure compounds and mixtures similar enough to EP-204 that they provide information relevant to defining the physicochemical properties and potential environmental and health effects of this mixture. EP-204 has a melting point of about -62°C and a boiling point range of about 180-350°C. Its vapor pressure at 20°C is 1-5 hPa and the components have log  $K_{o/w}$  values ranging from about -0.48 to 5.17. Water solubility of the components ranges from less than 1 to greater than 1000 mg/L. Data on EP-204 itself indicates that it is 70% biodegradable in 28 days on an OECD 301B test; however, some components would probably be better characterized as inherently biodegradable. Examination of the major components indicate that the mixture is water stable, but components would be rapidly degraded in the atmosphere by indirect photolysis with a half-life from about 3 to 20 hours. If released into the environment in water it is expected to distribute primarily to water and sediment.

Hazard to aquatic organisms was estimated from the known aquatic toxicity of the major components. Based on the components it is estimated that this material will have low aquatic toxicity with  $EC_{50}$  values in the range of 3 to 100 mg/L. The limited solubility and high biodegradability also reduce environmental concern. Octanol-water partition coefficients were located or estimated for all identified components comprising 1% or more of the mixture. The log K<sub>o/w</sub> values (-0.48 to 5.17) combined with biodegradability and likely rapid metabolism indicate little propensity for bioaccumulation. Probable pathways of mammalian metabolism are discussed in detail; most pathways are similar to the metabolism of fatty nutrients to carbon dioxide.

EP-204 demonstrated an acute  $LD_{50}$  greater than 5000 mg/kg after oral gavage administration to rats of each sex. Oral toxicity data from components support an assessment of low acute toxicity. Saturated vapor exposure of rats for 7 hours did not result in mortality or other significant clinical signs of toxicity. Acute dermal toxicity hazard is considered low based on data from representative components. No repeated administration studies are available for EP-204; however, several of its major components have been tested. Data from subchronic oral and inhalation testing of 2-ethylhexanol were selected as the most appropriate surrogate data to estimate the repeated-dose hazard of EP-204. Based on these data, EP-204 will probably cause peroxisome proliferation at high oral doses in the rat, but administration will be associated with few other effects at daily oral doses of 250 mg/kg or less. By inhalation exposure, no adverse effects are anticipated up to its saturation concentration in air. Repeated dose data from other components support an assessment of low repeated-exposure hazard.

Potential genetic effects were assessed via examination of adequate data for most of the major components of EP-204. The weight of evidence indicates lack of mutagenic or clastogenic activity for components of EP-204. No structural alerts were identified for any of the untested known components. Based on the chemistry, analysis of components by GC/MS and functional group analysis (by carbon-13 NMR), none of the unidentified components are anticipated to have genotoxic activity.

Lack of reproductive toxicity was indicated by the lack of effects on reproductive organs in repeated dose studies of components and surrogates and the lack of developmental toxicity for 2-ethylhexanol. In addition, no reproductive toxicity was observed in a one-generation dietary reproduction study of di-2-ethylhexyl adipate, which is another surrogate for EP-204 components.

Lack of developmental toxicity was also indicated by a National Toxicology Program gavage study with 2ethylhexanol in mice where developmental toxicity was not observed at the highest dose tested (194 mg/kg-day). The dermal administration of 2-ethylhexanol to rats did not result in developmental toxicity even in the presence of maternal toxicity. A one-generation dietary reproduction study of di-2-ethylhexyl adipate in rats reported minor fetotoxicity at maternally toxic doses with a developmental NOAEL equivalent to ~ 120 mg/kg-day 2ethylhexanol. In addition, the oral and dermal administration of another surrogate chemical, 2-ethyl-1,3hexanediol, did not result in developmental toxicity below maternally toxic doses.

In summary, although this is a complex and variable mixture, enough is known about its chemistry and overall composition to derive a well-informed hazard characterization based on adequate studies of EP-204, components and surrogates. There is sufficient confidence in the hazard assessment to consider all the U.S. EPA HPV program data elements as being filled. No additional testing is recommended.

# **Testing Plan and Rationale**

## Testing Plan in Tabular Format

CAS No. 68609-68-7 EP-204	Info	mation P	valiable Charles	Sudy. Sup	portinging	tornation M	aptable states	ng Recommended?
HPV Endpoint								
Physical Chemical								
Melting Point	Y	Ν	Ν	Y	Ν	Y	Ν	
Boiling Point	Y	Ν	Ν	Y	Ν	Y	Ν	
Vapor Pressure	Y	Ν	Ν	Y	Y	Y	Ν	
Partition Coefficient	Y	Ν	Ν	Ν	Y	Y	Ν	
Water Solubility	Y	Ν	Ν	Ν	Y	Y	Ν	
Environmental & Fate								
Photo-Degradation	Y	Ν	Ν	Ν	Y	Y	Ν	
Water Stability	Y	Ν	Ν	Y	Y	Y	Ν	
Transport	Y	Ν	Ν	Ν	Y	Y	Ν	
Biodegradation	Y	Y	Ν	Y	Ν	Y	Ν	
Ecotoxicity								
Acute Fish	Y	Ν	Ν	Y	Ν	Y	Ν	
Acute Invertebrate	Y	Ν	Ν	Y	Ν	Y	Ν	
Acute Algae	Y	Ν	Ν	Y	Ν	Y	Ν	
Toxicity								
Acute	Y	Ν	?	Y	Ν	Y	Ν	
Repeated Dose	Y	Ν	Y	Y	Ν	Y	Ν	
Genetic Toxicology "in vitro"	Y	Ν	Y	Y	Ν	Y	Ν	
Genetic Toxicology " <i>in vivo"</i>	Y	Ν	Ν	Y	Ν	Y	Ν	
Reproductive	Ν	Ν	Ν	Y	Ν	Y	Ν	
Developmental	Y	Y	Y	Y	Ν	Y	Ν	

## Introduction

The high-boiling fraction from the manufacture of 2-ethyl-1-hexanol CAS no. 68609-68-7 is known by several names in commerce including the more generic name "2-Ethylhexanol Heavies" and the more specific name "EP-204" used by BASF to designate this particular byproduct. The TSCA Inventory refers to this material as "1-Hexanol, 2-ethyl-, manuf. of, by-products from, distn. Residues" with the following description:

The complex combination of hydrocarbons produced by the distillation of products from a 2-ethyl-1-hexanol manufacturing process. It consists predominantly of organic compounds such as alcohols, aldehydes, esters, carboxylic acids and acetals having carbon numbers predominantly in the range of C4 through C16 and boiling in the range of 199°C to 308°C (390°F to 586°F).

Unknown, Variable, Complex, Biological Flag: UVCB

The TSCA Inventory description above is chemically broad, which is accurate in this case, as some of the actual components in this mixture have never been identified. Additionally, the TSCA definition allows for variations of the manufacturing process. In the case of the BASF material EP-204, the process used to produce 2-ethylhexanol is dimerization of n-butyraldehyde in the presence of base, hydrogen and a catalyst. The initial reaction is an aldol condensation that is followed by reductive dehydration and hydrogenation to produce 2-ethylhexanol. Although conditions are optimized to maximize the yield of 2-ethylhexanol, other reactions occur and the 2-ethylhexanol must be separated from by-products by fractional distillation. The material that is left behind from this distillation is the residue, often called "bottoms" or "heavies", from the distillation. Because this is a generic name for a product that could be produced using various ratios of feedstocks and even different chemical processes, the definition for CASNO 68609-68-7 is intentionally broad and somewhat vague. Although the BASF production is restricted to a single process, the byproducts remain variable because the primary objective of the chemistry is to produce maximal yields of high-purity 2-ethylhexanol. Consistency of byproduct composition is a secondary consideration.

Another variable is that the product is made both in the United States and in Germany. The German byproduct is called Oxoel 800 and it is nominally produced under the same conditions as US manufactured EP-204. The overall composition of Oxoel 800 is very similar to EP-204, and within the confines of the official TSCA definition for this CAS Registry Number, but the ratios of components may differ between US and German production at any given time. Other variables that apply to both the US and German production are that the distillation conditions can be temporarily modified to accommodate different purity grades of 2-ethylhexanol; and the activity of the catalyst decreases with time, which can alter distribution of products. The TSCA UVCB flag (Unknown, Variable, Complex, Biological Flag) applies well to this mixture, as it is an indeterminate mixture of chemicals some of which have not been definitively identified. As this document is written based on BASF production, conclusions may not be fully representative of CASNO 68609-68-7 in its broadest sense. For simplicity, the material called EP-204 in this document encompasses the Oxoel 800 produced in Germany but may not represent all variations of composition allowed under the TSCA definition of CASNO 68609-68-7.

EP-204 is a clear, pale yellow to green liquid with a mild characteristic odor (1). Industrial and commercial applications are listed as a "chemical solvent"; however, much of the product is utilized for its heat value as a fuel and a portion is used in ore flotation applications. Estimated annual production of EP-204 by BASF in the United States is in the range of 3 to 5 million pounds. United States production of the material is limited to one plant.

Production is in a closed continuous flow reaction system with product storage in closed tanks. Shipping is limited to bulk transport by rail car or tank truck. Occupational exposure in manufacture is restricted by the use of essentially closed systems for production. Inhalation and dermal exposure are possible during sampling and loading/unloading of rail cars/tank trucks but is controlled by the use of personal protective equipment when handling the material outside of the closed manufacturing system.

The composition of EP-204 is a critical aspect of this HPV analysis; thus, the chemistry of EP-204 formation and its typical composition are reviewed in detail in the "chemistry" section of this document.

Some physicochemical, fate and toxicity studies have been conducted with commercial EP-204 and/or Oxoel 800. Studies have also been conducted on pure compounds and mixtures similar enough to EP-204 that they provide information relevant to defining the physicochemical properties and potential environmental and health effects of EP-204. Studies on EP-204 and on appropriate surrogates are briefly reviewed in this testing rationale document, which also describes how these studies meet the SIDS (Screening Information Data Set) end-points of the United States Environmental Protection Agency (USEPA) High Production Volume Challenge (HPV) program. Robust summaries have been prepared for key studies; supporting studies are referenced in these summaries or given as shorter summaries using the IUCLID format. Where specific studies on EP-204 or Oxoel 800 have not been conducted, data from studies of major components or other surrogates are provided to fill the HPV endpoints. In some cases where calculated data are acceptable, a calculation based on the major components has been utilized for the SIDS parameter in question. The use of acceptable surrogates and adequate estimation methods are encouraged by the U.S. EPA and other regulatory authorities to avoid unnecessary testing cost and animal usage.

## Chemistry

EP-204 (CASNO 68609-68-7) is an indeterminate mixture of variable composition derived as a byproduct from a chemical process. To appreciate how this material relates to other mixtures and pure chemicals that have relevant data and to comprehend the potential range of various components, it is valuable to understand the process and process variables that contribute to the production of this byproduct mixture.

EP-204 is a residue remaining from the aldol dimerization and dehydration of butyraldehyde under strongly basic conditions followed by hydrogenation in the presence of hydrogen and a catalyst. The intended reaction is addition of one butyraldehyde molecule to another to produce a transient alcohol that dehydrates to 2-ethylhexenal. The 2-ethylhexenal is reduced under these conditions to give 2-ethylhexanol – the desired product. Under the conditions employed, various side reactions occur to produce alternate materials, many of higher

molecular weight than 2-ethylhexanol. During the distillation phase of this continuous process, additional chemical reactions may occur to cause further condensation reactions of various components into higher molecular weight compounds through dehydration reactions. As the higher molecular weight compounds tend to be less volatile, they remain in the in the residue from the distillation. These distillation residues comprise EP-204.

The primary and intended reaction is an aldol condensation followed by reduction:

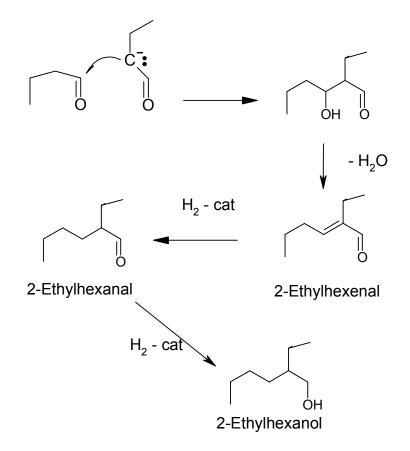


Figure 1. Intended Reaction to form 2-Ethylhexanol

In addition to this intended series of reactions, side reactions occur, such as addition of the butyraldehyde carbanion to 2-ethylhexanal to produce a 12-carbon compound. The number of potential byproducts is large, accounting for the complexity of EP-204 and the reason that some components remain unidentified. Chemistry of byproduct formation is discussed later in this testing plan. Table 1 gives the nominal range of chemicals, mostly as classes, comprising EP-204.

EP-204 Chemical Components	Weight % Approximate range
2-Ethylhexan-1-ol	2-15
Alcohols, C12 and higher	5-15
Diols, C8, C12 and higher	25-50
Alkyl ethers	2-20
Alkyl esters	5-15
Aliphatic hydrocarbons	5-7
Aliphatic aldehydes	0-2
Aliphatic acetals	0-5

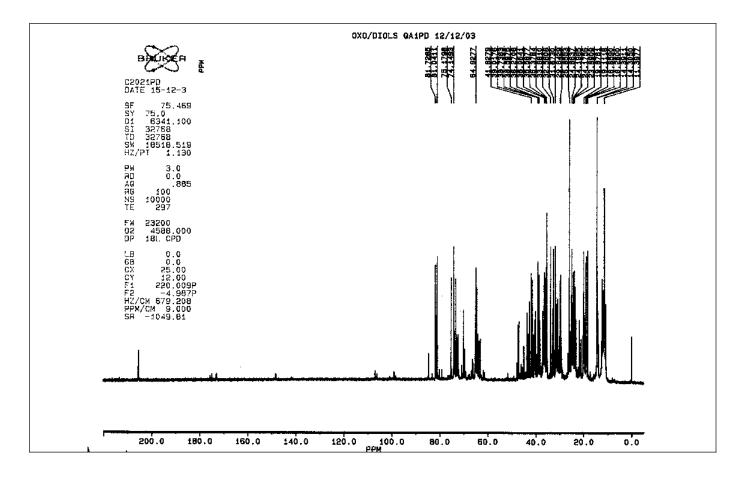
#### Table 1. Categories of Components in EP-204

Additional characterization work has been conducted to categorize some of the individual components and the following components were identified by chromatographic techniques.

Chemical Component	CAS No.	Weight % Approx range
2,4-Diethyloctane-1,5-diol* (C12)	94277-83-5	5-40
2-Ethyl-1,3-hexanediol	94-96-2	5-15
2,4-Diethyloctane-1-ol		5-15
2-Ethylhexanol	104-76-7	5-15
2-Ethylhexenal	645-62-5	0-10
2-Ethylhexanal	123-05-7	0-10
n-Butyl-n-butyrate	109-21-7	1-5
2-Ethylhexyl-1,3-dibutyrate		0-4
n-Butanol	71-36-3	0-2
n-Butyraldehyde	123-72-8	0-2
2-Ethylhexyl-butyl ether	62625-25-6	0-5
* Tentative ID, could also be 2-Ethyl-3-pr on possible chemistry	opyl-4-hydroxym	nethylhexan-1-ol based

#### Table 2. Typical Composition of EP-204 (identified components)

In addition to this chromatographic characterization, a <sup>13</sup>C-NMR spectrum was recorded on current production material (specifically for this HPV submission) to gain assurance that the bulk product is composed of all aliphatic materials and to quantitate any aromatic carbons that might be present. The spectrum is shown as Figure 2; and it can be seen that there is a lack of aromatic carbons, further confirming the homogeneity of the material



regarding its aliphatic character. This indicates that cyclic- or polycylic-aromatic compounds are not present in the product.

Figure 2. Carbon-13 NMR Spectrum of E-204

Tentative assignment of some of the carbon signals in this recent production run of EP-204 is useful in assessing the variety of structures contained in this mixture. It should be kept in mind that this is a sample of recent United States production at a particular time for this variable mixture and is not necessarily representative of all production.

The higher field lines (larger ppm chemical shifts) represent functional groups and quantitation (the nmr methodology is considered semi-quantitative) was derived from integration of the spectrum and has been normalized on the basis of 8-carbon units. The total percentage (on the basis of total carbon) of material containing functional groups (acetals, alcohols, esters and ethers) is a range of 70 to 110% with the remainder (0 to 30%) representing any saturated-hydrocarbon signals that are buried in the methylene and methyl carbon signals (Table 3).

Chemical Shift (ppm)	Tentative Identification	Approx Relative Percent
206	Aldehyde	< 5% of C8 groups
170-180	Esters	< 5% of C8 groups
99-108	Acetals, ethers	< 5% of C8 groups
80-82	Hindered alcohols or ethers	10-15 % of C8 groups
74-76	Ethers (1° or 2°) Alcohols (2°)	20-30 % of C8 groups
62-66	Alcohols (1°)	40-50 % of C8 groups
10-45	Saturated hydrocarbons [plus hydrocarbon chains of components, such as 2-EH]	Remainder

Table 3. Composition Based on NMR Data

Although this is only a semi-quantitative assessment of a "snapshot" sample we learn that the main category of component is primary alcohols with a significant contribution of secondary alcohols and/or ethers and very little material that could be characterized as an aldehyde or ester. This is consistent with the expected chemistry of the reaction system and, since one objective of the reaction is to convert an aldehyde to an alcohol (also a facile chemical reaction), we expect little free aldehyde or ester (also reducible) in the byproduct. Because the alcohols and ethers that are formed are stable to the reaction conditions, these molecules become "trapped" in the reaction mixture and do not undergo further reaction under these conditions. A consideration of the expected chemical reactions in this system provides further insight into the genesis and nature of EP-204 components.

Figure 3 shows the intended reaction and the probable genesis of some of the possible C-8 and C-12 diols. 2,4-Diethyloctane-1,3-diol, 3-ethyl-3-propyl-4-hydroxymethylhexane-1-ol and similar higher molecular mass compounds could be formed as shown by 1,2- or 1,4-addition of the butyraldehyde carbanion to 2-ethylhexenal. The reverse addition, where a carbanion derived from 2-ethylhexenal adds to butyraldehyde would be expected to generate yet another isomeric 12-carbon diol (2,4-diethyl-1,5-octanediol) as shown in Figure 4.

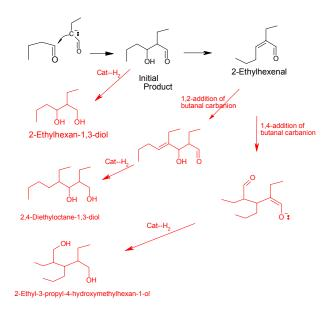
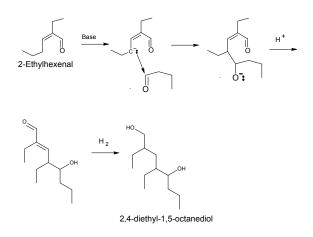


Figure 3. Formation of some C-8 and C-12 diols in EP-204



#### Figure 4. Possible Mechanism of 2,4-Diethyl-1,5-octanediol Formation

Analysis of some German production runs of material have indicated that as much as 40% of the mixture can be 2,4-diethyloctane-1,5-diol. This identification, however, is not unequivocal as isomeric materials with the same molecular mass and similar physicochemical properties, 2,4-diethyloctane-1,3-diol or 3-ethyl-3-propyl-4-hydroxymethylhexane-1-ol, could also account for this GC peak, or the peak could be a mixture of these isomers.

Figure 5 depicts the probable genesis of higher molecular weight diols in EP-204. The  $\beta$ -hydroxyaldehyde initial product from the aldol condensation loses water rapidly to produce 2-ethylhexenal. Although 2-Ethylhexenal is an intended intermediate in the production of 2-ethylhexanol, if it undergoes an addition reaction before it can be reduced it gives a 12-carbon intermediate that can in turn either be reduced or added to again with another 4-carbon unit to give the 16-carbon intermediate. This intermediate can likewise be reduced or add yet another 4-

carbon unit and so on. Moreover, it is possible to combine an 8-carbon carbanion derived from 2-ethylhexenal or 2-ethylhexanal (as in Figure 4) with a 12 or 16-carbon dialdehyde. The number of potential structures is large.

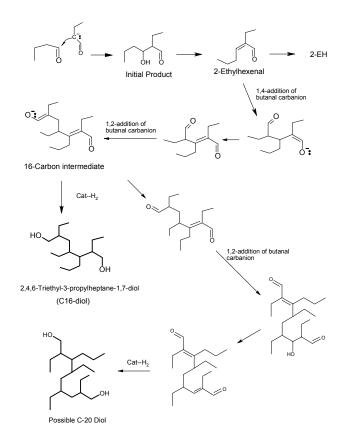
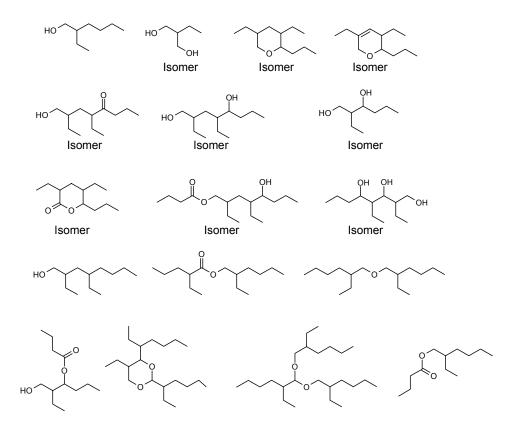
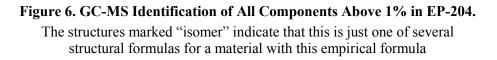


Figure 5. Potential Higher Diols Formation.

GC-Mass spectral analysis of a typical EP-204 sample, however, indicates (BASF internal data) that structures with carbon backbones greater than 12 carbons are not found at levels greater than one about percent of the mixture, as shown in Figure 6. Mass spectral analysis based on the molecular ion is a good indicator of the molecular weight of the components but cannot discriminate structural isomers without authentic chemical samples to use as standards; therefore, the structures labeled as "isomer" in Figure 6 represent only one possible structural isomer of the component with that empirical formula.





2,4-Diethyloctane-1-ol is another component that can be formed after dehydration of the initial product to 2ethylhexenal followed by an aldol condensation. In some samples of German production material this byproduct has been identified at levels up to 10%. In Figure 7, two reaction paths that lead to its formation are depicted. This can be formed either by carbanion addition to 2-ethylhexenal (the initial dehydration product) or by carbanion addition to 2-ethylhexanal, which is formed by partial reduction of the  $\alpha$ , $\beta$ -unsaturated aldehyde. The exact mechanism of formation is irrelevant and is probably dependent on the activity of the hydrogenation catalyst. Of additional interest in this pathway is the intermediates A and B, which are both capable of 1,2 or 1,4 carbanion addition reactions leading to yet more byproduct structures.

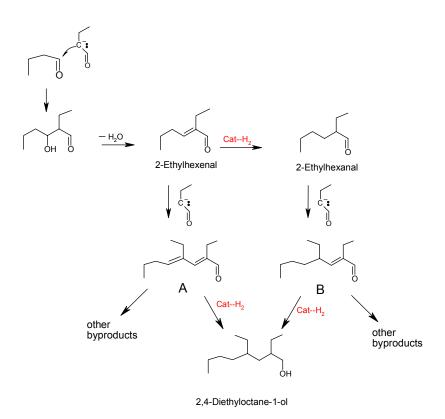


Figure 7. Mechanisms of 2,4-Diethyloctane-1-ol Formation.

What can be concluded by examination of the carbanion addition reactions (aldol condensations) is that this nonspecific chemistry can produce numerous configurations of the carbon skeleton including diastereomeric isomers when the carbon skeleton reaches 12 carbons or greater and two or more asymmetric centers are present.

Figure 8 gives the presumed mechanism for ether formation and specific examples of probable ether structures that are expected under these reaction conditions. These structures are probably formed but may distill off the residue during the removal of 2-ethylhexanol leaving only higher molecular weight ethers such as di-2-ethylhexanol ether which was detected by GC-MS

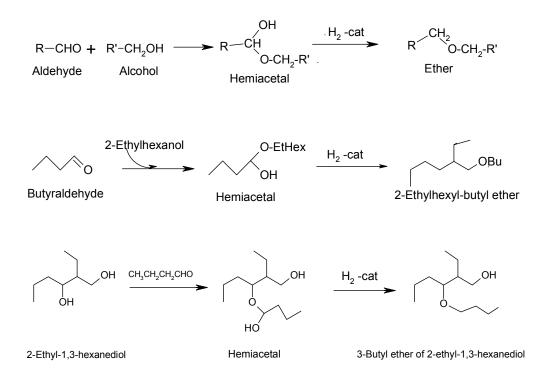


Figure 8. Ether Formation in EP-204

The last chemistry figure (Figure 9) gives the presumed mechanism for acetal formation and a specific example of a probable acetal formed in the reactions that could become a component of EP-204 but was not identified in the mass spectral analysis.

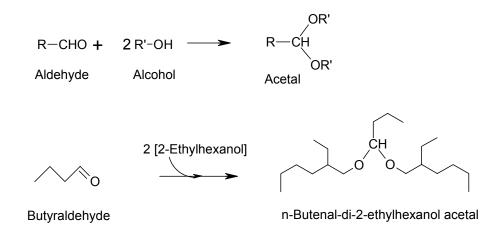


Figure 9. Acetal formation in EP-204

In summary, through carbon-13 and GC-MS characterization of current production material and through detailed consideration of the intended reactions and likely side reactions we have established that there is considerable structural diversity expected in both the size and configuration of the carbon skeleton. In addition, functional

groups produced in the reaction can be alcohols, ethers, acetals and esters. We have also established from the carbon-13 spectrum that alcohols (mono and diols) are currently the most prevalent functional group and based on the intended reaction (alcohol production) it is expected that alcohols will remain the prevalent species in EP-204 as reaction conditions undergo continual optimization to improve yield of 2-ethylhexanol. Thus, for the HPV hazard assessment of this material, it is logical to concentrate on the alcohols as the prime determinant of hazard unless there is reason to believe that one of the quantitatively lower level functional group categories is highly toxic, and as there is no rationale for that, the focus of hazard assessment for EP-204 will be on the alcohols which make up the bulk of the product.

## **Physicochemical Data**

Physicochemical data for EP-204 are available from manufacturer's information and from EPIWIN estimates and are summarized in Table 4.

Melting Point	ca62° C (1, 2)
Boiling Point	ca. 180-350° C @ 1013 hPa (1, 2, 3)
Vapor Pressure	$1 - 5 hPa @ 20^{\circ} C (4)$
Partition Coefficient	Variable Log $K_{o/w} = -0.48$ to 5.17 (5)
Water Solubility	Variable, <1 to >1000 mg/L (5)

The melting point and boiling point range are measured properties for EP-204 (1, 2) and for Oxoel 800 (3) (which is the material produced by the same process in Germany by BASF). The boiling point is given as a wide range, typical of a material that undergoes fractional distillation as it boils. Likewise the freezing point is a measured property for typical production material but is expected to vary due to the variable composition.

A single octanol-water partition coefficient cannot be defined as this mixture has a variety of components that have individual hydrophobicities. To understand the potential distribution and bioaccumulative properties of EP-204, individual components must be taken into consideration. Table 5 contains the EPIWIN estimated log  $K_{o/w}$  for the most prevalent components with concentrations estimated to be greater than 1% of the mixture. In addition to being the materials that actually make up most of EP-204, they represent a good cross section of the chemical classes that make up EP-204 and are considered representative of the entire sample (6). The  $K_{o/w}$  spans from -0.48 for butyraldehyde to 5.17 for 2-ethylhexyl-1,3-dibutyrate. Although six of the materials have  $K_{o/w}$  values equal to

or greater than 3 (indicating that bioaccumulation is possible), the one with the highest  $K_{o/w}$  is an ester that is expected to be both biodegradable and easily metabolically converted by man and animals to a diol with a  $K_{o/w}$  of 1.6 (see table). Most of the other components with high hydrophobicity are alcohols that are expected to be rapidly biodegraded in the environment and, if absorbed, can be metabolically conjugated to increase excretion. The only exception from the list below is the ether, 2-ethylhexyl-n-butyl. It is, however, a minor component (1% range) and expected to be inherently biodegradable and metabolically susceptible to oxidative transformation at a rate inconsistent with bioaccumulation.

Component	SMILES	log Kow*	H <sub>2</sub> O Sol* (mg/L)
2-Ethylhexanol	CCCCC(CC)CO	2.73 c	880 e
2-Ethylhexenal	CCCC=C(CC)C=O	2.62 c	548.6 e
2-Ethylhexanal	CCCCC(CC)C=O	2.71 c	400 e
n-Butanol	ССССО	0.88 e	63,200 e
2-Ethyl-1,3-hexanediol	CCCC(0)C(CC)CO	1.60 c	4,200 e
2-Ethylhexyl-1,3-dibutyrate	CCCC(OC(=O)CCC)C(CC)COC(=O)CCC	5.17 c	0.567 e
n-Butyl-n-butyrate	CCCC(=O)OCCCC	2.83 c	309 c
n-Butyraldehyde	CCCC=O	-0.480 e	2385 e
2,4-Diethyloctane-1-ol	CCCCC(CC)CC(CC)CO	4.62 c	18.7 c
2,4-Diethyloctane-1,5-diol	CCCC(0)C(CC)CC(CC)CO	3.49 c	44.4 c
2-Ethyl-3-propyl-4- hydroxymethylhexan-1-ol (C12- diol)	CCC(CO)C(CCC)C(CO)CC	3.49 c	44.4 c
2,4,6-Triethyl-3-propylheptane-1,7- diol (C16-diol)	CCC(CO)CC(CC)C(CCC)C(CO)CC	4.89 c	1.69 c
2-Ethylhexyl-butyl ether	CCCCC(CC)COCCCC	4.90 c	3.32 c
* e = experimer	ntal value from SRC database, $c = calculated va$	lue using EPIWIN	

#### Table 5: Water Solubility and Octanol-Water Partition Coefficients for EP-204

The vapor pressure of EP-204 is another variable parameter. Its initial vapor pressure will depend on the vapor pressure of the most volatile component and its physicochemical interactions with other components in the mixture. As the proportion of chemical components is variable, the initial vapor pressure will also be variable. In addition, as the mixture evaporates and loses the more volatile components, the nominal vapor pressure will decrease. The vapor pressure of typical bulk material was estimated from the initial boiling point using chemical principles (see robust summary). In the environment after dispersal, each component's individual vapor pressure will be a determinant in distribution of the chemical. Because of this, measured or estimated individual vapor pressures were used in the fugacity calculations describing hypothetical distribution. These individual component vapor pressures are available in the fugacity calculations given in the robust summary for distribution (see robust summaries).

Water solubility is dependent on both the water solubility of individual components and on the bulk properties of the material as a whole in equilibrium with water. When an organic liquid phase is present in water, the partition coefficient of an individual component is as important as its water solubility. In addition, with any partially water-soluble mixture, cosolvent effects are expected to play an important role. As EP-204 is a variable composition mixture and cosolvent effects are difficult to model, the experimental or calculated water solubilities are given as reference values, but it must be kept in mind that under varying conditions the effective solubility could be higher or lower. In consideration of the EP-204 composition being mostly higher molecular weight low solubility components, the mixture overall is expected to display relatively low water solubility and will form two phases when mixed with water.

**Recommendation:** No additional physicochemical studies are recommended. The available data fill the HPV required data elements with sufficient precision to define the hazards of this variable composition material.

## **Environmental Fate and Pathways**

Biodegradation potential has been determined using carbon dioxide evolution (OECD guideline 301B). EP-204 (tested as Oxooel 800) was found to be 70% biodegradable (as percent of theoretical carbon dioxide evolution) in 28 days (7). Although this indicates the material is biodegradable, the time required to achieve 60% biodegradation was not short enough to meet the definition of "readily biodegradable" by the OECD criteria. This information is consistent with the structures of the most prevalent compounds, many of which are considered readily biodegradable; however, some of the individual components with linear and branched ether structures are probably better characterized as "inherently biodegradable". Based on inspection of the chemical structures, no component is anticipated to be resistant to biodegradation.

Most of the components are considered stable to hydrolysis, as they do not contain a hydrolysable group. The major exception to this is the esters and although they are theoretically hydrolysable, they are predicted by the HYDROWIN Program (v1.67) to have half-lives grater than one year in water at pH 7 (Table 6).

Communit	Total K <sub>b</sub>	Hydrolysis Half-live		
Component	(L/mol-sec)	pH 8.0	рН 7.0	
2-Ethylhexyl-1,3-dibutyrate	3.561 x 10 <sup>-2</sup>	225 days	6.2 years	
n-Butyl-n-butyrate	5.317 x 10 <sup>-2</sup>	151 days	4.1 years	

#### Table 6. Predicted Hydrolytic Stability of Ester Components of EP-204

Photodegradation was estimated using version 1.90 of the Atmospheric Oxidation Program for Microsoft Windows (AOPWIN) that estimates the rate constant for the atmospheric, gas-phase reaction between photochemically produced hydroxyl radicals and organic chemicals. The estimated rate constant is used to calculate atmospheric half-lives for organic compounds based upon average atmospheric concentrations of hydroxyl radical. The approach used was to take the most prevalent identified materials in the preparation and individually determine their reactivity with hydroxyl radical assuming each component will be unaffected by the others after vaporization into the troposphere. The program produced estimated rate constants ranging from 6.89 x  $10^{-12}$  to  $50.0 \times 10^{-12}$  cm<sup>3</sup>/molecule-sec. Using the default atmospheric hydroxyl radical concentration in APOWIN and the range of estimated rate constants of major components of EP-204 for reaction with hydroxyl radical, the estimated half-life of EP-204 vapor in air is approximately 3 to 20 hours. The full details of the calculations are given in the robust summaries and Table 7 provides a summary of the results from these calculations. Photodegradation of the lower level and unidentified components is expected to be facile; as these components have similar empirical formulas and functional groups, their rate constants for reaction with hydroxyl radical will be similar.

Component	SMILES	Results of AOP v 1.09 Hydroxyl Radical Reaction Prediction		
Component		Rate Constant (x10 <sup>12</sup> cm/molec-sec)	Half-life (hrs)	
2-Ethylhexanol	CCCCC(CC)CO	13.2	9.7	
2-Ethylhexenal	CCCC=C(CC)C=O	50.0	2.6	
2-Ethylhexanal	CCCCC(CC)C=O	34.0	3.8	
n-Butanol	ССССО	6.89	19	
2-Ethyl-1,3-hexanediol	CCCC(0)C(CC)CO	22.2	5.8	
2-Ethylhexyl-1,3-dibutyrate	CCCC(OC(=O)CCC)C(CC)COC(=O)CCC	17.5	7.3	
n-Butyl-n-butyrate	CCCC(=O)OCCCC	10.6	12	
n-Butyraldehyde	CCCC=O	25.4	5.0	
2-Ethyl-3-propyl-4- hydroxymethylhexan-1-ol (C12-diol)	CCC(CO)C(CCC)C(CO)CC	24.5	5.2	
2,4,6-Triethyl-3-propylheptane-1,7- diol (C16-diol)	CC(CO)CC(CC)C(CCC)C(CO)CC	29.3	4.4	
2-Ethylhexyl-n-butyl ether	CCCCC(CC)COCCCC	35.1	3.7	

#### **Table 7. Summary of Photodegradation Estimates**

As shown by the calculations (see robust summaries), the primary reaction for this series of components is hydrogen abstraction, the rate of which increases linearly as the number of hydrogen atoms in the molecule increase. The ether moiety activates adjacent hydrogen atoms toward radical abstraction while the ester has a deactivating influence giving the esters a longer predicted half-life. Based on the chemical structures of EP-204 components, reaction with ozone will not be important. In addition, none of the materials will absorb light above 290 nm; thus, direct photolysis in the troposphere will not be significant. In summary, all components are expected to have relatively short atmospheric half-lives reacting primarily with atmospheric hydroxyl radical.

Theoretical Distribution (Fugacity) of EP-204 in the environment was estimated using the MacKay EQC level III model in EPIWIN v 3.05 using release only to water, (considered the most likely situation) as the means of entry into the environment. The approach used was to take the ten materials known or expected to be in the in the mixture in the greatest quantity and individually determine their fugacity assuming that one component will not significantly affect the distribution of the other after dispersal. As the measured vapor pressure of EP-204 is a function of the partial pressures of each component, it is more appropriate to use the EPIWIN predicted vapor

pressure for each component in the calculation. Likewise, individual predicted values for log  $K_{ow}$ ,  $K_{oc}$ , and halflives were utilized. The biodegradation half-lives that were utilized were EPIWIN generated but were evaluated for consistency with the known biodegradability of the preparation and found to be representative.

The entire data set with the values utilized for all parameters is shown in the Robust Summary for distribution in the environment and a summary is shown in Table 8. The components evaluated are representative of the full spectrum of components contained in EP-204 and include alcohols, diols, aldehydes, an  $\alpha,\beta$ -unsaturated aldehyde and esters. Examination of Table 8 reveals that the EP-204 components distribute primarily to water. The more volatile components have some distribution to air and 2-ethylhexyl-1,3-dibutyrate; 2,4-diethyloctane-1-ol and 2,4,6-triethyl-3-propylheptane-1,7-diol (the C16-diol) have significant predicted distributions in sediment. Soil distribution is not considered to be important for any component under these conditions of 100% release to water. Not apparent from this summary table, because the distribution is normalized to 100%, are the magnitude of initial loss of material to biodegradation in a waste-treatment plant and the relatively short half-lives of the components in the environment due to biodegradation and indirect photolysis.

	CMILEC	Distribution (Percent)			
Component	SMILES	Air	Water	Soil	Sediment
2-Ethylhexanol	CCCCC(CC)CO	0.52	98.9	0.02	0.52
2-Ethylhexenal	CCCC=C(CC)C=O	0.94	98.4	0.01	0.61
2-Ethylhexanal	CCCCC(CC)C=O	1.81	97.5	0.01	0.67
n-Butanol	ССССО	2.55	99.6	0.02	0.16
2-Ethyl-1,3-hexanediol	CCCC(0)C(CC)CO	<0.1	99.8	0.01	0.22
2-Ethylhexyl-1,3-dibutyrate	CCCC(OC(=O)CCC)C(CC)COC(=O)CCC	0.03	55.5	0.01	44.4
n-Butyl-n-butyrate	CCCC(=0)OCCCC	4.51	94.9	0.03	0.56
n-Butyraldehyde	CCCC=O	1.07	98.7	0.01	0.18
2,4-Diethyloctane-1-ol	CCCCC(CC)CC(CC)CO	0.87	79.6	0.02	19.6
2,4-Diethyloctane-1,5-diol	CCCC(0)C(CC)CC(CC)CO	0.02	97.6	0.02	2.35
2-Ethyl-3-propyl-4- hydroxymethylhexan-1-ol (C12- diol-2)	CCC(CO)C(CCC)C(CO)CC	0.03	97.6	0.02	2.35
2,4,6-Triethyl-3-propylheptane-1,7- diol (C16-diol)	CC(CO)CC(CC)C(CCC)C(CO)CC	0.04	69.3	0.06	30.6
2-Ethylhexyl-n-butyl ether	CCCCC(CC)COCCCC	1.74	77.4	0.01	20.9

#### Table 8: Theoretical Distribution (Fugacity) of EP-204 in the environment

**Recommendation:** No additional fate and pathway studies are recommended. The available data fill the HPV required data elements.

## Ecotoxicity

A guideline-compliant daphnia study has been conducted on an analyzed sample of EP-204 (test material was Oxoel 800) giving a 48-hour EC<sub>50</sub> of 52 mg/L (8). Studies on fish and algae have not been conducted with the subject mixture; however, experimental data for invertebrates and algae are available for many of the major components of EP-204. Aquatic toxicity of other components can be estimated using ECOSAR and the appropriate QSAR model. It is believed that the aquatic toxicity of EP-204 can be adequately defined by the toxicity of its individual components and by the single daphnia test. The good correlation between the component-predicted toxicity and the empirical daphnia data (*vide post*) supports this methodology as a conservative means of assessing the aquatic toxicity of this substance.

Experimental and modeling data for aquatic toxicity of the major components of EP-204 are shown in Table 9. In addition to experimental data for all three throphic level endpoints on 2-Ethylhexanol; 2-Ethexenal; 2-Ethylhexeneal and n-Butanol, studies on fish (fingerling channel catfish) have been reported for 2-Ethylhexyl-1,3-diol in the EPA ECOTOX database indicating an  $LC_{50}$  of 624 mg/L for a 96-hour exposure. Studies on daphnia or green algae, however, were not located in the open literature for this component.

Aquatic Toxicity (mg/L)						
	2-ЕН	2-Ethexenal	2-Ethexanal	n-Butanol	2-Ethylhexyl-	C-12
					1,3-diol	diol
Fish, 96-hr LC <sub>50</sub>	17-30 (9) <sup>§</sup>	6.0 (10)	8 (11)	> 1000 (12)	257* [624] <sup>†</sup>	6.0*
Daphnia, 48-hr EC <sub>50</sub>	39 (9)	20 (13)	11.5 (14)	> 1000 (12)	268*	7.1*
Algae, 96-hr EC <sub>50</sub>	10-20 (9)	19.3 (15)	52 (14)	> 100 (12)	164*	4.8*

§ Numbers in parentheses are references.

\* Estimated using ECOSAR (16)

<sup>†</sup> Experimental LC<sub>50</sub> of 624 mg/L reported in EPA ECOTOX database (17)

#### Table 9: Aquatic Toxicity of EP-204 Components.

Determination or estimation of the actual ecotoxicity values and the actual solubility of EP-204 under environmental conditions is complicated by the fact that it is a variable composition mixture and, in addition, potential environmental conditions are variable. The aldehydes, which are expected to be more toxic to aquatic species than the neutral organics (based on the ECOSAR specific aldehydes model), tend to be minor components of this mixture. Examination of the composition Tables 1, 2 and 3 (*vide ante*) indicates that the major components are alcohols and diols, with a high proportion of C-8 and C-12 carbon chains. Modeling and experimental data included in Table 9 indicate that the diols are less toxic to aquatic life than the mono-alcohols and that the C-8 diol is of low toxicity and the C-12 is probably moderately toxic.

If the components are lumped together, assuming no specific joint-toxic action and the same mechanism of action, a rough estimate of the toxicity of EP-204 can be calculated using the principle of additivity. This is done by

summing the component's fraction divided by the  $LC_{50}$  or  $EC_{50}$ , dividing this by the sum of the fractions and taking the reciprocal. The  $L/EC_{50}$  values used are the experimental or estimated single values or the geometric mean if a range of  $L/EC_{50}$  values is given in Table 9. The calculation for the estimated  $LC_{50}$  for fish is given below as an example. All calculations are given in the attached robust summaries.

Example Calculation of Estimated LC <sub>50</sub> for Fish							
Component	[%]	LC <sub>50</sub> (mg/L)	1/LC <sub>50</sub>	x[%]			
2,4-Diethyloctane-1,5-diol* (C12)	22.5	6.0	0.166667	3.75			
2-Ethyl-1,3-hexanediol	10	257	0.003891	0.038911			
2-Ethylhexanol	10	24.4	0.040984	0.409836			
2-Ethylhexenal	5	6	0.166667	0.833333			
2-Ethylhexanal	5	8	0.125	0.625			
n-Butanol	1	1000	0.001	0.001			
%Total	[53.5]		Σ	5.65808			
		Div Tot [%]		0.105759			
		$1/x = \text{Estimated LC}_{50}$		9.5			

The Estimated LC<sub>50</sub> or EC<sub>50</sub> for fish, daphnids and algae are:

- □ Fish 9.5 mg/L
- □ Daphnids 13 mg/L
- □ Green Algae 9.3 mg/L

Realistically, given the variability of the bioassays used to determine the toxicity of the individual components and the variability of the mixture, a range for these  $LC_{50}$  and  $EC_{50}$  values of 3 to 100 mg/L is considered probable for EP-204. As a test of these calculations, there are experimental Daphnia magna data showing a 48-hour  $EC_{50}$ of 52 mg/L (8). This is certainly in the range suggested above but about 5 fold higher than the calculated value; however, it was remarked in the laboratory report that the test substance was "not completely soluble in the tested concentration range".

Analysis of the EP-204 lot (test material was Oxoel 800) used to expose Daphnia is shown in Table 10. In addition, the table contains columns giving the experimental (e) or predicted (p) water solubility and the experimental (e) or predicted (p) daphnia 48-hour  $EC_{50}$  for each component. The final column is the calculated concentration of each individual component at a concentration of 50 mg/L (the  $EC_{50}$ ) of the whole material.

Examination of Table 10 reveals that at the  $EC_{50}$  of 52 mg/L, all the identified major components are predicted to be fully soluble; however, some may have partitioned into the small amount of insoluble material observed in the test vessel. The insoluble material may be high molecular weight components from the "high-boiling components". It can be concluded that a typical sample of EP-204 is of low toxicity to daphnia in spite of the

ECOSAR prediction of a lower  $LC_{50}$  due to the presence of diethyloctanol in this particular sample at 5 to 10%. It is further concluded that these components do not have an apparent synergistic activity on one another and estimation of aquatic toxicity for this mixture by estimation from the components is a conservative way to evaluate the aquatic hazard of EP-204.

Component	Percent	Water Solubility	[Component]	EC <sub>50</sub>
(test material was Oxoel 800)		(mg/L)	(mg/L) at 50	(mg/L)
			mg/L EP-204	
2,4-Diethyl-1,5-octanediol	51.9	44.4 (p)	26 (p)	7.1 (p)
2-Ethyl-1,3-hexanediol	9.1	4200 (e)	4.5 (p)	268 (p)
2-Ethylhexanol	12.6	880 (e)	6.3 (p)	39 (e)
Diethyloctanol	5-10	18.7 (p)	2.5-5 (p)	0.6 (p)
High-boiling components	20	Unknown Possibly < 1	10 (p)	?

Table 10. Analysis of EP-204 sample used for daphnia study.

In addition to solubility, persistence of these alcoholic components is another issue that should be considered in the aquatic-hazard assessment of EP-204. Aquatic toxicity and solubility have an inverse relationship for the neutral organic components of EP-204; thus, the more toxic materials are expected to be of lower solubility reducing their aquatic toxicity hazard. It has been determined that EP-204 is readily biodegradable and while this determination was for only one production run, this finding and structural examination of the most prevalent components suggest that none will be resistant to bacterial action in the environment.

**Recommendation:** No additional ecotoxicity studies are recommended. The available information fills the HPV required data elements.

### **Health Effects**

An acute oral toxicity study has been conducted on commercial EP-204 (test substance Oxoel 800) showing an  $LD_{50}$  in male and female rates greater than 5000 mg/kg without indications of specific toxic effects (18). Several studies have been conducted on individual components of EP-204 that cover repeat dose, reproductive and developmental endpoints. Especially relevant are toxicity studies of 2-ethylhexanol and 2-ethyl-1,3-hexanediol.

2-Ethylhexanol is a high volume chemical used in the manufacture of plasticizers such as diethylhexyl phthalate and diethylhexyl adipate. As a result of the plasticizer end use and potential for consumer exposure, 2-ethylhexanol has been well studied toxicologically.

In the past, 2-ethyl-1,3-hexanediol was used commercially as an insect repellent and is still used today as a solvent in cosmetics. The pesticide registration was voluntarily withdrawn after a developmental toxicity study showed malformations in rat fetuses at maternally toxic doses. Because of this former use as an insect repellent and current use in cosmetics, this material has been fairly well studied regarding toxicity, especially by the dermal route. Since withdrawal of its pesticide registration and use as an insect repellent, fewer new studies have been reported.

2-Ethyl-1,3-hexanediol has been nominated to the NTP as a candidate for reproductive and developmental studies. Its current NTP status is "Deferred pending an evaluation of an industry study and EPA's risk management assessment". The safety of 2-ethyl-1,3-hexanediol as a solvent in cosmetics was reviewed for FDA by the Cosmetics Ingredients Review (CIR) Expert Panel and their published conclusion is "safe as used in concentrations up to five percent" (19).

## Metabolism

Adsorption, distribution, metabolism and excretion are important processes that facilitate an understanding of the potential health effects of a material and allow the extrapolation of data among studies and routes of exposure. This is particularly true in the case of EP-204 where common metabolic routes, fates and inter-conversions of the individual EP-204 components justify the use of data from representative components to evaluate the health hazard of the commercial product.

It is postulated that most EP-204 components are metabolized by oxidation to a carboxylic acid and then either conjugated and excreted or are broken down fully by a series of oxidation reactions (primarily beta oxidation). Thus, after the initial oxidation of the alcohol by dehydrogenases, the fatty acid metabolism system treats the resulting carboxylic acids as fatty nutrients. The final products are carbon dioxide and acetyl-CoA with formation of ATP along the way. Several published studies support this hypothesis.

It is known that after oral administration, 80% of the absorbed 2-ethylhexanol is excreted in the urine and only about 6% is expired as carbon dioxide. In the rat, 2-ethylhexanol is initially rapidly oxidized to 2-ethylhexanoic acid and then apparently conjugated and filtered by the kidney faster than it can be metabolized via beta oxidation. Presumably, the carbon dioxide is formed primarily by beta oxidation of 2- ethylhexanoic acid. Evidence for beta oxidation also comes from the identification of small quantities of 2- and 4-heptanone in the urine, which are formed by a partial beta oxidation followed by decarboxylation rather than beta scission (20).

In a study of 2-ethyl-1,3-hexanediol metabolism, investigators were unable to detect any metabolites when 2ethyl-1,3-hexanediol was fed to rabbits (21). This suggests that the metabolism of 2-ethyl-1,3-hexanediol via beta oxidation proceeds more readily than that of 2-ethylhexanol. Additional confirmation comes from a pharmacokinetics study of (1,3-<sup>14</sup>C)- 2-ethyl-1,3-hexanediol that was conducted following iv dosing of male Fischer 344 rats. Pharmacokinetic analyses of the plasma data indicated that there is dose linearity in the 1.5 to 150 mg/kg range, and that 2-ethyl-1,3-hexanediol is cleared from plasma in a bi-exponential manner according to first order transfer and elimination processes. The data show that 2-ethyl-1,3-hexanediol-derived radioactivity is rapidly distributed and then slowly eliminated probably as metabolites over a 48 hr period after a single iv injection. 2-Ethyl-1,3-hexanediol is not found in the urine as unchanged test material, which also indicates that this chemical is probably completely metabolized in the rat (22).

If the structures of 2-ethylhexanol and 2-ethyl-1,3-hexanediol are examined with regard to the biochemical events that are responsible for beta oxidation, this difference in elimination – primarily urinary excretion (2-ethylhexanol) versus complete metabolism (2-ethyl-1,3-hexanediol) - is logical. Figure 10 gives the structures of the EP-204 components 2-ethylhexanol and 2-ethyl-1,3-hexanediol. As beta-oxidation requires several distinct steps and as 2-ethyl-1,3-hexanediol has the beta carbon in an oxidized state already, it is well down the beta-oxidation pathway as it is absorbed. On the other hand, 2-ethylhexanol requires several metabolic steps before undergoing beta oxidation. As these steps require time and cofactors, there is more opportunity for renal filtration to remove a significant portion as the unchanged 2-ethylhexanol or its conjugated initial metabolite.

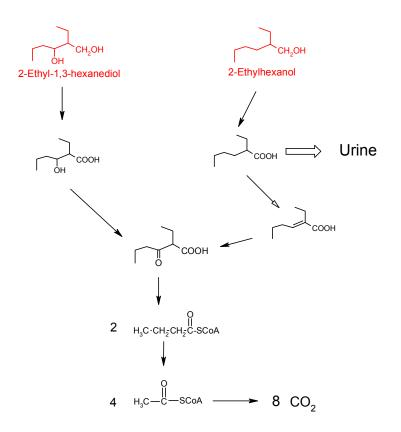


Figure 10. Major Excretion Routes for 2-Ethylhexanol and 2-Ethyl-1,3-hexanediol.

No information on the metabolism of higher congeners was located but based on the similarity in structure of these congeners with 2-ethyl-1,3-hexanediol, and their greater lipophilicity, it is anticipated that they compete favorably for beta oxidation rather than being excreted readily in the urine. It can be seen in Figure 11 that beta oxidation is an available option for the C-12 mono alcohol. Similarly, the C-12 diol (2,4-diethyl-1,5-octanediol) that was the major component of the EP-204 used in the daphnid test could be subject to beta oxidation; and it is pre-oxidized for the second round of beta oxidation. All of these metabolic schemes feed into the common intermediate 5-keto-2-ethylhexanoic acid that will undergo scission to two CoA conjugates of butyric acid, and on to acetyl CoA and finally carbon dioxide. The esters, acetals and ethers all will fit into this same metabolic scheme after hydrolysis or ether cleavage.

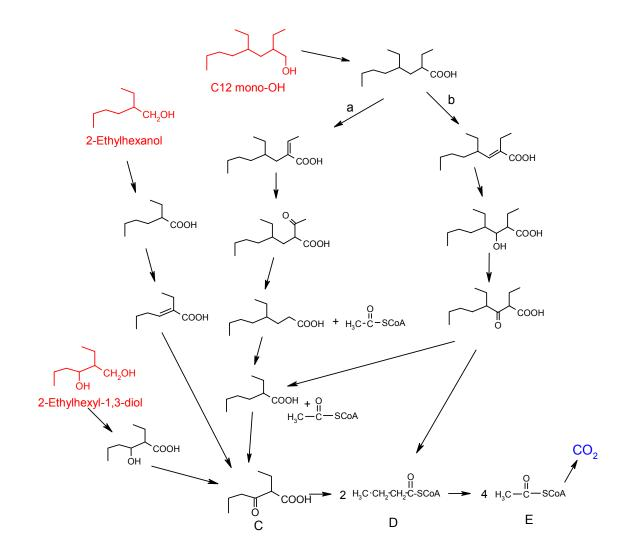


Figure 11. Common Metabolic Pathways of Major Components

In light of the similarity in structure of the most prevalent components of EP-204 and with the existence of a likely common metabolic path, the use of 2-ethylhexanol and 2-ethyl-1,3-hexanediol as surrogates for the entire mixture appears to be a logical and rational approach to understanding the hazard of EP-204.

### **Acute Toxicity**

#### **Oral Exposure**

The oral  $LD_{50}$  of EP-204 (test substance was Oxoel) was determined in rats to be greater than 5,000 mg/kg. This study used groups of 5 Wistar rats of each sex and a "limit-test" design at a 5000-mg/kg dose level. Mortality was reported only in 2/5 females that died within 48-hours of dosing. Clinical signs were indicative of narcosis but were generally unremarkable. No chemically-related findings were reported at necropsy.

This low toxicity of the mixture is consistent with available data on the components. One of the components expected to be more toxic, 2-ethylhexanal, has been found to have an oral  $LD_{50}$  in rats between 2,626 and 3,730 mg/kg body weight (23). Likewise, the acute  $LD_{50}$  for 2-ethylhexanal is reported as 3,000 mg/kg in rats (24). The C-8 diol 2-ethyl-1,3-hexanediol has a reported oral  $LD_{50}$  of 1,300 mg/kg (25) and the acute-oral toxicity of 2-ethylhexanol in rats is low with an  $LD_{50}$  between 2049 and 7000 mg/kg (26).

The testing of a production sample of the actual chemical mixture and finding it less acutely toxic than some of its components provides some assurance that the components are not acting synergistically to produce excess acute toxicity. Although this observation does not preclude synergism in repeated-dose studies, it mitigates the concern regarding synergistic action.

#### Inhalation Exposure

Low volatility limits the vapor inhalation hazard for EP-204, which is essentially a distillation residue. Verification of this comes form an acute inhalation study conducted by BASF on Oxoel 800. In this study, six rats of each sex were exposed to a saturated vapor of the test material generated at 20° C for a period of 7 hours (27). The nominal concentration calculated from the flow rate and material loss was 0.11 mg/L. No animals died during exposure or in the 14-day observation period. No significant clinical signs were observed.

Available data on components support a low level of inhalation toxicity. A subchronic inhalation study using an essentially saturated concentration of 2-ethylhexanol vapors (120 ppm) has been conducted with no mortality after 13-weeks of exposure for 6 hours a day. The aldehyde components are potential inhalation hazards but they are such strong respiratory irritants that significant exposure of workers is considered unlikely (28).

#### **Dermal Exposure**

Although the acute dermal toxicity of EP-204 itself has not been reported, there is a report of a dermal test of "2-Ethylhexanol – Heavy Parts" tested under the same CAS No. The value given for the dermal  $LD_{50}$  of this material in the rat is > 1740 mg/kg (29). This value is consistent with the dermal  $LD_{50s}$  of potential 2-Ethylhexanol – Heavy Parts" components; however, neither compositional data of the tested material nor details of the study are available.

Available data from components confirm low dermal toxicity. The acute  $LD_{50}$  of 2-ethylhexanal in the rabbit has been reported to be 4235 mg/kg (23). The acute  $LD_{50}$  of 2-ethylhexenal in the guinea pig is greater than 20 ml/kg (30). 2-Ethylhexanol is reported to have a rabbit dermal  $LD_{50}$  between 1980 and >2600 mg/kg and a rat dermal LD50 > 3000 mg/kg body weight (26). Pregnant rats all survived dermal application of 4 ml/kg of 2-ethylhexyl-1,3-diol for 10 consecutive days (31).

**Recommendation:** No additional acute toxicity studies are recommended. The available data fill the HPV required endpoints for acute toxicity. Although the available studies do not meet all the requirements of the current OECD guidelines in all cases, the weight of evidence shows that the oral, dermal and inhalation toxicity hazard is very low. Conduct of additional studies would not add significantly to our understanding of this material's toxicity and it is recommended that no additional acute toxicity studies be conducted.

## **Repeated Dose Toxicity**

#### **Oral Exposure**

No repeated dose studies have been conducted on EP-204 itself, but several of its components have been investigated in repeated-dose studies. Based on the variety of possible structures contained in EP-204, the components and surrogates below are considered to be reasonably predictive of the repeated dose hazard of EP-204. Supporting this contention are metabolic data from 2-ethylhexanol that show complete metabolism of this substance to carbon dioxide and products of intermediary metabolism is possible (although urinary excretion of conjugates is normally an important means of excretion). As the C-8 aldehydes metabolically interconvert with 2-ethylhexanol, and as the higher homologs have the same basic structural components, all components are anticipated to be fully degraded in mammals by means of shared metabolic pathways initiated by oxidation to a carboxylic acid followed by a series of beta oxidations to four and two carbon compounds that are excreted (e.g. carbon dioxide) or incorporated into intermediary metabolism. The point being that these compounds can be handled by the body in a manner similar to nutrients without the build up of non-metabolizable or reactive structures; thus, adverse effects are considered unlikely after low-level exposure.

Recently conducted 13-week (32) and 2-year (33) studies are available for 2-ethylhexanol by oral gavage. In the 13-week study, groups of rats (10 animals of each sex) received daily oral gavage doses of 0, 25, 125, 250 or 500 mg/kg on 5 consecutive days per week for 13 weeks. Peroxisome proliferation was also determined in satellite groups of animals. The 500-mg/kg dose was associated with significant peroxisome proliferation and systemic toxicity as evidenced by a small but statistically significant (p < 0.01) reduction in body weight gain in rats of each sex. Target organs were the liver (increased organ weights with peroxisome proliferation and decreased peripheral lobular fatty infiltrate) and forestomach (acanthosis in the mucosa). There was also a slight increase in relative testis weight at 500 mg/kg but this was not correlated with any morphological changes. Reduced relative ovarian weights were seen at 250 mg/kg but did not occur at 500 mg/kg and were considered incidental, as there was no morphological correlate. It was concluded that 125 mg/kg was the NOEL based on treatment-related organ weight changes at 250 mg/kg (increased relative liver and kidney weights in males and females). The primary "adverse" effect was peroxisome proliferation noted in the 500 mg/kg males and females. Based on the results, the NOAEL was considered to be 250 mg/kg as the liver and kidney weight changes were probably adaptive since no histopathologic correlates were reported.

Chronic toxicity and carcinogenicity studies of 2-ethylhexanol in Fischer-344 rats were conducted at 50, 150, or 500 mg/kg/day 2-ethylhexanol by oral gavage for 24 months. Females showed a dose related increase in mortality, with 52% mortality at 500 mg/kg. Dose related reductions in weight gain were observed for both species. Increased focal lesions and lung discoloration was observed in rats at the 500 mg/kg dose. Significant increases in stomach, kidney and brain relative weights were observed in male rats at 150 mg/kg, with testis relative weight increase at the high dose. Female rats had significantly increased stomach, liver, kidney and brain relative weights at the 150 and 500 mg/kg doses. Microscopic examination showed changes in stomach, liver, lung, spleen, mesenteric and mandibular lymph nodes, kidney and prostrate at the 150 and 500 mg/kg doses. The 50 mg/kg dose produced a 6% increase in relative female stomach weight. The authors concluded that 2-ethylhexanol does not cause tumors in rats (33).

A 90-day subchronic inhalation study of 2-ethylhexanol has also been recently published (34). This study was performed on Wistar rats in accordance with OECD testing guidelines. Groups of 10 rats of each sex were exposed to 2-ethylhexanol vapor at concentrations of 15, 40 and 120 ppm (saturated vapor at 20° C) for 6 hours/day for 90 days. Controls were exposed to air under the same conditions. No substance-related adverse effects were observed for body weight, body weight gain, mortality, organ weights, clinical biochemistry and hematological parameters including clotting time. Cyanide-insensitive palmitoyl-CoA oxidation, a marker for peroxisome proliferation, was not elevated in this study. There were no findings related to the treatment with 2-ethylhexanol either at necropsy or at histological examination. The highest concentration tested under these conditions (120 ppm) was found to be the NOAEL for rats of each sex.

#### **Other Components**

The subchronic toxicity of 2-ethyl-1,3-hexanediol was evaluated using groups of rats (five of each sex) given doses of 0, 100, 300, or 1000 mg/kg-day, five days per week over a 29-day period (35). No effects were reported

with regard to mortality, clinical behavior, body weight, feed consumption, or serum chemistry. White blood cell counts, relative liver weights, and relative spleen weights were elevated in females receiving 300 or 1000 mg/kg-day, rats of each sex given 1000 mg/kg, and males given 1000 mg/kg, respectively. Platelet counts were lower in females in the 1000 mg/kg group. The NOAEL was considered to be 100 mg/kg.

The dermal subchronic toxicity of 2-ethyl-1,3-hexanediol has been studied in rats (36). Undiluted test material was applied to the skin of eight-week old Fischer-344-rats at daily doses of 0, 0.5, 2.0, or 4.0 ml/kg, 5 days a week for 9 days or 13 weeks. Selected rats were killed on the last day of the 13-week study, on the tenth day of the 9-day study, or 3 to 5 days or 6 weeks after the last dose of the 13-week study and necropsied. No clinical signs of systemic toxicity or skin irritation were seen in either the 9-day or 13 week study. Slight decreases in body weight gain were reported for the 4.0 ml/kg group males in the 9-day study and for the 4.0 ml/kg rats of each sex in the 13-week study. No treatment related changes in hematology or serum and urinary chemistry were seen. The only treatment-related organ or tissue change identified was a slight increase in relative liver weight seen in the 4.0 ml/kg females after 9 days of treatment and the 4.0 ml/kg males after 13 weeks of treatment. The authors concluded that repeated skin applications of undiluted 2-ethyl-1,3-hexanediol did not cause local skin reactions or systemic toxicity in rats. The slight increases in relative liver weight seen in high dose females in the 9-day study and high dose males in the 13-week study probably reflect an adaptive hypertrophy associated with the metabolism of test substance since these weight increases were not accompanied by any biochemical or morphological evidence of liver injury. The 9-day and 13-week NOAEL was considered to be 4.0 ml/kg.

Repeated administration of 2-ethylhexanal in the diet of rats for three weeks, at about 2,000 mg/kg-day, leads to moderate peroxisome proliferation in the liver as well as hypolipidemia and hepatomegaly (37). An OECD 412 Guideline inhalation study has been conducted on 2-ethylhexanal but the available information giving the results is too limited to draw any conclusions (38).

In summary, available studies of major components of EP-204 have revealed that the materials can be completely metabolized by the body as fatty nutrients with the only effect being an adaptive stimulation of the liver. It is anticipated that all structurally related components will share similar metabolic fates causing liver stimulation (peroxisome proliferation and hypertrophy) as hallmark effects.

**Recommendation:** No additional repeated-dose studies are recommended. The available data adequately fill the HPV required data element for repeated-dose toxicity.

## **Genetic Toxicity**

The SIDS/HPV requirement for genetic toxicity screening is for two end-points, one sensitive to point mutation and one sensitive to chromosomal aberrations. In the case of this material, adequate tests have been conducted on several components of the mixture (indicating low genotoxic hazard) but not on the mixture as a whole to cover either of these endpoints.

Component	Test System	Result	Ref
2-Ethylhexanol	Ames Test [RS]	neg	39
	Ames Tests (multiple)	neg	40, 41, 42, & others
	In vitro CA [RS]	neg	39
	In vitro SCE	neg	39
	HGPRT assay (CHO cells)	neg	43
	Mouse lymphoma assay	neg	44
	Mouse micronucleus (in vivo)	neg	45
	Many others	neg	46
2-Ethyl-1,3- hexanediol	Ames test (multiple)	neg	47, 48, 49
	Gene mutations in CHO cells	neg	47
	SCE in CHO cells	neg	47
	Mouse lymphoma	+/-	48
	CA in CHO cells	+/-	47
	Mouse micronucleus (in vivo)	neg	48
2-Ethylhexenal	Ames test	neg	50, 51
2-Ethylhexanal	Ames test	neg	52
Butyraldehyde	Ames test (multiple)	neg	53, 54, 55, 56
	CA in CHO cells	neg	57
	HGPRT	pos	58
	SCE in CHO cells	pos	57
	SCE in human lymphocytes	neg	59
	Drosophila SLRL test	neg	60, 61

CA= chromosome aberration test, SCE = sister chromatid exchange test, SLRL = sex-linked recessive lethal, [RS] = robust summary prepared

#### Table 11. Genotoxicity of EP-202 Components

#### Genetic Toxicology in vivo

Some *in vivo* genotoxicity studies have been conducted on the components of EP-204 and representative results are shown in Table 11. The *in vivo* studies support the *in vitro* data indicating a minimal genotoxic hazard for EP-204.

**Recommendation:** No additional genetic toxicity testing is recommended as the SIDS requirement for genetic testing is filled by data on the individual components.

#### **Reproductive Toxicity**

Although no studies of the EP-204 mixture have been conducted, some of the components have been evaluated and found to have little capacity to produce specific reproductive toxicity. As is the case for most of the health effects studies of EP-204, 2-ethylhexanol is considered to be the most appropriate surrogate for this mixture.

Although a proper guideline-like reproductive toxicity study of 2-ethylhexanol was not found, there are modern 13-week (32) and chronic studies (33) of this material in which the reproductive organs were evaluated. In the case of the 13-week study, gavage dose levels were 0, 25, 125, 250 or 500 mg/kg. The reproductive-organ evaluation showed that aside from an increase in testes weights at the high dose unaccompanied by histological changes, there were no effects on reproductive organs. Results from the chronic study are similar. In addition to these evaluations, there is a dosed-feed developmental toxicity study of 2-ethylhexanol that was conducted in mice at 0, 17, 60 or 194 mg/kg-day (vide post) by the NTP with negative results (65, 66). This combination of lack of effects on reproductive organs combined with a modern developmental toxicity study indicating no developmental effects fulfills the HPV reproductive toxicity endpoint.

Another surrogate chemical for use in assessing the reproductive toxicity of EP-204 is diethylhexyl adipate (DEHA, the diester of adipic acid with 2-ethylhexanol). DEHA is known to be well absorbed by rodents and primates and rapidly converted (both in the gut and after systemic absorption) to 2-ethylhexanol and adipic acid (62). Like 2-ethylhexanol, adipic acid is metabolized via beta-oxidation but metabolized to succinic and acetic acids, and subsequently to other normal intermediary metabolites (63). In a one-generation reproductive study (64), groups of Wistar-derived rats (15 males/dose; 30 females/dose) were administered DEHA in their diets at a level of 0, 28, 170, or 1080 mg/kg/day. After 10 weeks on the diet, the animals were mated to produce one-generation of offspring that was reared to day-36 post partum. Test substance was administered continuously throughout the study (approximately 18-19 weeks of exposure). No effects were seen on male or female fertility. At the highest dose, however, there was a reduction in the body weight gain of the dams during gestation; an increase in liver weight in both male and female parents; and reductions in offspring weight gain, total litter weight, and litter size. The NOAEL and LOAEL for this study were also 170 and 1080 mg/kg/day DEHA [about 120 and 760 mg/kg/day 2-ethylhexanol], respectively. In summary, DEHA administration to male and female rats did not interfere with fertility, even at parentally toxic doses.

Reproductive effects have been adequately assessed through the combination of the negative reproductive and developmental toxicity studies on components of this complex mixture and the subchronic study. Conduct of additional studies on a low-exposure variable mixture would not be a sufficient contribution to warrant use of animals for testing.

**Recommendation:** No additional reproductive testing is recommended. The available data on components provided sufficient information for informed hazard determination.

### **Developmental Toxicity**

EP-204, as a specific mixture, has not been tested for developmental toxicity but major components have been evaluated and found to have little capacity to produce specific developmental toxicity. As is the case for most of the health effects studies of EP-204, 2-ethylhexanol is considered to be the most appropriate surrogate for this mixture.

The National Toxicology Program has conducted a developmental toxicity study on 2-ethylhexanol in pregnant Swiss mice (65, 66). In this study, groups of 28 pregnant Swiss (CD-1) mice were treated with 2-ethylhexanol (2EH) in feed at 0, 90, 300 or 900 ppm in feed (corresponding to 0, 17, 60, 194 mg/kg-day) in a microencapsulated form. At sacrifice on gestational-day 17, the number of ovarian corpora lutea and uterine implantation sites, including resorptions, and dead or live fetuses, were recorded. Live and dead fetuses were weighed. Live fetuses were sexed and examined for external, visceral and skeletal malformations and variations. No adverse effects on development were reported; however, no maternal toxicity was observed. The NOAEL for developmental and maternal toxicity was > 194 mg/kg.

Dermally administered 2-ethylhexanol was evaluated for developmental toxicity using three groups of 25 pregnant female Fischer 344 rats treated cutaneously with 2-ethylhexanol at dose levels of 0, 0.3, 1.0, or 3.0 ml/kg-day for 6 hours per day on gestation days 6 through 15 (67). No treatment-related maternal deaths or early pregnancy losses were seen in the treatment groups, but maternal weight gain was significantly reduced during gestation day 6 through 9 in the high-dose animals. Exfoliation and crusting were seen at treatment sites at all dose levels and erythema at dose levels of 1.0 and 3.0 ml/kg-day. Low-dose groups, showed an increase in postimplantation loss, decreased litter size, and reduced fetal body weights but this was not observed in the high-dose group; thus a dose-response relationship was not observed for these parameters. There were no significant increases in incidence of malformations in the 2-ethylhexanol groups relative to the sham treatment group. It can be concluded that 2-ethylhexanol has no activity as a developmental toxin by the dermal route in rats. The NOAEL's are considered to be: developmental 3 ml/kg-day, maternal systemic toxicity 1.0 ml/kg-day, and no NOAEL was identified for maternal dermal effects.

As discussed earlier (vide ante), another surrogate chemical for use in assessing the toxicity of EP-204 is diethylhexyl adipate (DEHA, the diester of adipic acid with 2-ethylhexanol). DEHA is rapidly absorbed by rodents and converted to 2-ethylhexanol (68). In a one-generation reproductive study (69), groups of Wistarderived rats (15 males/dose; 30 females/dose) were administered DEHA in their diets (0, 28, 170, or 1080 mg/kg/day). After 10 weeks on the diet, the animals were mated to produce one-generation of offspring that was reared to day-36 post partum. Test substance was administered continuously throughout the study (approximately 18-19 weeks of exposure). No effects were seen on male or female fertility. At the highest dose, however, there was a reduction in the body weight gain of the dams during gestation; an increase in liver weight in both male and female parents; and reductions in offspring weight gain, total litter weight, and litter size. In summary, DEHA administration to pregnant female rats was associated with only minor manifestations of fetal toxicity at maternally toxic doses. The developmental and maternal NOAEL were 170 mg/kg-day DEHA (~ 120 mg/kg/day 2-ethylhexanol).

2-Ethyl-1,3-hexanediol was studied in an oral-gavage developmental toxicity study sponsored by Kodak (70). In this study, developmental toxicity was evaluated in groups of pregnant Charles River CD rats administered test material by gavage at dose levels of 0, 500, 1000, 2000, or 4000 mg/kg on days 6-15 of gestation. Surviving rats were sacrificed on gestation day 20 for evaluation of the gestational products. One dam at 2000 and seven dams at 4000 mg/kg died on test. Signs of maternal toxicity were observed at 2000 mg/kg and above and included: weakness; dehydration; respiratory problems; abnormal gaits; nasal discharge; porphyrin tears; diarrhea; reduced fecal volume; hypothermia; reduced mean body weights (at all dose levels); significantly increased mean relative liver weights (2000 mg/kg); necrosis of the glandular gastric mucosa; excessive mucus secretion in the cecum; and atrophy of the thymus and adipose tissues. Significantly increased early resorptions were observed at 2000 mg/kg. Fetal malformations were increased for the following at 2000 mg/kg: missing tails; abnormal curvature of the hindlimbs; arthrogyroposis; shortened trunk in the lumbar region; umbilical hernia; and rudimentary (filamentous) tails (at 500, 1000, and 2000 mg/kg). There were no compound-related changes in mean number of corpora lutea, number of implantation sites, viable fetuses/litter, or pre-implantation losses. It is concluded that administration of test material was associated with developmental toxicity at maternally toxic doses. Neither maternal nor developmental NOAELs were identified; however 1000 mg/kg appears to be a developmental NOAEL for major malformations.

2-Ethyl-1,3-hexanediol was also studied in a dermal-administration developmental toxicity study. In this study, developmental toxicity was evaluated in groups of 25 timed-pregnant CD rats administered test material by cutaneous application of undiluted test material at dosages of 1.0, 2.0 and 4.0 ml/kg-day for 6 hr/day under occlusion on gestational days 6-15 inclusive (31). A control group was treated with water using the same exposure regimen. Maternal toxicity was present at 4.0 ml/kg-day (reduced body weight gains and mild skin irritation that were not statistically significant, and statistically significant increased liver weight), and also minimally at 1.0 and 2.0 ml/kg/day (mild skin irritation and slight but significant increase in relative liver weight). At 4.0 ml/kg-day there was one visceral malformation (unilateral hydroureter), increased incidences of three visceral variants (atelectasis, dilated lateral cerebral ventricle, and bilateral dilated ureter), and 13 skeletal variants affecting several skeletal districts. At 2.0 mL/kg/day no malformations were observed, but the incidence of two

visceral variants (dilated lateral cerebral ventricle and bilateral dilated ureter) and one skeletal variant (reduced caudal segments) was increased. The authors concluded that, under the conditions of this study, 2-ethyl-1,3-hexane-1,3-diol is considered a weak developmental toxicant at 4.0 or 2.0 ml/kg-day, and 1 ml/kg-day was a "no-observed effect level" for developmental toxicity.

Both the oral and the dermal developmental toxicity studies of 2-ethyl-1,3-hexanediol are consistent with this material not having developmental toxicity below maternally toxic doses.

In summary, major components of EP-204 have been tested for developmental toxicity and found to produce adverse fetal effects only in the presence of maternal toxicity. Results from these major components are considered to be representative of the developmental toxicity of EP-204 as a mixture.

**Recommendation**: No additional developmental toxicity testing is required as the available data are sufficient to assess the developmental toxicity of the most volatile component of this material. Conduct of additional studies on a low-exposure variable mixture would not be a significant enough contribution to warrant the use of experimental animals in light of the available information on major components and the composition of EP-204.

## Conclusions

With regard to the parameters specified in the EPA HPV Challenge program, it is concluded that the available information on major components of the mixture EP-204 and on commercial EP-204 itself meet all requirements for physicochemical parameters, fate information, aquatic toxicity and mammalian toxicity. Although the available studies do not meet all the requirements of the current OECD guidelines in all cases, taken together the information provides a reliable hazard assessment.

#### References

- 1 Technical Data Sheet for EP-204 2-Ethylhexanol Heavies, dated December 2003 BASF Corporation .
- 2 Technical Bulletin for EP-204 2-Ethylhexanol Heavies, BASF Corporation, Freeport TX., printed 1997.
- 3 Sicherheitsdattenblatt für Ocooel 800, BASF version of 07.03.2002
- 4 Estimated from initial boiling point, see robust summary
- 5 Range of values from most prevalent compounds. Experimental values and EPIWIN estimates. See table of values in text.
- 6 Based on understanding of reaction chemistry and inspection of chemical structures.
- 7 BASF AG, Labor Okologie und Umweltanalytic: unpublished report, Prufung der biologischen Abbaubarkeit von Oxooel 800 in CO2 Entwicklungtest. Project Number 96/0418/22/1 7 Feb 1997.
- 8 Determination of the acute effect of Oxo Oil 800 on the swimming ability of the water flea Daphnia magna STRAUS. Final Report Project Number 96/0418/50/2 BASF AG 10.07.1998.
- 9 Value from IUCLID 2000 document for 2-Ethylhexanol (CASNO 104-76-7).
- 10 Huels AG: Report No. FK 1368, 1997 (unpublished) as cited in IUCLID 2000 document for 2-Ethylhexenal (CASNO 645-62-5).
- 11 Hoechst AG, unveroeffentlichte Untersuchung 79.0533, (1979) zitiert im Hoechst–GDS vom 29.04.1994 as cited in IUCLID 2000 document for 2-ethylhexanal (CASNO 123-05-7).
- 12 Value from IUCLID 2000 document for n-Butanol (CASNO 71-36-3). I
- 13 BASF AG, Okologie–Labor; unveroeffentl. Untersuchung (1165/87) as cited in IUCLID 2000 document for 2-Ethylhexenal (CASNO 645-62-5).
- 14 BASF AG, Labor Okologie; unveroeffentlichte Untersuchung, (0423/88) as cited in IUCLID 2000 document for 2-ethylhexanal (CASNO 123-05-7).
- 15 BASF AG(1988), Labor Okologie: Unveroeffentlichte Untersuchung: Algentest vom 16.06.1988 (2/x165/87/t72) as cited in IUCLID 2000 document for 2-Ethylhexenal (CASNO 645-62-5).
- 16 ECOSAR modeling program, version 0.99f, as found in EPIWIN v 3.05, Syracuse Research Corporation, Syracuse NY (April 2000).
- 17 Clemens, H.P., and K.E. Sneed. Lethal Doses of Several Commercial Chemicals for Fingerling Channel Catfish. U.S.Fish Wildl.Serv.Sci.Rep.Fish.No.316, U.S.D.I., Washington, D.C. 1959. Ac cited in EPA ECOTOX Data Base.
- Laboratory Report, BASF Toxikologie, Study of the Acute Oral Toxicity to Rats. Substance 84/44, Oxool 800.
   30 August 1984.
- 19 J. Amer. Coll. Toxicol 13(6):418-436 1994
- 20 Albrow PW, The metabolism of 2-ethylhexanol in rats. Xexnbiotica 5: 625-636 (1975)
- 21 Clayton, G. D. and F. E. Clayton (eds.). Patty's Industrial Hygiene and Toxicology: Volume 2A, 2B, 2C: Toxicology. 3rd ed. New York: John Wiley Sons, 1981-1982. 3889

- 22 Frantz SW, Grosse CM. Tallant MJ, Ballantyne B. Pharmacokinetics of 2-ethyl-1,3-hexanediol: I. Systemic disposition following single intravenous doses in male Fischer 344 rats. Drug Metab Dispos; 19 (5). 1991. 881-888.
- 23 Anonymous. 2-Ethylhexanal. Toxikologische Bewertung. Heidelberg, Berufsgenossenschaft der chemischen Industrie Vol:113 (1989) 9 p
- 24 Journal of Industrial Hygiene and Toxicology.26:269,1944 as cited in RTECS.
- 25 Hazardous Substance Databank record for 2-Ethylhexenal. Record # 1716 update of 3/5/2003.
- 26 2-Ethylhexanol. Toxikologische Bewertung. Heidelberg, Berufsgenossenschaft der chemischen Industrie Vol:114 (1995)
- 27 Study of Oxoel 800 in an acute inhalation risk test (rats). BASF 84/44 30 May 1984.
- 28 Patty's Industrial Hygiene and Toxicology, Fourth Edition Vol II 1993 page 292.
- 29 Chemopetrol, MSDS sheet for CASNO 68609-68-7. 2-Ethylhexanol-heavy parts, revised 11.11.2002.
- 30 Toxicology of Drugs and Chemicals," Deichmann, W.B., New York, Academic Press., 1969 p.699 1969 as cited in RTECS.
- 31 Neeper-Bradley TL, Fisher LC, Butler BL, Ballantyne B Evaluation of the developmental toxicity potential of 2-ethyl-1,3-hexanediol in the rat by cutaneous application. J Toxicol Cutaneous Ocul Toxicol 1994;13(3):203-14
- 32 Astill BD, Deckardt K, Gembardt C, Gingell R, Guest D, Hodgson JR, Mellert W, Murphy SR, Tyler TR. Prechronic toxicity studies on 2-ethylhexanol in F334 rats and B6C3F1 mice. Fundam Appl Toxicol. 1996 29:31-9.
- 33 Astill BD ; Gingell R ; Guest D ; Hellwig J ; Hodgson JR ; Kuettler K ; Mellert W ; Murphy SR ; Sielken RL Jr; Tyler TR Oncogenicity Testing of 2-Ethylhexanol in Fischer 344 Rats and B6C3F1 Mice. Fundamental and Applied Toxicology, 1996, 31: 29-41.
- 34 Klimisch H-J, Deckardt K, Gembardt C, Hildebrand B. Subchronic Inhalation Toxicity Study of 2-Ethylhexanol Vapour in Rats. Food And Chemical Toxicology; 36 (3). 1998. 165-168.
- 35 Eastman Kodak TCSA 8(e) submission: A four week oral toxicity study of 2-ethyl-1,3-haxanediol in the rat TSCA Sect. 8E Rec 02/06/89 EPA/OTS; Doc #89-890000193
- 36 Van Miller JP, Losco PE, Neptun DA, Ballantyne B. Repeated Exposure Toxicity of 2-Ethyl-1,3-hexanediol by Cutaneous Applications to the Rat for 9 and 90 Days. Veterinary and Human Toxicology, 1995 Vol. 37: 33-36.
- 37 As cited in: 2-Ethylhexanal. Toxikologische Bewertung. Heidelberg, Berufsgenossenschaft der chemischen Industrie Vol:113 (1989) 9 p
- 38 See ECB IUCLID-2000 Document for 2-Ethylhexanal for limited details of this TNO study.
- 39 Data found on NTP public database at http://ntp-apps.niehs.nih.gov/ntp\_tox/index.cfm
- 40 Huls Report No 87/353, 1987 (unpublished) as cited in ECB IUCLID-2000 document for 2-Ethylhexanol.

- 41 Kirby PE, et al.(1982). Evaluation of di(2–ethylhexyl)phthalate and its major metabolites in the Ames test and L51 78Y mouse lymphoma mutagenicity assay. Environ Mutagen 4, 388–389. as cited in ECB IUCLID-2000 document for 2-Ethylhexanol.
- 42 EPA Document No. 878213941, Microfiche No. OTS0206391 (1984) as cited in ECB IUCLID-2000 document for 2-Ethylhexanol.
- 43 Litton Bionetics Inc. (1985). Evaluation of 2–Ethylhexanol (2–EH) in the CHO/HGPRT forward mutation assay. No.PE–27.O–GT–LB. as cited in ECB IUCLID-2000 document for 2-Ethylhexanol.
- 44 Kirby PE, et al. (1982). Evaluation of di(2–ethylhexyl)phthalate and its major metabolites in the Ames and L51 78Y mouse lymphoma mutagenicity assay. Environ Mutagen 4, 388–389. as cited in ECB IUCLID-2000 document for 2-Ethylhexanol.
- 45 EPA Document No. 86–870001604, Microfiche No. OTS0516185 (1982). ALSO Barber ED, et al. (1985). The Toxicologist 5(1), 211. . as cited in ECB IUCLID-2000 document for 2-Ethylhexanol.
- 46 See ECB IUCLID-2000 document for 2-Ethylhexanol
- 47 Slesinski RS, Guzzie PJ, Putman DL, Ballantyne B. In Vitro and In Vivo Evaluation of the Genotoxic Potential of 2-Ethyl-1,3-hexanediol. Toxicology, 1988 53:179-198.
- 48 Short-Term Test Program Sponsored by the Division Of Cancer Etiology, National Cancer Institute, Dr. David Longfellow, Project Officer, P. Y92 (as cited in CCRIS on NLM)
- 49 National Toxicology Program testing program result.
- 50 Zeiger, E, Anderson, B, Haworth, S, Lawlor, T And Mortelmans, K; Salmonella Mutagenicity Tests: IV. Results From the Testing of 300 Chemicals; Environ. Mol. Mutagen. 11(Suppl.12):1-158, 1988 as cited in ECB IUCLID-2000 document for 2-Ethylhexanol.
- 51 BASF AG, Abteilung Toxikologie, unveroeffentl. Untersuchung (90/566), 25.11.91 as cited in ECB IUCLID-2000 document for 2-Ethylhexanol.
- 52 Zeiger E. et al.: Environ. Molec. Mut., Vol. 11, Suppl. 12,1–158 (1988) as cited in ECB IUCLID-2000 document for 2-Ethylhexanal.
- 53 Sasaki Y. und Endo R.: Mutat. Res., 54, 251–252,(1978) as cited in ECB IUCLID-2000 document for Butyraldehyde
- 54 Florin I. et al.: Toxicology, 15, 219–232, (1979) as cited in ECB IUCLID-2000 document for Butyraldehyde
- 55 Pool B.L. und Wiessler M.: Carcinogenesis, 2, 991–997,(1981) as cited in ECB IUCLID-2000 document for Butyraldehyde
- 56 Mortelmans K. et al.: Environ. Mutagen., 8, Suppl.7, 1–119,(1986) as cited in ECB IUCLID-2000 document for Butyraldehyde
- 57 Galloway S.M. et al.: Environ. Molecular Mutagen., 10,Suppl.10, 1–35, (1987) as cited in ECB IUCLID-2000 document for Butyraldehyde
- 58 Brambilla G. et al.: Mutagenesis, 4, 277–279, (1989) as cited in ECB IUCLID-2000 document for Butyraldehyde

- 59 Obe G. und Beek B.: Drug and Alcohol Dependence, 4, 91–94, (1979) as cited in ECB IUCLID-2000 document for Butyraldehyde
- 60 Valencia R. et al.: Environ. Mutagen., 7, 325–348, (1985) as cited in ECB IUCLID-2000 document for Butyraldehyde
- 61 Valencia et al.: cited in Mason J.M. et al.: Env. molec. mutag. 19, 227-234 as cited in ECB IUCLID-2000 document for Butyraldehyde
- 62 Anonymous. Di-(2-ethylhexyl)adipat. Beratergremium fuer umweltrelevante Altstoffe (BUA) Vol:196 (1997)
- 63 Clayton, G.D., F.E. Clayton (eds.) Patty's Industrial Hygiene and Toxicology. 4th ed. New York, NY: John Wiley & Sons Inc., 1993-1994. 3587 and Rusoff II et al; Toxicol Appl Pharmacol 2: 316-30 (1960). As cited in NLM Hazardous Ssubstance DataBase record to adipic acid.
- 64 ICI. 1988b. ICI Central Toxicology Laboratory. Di-(2-ethylhexyl)adipate (DEHA): Fertility study in rats. Report CTL/P/2229 (unpublished study). As cited in IRIS, US EPA.
- 65 Price CJ; Tyl RW; Marr MC; Myers CB; Morrissey RE; Heindel JJ; Schwetz BA Developmental toxicity evaluation of DEHP metabolites in Swiss mice. Teratology 1991 May;43(5):457
- 66 Developmental Toxicity of 2-Ethylhexanol (CAS NO. 104-76-7) in CD-1 Swiss Mice NTP Study: TER90029. Abstract available on the NTP web site and the entire report is available from NTIS.
- 67 Developmental toxicity evaluation of 2-ethylhexanol administered cutaneously to Fischer 344 rats (final report) with attachments and cover letters dated 032189 and 050389, Bushy Run Research Center, EPA/OTS; Doc #86-890000216
- 68 Anonymous. Di-(2-ethylhexyl)adipat. Beratergremium fuer umweltrelevante Altstoffe (BUA) Vol:196 (1997)
- 66 ICI. 1988. ICI Central Toxicology Laboratory. Di-(2-ethylhexyl)adipate: Teratogenicity study in the rat. Report CTL/P/2119 (unpublished study). As cited in IRIS, US EPA.
- 70 Study on the developmental toxicity of 2-ethyl-1,3-hexanediol in rats (final report). EPA/OTS; Doc #89-890000090; TSCA Sect. 8E Rec 02/06/89, TSCATS/312452, NTIS/OTS0516641-1



# IUCLID

RECEIVED OPPT CRIC 04 JAN - 3 PM 12: 53

## **Data Set**

7
ation
ation
nd Regulatory Affairs 52243 0
1, 1.2, 2.1, 2.2, 2.3, 2.4, 2.5, 2.6.1, 3.1.1, 3.1.2, 3.3.1, 3.3.2, 4.3, 4.4, 5.1.1, 5.1.2, 5.1.3, 5.1.4, 5.4, 5.5, 5.6, 5.7, 5.8.1, 5.8.2 thout reliability, 1, 2, 3, 4 t flag, confidential, non confidential, WGK (DE), TA-Luft (DE), ty Dataset, Risk Assessment, Directive 67/548/EEC, SIDS

1. General Information	ld 68609-68-7 Date 24.12.2004	
1.0.1 APPLICANT AND COMPANY INFORMATION		

1.2 SYNONYMS AND TRADENAMES

## 2. Physico-Chemical Data

#### 2.1 MELTING POINT

Remark : As this material is a variable mixture this must be considered as only an approximation of the actual freezing point for any batch.	
Test substance : EP-204 CASNO 68609-68-7	
Reliability : (2) valid with restrictions	
Flag       : Critical study for SIDS endpoint         30.12.2003       (	(6)

#### 2.2 BOILING POINT

Value	: ca. 180 - 350 °C at 1013 hPa
Remark	: As this material is a variable mixture this must be considered as only an approximation of the boiling point for any batch.
Test substance Reliability	: EP-204 CASNO 68609-68-7 : (2) valid with restrictions
<b>Flag</b> 02.01.2004	: Critical study for SIDS endpoint (1)

#### 2.4 VAPOUR PRESSURE

Value Decomposition Method Year GLP Test substance	ca. 1 - 5 hPa at 25 °C other (calculated) :
Method	: The vapor pressure for the mixture is estimated using the mean of the Antoine & Grain methods as calculated using the MPBPWIN v1.40 program found in EPIWIN 3.05. The initial boiling point and the final boiling point are the only input parameters this estimate is based on, as the program is insensitive to structure if a determined boiling point is an input. Likewise, the program is insensitive to melting point when calculating VPs for liquids. The structure for 2-ethylhexyl-1,3-diol was entered to provide a reference value for one of the pure components. As this is a variable mixture, the initial and final boiling point values are also variable

2. Physico-Chemical			68609-68-7 24.12.2004
: Result	Experimental Database Structure Match: Name : 2-ETHYL-1,3-HEXANDIOL CAS Num : 000094-96-2 Exp MP (deg C): -40 Exp BP (deg C): 244 Exp VP (mm Hg): 3.00E-03 (extrapolated) Exp VP (deg C): 25 Exp VP ref : BLAINE,RL (1976)		
	SMILES : CCCC(O)C(CC)CO CHEM : EP-204 MOL FOR: C8 H18 O2 MOL WT : 146.23		
	++++++BASED ON INITIAL BP OF 180 deg C		
	SUMMARY MPBPWIN v1.40		
	Boiling Point: 242.50 deg C (Adapted Stein and Brow	wn M	lethod)
	Melting Point:-1.60 deg C (Adapted Joback Method)Melting Point:27.93 deg C (Gold and Ogle Method)Mean Melt Pt :13.17 deg C (Joback; Gold,Ogle Me Selected MP:Selected MP:13.17 deg C (Mean Value)	)	5)
	Vapor Pressure Estimations (25 deg C): (Using BP: 180.00 deg C (user entered)) (MP not used for liquids) VP: 0.197 mm Hg (Antoine Method) VP: 0.157 mm Hg (Modified Grain Method) VP: 1.37 mm Hg (Mackay Method) Selected VP: 0.177 mm Hg (Mean of Antoine & Gra	ain m	nethods)
	++++++ BASED ON FINAL BP OF 350 dec C SUMMARY MPBPWIN v1.40 Boiling Point: 242.50 deg C (Adapted Stein and Brow		lethod)
	Melting Point: -1.60 deg C (Adapted Joback Method Melting Point: 27.93 deg C (Gold and Ogle Method) Mean Melt Pt : 13.17 deg C (Joback; Gold,Ogle Me Selected MP: 13.17 deg C (Mean Value)	d) )	·
	Vapor Pressure Estimations (25 deg C): (Using BP: 350.00 deg C (user entered)) (MP not used for liquids) VP: 9.62E-007 mm Hg (Antoine Method) VP: 2.5E-006 mm Hg (Modified Grain Method) VP: 0.000262 mm Hg (Mackay Method) Selected VP: 2.5E-006 mm Hg (Modified Grain Method)	•thod)	)
Test substance :	EP-204 CASNO 68609-68-7	,	
Conclusion	The calculated vapor pressure for this mixture, assur material of boiling point 180 deg C, is approximately a variable mixture, a specific VP cannot be stated. It giving the VP as a range of 0.1 to 2 hPa is a conserv estimate.	0.2 n is co	nm Hg. As this i ncluded that

	iical Data	ld 68609-68-7 Date 24.12.2004
Reliability	: (2) valid with restrictions	
	Estimates using an acceptable method are assigr	ned a reliability score of 2.
<b>Flag</b> 02.01.2004	: Critical study for SIDS endpoint	(15) (18)
.5 PARTITION COEF	FICIENT	
Partition coefficient Log pow	: octanol-water : at °C	
pH value Method		
Year GLP	:	
Test substance	: other TS	
Result	Octanol water partition coefficients for the major of were obtained through the KOWWIN program (v1 structure of the component into the program using These codes are listed in the results section. Wh experimental value found in the database associate value was accepted. Where an experimental value program estimate was accepted. : KOWWIN Program (v1.66) Results: SMILES : CCCCC(CC)CO CHEM : 2-Ethylhexanol	I.66) by entering the g the SMILES code. here there was an ated with the program, that
	MOL FOR: C8 H18 O1 MOL WT : 130.23 Log Kow(version 1.66 estimate): 2.73	+
	MOL WT : 130.23 Log Kow(version 1.66 estimate): 2.73 TYPE   NUM   LOGKOW FRAGMENT DESCRIPTION	COEFF   VALUE
	MOL WT : 130.23 Log Kow(version 1.66 estimate): 2.73 TYPE   NUM   LOGKOW FRAGMENT DESCRIPTION Frag   2   -CH3 [aliphatic carbon] Frag   5   -CH2- [aliphatic carbon] Frag   1   -CH [aliphatic carbon] Frag   1   -OH [hydroxy, aliphatic attach] Const   Equation Constant	COEFF   VALUE   0.5473   1.0946   0.4911   2.4555   0.3614   0.3614  -1.4086   -1.4086
	MOL WT : 130.23 Log Kow(version 1.66 estimate): 2.73 TYPE   NUM   LOGKOW FRAGMENT DESCRIPTION Frag   2   -CH3 [aliphatic carbon] Frag   5   -CH2- [aliphatic carbon] Frag   1   -CH [aliphatic carbon] Frag   1   -OH [hydroxy, aliphatic attach]	COEFF   VALUE   0.5473   1.0946   0.4911   2.4555   0.3614   0.3614  -1.4086   -1.4086
	MOL WT : 130.23 Log Kow(version 1.66 estimate): 2.73 TYPE   NUM   LOGKOW FRAGMENT DESCRIPTION Frag   2   -CH3 [aliphatic carbon] Frag   5   -CH2- [aliphatic carbon] Frag   1   -CH [aliphatic carbon] Frag   1   -OH [hydroxy, aliphatic attach] Const     Equation Constant SMILES : CCCC=C(CC)C=O CHEM : 2-Ethylhexenal MOL FOR: C8 H14 O1 MOL WT : 126.20 Log Kow(version 1.66 estimate): 2.62	COEFF   VALUE   0.5473   1.0946   0.4911   2.4555   0.3614   0.3614  -1.4086   -1.4086   0.2290 Log Kow = 2.7319
	MOL WT : 130.23 Log Kow(version 1.66 estimate): 2.73 TYPE   NUM   LOGKOW FRAGMENT DESCRIPTION Frag   2   -CH3 [aliphatic carbon] Frag   5   -CH2- [aliphatic carbon] Frag   1   -CH [aliphatic carbon] Frag   1   -OH [hydroxy, aliphatic attach] Const     Equation Constant SMILES : CCCC=C(CC)C=O CHEM : 2-Ethylhexenal MOL FOR: C8 H14 O1 MOL WT : 126.20 Log Kow(version 1.66 estimate): 2.62 TYPE   NUM   LOGKOW FRAGMENT DESCRIPTION	COEFF   VALUE   0.5473   1.0946   0.4911   2.4555   0.3614   0.3614   -1.4086   -1.4086   0.2290 Log Kow = 2.7319
	MOL WT : 130.23 Log Kow(version 1.66 estimate): 2.73 TYPE   NUM   LOGKOW FRAGMENT DESCRIPTION Frag   2   -CH3 [aliphatic carbon] Frag   5   -CH2- [aliphatic carbon] Frag   1   -CH [aliphatic carbon] Frag   1   -OH [hydroxy, aliphatic attach] Const     Equation Constant SMILES : CCCC=C(CC)C=O CHEM : 2-Ethylhexenal MOL FOR: C8 H14 O1 MOL WT : 126.20 Log Kow(version 1.66 estimate): 2.62 TYPE   NUM   LOGKOW FRAGMENT DESCRIPTION Frag   2   -CH3 [aliphatic carbon]	COEFF   VALUE   0.5473   1.0946   0.4911   2.4555   0.3614   0.3614   -1.4086   -1.4086   0.2290 Log Kow = 2.7319 COEFF   VALUE   0.5473   1.0946   0.4911   1.4733   0.3836   0.7672   -0.9422   -0.9422   0.2290

#### SMILES : CCCCC(CC)C=O CHEM : 2-Ethylhexanal MOL FOR: C8 H16 O1 MOL WT : 128.22 Log Kow(version 1.66 estimate): 2.71

TYPE	++   NUM   + + +	LOGKOW FRAGMENT DESCRIPTION	COEFF   VALUE
Frag Frag Frag Frag Const	2     4     1     1	-CH3 [aliphatic carbon] -CH2- [aliphatic carbon] -CH [aliphatic carbon] -CH0 [aldehyde, aliphatic attach] Equation Constant	0.5473       1.0946         0.4911       1.9644         0.3614       0.3614         -0.9422       -0.9422         0.2290
	++		Log Kow = 2.7072

SMILES : CCCCO CHEM : n-Butanol MOL FOR: C4 H10 O1 MOL WT : 74.12 Log Kow(version 1.66 estimate): 0.84 Experimental Database Structure Match: Name : 1-Butanol CAS Num : 000071-36-3 Exp Log P: 0.88 Exp Ref : Hansch,C et al. (1995)

TYPE   NUM	LOGKOW FRAGMENT DESCRIPTION	COEFF   VALUE
Frag   1   Frag   3   Frag   1   Const	-CH3 [aliphatic carbon] -CH2- [aliphatic carbon] -OH [hydroxy. aliphatic attach] Equation Constant	0.5473         0.5473           0.4911         1.4733           -1.4086         -1.4086           0.2290
		Log Kow = 0.8410

SMILES : CCCC(O)C(CC)CO CHEM : 2-Ethyl-1,3-hexanediol MOL FOR: C8 H18 O2 MOL WT : 146.23 Log Kow(version 1.66 estimate): 1.60

TYPE   NUM	LOGKOW FRAGMENT DESCRIPTION	COEFF	VALUE
Frag         2           Frag         4           Frag         2           Frag         2           Frag         2           Frag         1           Const         1	-CH3 [aliphatic carbon] -CH2- [aliphatic carbon] -CH [aliphatic carbon] -OH [hydroxy. aliphatic attach] Multi-alcohol correction Equation Constant	0.5473 0.4911 0.3614 -1.4086 0.4064	1.0946 1.9644 0.7228 -2.8172 0.4064 0.2290
		Log Kow =	1.6000

#### SMILES : CCCC(OC(=0)CCC)C(CC)COC(=0)CCC CHEM : 2-Ethylhexyl-1,3-dibutyrate MOL FOR: C16 H30 O4 MOL WT : 286.42 Log Kow(version 1.66 estimate): 5.17

TYPE   NUM	LOGKOW FRAGMENT DESCRIPTION	COEFF   VALUE
Frag   4   Frag   8   Frag   2   Frag   2   Const	-CH3 [aliphatic carbon] -CH2- [aliphatic carbon] -CH [aliphatic carbon] -C(=O)O [ester, aliphatic attach] Equation Constant	0.5473       2.1892         0.4911       3.9288         0.3614       0.7228         -0.9505       -1.9010         0.2290
		Log Kow = 5.1688

#### SMILES : CCCC(=O)OCCCC CHEM : N-butyl-n-butyrate MOL FOR: C8 H16 O2 MOL WT : 144.22 Log Kow(version 1.66 estimate): 2.83

TYPE   NUM	LOGKOW FRAGMENT DESCRIPTION	COEFF   VALUE
Frag   1   Const	-CH3 [aliphatic carbon] -CH2- [aliphatic carbon] -C(=O)O [ester, aliphatic attach] Equation Constant	0.5473   1.0946   0.4911   2.4555  -0.9505   -0.9505   0.2290
		Log Kow = 2.8286

SMILES : CCCC=O CHEM : N-butyraldehyde MOL FOR: C4 H8 O1 MOL WT : 72.11 Log Kow(version 1.66 estimate): 0.82

Experimental Database Structure Match: Name : Butyraldehyde CAS Num : 000123-72-8 Exp Log P: 0.88 Exp Ref : Hansch,C et al. (1995)

TYPE   NUM   LOGKOW FRAGMENT DESCRIPTION	-+	VALUE
Frag   1 -CH3 [aliphatic carbon] Frag   2   -CH2- [aliphatic carbon] Frag   1   -CH0 [aldehyde, aliphatic attach] Const     Equation Constant	0.5473 0.4911 0.9422	0.5473 0.9822 -0.9422 0.2290

Log Kow = 0.8163

#### SMILES : CCCCC(CC)CC(CC)CO CHEM : 2,4-Diethyloctane-1-ol MOL FOR: C12 H26 O1 MOL WT : 186.34

TYPE   M	NUM	LOGKOW FRAGMENT DESCRIPTION	COEFF   VALUE
Frag   Frag   Const	3   7   2   1   	-CH3 [aliphatic carbon] -CH2- [aliphatic carbon] -CH [aliphatic carbon] -OH [hydroxy, aliphatic attach] Equation Constant	
			Log Kow = 4.6228

#### SMILES : CCCC(O)C(CC)CC(CC)CO CHEM : 2,4-Diethyloctane-1,5-diol MOL FOR: C12 H26 O2 MOL WT : 202.34

+		+++
TYPE   NUM	LOGKOW FRAGMENT DESCRIPTION	COEFF   VALUE
Frag       3         Frag       6         Frag       3         Frag       2         Factor       1         Const       1	-CH3 [aliphatic carbon] -CH2- [aliphatic carbon] -CH [aliphatic carbon] -OH [hydroxy, aliphatic attach] Multi-alcohol correction Equation Constant	0.5473   1.6419   0.4911   2.9466   0.3614   1.0842  -1.4086   -2.8172   0.4064   0.4064   0.2290
+		Log Kow = 3.4909

#### SMILES : CCC(CO)C(CCC)C(CO)CC CHEM : 2-Ethyl-3-propyl-4-hydroxymethylhexan-1-ol (C12-diol) MOL FOR: C12 H26 O2 MOL WT : 202.34

TYPE   NUM	LOGKOW FRAGMENT DESCRIPTION	COEFF	VALUE
Frag         3           Frag         6           Frag         3           Frag         3           Frag         2           Factor         1           Const         -	-CH3 [aliphatic carbon] -CH2- [aliphatic carbon] -CH [aliphatic carbon] -OH [hydroxy, aliphatic attach] Multi-alcohol correction Equation Constant	0.5473     0.4911     0.3614    -1.4086     0.4064	1.6419 2.9466 1.0842 -2.8172 0.4064 0.2290
		Log Kow =	3.4909

2. Physico-Chen	nical Data Id 68609 Date 24.12	
	SMILES : CCC(CO)CC(CC)C(CCC)C(CO)CC CHEM : 2,4,6-Triethyl-3-propylheptane-1,7-diol (C16-diol) MOL FOR: C16 H34 O2 MOL WT : 258.45	
	TYPE   NUM   LOGKOW FRAGMENT DESCRIPTION   COEFF	VALUE
	Frag4-CH3[aliphatic carbon]0.5473Frag8-CH2-[aliphatic carbon]0.4911Frag4-CH[aliphatic carbon]0.3614Frag2-OH[hydroxy, aliphatic attach]-1.4086Factor1Multi-alcohol correction0.4064ConstEquation Constant-	2.1892 3.9288 1.4456 -2.8172 0.4064
	Log Kow =	
	MOL FOR: C12 H26 O1 MOL WT : 186.34         TYPE   NUM   LOGKOW FRAGMENT DESCRIPTION   COEFF           TYPE   NUM   LOGKOW FRAGMENT DESCRIPTION   COEFF           Frag   3   -CH3 [aliphatic carbon]   0.5473           Frag   8   -CH2- [aliphatic carbon]   0.4911           Frag   1   -CH [aliphatic carbon]   0.3614           Frag   1   -0- [oxygen, aliphatic attach]   -1.2566           Const   Equation Constant	VALUE 1.6419 3.9288 0.3614
Test substance	Log Kow =	
Conclusion	Various individal componets of EP-204, CASNO 68609-68-7 : The following values were found for log Kow	
	**COMPONENT*******       **log Kow**         2-Ethylhexanol       2.73 c         2-Ethylhexenal       2.62 c         2-Ethylhexanal       2.71 c         N-butanol       0.88 e         2-Ethylhexyl-1,3-hexanediol       1.60 c         2-Ethylhexyl-1,3-dibutyrate       5.17 c         2,4-Diethyloctane-1-ol       4.62 c         2,4-Diethyloctane-1.5-diol       3.49 c         2-Ethyl-3-propyl-4-hydroxymethylhexan-1-ol       3.49 c         2,4,6-Triethyl-3-propylheptane-1.7-diol       4.89 c         N-butyl-n-butyrate       2.83 c         N-butyraldehyde       -0.48 e	
Reliability Flag 24.12.2004	<ul> <li>e = experimental</li> <li>c = calculated</li> <li>: (2) valid with restrictions</li> <li>: Critical study for SIDS endpoint</li> </ul>	

## 2. Physico-Chemical Data

Solubility in		Water		
Value	:	at °C		
pH value	:	ut o		
concentration		at °C		
Temperature effects				
Examine different pol.				
pKa	÷	at 25 °C		
Description	:			
Stable	:			
Method	:			
		Water solubility estimates and experimental val	ues for the	e major
		components of EP-202 were obtained through t		
		(v1.40) by entering the structure of the compon-		
		the SMILES code. These codes are listed in th		
		there was an experimental value found in the data		
		program, that value was accepted. Where an ex	xperiment	al value was n
		found the program estimate was accepted.		
		The following formula was used by the program	n to estima	ate the water
		solubility:		
				•
		Log S (mol/L) = 0.796 - 0.854 log Kow - 0.007	728 MW +	Correction
		The only Correction Value that was applied was alcohols.	s for the n	on-diol aliphat
Desert		Alcohol, aliphatic 0.510		
Result	:	Alcohol, aliphatic 0.510 The following results were obtained for water so	olubility:	
Result	:	The following results were obtained for water so	olubility:	Water Sol
Result	:	The following results were obtained for water so         ***COMPONENT***	***Kow***	**(mg/L)**
Result	:	***COMPONENT***       ***SMILES****         2-Ethylhexanol       CCCCC(CC)CO	***Kow*** 2.73c	**(mg/L)** 880e
Result	:	***COMPONENT***       ***SMILES****         2-Ethylhexanol       CCCCC(CC)CO         2-Ethylhexenal       CCCC=C(CC)C=0	***Kow*** 2.73c 2.62c	**(mg/L)** 880e 548e
Result	:	***COMPONENT***       ***SMILES****         2-Ethylhexanol       CCCCC(CC)CO         2-Ethylhexanal       CCCCC(CC)C=0         2-Ethylhexanal       CCCCC(CC)C=0	***Kow*** 2.73c 2.62c 2.71c	**(mg/L)** 880e 548e 400e
Result	:	***COMPONENT***       ***SMILES****         2-Ethylhexanol       CCCCC(CC)CO         2-Ethylhexanal       CCCCC(CC)C=0         2-Ethylhexanal       CCCCC(CC)C=0         n-Butanol       CCCCO	***Kow*** 2.73c 2.62c 2.71c 0.88e	**(mg/L)** 880e 548e 400e 63200e
Result	:	***COMPONENT***       ***SMILES****         2-Ethylhexanol       CCCCC(CC)CO         2-Ethylhexanal       CCCCC(CC)C=0         2-Ethylhexanal       CCCCC(CC)C=0         n-Butanol       CCCCO         2-Ethyl-1,3-hexanediol       CCCC(0)C(CC)CO	***Kow*** 2.73c 2.62c 2.71c	**(mg/L)** 880e 548e 400e
Result	:	The following results were obtained for water so***COMPONENT******SMILES****2-EthylhexanolCCCCC(CC)CO2-EthylhexanalCCCC=C(CC)C=O2-EthylhexanalCCCCC(CC)C=On-ButanolCCCCO2-Ethyl-1,3-hexanediolCCCC(O)C(CC)CO2-Ethylhexyl-1,3-CCCC(O)C(CC)CO	***Kow*** 2.73c 2.62c 2.71c 0.88e 1.60c	**(mg/L)** 880e 548e 400e 63200e 4200e
Result	:	***COMPONENT***       ***SMILES****         2-Ethylhexanol       CCCCC(CC)CO         2-Ethylhexanal       CCCCC(CC)C=0         2-Ethylhexanal       CCCCC(CC)C=0         n-Butanol       CCCCO         2-Ethyl-1,3-hexanediol       CCCC(0)C(0)C(0)COC         2-Ethylhexyl-1,3-       dibutyrate	***Kow*** 2.73c 2.62c 2.71c 0.88e 1.60c 5.17c	**(mg/L)** 880e 548e 400e 63200e 4200e 0.57e
Result	:	The following results were obtained for water so***COMPONENT******SMILES****2-EthylhexanolCCCCC(CC)CO2-EthylhexanalCCCC=C(CC)C=O2-EthylhexanalCCCCC(CC)C=O2-EthylhexanalCCCCC(CC)C=On-ButanolCCCCO2-Ethyl-1,3-hexanediolCCCC(0)C(CC)CO2-Ethylhexyl-1,3-dibutyrateCCCC(0C(=0)CCC)C(CC)COC(=0)CCCn-Butyl-n-butyrateCCCC(=0)OCCCCCCCC(=0)OCCCC	***Kow*** 2.73c 2.62c 2.71c 0.88e 1.60c 5.17c 2.83c	**(mg/L)** 880e 548e 400e 63200e 4200e 0.57e 309c
Result	:	***COMPONENT***       ***SMILES****         2-Ethylhexanol       CCCCC(CC)CO         2-Ethylhexanal       CCCCC(CC)C=0         2-Ethylhexanal       CCCCC(CC)C=0         n-Butanol       CCCCO         2-Ethyl-1,3-hexanediol       CCCC(0)C(0)C(0)CO         2-Ethylhexyl-1,3-       dibutyrate	***Kow*** 2.73c 2.62c 2.71c 0.88e 1.60c 5.17c	**(mg/L)** 880e 548e 400e 63200e 4200e 0.57e
Result	:	The following results were obtained for water so***COMPONENT******SMILES****2-EthylhexanolCCCCC(CC)CO2-EthylhexanalCCCC=C(CC)C=O2-EthylhexanalCCCCC(CC)C=O2-EthylhexanalCCCCC(CC)C=On-ButanolCCCCO2-Ethyl-1,3-hexanediolCCCC(0)C(CC)COC2-Ethylhexyl-1,3-dibutyratedibutyrateCCCC(0C(=0)CCC)C(CC)COC(=0)CCCn-Butyl-n-butyrateCCCC(=0)OCCCCn-ButyraldehydeCCCC=O	***Kow*** 2.73c 2.62c 2.71c 0.88e 1.60c 5.17c 2.83c -0.48e	**(mg/L)** 880e 548e 400e 63200e 4200e 0.57e 309c 2385e
Result	:	The following results were obtained for water so***COMPONENT******SMILES****2-EthylhexanolCCCCC(CC)CO2-EthylhexanalCCCC=C(CC)C=02-EthylhexanalCCCCC(CC)C=02-EthylhexanalCCCCC(CC)C=0n-ButanolCCCCO2-Ethyl-1,3-hexanediolCCCC(0)C(CC)CO2-Ethylhexyl-1,3-dibutyratedibutyrateCCCC(0)C(CC)COC(=0)CCCn-Butyl-n-butyrateCCCC(=0)OCCCCn-ButyraldehydeCCCC=02,4-Diethyloctane-1-olCCCC(0)C(CC)CO(CC)CO2,4-Diethyloctane-1.5-diolCCCC(0)C(CC)CC(CC)CO.5-diol	***Kow*** 2.73c 2.62c 2.71c 0.88e 1.60c 5.17c 2.83c -0.48e	**(mg/L)** 880e 548e 400e 63200e 4200e 0.57e 309c 2385e
Result	:	The following results were obtained for water so***COMPONENT******SMILES****2-EthylhexanolCCCCC(CC)CO2-EthylhexanalCCCC=C(CC)C=02-EthylhexanalCCCCC(CC)C=02-EthylhexanalCCCCC(CC)C=0n-ButanolCCCCO2-Ethyl-1,3-hexanediolCCCC(0)C(CC)CO2-Ethylhexyl-1,3-dibutyratedibutyrateCCCC(0)C(CC)COC(=0)CCCn-Butyl-n-butyrateCCCC(=0)CCCC(C)COC(=0)CCCn-Butyl-n-butyrateCCCC(=0)CCCC2.4-Diethyloctane-1-olCCCC(CC)CC(CC)CO2.4-Diethyloctane-1,5-diolCCCC(0)C(CC)CC(CC)CO2-Ethyl-3-propyl-4-	***Kow*** 2.73c 2.62c 2.71c 0.88e 1.60c 5.17c 2.83c -0.48e 4.62c	**(mg/L)** 880e 548e 400e 63200e 4200e 0.57e 309c 2385e 18.7c
Result	:	The following results were obtained for water so***COMPONENT******SMILES****2-EthylhexanolCCCCC(CC)CO2-EthylhexanalCCCC=C(CC)C=02-EthylhexanalCCCCC(CC)C=02-EthylhexanalCCCCC(CC)C=0n-ButanolCCCCO2-Ethyl-1,3-hexanediolCCCC(0)C(CC)CO2-Ethylhexyl-1,3-dibutyratedibutyrateCCCC(0)C(CC)COC(=0)CCCn-Butyl-n-butyrateCCCC(=0)OCCCCn-Butyl-n-butyrateCCCC(=0)OCCCCn-ButyraldehydeCCCC=02,4-Diethyloctane-1-olCCCC(0)C(CC)CO(CC)CO2-Ethyl-3-propyl-4-hydroxymethylhexan-1-	***Kow*** 2.73c 2.62c 2.71c 0.88e 1.60c 5.17c 2.83c -0.48e 4.62c 3.49c	**(mg/L)** 880e 548e 400e 63200e 4200e 0.57e 309c 2385e 18.7c 44.4c
Result	:	The following results were obtained for water so***COMPONENT******SMILES****2-EthylhexanolCCCCC(CC)CO2-EthylhexanalCCCC=C(CC)C=02-EthylhexanalCCCCC(CC)C=02-EthylhexanalCCCCC(CC)C=0n-ButanolCCCCO2-Ethyl-1,3-hexanediolCCCC(0)C(CC)CO2-Ethylhexyl-1,3-dibutyratedibutyrateCCCC(0)C(CC)COC(=0)CCCn-Butyl-n-butyrateCCCC(=0)OCCCCn-ButyraldehydeCCCC=02.4-Diethyloctane-1-olCCCC(0)C(CC)CC(CC)CO2.4-Diethyloctane-1,5-diol1,5-diolCCCC(0)C(CC)CC(CC)CO2-Ethyl-3-propyl-4-hydroxymethylhexan-1-ol(C12-diol)CCC(C0)C(CC)CC(CC)CC(CC)CC	***Kow*** 2.73c 2.62c 2.71c 0.88e 1.60c 5.17c 2.83c -0.48e 4.62c	**(mg/L)** 880e 548e 400e 63200e 4200e 0.57e 309c 2385e 18.7c
Result	:	The following results were obtained for water so ***COMPONENT*** ***SMILES**** 2-Ethylhexanol CCCCC(CC)C0 2-Ethylhexanal CCCC=C(CC)C=0 2-Ethylhexanal CCCCC(CC)C=0 2-Ethylhexanal CCCC(0)C(CC)C0 2-Ethyl-1.3-hexanediol CCCC(0)C(CC)C0 2-Ethylhexyl-1.3- dibutyrate CCCC(0C(=0)CCC)C(CC)C0C(=0)CCC n-Butyraldehyde CCCC=0 2.4-Diethyloctane-1-ol CCCC(0)C(CC)C0 2.4-Diethyloctane- 1.5-diol CCCC(0)C(CC)CC(CC)C0 2-Ethyl-3-propyl-4- hydroxymethylhexan-1- ol (C12-diol) CCC(C0)C(CC)C(C0)CC 2.4.6-Triethyl-3-	***Kow*** 2.73c 2.62c 2.71c 0.88e 1.60c 5.17c 2.83c -0.48e 4.62c 3.49c	**(mg/L)** 880e 548e 400e 63200e 4200e 0.57e 309c 2385e 18.7c 44.4c
Result	:	The following results were obtained for water so***COMPONENT******SMILES****2-EthylhexanolCCCCC(CC)CO2-EthylhexanalCCCC=C(CC)C=02-EthylhexanalCCCCC(CC)C=02-EthylhexanalCCCCC(CC)C=0n-ButanolCCCCO2-Ethyl-1,3-hexanediolCCCC(0)C(CC)CO2-Ethylhexyl-1,3-dibutyratedibutyrateCCCC(0)C(CC)COC(=0)CCCn-Butyl-n-butyrateCCCC(=0)OCCCCn-ButyraldehydeCCCC=02.4-Diethyloctane-1-olCCCC(0)C(CC)CC(CC)CO2.4-Diethyloctane-1,5-diol1,5-diolCCCC(0)C(CC)CC(CC)CO2-Ethyl-3-propyl-4-hydroxymethylhexan-1-ol(C12-diol)CCC(C0)C(CC)CC(CC)CC(CC)CC	***Kow*** 2.73c 2.62c 2.71c 0.88e 1.60c 5.17c 2.83c -0.48e 4.62c 3.49c 3.49c	**(mg/L)** 880e 548e 400e 63200e 4200e 0.57e 309c 2385e 18.7c 44.4c

2. Physico-Chemical Data		ld 68609-68-7 Date 24.12.2004
	e = experimental c = calculated	
Test substance	:	f EP-204, CASNO 68609-68-7
Conclusion	:	ponents of EP-204 from less than 1 mg/L to
Reliability Flag 24.12.2004	: (2) valid with restrictions : Critical study for SIDS endpoir	nt (20)

#### 3.1.1 PHOTODEGRADATION

Type Light source Light spectrum Relative intensity Method	: air : nm : based on intensity of sunlight
Method	<ul> <li>The structure of the various identified and anticipated components was initially examined to determine if there was a chromophore that could absorb light energy at wavelengths above 295 um. As none of the conjugated systems was likely to absorb light in the appropriate wavelength and as the material is basically colorless, it was assumed that direct photolysis would be unimportant to the fate of the test material.</li> <li>To estimate indirect photolysis, the various major components were examined using the APOWIN (1.90) program found in EPIWIN. This program estimates the reaction rate of the molecule with hydroxyl radical based on its structural components that are reactive with atmospheric hydroxyl radical. An overall rate constant is estimated and a search is conducted for materials with experimentally determined rate constants. The program then calculates an approximate atmospheric half-life using a (used defined) 12-hour day and hydroxyl radical concentration.</li> <li>Olefinic compounds were also evaluated for reactivity with atmospheric ozone. Some components were judged to be ozone reactive but the contribution of this sensitizer was negligible as compared to hydroxyl radical and was ignored in constructing the table.</li> <li>This analysis was conducted for each of the identified major components under environmental conditions of essentially infinite dilution, each component is considered to photodegrade independently of the other components in the mixture.</li> <li>AOP Program (v1.90) Results:</li> <li></li></ul>
	HALF-LIFE = 0.214 Days (12-hr day; 1.5E6 OH/cm3) HALF-LIFE = 2.568 Hrs 12 / 51

3. Environmental Fate and Pathways	ld 68609-68-7 Date 24.12.2004
Experimental Database: N	O Structure Matches
AOP Program (v1.90) Resu	ults: ======
Hydrogen Abstraction = Reaction with N, S and -OH Addition to Triple Bonds = Addition to Olefinic Bonds = Addition to Aromatic Rings	<ul> <li>(1.90): HYDROXYL RADICALS</li> <li>33.9806 E-12 cm3/molecule-sec</li> <li>1 = 0.0000 E-12 cm3/molecule-sec</li> <li>0.0000 E-12 cm3/molecule-sec</li> <li>0.0000 E-12 cm3/molecule-sec</li> <li>= 0.0000 E-12 cm3/molecule-sec</li> <li>= 0.0000 E-12 cm3/molecule-sec</li> <li>= 0.0000 E-12 cm3/molecule-sec</li> </ul>
HALF-LIFE = 0.315 Da HALF-LIFE = 3.777 Hr	stant = 33.9806 E-12 cm3/molecule-sec ays (12-hr day; 1.5E6 OH/cm3) s v1.90): OZONE REACTION
(ONLY Olefins an	E REACTION ESTIMATION ****** d Acetylenes are Estimated)
Experimental Database: N	O Structure Matches
AOP Program (v1.90) Resu	
Hydrogen Abstraction = Reaction with N, S and -OH Addition to Triple Bonds = Addition to Olefinic Bonds = Addition to Aromatic Rings	<ul> <li>/1.90): HYDROXYL RADICALS</li> <li>6.7500 E-12 cm3/molecule-sec</li> <li>1 = 0.1400 E-12 cm3/molecule-sec</li> <li>0.0000 E-12 cm3/molecule-sec</li> <li>0.0000 E-12 cm3/molecule-sec</li> <li>= 0.0000 E-12 cm3/molecule-sec</li> <li>= 0.0000 E-12 cm3/molecule-sec</li> </ul>
HALF-LIFE = 1.552 Da HALF-LIFE = 18.629 H	stant = 6.8900 E-12 cm3/molecule-sec ays (12-hr day; 1.5E6 OH/cm3) rs /1.90): OZONE REACTION
****** NO OZONE	E REACTION ESTIMATION ******

(ONLY Olefins and Acetylenes are Estimated)

Experimental Database Structure Match: Chem Name : 1-Butanol CAS Number: 000071-36-3 Exper OH rate constant : 8.57 E-12 cm3/molecule-sec Exper OH Reference: KWOK,ESC & ATKINSON,R (1994) Exper Ozone rate constant: --- cm3/molecule-sec Exper NO3 rate constant : --- cm3/molecule-sec

SMILES : CCCC(O)C(CC)CO CHEM : 2-Ethyl-1,3-hexanediol MOL FOR: C8 H18 O2 MOL WT : 146.23 ------- SUMMARY (AOP v1.90): HYDROXYL RADICALS -------Hydrogen Abstraction = 21.9488 E-12 cm3/molecule-sec Reaction with N, S and -OH = 0.2800 E-12 cm3/molecule-sec Addition to Triple Bonds = 0.0000 E-12 cm3/molecule-sec Addition to Olefinic Bonds = 0.0000 E-12 cm3/molecule-sec Addition to Aromatic Rings = 0.0000 E-12 cm3/molecule-sec Addition to Fused Rings = 0.0000 E-12 cm3/molecule-sec

OVERALL OH Rate Constant = 22.2288 E-12 cm3/molecule-sec HALF-LIFE = 0.481 Days (12-hr day; 1.5E6 OH/cm3) HALF-LIFE = 5.774 Hrs ------ SUMMARY (AOP v1.90): OZONE REACTION ----

> \*\*\*\*\*\* NO OZONE REACTION ESTIMATION \*\*\*\*\*\* (ONLY Olefins and Acetylenes are Estimated)

Experimental Database: NO Structure Matches

\_\_\_\_\_

OVERALL OH Rate Constant = 17.5340 E-12 cm3/molecule-sec HALF-LIFE = 0.610 Days (12-hr day; 1.5E6 OH/cm3) HALF-LIFE = 7.320 Hrs ------ SUMMARY (AOP v1.90): OZONE REACTION ----

> \*\*\*\*\*\* NO OZONE REACTION ESTIMATION \*\*\*\*\*\* (ONLY Olefins and Acetylenes are Estimated)

Experimental Database: NO Structure Matches

SMILES : CCCC(=O)OCCCC CHEM : n-butyl-n-butyrate MOL FOR: C8 H16 O2 MOL WT : 144.22 ----- SUMMARY (AOP v1.90): HYDROXYL RADICALS ---Hydrogen Abstraction = 6.2395 E-12 cm3/molecule-sec Reaction with N, S and -OH = 0.0000 E-12 cm3/molecule-sec Addition to Triple Bonds = 0.0000 E-12 cm3/molecule-sec Addition to Olefinic Bonds = 0.0000 E-12 cm3/molecule-sec Addition to Aromatic Rings = 0.0000 E-12 cm3/molecule-sec Addition to Fused Rings = 0.0000 E-12 cm3/molecule-secOVERALL OH Rate Constant = 6.2395 E-12 cm3/molecule-sec HALF-LIFE = 1.714 Days (12-hr day; 1.5E6 OH/cm3) HALF-LIFE = 20.571 Hrs ----- SUMMARY (AOP v1.90): OZONE REACTION ----\*\*\*\*\*\* NO OZONE REACTION ESTIMATION \*\*\*\*\*\* (ONLY Olefins and Acetylenes are Estimated) Experimental Database Structure Match: Chem Name : n-Butyl butyrate CAS Number: 000109-21-7 Exper OH rate constant : 10.6 E-12 cm3/molecule-sec Exper OH Reference: ATKINSON,R (1989) Exper Ozone rate constant: --- cm3/molecule-sec Exper NO3 rate constant : --- cm3/molecule-sec HALF-life Based on Experimental Rate Constant: 12.1 hours \_\_\_\_\_ SMILES : CCCC=O CHEM : n-butyraldehyde MOL FOR: C4 H8 O1 MOL WT : 72.11 ----- SUMMARY (AOP v1.90): HYDROXYL RADICALS ----Hydrogen Abstraction = 25.4314 E-12 cm3/molecule-sec Reaction with N, S and -OH = 0.0000 E-12 cm3/molecule-sec Addition to Triple Bonds = 0.0000 E-12 cm3/molecule-secAddition to Olefinic Bonds = 0.0000 E-12 cm3/molecule-sec Addition to Aromatic Rings = 0.0000 E-12 cm3/molecule-sec Addition to Fused Rings = 0.0000 E-12 cm3/molecule-secOVERALL OH Rate Constant = 25.4314 E-12 cm3/molecule-sec HALF-LIFE = 0.421 Days (12-hr day; 1.5E6 OH/cm3) HALF-LIFE = 5.047 Hrs ----- SUMMARY (AOP v1.90): OZONE REACTION ----\*\*\*\*\*\* NO OZONE REACTION ESTIMATION \*\*\*\*\*\* (ONLY Olefins and Acetylenes are Estimated) Experimental Database Structure Match: Chem Name : Butanal CAS Number: 000123-72-8 Exper OH rate constant : 23.5 E-12 cm3/molecule-sec



Exper OH Reference: ATKINSON,R (1985) Exper Ozone rate constant: --- cm3/molecule-sec Exper NO3 rate constant : --- cm3/molecule-sec AOP Program (v1.90) Results: SMILES : CCCCC(CC)CC(CC)CO CHEM : 2,4-Diethyloctane-1-ol MOL FOR: C12 H26 O1 MOL WT : 186.34 ------ SUMMARY (AOP v1.90): HYDROXYL RADICALS ------Hvdrogen Abstraction = 19.4285 E-12 cm3/molecule-sec Reaction with N, S and -OH = 0.1400 E-12 cm3/molecule-sec Addition to Triple Bonds = 0.0000 E-12 cm3/molecule-sec Addition to Olefinic Bonds = 0.0000 E-12 cm3/molecule-sec Addition to Aromatic Rings = 0.0000 E-12 cm3/molecule-sec Addition to Fused Rings = 0.0000 E-12 cm3/molecule-secOVERALL OH Rate Constant = 19.5685 E-12 cm3/molecule-sec HALF-LIFE = 0.547 Days (12-hr day; 1.5E6 OH/cm3) HALF-LIFE = 6.559 Hrs ----- SUMMARY (AOP v1.90): OZONE REACTION ----\*\*\*\*\*\* NO OZONE REACTION ESTIMATION \*\*\*\*\*\* (ONLY Olefins and Acetylenes are Estimated) Experimental Database: NO Structure Matches AOP Program (v1.90) Results: \_\_\_\_\_ SMILES : CCCC(O)C(CC)CC(CC)CO CHEM : 2,4-Diethyloctane-1,5-diol MOL FOR: C12 H26 O2 MOL WT : 202.34 ----- SUMMARY (AOP v1.90): HYDROXYL RADICALS -------Hydrogen Abstraction = 28.2880 E-12 cm3/molecule-sec Reaction with N, S and -OH = 0.2800 E-12 cm3/molecule-sec Addition to Triple Bonds = 0.0000 E-12 cm3/molecule-secAddition to Olefinic Bonds = 0.0000 E-12 cm3/molecule-sec Addition to Aromatic Rings = 0.0000 E-12 cm3/molecule-sec Addition to Fused Rings = 0.0000 E-12 cm3/molecule-secOVERALL OH Rate Constant = 28.5680 E-12 cm3/molecule-sec HALF-LIFE = 0.374 Days (12-hr day; 1.5E6 OH/cm3) HALF-LIFE = 4.493 Hrs ----- SUMMARY (AOP v1.90): OZONE REACTION ----\*\*\*\*\*\* NO OZONE REACTION ESTIMATION \*\*\*\*\*\* (ONLY Olefins and Acetylenes are Estimated) Experimental Database: NO Structure Matches

SMILES : CCCCC(CC)CO CHEM : 2-Ethylhexanol MOL FOR: C8 H18 O1 MOL WT: 130.23 ------ SUMMARY (AOP v1.90): HYDROXYL RADICALS ------Hydrogen Abstraction = 13.0893 E-12 cm3/molecule-sec Reaction with N, S and -OH = 0.1400 E-12 cm3/molecule-sec Addition to Triple Bonds = 0.0000 E-12 cm3/molecule-secAddition to Olefinic Bonds = 0.0000 E-12 cm3/molecule-secAddition to Aromatic Rings = 0.0000 E-12 cm3/molecule-sec Addition to Fused Rings = 0.0000 E-12 cm3/molecule-secOVERALL OH Rate Constant = 13.2293 E-12 cm3/molecule-sec HALF-LIFE = 0.809 Days (12-hr day; 1.5E6 OH/cm3) HALF-LIFE = 9.702 Hrs ----- SUMMARY (AOP v1.90): OZONE REACTION ----\*\*\*\*\*\* NO OZONE REACTION ESTIMATION \*\*\*\*\*\* (ONLY Olefins and Acetylenes are Estimated) Experimental Database: NO Structure Matches SMILES : CCC(CO)C(CCC)C(CO)CC CHEM : 2-Ethyl-3-propyl-4-hydroxymethylhexan-1-ol (C12-diol-2) MOL FOR: C12 H26 O2 MOL WT : 202.34 ------ SUMMARY (AOP v1.90): HYDROXYL RADICALS ------Hydrogen Abstraction = 24.2333 E-12 cm3/molecule-sec Reaction with N, S and -OH = 0.2800 E-12 cm3/molecule-secAddition to Triple Bonds = 0.0000 E-12 cm3/molecule-secAddition to Olefinic Bonds = 0.0000 E-12 cm3/molecule-sec Addition to Aromatic Rings = 0.0000 E-12 cm3/molecule-sec Addition to Fused Rings = 0.0000 E-12 cm3/molecule-secOVERALL OH Rate Constant = 24.5133 E-12 cm3/molecule-sec HALF-LIFE = 0.436 Days (12-hr day; 1.5E6 OH/cm3) HALF-LIFE = 5.236 Hrs ------ SUMMARY (AOP v1.90): OZONE REACTION ------\*\*\*\*\*\* NO OZONE REACTION ESTIMATION \*\*\*\*\*\* (ONLY Olefins and Acetylenes are Estimated) Experimental Database: NO Structure Matches CHEM : 2,4,6-Triethyl-3-propylheptane-1,7-diol (C16-diol) MOL FOR: C15 H32 O2 MOL WT : 244.42 ----- SUMMARY (AOP v1.90): HYDROXYL RADICALS ------Hvdrogen Abstraction = 28.7487 E-12 cm3/molecule-sec Reaction with N, S and -OH = 0.2800 E-12 cm3/molecule-sec

ld 68609-68-7 Date 24.12.2004

	Addition to Triple Bonds = 0.0000 E-12 cm3/molecule-sec Addition to Olefinic Bonds = 0.0000 E-12 cm3/molecule-sec Addition to Aromatic Rings = 0.0000 E-12 cm3/molecule-sec Addition to Fused Rings = 0.0000 E-12 cm3/molecule-sec OVERALL OH Rate Constant = 29.0287 E-12 cm3/molecule-sec HALF-LIFE = 0.368 Days (12-hr day; 1.5E6 OH/cm3) HALF-LIFE = 4.422 Hrs SUMMARY (AOP v1.90): OZONE REACTION
	****** NO OZONE REACTION ESTIMATION ****** (ONLY Olefins and Acetylenes are Estimated) Experimental Database: NO Structure Matches
	AOP Program (v1.90) Results:
	SMILES : CCCCC(CC)COCCCC CHEM : 2-Ethylhexyl-n-butyl ether MOL FOR: C12 H26 O1 MOL WT : 186.34 SUMMARY (AOP v1.90): HYDROXYL RADICALS Hydrogen Abstraction = 35.0835 E-12 cm3/molecule-sec Reaction with N, S and -OH = 0.0000 E-12 cm3/molecule-sec Addition to Triple Bonds = 0.0000 E-12 cm3/molecule-sec Addition to Olefinic Bonds = 0.0000 E-12 cm3/molecule-sec Addition to Aromatic Rings = 0.0000 E-12 cm3/molecule-sec
	OVERALL OH Rate Constant = 35.0835 E-12 cm3/molecule-sec HALF-LIFE = 0.305 Days (12-hr day; 1.5E6 OH/cm3) HALF-LIFE = 3.658 Hrs
	****** NO OZONE REACTION ESTIMATION ****** (ONLY Olefins and Acetylenes are Estimated)
Test substance	Experimental Database: NO Structure Matches
Conclusion	Various individal componets of EP-204, CASNO 68609-68-7 Estimated or experimental rate constants for reaction with hydroxyl radical and predicted half-lives in air are shown in the table. Expected half-lives range from 2.6 hours to 18.6 hours assuming a 12-hhour day and a concentration of 1,500,000 hydroxyl radicals per cubic centimeter.
	The material is not considered persistent in the atmosphere.

		Date 24.12.2004
Reliability	COMPONENTSMILES2-EthylhexanolCCCCC(CC)CI2-EthylhexenalCCCCC=C(CC)CI2-EthylhexanalCCCCC=C(CC)CI2-EthylhexanalCCCCC(CC)CI2-EthylhexanalCCCCC(CC)CI2-Ethyl-1.3-hexanediolCCCCC(0)C(CI2-Ethylhexyl-1.3-dibutyrateCCCCC(0)C(CI2-Ethylhexyl-1.3-dibutyrateCCCC(0)C(CI2-Ethylhexyl-1.3-dibutyrateCCCC(0)C(CI2.4-Diethyloctane-1-olCCCC(0)C(CI2.4-Diethyloctane-1.5-diolCCCC(0)C(CI2.4-Diethyloctane-1.5-diolCCCC(0)C(CI2.4.6-Triethyl-3-propyl- heptane-1.7-diol (C-16)CC(CO)CC(CI2-Ethylhexyl-butyl etherCCCC(CC)COIC2-Ethylhexyl-butyl etherCCCC(CC)COIC2-Ethylhexyl-butyl etherCCCC(CC)COIC2-Ethylhexyl-butyl etherCCCC(CC)COIC2-Ethylhexyl-butyl etherCCCC(CC)COIC2-Ethylhexyl-butyl etherCCCC(CC)COIC2-Ethylhexyl-butyl etherCCCC(CC)COIC2-Ethylhexyl-butyl etherCCCC(CC)COIC2-Ethylhexyl-butyl etherCCCC(CC)COIC2-Ethylhexyl-butyl etherCCCCC(CC)COIC* Rate constants in units of x Half-life in units of hours:(2) valid with restrictions	$\begin{array}{cccccccccccccccccccccccccccccccccccc$
<b>Flag</b> 10.02.2004	Estimations conducted by an accept of 2 Critical study for SIDS endpoint	ptable method are assigned a reliability
3.1.2 STABILITY IN W	ATER	
t1/2 pH4	: at °C	
t1/2 pH7 t1/2 pH9 Deg. product Method Year	: > 1 year at 25 °C : at °C :	
t1/2 pH9 Deg. product Method		
t1/2 pH9 Deg. product Method Year GLP	<ul> <li>at °C</li> <li>as prescribed by 1.1 - 1.4</li> <li>Under aqueous-solution conditions conditions can be assumed, water can be estimated based on their ch</li> </ul>	where essentially infinite dilution stability of the individual components nemical properties. Most components of p and are therefore considered resistan
t1/2 pH9 Deg. product Method Year GLP Test substance	<ul> <li>at °C</li> <li>as prescribed by 1.1 - 1.4</li> <li>Under aqueous-solution conditions conditions can be assumed, water can be estimated based on their ch EP-204 have no hydrolysable grou to hydrolysis. These are:         <ul> <li>Aliphatic alcohols</li> <li>Aliphatic aldehydes</li> <li>Aliphatic carboxylic acids</li> <li>Alikenes</li> </ul> </li> </ul>	stability of the individual components nemical properties. Most components of p and are therefore considered resistant
t1/2 pH9 Deg. product Method Year GLP Test substance	<ul> <li>at °C</li> <li>as prescribed by 1.1 - 1.4</li> <li>Under aqueous-solution conditions conditions can be assumed, water can be estimated based on their ch EP-204 have no hydrolysable grout to hydrolysis. These are:         <ul> <li>Aliphatic alcohols</li> <li>Aliphatic aldehydes</li> <li>Aliphatic carboxylic acids</li> <li>Aliphatic ethers</li> </ul> </li> </ul>	stability of the individual components nemical properties. Most components of p and are therefore considered resistant

3. Environmenta	al Fate and Pathways Id 68609-68-7 Date 24.12.2004	
	robust summaries).	
Test substance	Stability of acetals cannot be estimated using the EPIWIN software ar definitive information was located on the water stability of these media long-chain acetals. As simple acetals are typically resistant to hydroly neutral pH (Vollhardt, K. Peter, Organic Chemistry, WH Freeman and Company, New York 1987, p 640) and as the acetals are a minor component of EP-204, their contribution to the water stability is minim and they are estimated based on the know chemistry of acetals, to ha a half-life greater than one year.	um to ysis a d ial
	Various individal componets of EP-204, CASNO 68609-68-7	
Conclusion Reliability	<ul><li>EP-204 is considered to be relativley water stable.</li><li>(2) valid with restrictions</li></ul>	
	Estimations conducted by an acceptable method as assigned a reliab 2	ility c
<b>Flag</b> 27.01.2004	: Critical study for SIDS endpoint	(13
Type t1/2 pH4 t1/2 pH7 t1/2 pH9 Deg. product Method Year GLP Test substance	: abiotic : at °C : ca. 4.1 year at 25 °C : ca. 15 day(s) at 25 °C : : : no : other TS	
Method	: Estimation of the hydrolysis of ester components of EP-204 was condusing the HYDROWIN (ver 1.67) program found in EPIWIN 3.05. The methodology for prediction of hydrolysis rates was developed for the Environmental Protection Agency and is described in the document: Mill,T., Haag,W., Penwell, P., Pettit, T. and Johnson, H. "Environment Fate and Exposure Studies Development of a PC-SAR for Hydrolysis Esters, Alkyl Halides and Epoxides". EPA Contract No. 68-02-4254. Menlo Park, CA: SRI International (1987).	e U.S. tal :
	The program calculates the base-catalyzed rate constant for esters us the following equation:	sing
	log Kb = 0.92Es{R1} + 0.31Es{R2} + 2.16 sigma*{R1} + 2.30 sigma* + 2.10 sigmaX{R1} + 1.25 sigmaX{R2} + 2.67	*{R2}
	where R1 and R2 designate the carbon shins, Es is the steric factor a designated position, sigma* is the Taft constant at the designated posiand sigmaX is the Hammett constant at the designated position.	
	The overall hydrolysis rate constant is equal to the acid-catalyzed plue base-catalyzed plus the neutral hydrolysis rate constants. In the case esters it is established that for most esters the base reaction rate dominates by a wide margin and acid and neutral hydrolysis can large ignored.	e of
Result	ignorea.	

3. Environment	Id         68609-68-7           Date         24.12.2004
	SMILES : CCCC(=O)OCCCC CHEM : n-butyI-n-butyrate MOL FOR: C8 H16 O2 MOL WT : 144.
	HYDROWIN v1.67 Results
	ESTER: R1-C(=O)-O-R2 R1: n-Propyl-
	R2: n-Butyl-
	Kb hydrolysis at atom # 4: 5.317E-002 L/mol-sec
	Total Kb for pH > 8 at 25 C: 5.317E-002 L/mol-sec Kb Half-Life at pH 8: 150.863 days Kb Half-Life at pH 7: 4.130 years
Test substance	: n-Butyl-n-butyrate SMILES: CCCC(=O)OCCCC Component of EP204
Conclusion Reliability	<ul> <li>This material is stable to hydrolysis at pH levels near neutrality having a predicted half-life in the range of 4 years.</li> <li>(2) valid with restrictions</li> </ul>
Renability	Estimations conducted by an acceptable method as assigned a reliability of
Flag	2 : Critical study for SIDS endpoint
01.02.2004	(12
Type t1/2 pH4 t1/2 pH7 t1/2 pH9 Deg. product Method Year GLP Test substance	<ul> <li>abiotic</li> <li>at °C</li> <li>ca. 6.2 year at 25 °C</li> <li>ca. 22.6 day(s) at 25 °C</li> <li>other (calculated)</li> <li>no</li> <li>other TS</li> </ul>
Method	: Estimation of the hydrolysis of ester components of EP-204 was conducted using the HYDROWIN (ver 1.67) program found in EPIWIN 3.05. The methodology for prediction of hydrolysis rates was developed for the U.S. Environmental Protection Agency and is described in the document: Mill,T., Haag,W., Penwell, P., Pettit, T. and Johnson, H. "Environmental Fate and Exposure Studies Development of a PC-SAR for Hydrolysis: Esters, Alkyl Halides and Epoxides". EPA Contract No. 68-02-4254. Menlo Park, CA: SRI International (1987).
	The program calculates the base-catalyzed rate constant for esters using the following equation:
	log Kb = 0.92Es{R1} + 0.31Es{R2} + 2.16 sigma*{R1} + 2.30 sigma*{R2} + 2.10 sigmaX{R1} + 1.25 sigmaX{R2} + 2.67
	where R1 and R2 designate the carbon chains, Es is the steric factor at the
	21 / 51

3. Environmenta	3. Environmental Fate and Pathways				
	designated position, sigma* is the Taft constant at the designated position, and sigmaX is the Hammett constant at the designated position.				
	The overall hydrolysis rate constant is equal to the acid-catalyzed plus the base-catalyzed plus the neutral hydrolysis rate constants. In the case of esters it is established that for most esters the base reaction rate dominates by a wide margin and acid and neutral hydrolysis can largely be ignored.				
	In the case of these n-butyl esters, the Ta not available for both positions so the pro surrogates.				
Result	: SMILES : CCCC(OC(=O)CCC)C(CC)CO CHEM : 2-Ethylhexyl-1,3-dibutyrate MOL FOR: C16 H30 O4 MOL WT : 286.42 HYDROWIN v1.67 F				
	NOTE: Fragment(s) on this compound an fragment library. Substitute(s) have been used!!! or R4 fragments are marked with doub	Substitute R1, I			
	ESTER: R1-C(=O)-O-R2 R1: ** R2: -CH(Me)(t-F Kb hydrolysis at atom # 6: 1.455E-003				
	ESTER: R1-C(=O)-O-R2 R1: ** R2: iso-Butyl- Kb hydrolysis at atom # 16: 3.416E-002	n-Propyl- L/mol-sec			
	Total Kb for pH > 8 at 25 deg C:3.561E Kb Half-Life at pH 8: 225.252 days Kb Half-Life at pH 7: 6.167 years	-002 L/mol-sec			
Test substance	: 2-Ethylhexyl-1,3-dibutyrate SMILES : CCCC(OC(=O)CCC)C(CC)CO Component of EP-204	C(=O)CC			
Conclusion	:				
Reliability	<ul><li>This material is stable to hydrolysis at pH predicted half-life in the range of 6 years</li><li>(2) valid with restrictions</li></ul>	levels near neut	rality having a		
	Estimations conducted by an acceptable 2	method as assig	ned a reliability of		
<b>Flag</b> 27.01.2004	<ul> <li>Critical study for SIDS endpoint</li> </ul>		(3)		

ld 68609-68-7 Date 24.12.2004

#### 3.3.2 DISTRIBUTION

Media Method Year	<ul> <li>other: Air, water, soil and sediment</li> <li>Calculation according Mackay, Level III</li> <li>2003</li> </ul>
Method	: Theoretical Distribution (Fugacity) of EP-204 in the environment was estimated using the MacKay EQC level III model with standard defaults in EPIWIN v 3.05 using equal releases to water, soil and air (EPIWN default) as the means of entry into the environment. The approach used was to take the nine materials represented in the in the preparation at greater than 1% and individually determine their fugacity assuming that one component will not greatly affect the distribution of the other. As the measured vapor pressure of EP-2042 is a function of the partial pressures of each component, it is more appropriate to use the EPIWIN predicted vapor pressure for each component in the calculation. Likewise, individual predicted values for log Kow, Koc, and half-lives were utilized. The biodegradation half-lives that were utilized were EPIWIN generated but were evaluated for consistency with the known biodegradability of the preparation and found to be representative.
Result	•
	Level III Fugacity Model (Full-Output):
	Chem Name : 2-Ethylhexenal Molecular Wt: 126.2 Henry's LC : 0.000488 atm-m3/mole (Henrywin program) Vapor Press : 0.463 mm Hg (Mpbpwin program) Log Kow : 2.62 (Kowwin program) Soil Koc : 171 (calc by model)
	Concentration         Half-Life         Emissions           (percent)         (hr)         (kg/hr)           Air         0.937         4.21         0           Water         98.4         360         1000           Soil         0.00879         360         0           Sediment         0.614         1.44e+003         0
	Fugacity (atm)Reaction (kg/hr)Advection (kg/hr)Reaction (percent)Advection (percent)Air4.01e-01234220.734.22.07Water4.21e-00941921841.921.8Soil9.48e-0130.037400.003740Sediment2.57e-0090.6530.02720.06530.00272
	Persistence Time: 221 hr Reaction Time: 291 hr Advection Time: 927 hr Percent Reacted: 76.1 Percent Advected: 23.9
	Half-Lives (hr), (based upon Biowin (Ultimate) and Aopwin): Air: 4.207 Water: 360 Soil: 360 Sediment: 1440 Biowin estimate: 3.241 (weeks )

ld 68609-68-7 Date 24.12.2004

Advection Times (hr): Air: 100 Water: 1000 Sediment: 5e+004 Chem Name : 2-Ethylhexanal Molecular Wt: 128.22 Henry's LC : 0.000759 atm-m3/mole (Henry database) Vapor Press : 2.18 mm Hg (Mpbpwin program) Log Kow : 2.71 (Kowwin program) Soil Koc : 210 (calc by model) Concentration Half-Life Emissions (percent) (kg/hr) (hr) 1.81 7.56 Air 0 97.5 360 1000 Water Soil 0.0149 360 0 1.44e+003 0 Sediment 0.688 Fugacity Reaction Advection Reaction Advection (kg/hr) (kg/hr) (percent) (atm) (percent) Air 7.34e-012 353 38.5 35.3 3.85 Water 6.14e-009 400 208 40 20.8 1.95e-012 0.0612 0.00612 Soil 0 0 Sediment 3.59e-009 0.705 0.0293 0.0705 0.00293 Persistence Time: 213 hr Reaction Time: 282 hr Advection Time: 865 hr Percent Reacted: 75.4 Percent Advected: 24.6 Half-Lives (hr), (based upon Biowin (Ultimate) and Aopwin): 7.555 Air: Water: 360 Soil: 360 Sediment: 1440 Biowin estimate: 3.236 (weeks ) Advection Times (hr): 100 Air: 1000 Water Sediment: 5e+004 \_\_\_\_\_ Chem Name : n-Butanol Molecular Wt: 74.12 Henry's LC : 8.81e-006 atm-m3/mole (Henry database) Vapor Press : 7.78 mm Hg (Mpbpwin program) : 0.88 (Kowwin program) Log Kow : 3.11 (calc by model) Soil Koc Concentration Half-Life Emissions (percent) (hr) (kg/hr) Air 0.255 30 0 208 1000 Water 99.6 Soil 0.0177 208 0 Sediment 0.157 832 0 Fugacity Reaction Advection Reaction Advection (atm) (kg/hr) (kg/hr) (percent) (percent) 13.4 Air 1.91e-012 1.34 0.581 5.81 Water 1.35e-010 754 226 75.4 22.6 0.0134 Soil 7.07e-013 0.134 0 0 0.00715 Sediment 9.89e-011 0.298 0.0298 0.000715

ld 68609-68-7 Date 24.12.2004

Persistence Time: 227 hr Reaction Time: 296 hr Advection Time: 979 hr Percent Reacted: 76.8 Percent Advected: 23.2 Half-Lives (hr), (based upon Biowin (Ultimate) and Aopwin): 29.95 Air: 208.1 Water 208.1 Soil: Sediment: 832.3 Biowin estimate: 3.494 (days-weeks) Advection Times (hr): 100 Air: Water: 1000 Sediment: 5e+004 \_\_\_\_\_ Chem Name : 2-Ethyl-1,3-hexanediol Molecular Wt: 146.23 Henry's LC : 1.37e-008 atm-m3/mole (Henry database) Vapor Press : 0.003 mm Hg (Mpbpwin program) Log Kow : 1.6 (Kowwin program) Soil Koc : 16.3 (calc by model) Concentration Half-Life Emissions (hr) (percent) (kg/hr) Air 5.57e-005 11.5 Ο 1000 Water 99.8 360 Soil 0.00397 360 0 1.44e+003 Sediment 0.222 0 Reaction Advection Reaction Advection Fugacity (atm) (kg/hr) (kg/hr) (percent) (percent) Air 3.19e-016 0.0114 0.00191 0.00114 0.000191 342 1.6e-013 658 Water 65.8 34.2 0.0261 0.00261 Soil 1.02e-016 0 0 0.0152 Sediment 1.28e-013 0.366 0.0366 0.00152 Persistence Time: 343 hr Reaction Time: 520 hr Advection Time: 1e+003 hr Percent Reacted: 65.8 Percent Advected: 34.2 Half-Lives (hr), (based upon Biowin (Ultimate) and Aopwin): Air: 11.55 Water: 360 Soil: 360 Sediment: 1440 Biowin estimate: 3.196 (weeks ) Advection Times (hr): Air: 100 Water: 1000 Sediment: 5e+004 Chem Name : 2-Ethylhexyl-1,3-dibutyrate Molecular Wt: 286.42 Henry's LC : 3.7e-006 atm-m3/mole (Henrywin program) Vapor Press : 0.00147 mm Hg (Mpbpwin program) Log Kow : 5.17 (Kowwin program) Soil Koc : 6.06e+004 (calc by model)

ld 68609-68-7 Date 24.12.2004

Cc Air Water Soil Sediment	ncentration (percent) 0.0322 55.5 0.0115 44.4	Half-Life (hr) 14.6 360 360 1.44e+0	Emissions (kg/hr) 0 1000 0 03 0					
Air Water Soil Sediment	Fugacity (atm) 1.47e-013 1.75e-011 3.03e-017 5.28e-012	Reaction (kg/hr) 8.17 573 0.118 115	Advection (kg/hr) 1.73 298 0 4.77	Reaction (percent) 0.817 57.3 0.0118 11.5	Advection (percent) 0.173 29.8 0 0.477			
Persistence Time: 536 hr Reaction Time: 770 hr Advection Time: 1.76e+003 hr Percent Reacted: 69.6 Percent Advected: 30.4								
Half-Lives (hr), (based upon Biowin (Ultimate) and Aopwin): Air: 14.64 Water: 360 Soil: 360 Sediment: 1440 Biowin estimate: 2.847 (weeks )								
Air: Water:	Advection Times (hr): Air: 100 Water: 1000 Sediment: 5e+004							
Chem Name : n-butyl-n-butyrate Molecular Wt: 144.22 Henry's LC : 0.000687 atm-m3/mole (Henry database) Vapor Press : 1.76 mm Hg (Mpbpwin program) Log Kow : 2.83 (Kowwin program) Soil Koc : 277 (calc by model)								
Cc Air Water Soil Sediment	ncentration (percent) 4.51 94.9 0.0256 0.561	Half-Life (hr) 24.2 208 208 832	Emissions (kg/hr) 0 1000 0 0					
Air Water Soil Sediment	Fugacity (atm) 1.3e-011 3.86e-009 1.66e-012 1.49e-009	Reaction (kg/hr) 220 540 0.146 0.798	Advection (kg/hr) 77 162 0 0.0192	Reaction (percent) 22 54 0.0146 0.0798	Advection (percent) 7.7 16.2 0 0.00192			
Persistence Time: 171 hr Reaction Time: 224 hr Advection Time: 714 hr Percent Reacted: 76.1 Percent Advected: 23.9								
Half-Lives (hr), (based upon Biowin (Ultimate) and Aopwin): Air: 24.22 Water: 208.1 Soil: 208.1 Sediment: 832.3 Biowin estimate: 3.319 (days-weeks )								

ld 68609-68-7 Date 24.12.2004

Advection Times (hr): Air: 100 Water: 1000 Sediment: 5e+004 Level III Fugacity Model (Full-Output): \_\_\_\_\_ Chem Name : n-butyraldehyde Molecular Wt: 72.11 Henry's LC : 0.000115 atm-m3/mole (Henry database) Vapor Press : 108 mm Hg (Mpbpwin program) Log Kow : 0.88 (Kowwin program) Soil Koc : 3.11 (calc by model) Concentration Half-Life Emissions (kg/hr) (percent) (hr) 1.07 10.9 Air 0 98.7 360 1000 Water Soil 0.0105 360 0 1.44e+003 Sediment 0.175 0 Fugacity Reaction Advection Reaction Advection (kg/hr) (kg/hr) (percent) (atm) (percent) Air 9.87e-012 185 29.1 18.5 2.91 Water 2.14e-009 517 269 51.7 26.9 6.74e-012 0.055 0.0055 Soil 0 0 Sediment 1.77e-009 0.23 0.00954 0.023 0.000954 Persistence Time: 272 hr Reaction Time: 387 hr Advection Time: 914 hr Percent Reacted: 70.2 Percent Advected: 29.8 Half-Lives (hr), (based upon Biowin (Ultimate) and Aopwin): 10.92 Air: Water: 360 Soil: 360 Sediment: 1440 Biowin estimate: 3.062 (weeks ) Advection Times (hr): 100 Air: Water: 1000 Sediment: 5e+004 Chem Name : 2-Ethylhexanol Molecular Wt: 130.23 Henry's LC : 2.65e-005 atm-m3/mole (Henry database) Vapor Press : 0.185 mm Hg (Mpbpwin program) Log Kow : 2.73 (Kowwin program) : 220 (calc by model) Soil Koc Concentration Half-Life Emissions (percent) (hr) (kg/hr) Air 0.523 19 4 0 98.9 208 1000 Water Soil 0.0168 208 0 Sediment 0.519 832 0 Fugacity Reaction Advection Reaction Advection (atm) (kg/hr) (kg/hr) (percent) (percent) Air 2.17e-012 41.2 11.5 4.12 1.15 Water 2.22e-010 728 218 72.8 21.8 0.123 0.0123 Soil 7.5e-014 0 0 0.0229 Sediment 9.28e-011 0.954 0.0954 0.00229

ld 68609-68-7 Date 24.12.2004

Persistence Time: 221 hr Reaction Time: 287 hr Advection Time: 960 hr Percent Reacted: 77 Percent Advected: 23 Half-Lives (hr), (based upon Biowin (Ultimate) and Aopwin): Air: 19 4 208.1 Water 208.1 Soil: Sediment: 832.3 Biowin estimate: 3.370 (days-weeks ) Advection Times (hr): 100 Air: 1000 Water: Sediment: 5e+004 Chem Name : 2,4-Diethyloctane-1-ol Molecular Wt: 186.34 Henry's LC : 9.63e-005 atm-m3/mole (Henrywin program) Vapor Press : 0.00273 mm Hg (Mpbpwin program) : 4.62 (Kowwin program) Log Kow Soil Koc : 1.71e+004 (calc by model) Concentration Half-Life Emissions (hr) (percent) (kg/hr) Air 0.865 13.1 0 79.6 1000 360 Water Soil 0.0233 360 0 Sediment 19.6 1.44e+003 0 Fugacity Reaction Advection Reaction Advection (kg/hr) (kg/hr) (percent) (percent) (atm) 154 516 3.82e-012 2.91 Air 29.1 15.4 6.74e-010 268 51.6 26.8 Water 5.49e-015 0.151 0.0151 Soil 0 0 1.32 Sediment 2.07e-010 31.7 3.17 0.132 Persistence Time: 337 hr Reaction Time: 480 hr Advection Time: 1.13e+003 hr Percent Reacted: 70.2 Percent Advected: 29.8 Half-Lives (hr), (based upon Biowin (Ultimate) and Aopwin): Air: 13.12 Water: 360 Soil: 360 Sediment: 1440 Biowin estimate: 3.246 (weeks ) Advection Times (hr): Air: 100 Water: 1000 Sediment: 5e+004 Chem Name : 2,4-Diethyloctane-1,5-diol Molecular Wt: 202.34 Henry's LC : 2.22e-006 atm-m3/mole (Henrywin program) Vapor Press : 6.62e-005 mm Hg (Mpbpwin program) Liquid VP : 8.59e-005 mm Hg (super-cooled) Melting Pt : 36.5 deg C (Mpbpwin program) : 3.49 (Kowwin program) Log Kow Soil Koc : 1.27e+003 (calc by model)

ld 68609-68-7 Date 24.12.2004

Cc Air Water Soil Sediment	oncentration (percent) 0.0246 97.6 0.0175 2.35	Half-Life (hr) 8.99 360 360 1.44e+0	Emissions (kg/hr) 0 1000 0 03 0		
Air Water Soil Sediment	Fugacity (atm) 1.02e-013 1.85e-011 1.2e-015 7.12e-012	Reaction (kg/hr) 6.57 650 0.116 3.92	Advection (kg/hr) 0.852 338 0 0.163	Reaction (percent) 0.657 65 0.0116 0.392	Advection (percent) 0.0852 33.8 0 0.0163
Reaction Advectior Percent R	Time: 1.0	hr 2e+003 hr 1			
Air: Water: Soil: Sedime	es (hr), (bas 8.986 360 360 ent: 1440 vin estimate:			) and Aopwin	n):
Air: Water:	n Times (hr): 100 1000 ent: 5e+004				
Henry's LC Vapor Pres Liquid VP	Wt: 202.34 2 : 2.22e-00 3 : 4.75e-00 3 : 6.26e-00 2 : 37.1 deg 3 .49 (K	6 atm-m3/mol 5 mm Hg (Mp 5 mm Hg (su	bpwin progra per-cooled) program) m)	program)	(C12-diol-2)
Cc Air Water Soil Sediment	oncentration (percent) 0.028 97.6 0.0213 2.35	Half-Life (hr) 10.5 360 360 1.44e+0	Emissions (kg/hr) 0 1000 0 03 0		
Air Water Soil Sediment	Fugacity (atm) 1.15e-013 1.85e-011 1.46e-015 7.12e-012	Reaction (kg/hr) 6.42 650 0.142 3.92	Advection (kg/hr) 0.97 338 0 0.163	Reaction (percent) 0.642 65 0.0142 0.392	Advection (percent) 0.097 33.8 0 0.0163
Reaction Advectior Percent R	n Time: 1.0	hr 2e+003 hr 1			

ld 68609-68-7 Date 24.12.2004

Half-Lives (hr), (based upon Biowin (Ultimate) and Aopwin): 10.47 Air: Water: 360 Soil: 360 Sediment: 1440 Biowin estimate: 3.072 (weeks ) Advection Times (hr): 100 Air 1000 Water: Sediment: 5e+004 Chem Name : 2,4,6-Triethyl-3-propylheptane-1,7-diol (C16-diol) Molecular Wt: 244.42 Henry's LC : 5.2e-006 atm-m3/mole (Henrywin program) Vapor Press : 3.62e-006 mm Hg (Mpbpwin program) Liquid VP : 7.33e-006 mm Hg (super-cooled) Melting Pt : 56 deg C (Mpbpwin program) : 4.89 (Kowwin program) Log Kow Soil Koc : 3.18e+004 (calc by model) Concentration Half-Life Emissions (percent) (hr) (kg/hr) Air 0.0371 8.84 0 1000 69.3 360 Water 0.0652 Soil 360 0 Sediment 30.6 1.44e+003 0 Fugacity Reaction Advection Reaction Advection (kg/hr) (percent) (percent) (atm) (kg/hr) 0.168 Air 1.49e-013 13.1 1.68 1.31 3.17e-011 602 313 60.2 31.3 Water 4.55e-016 0.567 0.0567 Soil 0 0 Sediment 9.61e-012 66.5 2.77 6.65 0.277 Persistence Time: 452 hr Reaction Time: 662 hr Advection Time: 1.42e+003 hr Percent Reacted: 68.3 Percent Advected: 31.7 Half-Lives (hr), (based upon Biowin (Ultimate) and Aopwin): Air: 8.844 Water: 360 Soil: 360 Sediment: 1440 Biowin estimate: 2.979 (weeks) Advection Times (hr): Air: 100 Water: 1000 Sediment: 5e+004 Chem Name : 2-Ethylhexyl-n-butyl ether Molecular Wt: 186.34 Henry's LC : 0.0173 atm-m3/mole (Henrywin program) Vapor Press : 0.262 mm Hg (Mpbpwin program) Log Kow : 4.9 (Kowwin program) Soil Koc : 3.26e+004 (calc by model)

ld 68609-68-7 Date 24.12.2004

		C Air Water Soil Sediment	oncentration (percent) 1.73 77.4 0.00918 20.9	Half-Life (hr) 7.32 208 208 832	Emissic (kg/hr 0 1000 0 0	`)	
		Air Water Soil Sediment	Fugacity (atm) 4.25e-012 6.39e-008 1.13e-013 1.16e-008	Reaction (kg/hr) 307 483 0.0573 32.6	Advectior (kg/hr) 32.4 145 0 0.783	Reaction (percent) 30.7 48.3 0.00573 3.26	Advection (percent) 3.24 14.5 0 0.0783
		Reaction Advectio Percent		3 hr 15e+003 hr 2			
		Air: Water Soil: Sedim		·		te) and Aopw	rin):
		Air: Water	n Times (hr): 100 : 1000 ent: 5e+004				
Test substance	•						
			dividal com				
Conclusion	:	The comp componer 2,4-Diethy C16-diol)	onents of E hts have sor loctane-1-o have signific d important	P-204 disti ne distribu I and 2,4,6 cant distrib	ribute prin tion to air -Triethyl-3 utions in s	narily to wa and 2-ethy 3-propylher sediment. S	09-68-7 ter. The more v lhexyl-1,3-dibut otane-1,7-diol (the Soil distribution is conditions of 1
	:	The component component 2,4-Diethy C16-diol) considered	onents of E hts have sor loctane-1-o have signific d important water.	P-204 distri me distribu I and 2,4,6 cant distrib for any con	ribute prin tion to air -Triethyl-: utions in s mponent IR WA	narily to wa and 2-ethy 3-propylhep sediment. S under these	ter. The more with ter. The more with the term of
	:	The component 2,4-Diethy C16-diol) considered release to COMPONENT 2-Ethylhex	onents of E hts have sor loctane-1-o have signifie d important water.	P-204 distri me distribu I and 2,4,6 cant distrib for any con A	ribute prin tion to air -Triethyl-3 utions in s mponent IR WA 0.52 9	narily to wa and 2-ethy 3-propylhep sediment. S under these FER SOIL 28.9 0.0	ter. The more with ter. The more with the syl-1,3-dibuty of the solution of the solution of the seconditions of 1 SEDIMENT 0.52 0.52
	:	The component 2,4-Diethy C16-diol) considered release to COMPONENT 2-Ethylhex 2-Ethylhex	onents of E hts have sor loctane-1-o have signifie d important water.	P-204 distri me distribu I and 2,4,6 cant distrib for any con A (	ribute prin tion to air -Triethyl-3 utions in s mponent IR WA 0.52 S 0.94 S	narily to wa and 2-ethy 3-propylhep sediment. S under these FER SOIL 28.9 0.0 28.4 0.0	ter. The more with ter. The more with the syl-1,3-dibuty of the solution of the solution of the seconditions of 1 SEDIMENT 0.52 0.52 0.61
	:	The component 2,4-Diethy C16-diol) considered release to COMPONENT 2-Ethylhex	onents of E hts have sor loctane-1-o have signifie d important water.	P-204 distri me distribu I and 2,4,6 cant distrib for any col A ( (	ribute prin tion to air -Triethyl-3 utions in s mponent IR WA 0.52 9 0.94 9 1.81 9	narily to wa and 2-ethy 3-propylhep sediment. S under these FER SOIL 98.9 0.0 98.4 0.0 97.5 0.0	ter. The more with ter. The more with the syl-1,3-dibuty of the solution is the conditions of 1 SEDIMENT 02 0.52 01 0.61 01 0.67
	:	The component 2,4-Diethy C16-diol) considered release to COMPONENT 2-Ethylhex 2-Ethylhex 2-Ethylhex n-Butanol	onents of E hts have sor loctane-1-o have signifie d important water.	P-204 distri ne distribu I and 2,4,6 cant distrib for any con A ( (	ribute prin tion to air -Triethyl- utions in a mponent I.R WA 0.52 9 0.94 9 1.81 9 2.55 9	narily to wa and 2-ethy 3-propylhep sediment. S under these FER SOIL 28.9 0.0 28.4 0.0	ter. The more with exyl-1,3-dibuty of the exyl-1,3-dibuty of the explosion
	:	The component 2,4-Diethy C16-diol) considered release to COMPONENT 2-Ethylhex 2-Ethylhex 2-Ethylhex n-Butanol 2-Ethyl-1, 2-Ethylhex	onents of E hts have sor doctane-1-o have signific d important water. anol cenal canal 3-hexanedio cy1-1,3-dibu	P-204 distributed in and 2,4,6 cant distributed for any control of the second s	ribute prin tion to air - Triethyl- utions in a mponent IR WA 0.52 9 0.94 9 1.81 9 2.55 9 <0.1 9 0.03 5	narily to wa and 2-ethy 3-propylhep sediment. S under these FER SOIL 28.9 0.0 28.4 0.0 27.5 0.0 29.6 0.0 29.8 0.0 55.5 0.0	ter. The more with ter. The more with the syl-1,3-dibuty to tane-1,7-diol (the soil distribution is the conditions of 1 SEDIMENT 02 0.52 01 0.61 01 0.67 02 0.16 01 0.22 01 44.4
	:	The comp componer 2,4-Diethy C16-diol) considerer release to COMPONENT 2-Ethylhex 2-Ethylhex 2-Ethylhex n-Butanol 2-Ethyl-1, 2-Ethylhex n-Butanol	onents of E its have sor vloctane-1-o have signified important water. 	P-204 distributed in and 2,4,6 cant distributed for any control of the second s	ribute prin - Triethyl-: utions in a mponent IR WA 0.52 9 0.94 9 1.81 9 2.55 9 (0.1 9 0.03 5 4.51 9	narily to wa and 2-ethy 3-propylhep sediment. S under these 7ER SOIL 98.9 0.0 98.4 0.0 99.6 0.0 99.8 0.0 55.5 0.0 94.9 0.0	ter. The more with ter. The more with the syl-1,3-dibuty of the syl-1,7-diol (the solid distribution is the conditions of 1 seconditions of 1 seconditing of 1 seconditions of 1 seconditions of
	:	The comp componen 2,4-Diethy C16-diol) considerer release to COMPONENT 2-Ethylhex 2-Ethylhex 2-Ethylhex n-Butanol 2-Ethyl-1, 2-Ethylhex n-Butyl-n- n-Butyrald	onents of E ts have sor vloctane-1-o have signific d important water. anol canal 3-hexanedio y1-1,3-dibu butyrate lehyde	P-204 distributed in and 2,4,6 cant distributed for any control of the second s	ribute prin - Triethyl-: utions in a mponent a IR WA 0.52 9 0.94 9 1.81 9 2.55 9 0.1 9 0.03 5 4.51 9 1.07 9	narily to wa and 2-ethy 3-propylhep sediment. S under these 7ER SOIL 98.9 0.0 98.4 0.0 99.6 0.0 99.8 0.0 55.5 0.0 94.9 0.0 98.7 0.0	ter. The more with ter. The more with the syl-1,3-dibuty to tane-1,7-diol (the solid distribution is the conditions of 1 seconditions of 1
	:	The comp componen 2,4-Diethy C16-diol) considerer release to COMPONENT 2-Ethylhex 2-Ethylhex 2-Ethylhex n-Butanol 2-Ethyl-1, 2-Ethylhex n-Butyrald 2,4-Diethy	onents of E ts have sor vloctane-1-o have signific d important water. anol sanal 3-hexanedio yl-1,3-dibu butyrate lehyde vloctane-1-o	P-204 distributed in the distributed is and 2,4,6 cant distributed for any construction of the distributed is the distributed i	ribute prin - Triethyl-: utions in a mponent a IR WA 0.52 9 0.94 9 2.55 9 0.03 5 4.51 9 1.07 9 0.87 7	narily to wa and 2-ethy 3-propylhep sediment. S under these PER SOIL 98.9 0.0 98.4 0.0 99.6 0.0 99.8 0.0 55.5 0.0 94.9 0.0 94.9 0.0 98.7 0.0 93.6 0.0	ter. The more with ter. The more with the syl-1,3-dibuty to tane-1,7-diol (the soil distribution is the conditions of 1 SEDIMENT 02 0.52 01 0.61 01 0.67 02 0.16 01 0.22 01 44.4 03 0.56 01 0.18 02 19.6
	:	The comp componer 2,4-Diethy C16-diol) considerer release to COMPONENT 2-Ethylhex 2-Ethylhex 2-Ethylhex n-Butanol 2-Ethylhex n-Butanol 2-Ethylhex n-Butyl-n- n-Butyrald 2,4-Diethy 2,4-Diethy	onents of E ts have sor loctane-1-o have signific d important water. anol anal 3-hexanedio yl-1,3-dibu butyrate lehyde loctane-1-o loctane-1,5	P-204 distributed in the distributed is and 2,4,6 cant distributed for any construction of the distributed is a constructed in the distributed in the distributed is a constructed in the distributed is a constructed in the distributed is a constructed in the distributed in the distributed in the distributed is a constructed in the distributed in the distructed in the distructed in the distructed in the	ribute prin - Triethyl-: utions in a mponent a IR WA 0.52 9 0.94 9 2.55 9 0.03 5 4.51 9 1.07 9 0.87 7	narily to wa and 2-ethy 3-propylhep sediment. S under these 7ER SOIL 98.9 0.0 98.4 0.0 99.6 0.0 99.8 0.0 55.5 0.0 94.9 0.0 98.7 0.0	ter. The more with ter. The more with the syl-1,3-dibuty to tane-1,7-diol (the soil distribution is the conditions of 1 SEDIMENT 02 0.52 01 0.61 01 0.67 02 0.16 01 0.22 01 44.4 03 0.56 01 0.18 02 19.6
	:	The comp componen 2,4-Diethy C16-diol) considered release to COMPONENT 2-Ethylhex 2-Ethylhex 2-Ethylhex n-Butanol 2-Ethylhex n-Butanol 2-Ethylhex n-Butyl-1, 2-Ethylhex n-Butyl-1, 2-Ethylhex n-Butyrald 2,4-Diethy 2,4-Diethy 2,4-Diethyl 2-Ethyl-3- methylhexa	onents of E ts have sor vloctane-1-o have signific d important water. anol sanal 3-hexanedio yl-1,3-dibu butyrate lehyde vloctane-1-o	P-204 distributed and 2,4,6 cant distributed for any construction of the second strict of the	ribute prin ion to air -Triethyl-3 utions in a mponent IR WA 0.52 9 0.94 9 1.81 9 2.55 9 0.94 9 1.81 9 0.03 5 4.51 9 1.07 9 0.87 7 0.02 9	narily to wa and 2-ethy 3-propylhep sediment. S under these PER SOIL 98.9 0.0 98.4 0.0 99.6 0.0 99.8 0.0 55.5 0.0 94.9 0.0 94.9 0.0 98.7 0.0 93.6 0.0	ter. The more weighter. The more weighter. The more weighter the second stribution is the conditions of 1 (the second stribution is the conditions of 1 (the second stribution of 1 (the second stribution) is a condition of 1 (the second stribution) is a conditing stribution of 1 (the se
	:	The comp componen 2,4-Diethy C16-diol) considerer release to COMPONENT 2-Ethylhex 2-Ethylhex 2-Ethylhex n-Butanol 2-Ethyl-1, 2-Ethylhex n-Butyrald 2,4-Diethy 2,4-Diethy 2,4-Diethyl 2,4-Diethyl 2,4-Diethyl 2,4-Diethyl 2,4-Diethyl 2,4-Corrie heptane-1,	onents of E ts have sor loctane-1-o have signified d important water. anol senal anal 3-hexanedio yl-1,3-dibu butyrate lehyde loctane-1-o loctane-1,5 propyl-4-hy ne-1-ol (C1 thyl-3-prop 7-diol (C16	P-204 distributed in the distrib	ribute prin tion to air -Triethyl-3 utions in a mponent of IR WA 0.52 9 0.94 9 1.81 9 2.55 9 (0.1 9 0.03 5 4.51 9 0.03 9 0.03 9 0.03 9 0.03 9 0.03 9 0.03 9 0.03 9 0.03 9 0.04 6	narily to wa         and 2-ethy         3-propylhep         sediment. S         sediment. S         under these         FER       SOIL         98.9       0.0         98.4       0.0         99.6       0.0         99.8       0.0         98.7       0.0         97.6       0.0         97.6       0.0         98.9       0.0         98.9       0.0         98.9       0.0         98.9       0.0         98.9       0.0         98.9       0.0         98.9       0.0         98.9       0.0         98.9       0.0	Second
Conclusion	:	The comp componen 2,4-Diethy C16-diol) I considerer release to COMPONENT 2-Ethylhex 2-Ethylhex 2-Ethylhex n-Butanol 2-Ethylhex n-Butyl-n- n-Butyrald 2,4-Diethy 2,4-Diethy 2,4-Diethyl 3,4-Diethyl 3,4	onents of E ts have sor loctane-1-o have signific d important water. anol anal 3-hexanedio yl-1,3-dibu butyrate lehyde loctane-1-o loctane-1,5 propyl-4-hy ne-1-ol (C1 thyl-3-prop 7-diol (C16 yl-n-butyl	P-204 distributed in the distrib	ribute prin tion to air -Triethyl-3 utions in a mponent of IR WA 0.52 9 0.94 9 1.81 9 2.55 9 (0.1 9 0.03 5 4.51 9 0.03 9 0.03 9 0.03 9 0.03 9 0.03 9 0.03 9 0.03 9 0.03 9 0.04 6	narily to wa         and 2-ethy         3-propylhep         sediment. S         under these         FER       SOIL         98.9       0.0         98.4       0.0         99.6       0.0         99.8       0.0         98.7       0.0         97.6       0.0         97.6       0.0         97.6       0.0         97.6       0.0         98.9       0.0	Second
	:	The componen 2,4-Diethy C16-diol) considerer release to COMPONENT 2-Ethylhex 2-Ethylhex 2-Ethylhex 1-Butanol 2-Ethyl-1, 2-Ethylhex n-Butyrald 2,4-Diethy 2,4-Diethy 2,4-Diethy 2,4-Diethyl-3- methylhexa 2,4,6-Trie heptane-1, 2-Ethylhex (2) valid w Estimation	onents of E the have sorreloctane-1-o have signified d important water. anol anal 3-hexanedio yl-1,3-dibut butyrate lehyde loctane-1-o loctane-1,5 propyl-4-hy ne-1-ol (C1 thyl-3-prop 7-diol (C16 yl-n-butyl ith restriction	P-204 distri me distribur and 2,4,6 cant distrib for any con for any con A ( ( ( 2 1 4 tyrate ( -diol 2 -diol 2 -diol 2 -diol 2 -diol 2 -diol 2 -diol ( yl -diol) ( ether 2 -diol ) ( ether -diol ) ( ether -diol ) ( ether -diol ) ( ether -diol ) ( ether -diol ) ( ether -diol ) ( ether -diol ) ( ether -diol ) ( ether -diol ) ( ether -diol ) ( ether -diol ) ( ether -diol ) ( ether -diol ) ( ether -diol ( ether -diol ( ether -diol ( ether -diol ( ether -diol ( ether -diol ( ether -diol ( ether -diol ( ether -diol ( ether -diol ( ether -diol ( ether -diol ( ether -diol ( ( ether -diol ( ether -diol ( ether -diol ( ether -diol ( ether -diol ( ether -diol ( ether -diol ( ether -diol ( ether -diol ( ether -diol ( ( ether -diol ( ether -diol ( ether -diol ( ( ether -diol ( ( ( ether -diol ( ( ( ether -diol ( ( ( ( ( ( ( ( ( ( ( ( ( ( ( ( ( ( (	ribute prin tion to air -Triethyl-3 mponent f IR WA 0.52 9 0.94 9 1.81 9 2.55 9 (0.1 9 2.55 9 (0.1 9 0.03 5 4.51 9 0.87 7 0.02 9 0.87 7 0.02 9 0.03 9 0.03 9 0.04 6 1.74 7	narily to wa         and 2-ethy         3-propylhep         sediment. S         under these         7ER       SOIL         88.9       0.0         98.4       0.0         99.6       0.0         98.7       0.0         98.7       0.0         98.7       0.0         97.6       0.0         98.9       0.0         97.6       0.0         98.9       0.0         97.6       0.0         98.9       0.0         97.6       0.0         98.9       0.0         97.4       0.0	Second
Conclusion	· ·	The comp componen 2,4-Diethy C16-diol) considerer release to COMPONENT 2-Ethylhex 2-Ethylhex 2-Ethylhex n-Butanol 2-Ethyl-1, 2-Ethylhex n-Butyrald 2,4-Diethy 2,4-Diethy 2,4-Diethyl-3- methylhexa 2,4,6-Trie heptane-1, 2-Ethylhex (2) valid w Estimation of 2	onents of E the have sorreloctane-1-o have signified d important water. anol anal 3-hexanedio yl-1,3-dibut butyrate lehyde loctane-1-o loctane-1,5 propyl-4-hy ne-1-ol (C1 thyl-3-prop 7-diol (C16 yl-n-butyl ith restriction	P-204 distribution of the distributication of the distribution of the distribution of	ribute prin tion to air -Triethyl-3 mponent f IR WA 0.52 9 0.94 9 1.81 9 2.55 9 (0.1 9 2.55 9 (0.1 9 0.03 5 4.51 9 0.87 7 0.02 9 0.87 7 0.02 9 0.03 9 0.03 9 0.04 6 1.74 7	narily to wa         and 2-ethy         3-propylhep         sediment. S         under these         7ER       SOIL         88.9       0.0         98.4       0.0         99.6       0.0         98.7       0.0         98.7       0.0         98.7       0.0         97.6       0.0         98.9       0.0         97.6       0.0         98.9       0.0         97.6       0.0         98.9       0.0         97.6       0.0         98.9       0.0         97.4       0.0	Iter. The more with the syl-1,3-dibuty         Ithexyl-1,3-dibuty

ld 68609-68-7 Date 24.12.2004

#### 3.5 BIODEGRADATION

Туре	: aerobic
Inoculum	<ul> <li>other: Laboratory treatment plant using domestic and synthetic-chemical wastes</li> </ul>
Concentration	: 28 mg/l related to Test substance related to
Contact time	: 28 day(s)
Degradation	: = 60 - 70 (±) % after 28 day(s)
Result	:
Kinetic of testsubst.	: $5 \text{ day}(s) = 15 \%$ 10  day(s) = 29 % 17  day(s) = 44 % 24  day(s) = 58 %
• • • • •	28  day(s) = 70 %
Control substance	: Aniline
Kinetic	: 10 day(s) = 66 % 28 day(s) = 75 %
Method	: Carbon dioxide evolution test. OECD 301 B (1993) guideline also in accord with ISO 9493:1990
Result	
Robult	See kinetics
Test substance	
	CASNO 68609-68-7 tested as Oxooel 800
Conclusion	
	<ul> <li>The test material is biodegradable but does not fully meet the OECD criteria for "readily biodegradable".</li> </ul>
Reliability	: (1) valid without restriction
<b>Flag</b> 24.12.2004	<ul><li>OECD 301 B guideline test under GLP with no deviations.</li><li>Critical study for SIDS endpoint (5)</li></ul>

# 4. Ecotoxicity

### 4.1 ACUTE/PROLONGED TOXICITY TO FISH

Type : Species : Exposure period : Unit : LC50 :	other: calculated from components 96 hour(s) mg/l = 9.5 calculated
Method : Remark :	An estimate of the toxicity of aquatic toxicity of EP-204 was made by using the principle of additivity. If the components are lumped together, assuming no specific joint-toxic action and the same mechanism of action, a rough estimate of the toxicity of EP-204 can be calculated. This is done by summing the individual component's fraction divided by its EC50, dividing this summation by the sum of the fractions (to normalize to 100%) and taking the reciprocal. The EC50 values used are the experimental or estimated single values and the geometric mean if a range of EC50 values found in the literature or estimated from ECOSAR using the seutral organics model Source of LC50 values for fish
	2,4-Diethyloctane-1,5-diol: ECOSAR estimate
	2-Ethyl-1,3-hexanediol: ECOSAR estimate
	2-Ethylhexanol: Value from IUCLID 2000 document for 2-Ethylhexanol (CASNO 104-76-7).
	2-Ethylhexenal: Huels AG: Report No. FK 1368, 1997 (unpublished) as cited in IUCLID 2000 document for 2-Ethylhexenal (CASNO 645-62-5).
	2-Ethylhexanal: Hoechst AG, unveroeffentlichte Untersuchung 79.0533, (1979) zitiert im Hoechst-GDS vom 29.04.1994 as cited in IUCLID 2000 document for 2-ethylhexanal (CASNO 123-05-7).
	n-Butanol: Value from IUCLID 2000 document for n-Butanol (CASNO 71- 36-3).
Result :	The calculation for the estimated LC50 for fish is:
	Calculation of Estimated LC50 for FishComponent[%]LC501/LC50x[%]2,4-Diethyloctane-1,5-diol22.56.00.1666673.752-Ethyl-1,3-hexanediol102570.0038910.0389112-Ethylhexanol1024.40.0409840.4098362-Ethylhexanal560.1666670.8333332-Ethylhexanal580.1250.625n-Butanol110000.0010.001
	Sum divided by total [%]0.1057591/x = Estimated LC509.5 mg/L
	33 / 51

4. Ecotoxicity	ld 68609-68-7 Date 24.12.2004
Test substance	
Reliability	Various individal componets of EP-204, CASNO 68609-68-7
Reliability	: (2) valid with restrictions
	Estimations conducted by an acceptable method are assigned a reliability of 2
Flag	: Critical study for SIDS endpoint
07.11.2004	(11)
ACUTE TOXICITY	TO AQUATIC INVERTEBRATES
Туре	: static
Species	: Daphnia magna (Crustacea)
Exposure period	: 48 hour(s)
Unit	: mg/l
EC0	: = 12.5 measured/nominal
EC50	: = 52 calculated
EC100 Analytical monitoring	: = 100 measured/nominal : yes
Method	<ul> <li>yes</li> <li>other: Directive 79/831/EEC, Annex V, Part C, Update of Nov 1989</li> </ul>
Year	: 1989
GLP	: yes
Test substance	: other TS
Method	: A static toxicity test was conducted using covered 50-ml beakers
	containing about 20 ml test solution. The dilution water was M4 medium
	prepared from ultrapure water. The test substance was dissolved in media
	at a nominal concentration of 100 mg/L by stirring for about 20 hours at 22°. Undissolved test substance was removed by centrifugation for 20
	minutes at approximately 17700 G. This stock solution was diluted with
	test medium to make the final concentrations shown in the table. Groups of
	20 daphnids in four replicates of 5 animals were exposed for 48 hours to 6
	concentrations of test material and control media. Animals were examined
	at 0, 3, 6, 24 and 48 hours for signs of toxic effects. Oxygen concentration
	and pH were measured at 0 and 48 hours using additional replicates.
	Analytical measurements of test substance concentration was conducted at 0 and 48 hours by extraction of the test media with solvent and capillary
	GC analysis.
	Ctatistical matheday
	Statistical methods: The EC50 was assessed using a graphical method on log-probit paper
	according to Finney Probit Analysis 1971
Result	:
	Visual inspection of the beakers indicated that some insoluble oily material
	existed in the test-concentration range.
	Concentrations tested and corresponding percent immobilization of Daphnia magna.
	34 / 51

4. Ecotoxicity	ld 68609-68-7 Date 24.12.2004
	PERCENT IMMOBILIZATION
	CONC 24-Hrs 48-Hrs
	mg/L
	Control 0 0 3.13 0 0
	6.25 0 0
	12.5 0 0
	25 35 35
	50 35 40 100 90 100
	100 50 100
	Analytical results (concentrations of 3.13, 12.5 and 100 mg/L were measured) showed that the measured concentrations varied from 95.9 - 98.0% of nominal at the start of the study and 95.9 to 105% of nominal at the end (48 hours). From the description of the method, the analysis was conducted by an extraction of the total amount of test medium including any non-dissolved oil that may have been in the test vessel.
Test condition	:
	Animals were less than 24 hours old at the start of the test and were not fed during the test. During the 48-hour toxicity test, the pH and dissolved oxygen ranged from 7.9 to 8.0 and 7.0 to 8.4 mg/L, respectively. The test temperature was 18-22 °C, the alkalinity was 0.8 to 1.0 mmol/L and
Test substance	hardness 2.2 to 3.1 mmol/L.
	CASNO 68609-68-7 tested as Oxo oil 800 (in english report).
Conclusion	Analysis of the test material, based on gc peak areas, was reported as:2,4-Diethyl-1,5-octanediol51.9%2-Ethyl-1,3-hexanediol9.1%2-Ethylhexanol12.6%Diethyloctanol5 - 10%High-boiling components20%
Conclusion	Under these conditions, the 48-hour EC50 for Daphnia magna is 52 mg/L
Deliability	and the EC0 is 12.5 mg/L
Reliability	
Reliability	<ul> <li>and the EC0 is 12.5 mg/L</li> <li>(1) valid without restriction</li> <li>Guideline study under GLPs with ananlysis of test material and test</li> </ul>
·	<ul> <li>and the EC0 is 12.5 mg/L</li> <li>(1) valid without restriction</li> <li>Guideline study under GLPs with ananlysis of test material and test solutions.</li> </ul>
Reliability Flag 11.02.2004	<ul> <li>and the EC0 is 12.5 mg/L</li> <li>(1) valid without restriction</li> <li>Guideline study under GLPs with ananlysis of test material and test</li> </ul>
<b>Flag</b> 11.02.2004	<ul> <li>and the EC0 is 12.5 mg/L</li> <li>(1) valid without restriction</li> <li>Guideline study under GLPs with ananlysis of test material and test solutions.</li> <li>Critical study for SIDS endpoint (8)</li> </ul>
Flag 11.02.2004 Type	<ul> <li>and the EC0 is 12.5 mg/L</li> <li>(1) valid without restriction</li> <li>Guideline study under GLPs with ananlysis of test material and test solutions.</li> <li>Critical study for SIDS endpoint (8)</li> <li>other: Calculated from individual components</li> </ul>
<b>Flag</b> 11.02.2004	<ul> <li>and the EC0 is 12.5 mg/L</li> <li>(1) valid without restriction</li> <li>Guideline study under GLPs with ananlysis of test material and test solutions.</li> <li>Critical study for SIDS endpoint (8)</li> <li>other: Calculated from individual components</li> <li>Daphnia magna (Crustacea)</li> <li>48 hour(s)</li> </ul>
Flag 11.02.2004 Type Species Exposure period Unit	<ul> <li>and the EC0 is 12.5 mg/L</li> <li>(1) valid without restriction</li> <li>Guideline study under GLPs with ananlysis of test material and test solutions.</li> <li>Critical study for SIDS endpoint (8)</li> <li>other: Calculated from individual components</li> <li>Daphnia magna (Crustacea)</li> <li>48 hour(s)</li> <li>mg/l</li> </ul>
Flag 11.02.2004 Type Species Exposure period Unit	<ul> <li>and the EC0 is 12.5 mg/L</li> <li>(1) valid without restriction</li> <li>Guideline study under GLPs with ananlysis of test material and test solutions.</li> <li>Critical study for SIDS endpoint (8)</li> <li>other: Calculated from individual components</li> <li>Daphnia magna (Crustacea)</li> <li>48 hour(s)</li> </ul>
Flag 11.02.2004 Type Species Exposure period Unit EC50	<ul> <li>and the EC0 is 12.5 mg/L</li> <li>(1) valid without restriction</li> <li>Guideline study under GLPs with ananlysis of test material and test solutions.</li> <li>Critical study for SIDS endpoint</li> <li>(8)</li> <li>other: Calculated from individual components</li> <li>Daphnia magna (Crustacea)</li> <li>48 hour(s)</li> <li>mg/l</li> <li>= 12.9 calculated</li> </ul>
Flag 11.02.2004 Type Species Exposure period	<ul> <li>and the EC0 is 12.5 mg/L</li> <li>(1) valid without restriction</li> <li>Guideline study under GLPs with ananlysis of test material and test solutions.</li> <li>Critical study for SIDS endpoint (8)</li> <li>other: Calculated from individual components</li> <li>Daphnia magna (Crustacea)</li> <li>48 hour(s)</li> <li>mg/l</li> </ul>

4. Ecotoxicity	ld 68609-68-7 Date 24.12.2004
Demanla	summing the individual component's fraction divided by its EC50, dividing this summation by the sum of the fractions (to normalize to 100%) and taking the reciprocal. The EC50 values used are the experimental or estimated single values and the geometric mean if a range of EC50 values found in the literature or estimated from ECOSAR using the seutral organics model
Remark	: Source of EC50 values for daphnia
	2,4-Diethyloctane-1,5-diol: ECOSAR estimate
	2-Ethyl-1,3-hexanediol: ECOSAR estimate
	2-Ethylhexanol: Value from IUCLID 2000 document for 2-Ethylhexanol (CASNO 104-76-7).
	2-Ethylhexenal: BASF AG, Oekologie-Labor; unveroeffentl. Untersuchung (1165/87) as cited in IUCLID 2000 document for 2-Ethylhexenal (CASNO 645-62-5).
	2-Ethylhexanal: BASF AG, Labor Oekologie; unveroeffentlichte Untersuchung, (0423/88) as cited in IUCLID 2000 document for 2- ethylhexanal (CASNO 123-05-7).
	n-Butanol: Value from IUCLID 2000 document for n-Butanol (CASNO 71- 36-3).
Result	: Calculation of Estimated EC50 for Daphnia Component [%] EC50 1/EC50 x[%] 2,4-Diethyloctane-1,5-diol 22.5 7.1 0.140845 3.169014 2-Ethyl-1,3-hexanediol 10 268 0.003731 0.037313 2-Ethylhexanol 10 39 0.025641 0.25641 2-Ethylhexenal 5 20 0.05 0.25 2-Ethylhexanal 5 11.5 0.086957 0.434783 n-Butanol 1 1000 0.001 0.001 %Total [53.5] Sum of column 4.14852
	Sum divided by total [%] 0.077542 1/x = Estimated LC50 12.9 mg/L
Test substance	:
Reliability	Various individal componets of EP-204, CASNO 68609-68-7 : (2) valid with restrictions
	Estimations conducted by an acceptable method are assigned a reliability
07.11.2004	of 2 (11)
4.3 TOXICITY TO AQU	JATIC PLANTS E.G. ALGAE
Species Endpoint	: other algae : other: calculated EC50

Endpoint: other. calculated Exposure periodExposure period: 96 hour(s)Unit: mg/lEC50: = 19.3 calculated

Remark:Remark:Source of EC50 values for alga 2,4-Diethylexanal2-Ethylhexanal:ASS AG 2-Ethylhexanal:Result:Calculation of Estimated form IUCLID 2000 document for -2-Ethylhexanal:::	4. Ecotoxicity	ld 68609-68-7 Date 24.12.2004
Source of EC50 values for alga         2,4-Diethyloctane-1,5-diol: ECOSAR estimate         2-Ethyl-1,3-hexanediol: ECOSAR estimate         2-Ethyl-1,3-hexanediol: ECOSAR estimate         2-Ethylhexanol: Value from IUCLID 2000 document for 2-Ethylhexanol (CASNO 104-76-7).         2-Ethylhexenal: BASF AG(1988), Labor Oekologie: Unveroeffentlichte Untersuchung: Algentest vom 16.06.1988 (2/x165/87/t72) as cited in IUCLID 2000 document for 2-Ethylhexenal (CASNO 645-62-5).         2-Ethylhexanal: BASF AG, Labor Oekologie; unveroeffentlichte Untersuchung, (0423/88) as cited in IUCLID 2000 document for 2- ethylhexanal (CASNO 123-05-7).         n-Butanol: Value from IUCLID 2000 document for n-Butanol (CASNO 36-3).         Result       :         Calculation of Estimated EC50 for Green Alga Component         Component       [%]         2-Ethylhexanal       10         10       164       0.06098         2-Ethylhexanal       5       19.3       0.051813         2-Ethylhexanal       5       19.3       0.06154         n-Butanol       1       100       0.01       0.01         % Component       [%]       0.107265       1/x = Estimated LC50       19.3 mg/L         Test substance       :       :       :       :       10.00       0.01         % Total       [53.5]       :       :       :<	Method	summing the individual component's fraction divided by its EC50, dividing this summation by the sum of the fractions (to normalize to 100%) and taking the reciprocal. The EC50 values used are the experimental or estimated single values and the geometric mean if a range of EC50 value found in the literature or estimated from ECOSAR using the seutral
Result       2,4-Diethyloctane-1,5-diol: ECOSAR estimate         2-Ethyl-1,3-hexanediol: ECOSAR estimate         2-Ethyl-1,3-hexanediol: ECOSAR estimate         2-Ethylhexanol: Value from IUCLID 2000 document for 2-Ethylhexanol (CASNO 104-76-7).         2-Ethylhexenal: BASF AG(1988), Labor Oekologie: Unveroeffentlichte Untersuchung: Algentest vom 16.06.1988 (2/x165/87/t72) as cited in IUCLID 2000 document for 2-Ethylhexenal (CASNO 645-62-5).         2-Ethylhexanal: BASF AG, Labor Oekologie: unveroeffentlichte Untersuchung, (0423/88) as cited in IUCLID 2000 document for 2- ethylhexanal (CASNO 123-05-7).         n-Butanol: Value from IUCLID 2000 document for n-Butanol (CASNO 36-3).         Calculation of Estimated EC50 for Green Alga Component         Component       [%]         2-Ethyl-1,3-hexanediol       10         10       164       0.06098         2-Ethyl-1,3-hexanediol       10         10       164       0.06098         2-Ethyl-1,3-hexanediol       10       164         2-Ethyl-1,3-hexanediol       10       10         2-Ethyl-1,3-hexanediol       10       164         2-Ethyl-1,3-hexanediol       10       164         2-Ethyl-1,3-hexanediol       10       0.01         2-Ethyl-1,3-hexanediol       10       0.01         3       100       0.01       0.01         3	Remark	:
2-Ethyl-1,3-hexanediol: ECOSAR estimate         2-Ethylhexanol: Value from IUCLID 2000 document for 2-Ethylhexanol (CASNO 104-76-7).         2-Ethylhexenal: BASF AG(1988), Labor Oekologie: Unveroeffentlichte Untersuchung: Algentest vom 16.06.1988 (2/x165/87/t72) as cited in IUCLID 2000 document for 2-Ethylhexenal (CASNO 645-62-5).         2-Ethylhexanal: BASF AG, Labor Oekologie: unveroeffentlichte Untersuchung, (0423/88) as cited in IUCLID 2000 document for 2-ethylhexenal (CASNO 123-05-7).         n-Butanol: Value from IUCLID 2000 document for n-Butanol (CASNO 36-3).         Result       :         Calculation of Estimated EC50 for Green Alga Component         (%]       EC50         2.4-Diethyloctane-1.5-diol       22.5         2.4-Diethyloctane-1.5-diol       22.5         2.4-Diethyloctane-1.5-diol       22.5         2.4-Diethyloctane-1.5-diol       20.019231         2.5-Ethylhexanal       5         2.6-Ethylhexanal       5         2.6-Ethylhexanal <td></td> <td></td>		
2-Ethylhexanol: Value from IUCLID 2000 document for 2-Ethylhexanol (CASNO 104-76-7).2-Ethylhexenal: BASF AG(1988), Labor Oekologie: Unveroeffentlichte Untersuchung: Algentest vom 16.06.1988 (2/x165/87/172) as cited in IUCLID 2000 document for 2-Ethylhexenal (CASNO 645-62-5).2-Ethylhexanal: BASF AG, Labor Oekologie: unveroeffentlichte Untersuchung, (0423/88) as cited in IUCLID 2000 document for 2- ethylhexanal (CASNO 123-05-7).n-Butanol: Value from IUCLID 2000 document for n-Butanol (CASNO 36-3).Result:Calculation of Estimated EC50 for Green Alga ComponentComponent[%]£C3culation of Estimated II 010160.06252-Ethylhexanal519.30.518130.2590672-Ethylhexanal552-Ethylhexanal552-Ethylhexanal610160.06250.6252-Ethylhexanal552-Ethylhexanal552-Ethylhexanal552-Ethylhexanal52-Ethylhexanal552-Ethylhexanal552-Ethylhexanal522-Ethylhexanal522-Ethylhexanal522-Ethylhexanal522222<		
(CASNO 104-76-7).2-Ethylhexenal: BASF AG(1988), Labor Oekologie: Unveroeffentlichte Untersuchung: Algentest vom 16.06.1988 (2/x165/87/t72) as cited in IUCLID 2000 document for 2-Ethylhexenal (CASNO 645-62-5).2-Ethylhexanal: BASF AG, Labor Oekologie; unveroeffentlichte Untersuchung, (0423/88) as cited in IUCLID 2000 document for 2- ethylhexanal (CASNO 123-05-7).n-Butanol: Value from IUCLID 2000 document for n-Butanol (CASNO 36-3).Calculation of Estimated EC50 for Green Alga ComponentComponent[%]2.4-Diethyloctane-1,5-diol2.54.80.2083334.6875 2-Ethyl-1,3-hexanediol101640.0602976 2-Ethylhexanal2-Ethylhexanal519.30.0518130.259067 2-Ethylhexanal2-Ethylhexanal5101610101010.01%Total[53.5]Sum divided by total [%]0.107265 1/x = Estimated LC5017.x = Estimated LC5019.3 mg/LVarious individal componets of EP-204, CASNO 68609-68-7Reliabilitytyricity and with restrictions		
Untersuchung: Algentest vom 16.06.1988 (2/x165/87/t72) as cited in IUCLID 2000 document for 2-Ethylhexenal (CASNO 645-62-5).2-Ethylhexanal: BASF AG, Labor Oekologie; unveroeffentlichte Untersuchung, (0423/88) as cited in IUCLID 2000 document for 2- ethylhexanal (CASNO 123-05-7).n-Butanol: Value from IUCLID 2000 document for n-Butanol (CASNO 36-3).Result:Calculation of Estimated EC50 for Green Alga ComponentComponent[ $x$ ]2.4-Diethyloctane-1.5-diol22.54.80.2083334.6875 2-Ethyl-1.3-hexanediol1010160.060980.060976 		
Untersuchung, (0423/88) as cited in IUCLID 2000 document for 2- ethylhexanal (CASNO 123-05-7).n-Butanol: Value from IUCLID 2000 document for n-Butanol (CASNO 36-3).Result:Calculation of Estimated EC50 for Green Alga Component[%]EC501/EC50 $x$ [%]2.4-Diethyloctane-1.5-diol22.54.80.2083334.6875 2-Ethyl-1.3-hexanediol1010160.060980.060976 2-Ethylhexanal510160.06252-Ethylhexanal550.0192310.0518130.259067 0.2522-Ethylhexanal550.0192310.0010.01%Total[53.5]Sum divided by total [%]0.107265 1/x = Estimated LC5019.3mg/LYarious individal componets of EP-204, CASNO 68609-68-7Reliability		
Result       :       Calculation of Estimated EC50 for Green Alga         Component       [%]       EC50       1/EC50       x[%]         2,4-Diethyloctane-1,5-diol       22.5       4.8       0.208333       4.6875         2-Ethyl-1,3-hexanediol       10       164       0.006098       0.060976         2-Ethylhexanol       10       16       0.0625       0.625         2-Ethylhexanol       5       19.3       0.051813       0.259067         2-Ethylhexanal       5       52       0.019231       0.096154         n-Butanol       1       100       0.01       0.01         %Total       [53.5]       Sum of column 5.738697         Sum divided by total [%]       0.107265         1/x = Estimated LC50       19.3 mg/L         Yarious individal componets of EP-204, CASNO 68609-68-7         Reliability       :       (2) valid with restrictions		Untersuchung, (0423/88) as cited in IUCLID 2000 document for 2-
Calculation of Estimated EC50 for Green Alga         Component       [%]       EC50       1/EC50       x[%]         2,4-Diethyloctane-1,5-diol       22.5       4.8       0.208333       4.6875         2-Ethyl-1,3-hexanediol       10       164       0.006098       0.060976         2-Ethylhexanol       10       16       0.0625       0.625         2-Ethylhexanal       5       19.3       0.051813       0.259067         2-Ethylhexanal       5       52       0.019231       0.096154         n-Butanol       1       100       0.01       0.01         %Total       [53.5]       Sum of column       5.738697         Sum divided by total [%]       0.107265         1/x = Estimated LC50       19.3 mg/L         Various individal componets of EP-204, CASNO 68609-68-7         Reliability	Result	n-Butanol: Value from IUCLID 2000 document for n-Butanol (CASNO 71- 36-3).
1/x = Estimated LC5019.3 mg/LTest substance:Various individal componets of EP-204, CASNO 68609-68-7Reliability: (2) valid with restrictions	Rooun	Component[%]EC501/EC50x[%]2.4-Diethyloctane-1,5-diol22.54.80.2083334.68752-Ethyl-1,3-hexanediol101640.0060980.0609762-Ethylhexanol10160.06250.6252-Ethylhexenal519.30.0518130.2590672-Ethylhexanal5520.0192310.096154n-Butanol11000.010.01
Test substance:Various individal componets of EP-204, CASNO 68609-68-7Reliability:(2) valid with restrictions		
Reliability : (2) valid with restrictions	Test substance	:
Estimations conducted by an acceptable method are assigned a reliable	Reliability	
		Estimations conducted by an acceptable method are assigned a reliability
Flag       : Critical study for SIDS endpoint         07.11.2004       : Critical study for SIDS endpoint		

#### 4.4 TOXICITY TO MICROORGANISMS E.G. BACTERIA

#### 5.1.1 ACUTE ORAL TOXICITY

Type Value Species Strain Sex Number of animals Vehicle Doses Method Year GLP Test substance	<ul> <li>LD50</li> <li>&gt; 5000 mg/kg bw</li> <li>rat</li> <li>Wistar</li> <li>male/female</li> <li>10</li> <li>CMC</li> <li>5000 mg/kg</li> </ul>
Method Result	<ul> <li>Groups of five Wistar rates of each sex were dosed by gavage with test material suspended in CMC. Rats had been fasted overnight prior to dosing. Rats were maintained on 12 hour light:dark cycle at 20-24 deg C and 30-70% relative humidity. Rats were observed for 14 days after dosing, sacrificed and macroscopically examined for signs of adverse effects. Animals were weighed as groups on days 3, 7 and 10 of study.</li> <li>Mortality; males 0/5 females 2/5 (day 1 and day 2)</li> <li>Group bodyweight gain was normal.</li> <li>Clinical sings included difficulty breathing, loss of equilibrium, piloerection, atony, and general poor condition persisting about 24 hours. Salivation was reported the first 2 to 4 hours after administration.</li> </ul>
Test substance	No chemically related findings were reported at necropsy : CASNO 68609-68-7 tested as Oxoel 800
Conclusion Reliability	<ul> <li>The oral LD50 of the test substance is &gt; 5000 mg/kg-bw in male and female Wistar rats.</li> <li>(1) valid without restriction</li> </ul>
<b>Flag</b> 07.11.2004	Guideline like study conducted under GLP : Critical study for SIDS endpoint (14)

#### 5.1.2 ACUTE INHALATION TOXICITY

Туре	: other: Inhalation risk test	t
Value	: > .11 mg/l	
Species	: rat	
Strain	: Wistar	
Sex	: male/female	
Number of animals	:	

Vehicle Doses Exposure time	
Method	: Six Wistar rats of each sex were exposed to a saturated vapor of the test material generated at 20° C for a period of 7 hours.
Result	: The nominal concentration calculated from the flow rate and material loss was 0.11 mg/L. No animals died during exposure or in the 14-day observation period. No significant clinical signs were observed.
Test substance	: CASNO 68609-68-7 tested as Oxoel 800
Reliability Flag 07.11.2004	<ul> <li>(2) valid with restrictions</li> <li>Critical study for SIDS endpoint (19)</li> </ul>

#### 5.1.3 ACUTE DERMAL TOXICITY

### 5.1.4 ACUTE TOXICITY, OTHER ROUTES

#### 5.4 REPEATED DOSE TOXICITY

Type Species Sex Strain Route of admin. Exposure period Frequency of treatm. Post exposure period Doses Control group NOAEL LOAEL Method Year GLP	<ul> <li>Sub-chronic</li> <li>rat</li> <li>male/female</li> <li>Fischer 344</li> <li>gavage</li> <li>13 weeks</li> <li>5 days/week</li> <li>none</li> <li>0, 25, 125, 250 or 500 mg/kg-bw</li> <li>yes, concurrent vehicle</li> <li>= 125 mg/kg bw</li> <li>= 250 mg/kg bw</li> </ul>
Test substance	: other TS
Method	<ul> <li>Animals. F344 rats, 36- to 37-days-old at delivery, were kept singly in stainless steel wire cages. Mean body weight ranges at dosing were (male) 105-114 g and (female) 86-97 g. Animals were acclimated 6 days on a 12-hr photoperiod at 20-24°C and 30-70% relative humidity; food and water were ad lib.</li> <li>In the 13-week study groups of 10 animals of each sex rats received daily oral gavage doses of 0, 25, 125, 250 or 500 mg/kg on 5 consecutive days per week. Doses were prepared daily by dispersing TS in an aqueous solution of Cremophor EL (5 mg/100 ml). Dosing volume was 10 ml/kg, based on weekly body weights. Controls received 5.0 ml/kg vehicle. Concentrations and homogeneity were checked by gas chromatographic</li> </ul>

analysis of samples from each dose level at study start and periodically during the 13-week study. Animals were fasted for about16 hr after the last dose and terminated by decapitation under CO2 anesthesia.

In-life observations. Animals were inspected twice daily for morbidity and mortality but only once daily on nontreatment days. Clinical observations were made daily. Body weights were determined on day 01 and weekly thereafter. Animals were palpated on weighing. Average daily food consumption was determined weekly. Blood was collected by retroorbital bleeding from fasted animals on the morning of Days 29 and 84. Standard serum enzyme activities and biochemistry measurements were recorded. Hematology parameters were leucocytes, erythrocytes, hemoglobin, hematocrit, mean corpuscular volume, mean corpuscular hemoglobin, mean corpuscular hemoglobin concentration, platelets, differential leucocytes, and reticulocytes.

Observations at necropsy. Moribund animals were euthanized and dead and euthanized animals were immediately necropsied for gross pathology. At scheduled terminations body and organ weights were measured. At study termination adrenals, brains, kidneys, livers, stomachs, testes, and ovaries from all animals were weighed, and with other organs and tissues listed in U.S. EPA Health Effects Guidelines (1987b) fixed in 4% formalin. All tissues from high dose and control animals were stained with hematoxylin-eosin and examined microscopically. Lungs, livers, spleens, kidneys, stomachs, sternums, femurs, and femur bone marrows were examined microscopically at intermediate dose levels. Skin, eyes, female mammary glands, thigh musculatures, and extraorbital lacrymatory glands were not examined in the absence of signs of toxicity. Livers were also stained with oil red for reticulolipid content and examined microscopically.

Ancillary studies were used only to determine hepatic peroxisome proliferation. Livers were removed at termination and weighed, and cyanide-insensitive pCoA activities and protein concentrations were determined.

Statistical treatment of data. Means and standard deviations were calculated for body weights, food and water consumption, clinical pathology results, and organ weights. Values for test groups were compared with controls in the main study by ANOVA followed by Dunnett's test.

Result

:

No rat died on test. There was deacreased weight gain in male and female rats at 500 mg/kg, starting at Week 4 in males and Week 11 in females, amounting to weight losses of 7% in males and 6% in females by Week 13. There were no differences from controls at any treatment level in food consumption.

Clinical pathology. Differences from control values were seen mostly at 84 days. Females at 250 and 500 mg/kg had 30 and 36% decreases in serum ALT activities, respectively. Females at 500 mg/kg had a 16% decrease in serum cholesterol concentration and males at 500 mg/kg had 13% decreases in total protein and albuminconcentrations. There was a 25% increase in reticulocyte numbers in male and female rats at 500 mg/kg.

Necropsy findings: Relative organ weights. Significant differences from controls in rats were moderate and limited to the brain, kidneys, liver, stomach, and testes at 250 and 500 mg/kg (Table 3). Male rat relative brain weights increased by 6% at 500 mg/kg, male kidney weights by 8% at 250

and 16% at 500 mg/kg, male liver weights by 8% at 250 and 29% at 500 mg/kg, male stomach weights by 11% at 500 mg/kg, and testis weights by 5.5% at 500 mg/kg. Female's kidney weights increased by 5% at 250 and 6% at 500 mg/kg, female liver weights by 8% at 250 and 15% at 500 mg/kg, and female stomach weights by 6% at 250 and 16% at 500 mg/kg.

Necropsy findings: Gross observations. Gross lesions differing from controls 500 mg/kg only. 2/10 males and 4/10 females exhibited single or multiple slightly elevated foci in the forestomach. There were no other gross findings.

Necropsy findings: Microscopic findings. Dose-related findings were limited to the forestomach and liver at 500 mg/kg. There was a generalized acannothosis of the forestomach mucosa in 1/10 males with ballooning degeneration of the epithelial wall and acanthosis of the forestomach mucosa in 2/10 males and 5/10 females. There was a moderate decrease in hepatic peripheral lobular fatty infiltration in 4/10 males and 2/10 females and adrenal b-cell hyperplasia in 3/10 females.

Peroxisome proliferation. Hepatic peroxisome proliferation was determined in ancillary 13-week studies by measuring activity of hepatic cyanideinsensitive palmitoyl Coenzyme A in livers at termination. Increases in pCoA activity were 6.5-fold in male rats and 3.4-fold in females at 500 mg/kg, with decreases in body weight gain similar to those in the main study.

Relative Organ Weights at Termination (grams (SD))Weights at other dose levels (25 and 125 mg/kg) did not differ from controls

	Males Brain Kidneys Liver Stomach Testes	0 0.68 (0.03) 0.69 (0.02) 2.77 (0.11) 0.57 (0.03) 1.11 (0.05)	2.98 (0.08)**	500 0.72 (0.02)** 0.81 (0.04)** 3.57 (0.22)** 0.63 (0.02)** 1.17 (0.06)*	
	Females Brain Kidneys Liver Stomach Ovaries	0 1.07 (0.03) 0.77 (0.02) 2.67 (0.11) 0.71 (0.03) 0.041(0.003)	0.75 (0.03)*		
Test substance : Conclusion :	purity by ga The 500-m proliferation significant ( organs wer special inte	as chromatograph g/kg dose was as n and systemic to (p < 0.01) reducti e the liver and fo prest and there wa	ny ssociated with sign xicity as evidence on in weight gain restomach. The p as a slight increas	nt and surrogate)Purity 99.8% nificant peroxisome ed by small but statistically in rats of each sex. Target possible testes effects were of se in relative testis weight at y morphological changes.	

5. Toxicity	ld 68609-68-7 Date 24.12.2004
	<b>Date</b> 24.12.2004
Reliability	<ul> <li>The reduced relative ovarian weight at 250 mg/kg did not occur at 500 mg/kg and is considered incidental. It is concluded that 125 mg/kg was a NOEL based on organ weight changes at 250 mg/kg.</li> <li>(2) valid with restrictions</li> </ul>
	Published studies are assigned a 2
<b>Flag</b> 10.11.2004	: Critical study for SIDS endpoint (4)
5.5 GENETIC TOXICIT	Y 'IN VITRO'
TypeSystem of testingTest concentrationCycotoxic concentr.Metabolic activationResultMethodYearGLPTest substanceMethod	<ul> <li>Bacterial reverse mutation assay</li> <li>Salmonella</li> <li>Varies</li> <li>See Results</li> <li>with and without</li> <li>negative</li> <li>other: National Toxicology Program</li> <li>no data</li> <li>other TS</li> <li>As each stain of Salmonella typhimurium is genetically different, using several strains in a test increases the opportunity of detecting a mutagenic chemical. All strains of Salmonella typhimurium used for mutagenicity testing carry a defective (mutant) gene that prevents them from synthesizing the essential amino acid histidine. Mutations leading to the ability to syntesize histidine are called "back" or "reverse" mutations and the process is referred to as "reversion."</li> <li>Some test protocols utilize extracts of Aroctor rat or hamster liver enzymes (S9) to promote metabolic conversion of the test chemical. This is necessary since the Salmonella bacterium does not have the mamillian metabolic capabilities.</li> <li>In the Salmonella assay, a test tube containing a suspension of one strain of Salmonella typhimurium plus S9 mix or plain buffer without S9, is incubated for 20 minutes at 37° C with the test chemical. Control cultures, with all the same ingredients except the test chemical, are also identically incubated. In addition, positive controls with a known potent mutagen, are prepared. After 20 minutes, agar is added to the cultures and the contents of the tubes are thoroughly mixed and poured onto the surface of petri dishes containing standard bacterial culture medium. The plates are incubated, and bacterial colonies that do not require an excess of supplemental histidine appear and grow. These colonies is counted after 2 days.</li> <li>Several doses (at least 5) of each test chemical and multiple strains of Salmonella typhimurium are used in each experiment. In addition, cultures are set up with and without added 59 liver enzymes at 10% concentration in these studies. ""The pattern and the strength of the mutagenication in these studies. ""The pattern and the strength of</li></ul>
	are taken into account in determining the mutagenicity of a chemical. All observed responses are verified in repeat tests. If no increase in mutant

colonies is seen after testing several strains under several different culture conditions, the test chemical is considered to be nonmutagenic in the Salmonella test.

ReferenceMortelmans K, Zeiger E. The Ames Salmonella/microsome mutagenicity assay. Mutat Res. 2000 Nov 20;455(1-2):29-60.

Result

Summary Information Study Vehicle: DMSO Protocol: Preincubation Result: Negative

:

Strair	n: TA	100										
Dose	No Ad	ct	No Ac	t	10% F	RLI	10% F	RLI	10%	HLI	10%	HLI
	(Ne	eg)	(Neg	g)	(Ne	eg)	(Ne	eg)	()	leg)	( )	leg)
ug/Pt	.Mean	sem	Mean	sem	Mean	sem	Mean	sem	Mean	sem	Mean	sem
VC	130	0.3	133	2.9	101	10.	7 100	4	124	7.8	124	8.2
3.3	123	1.9	118	9.6	116	39.	1 122	3.8	116	16.3	3 127	42.2
10	137	4.6	111	7.5	119	1	109	10.4	4 111	9.9	129	43.6
33	134	4.9	115	12.5	115	5.9	116	10.7	7 117	8.4	99	3.5
100	115	4.5	137	1.8	107	7.2	96	1.7	110	12.4	1112	8.8
220			109s	4.9			114	14.5	5		126	5.4
333	21	0			158	0			180	0		
PC	1133	52	1284	34	800	36	1379	56	973	95.7	7 1459	98.6

#### Strain: TA1535

Dose	No	Act	No A	Act	10%	RLI	10%	RLI	10%	ΗLΙ	10%	HLI
	(Ne	g)	(Neg	g)	(Neg	g)	()	leg)	(N	eg)	(Ne	g)
ug/Pt	.Mn	sem	Mean	sem	Mean	sem	Mear	sem	Mean	sem	Mean	sem
VC	27	3	33	2.3	11	0.7	17	3.8	15	3.2	13	2.7
3.3	27	3.8	33	1	14	1.8	17	1	14	2.1	17	2.6
10	27	3	27	2.7	15	1.8	14	0.3	16	4.1	14	2.6
33	27	1.2	35	0.3	15	1.2	14	1.7	12	3.8	18	0.6
100	22	4.3	31	2.2	12	1.8	13	1.3	13	0.6	14	1
220			25s	2.6			14	0.6			14	2.9
333	Т	0			8	0			5s	1.8		
PC	835	13	902	21	66	3.8	91	10.2	84	3.9	90	2.6

Straiı	n: TA	41537												
Dose	No A	Act	No Ad	ct	No /	Act	10%	% RLI	10	% RLI	10%	HLI	10% H	ΗLΙ
	(Neg	g)	(Neg	)	(Neg	g)	(1	Veg)	(	Neg)		(Neg)		(Neg)
ug/Pt	.Mear	n sem	Mean	sem	Mea	sem	Mn	sem	Mn	sem	Mn	sem	Mean	sem
VC	6	0.7	6	0.3	5	0.7	6	1.2	6	0.9	6	1	9	2.6
3.3	8	1.2	4	0.6	6	1.5	5	0.3	7	2.1	5	1.2	9	1.7
10	11	1.9	5	1.2	8	1.9	7	2.5	8	1.5	6	1.5	8	2.2
33	11	2.3	6	0.9	5	0.6	7	1	4	0.7	6	1.2	7	1.5
100	13	2.3	5	1.5	7	2	5	0.7	8	1.8	6	1.2	9	0.9
220					6s	1.7			9	1.2			8	2.6
333	173	0	339	0			129	s 2			188	s 1		
PC	133	10.7	468	69	370	59	73	4.3	98	11.7	82	7.7	117	38.9

	Strain: TA98         Dose       No Act       No Act       10% RLI       10% RLI       10% HLI       10% HLI         (Neg)       (Neg)       (Neg)       (Neg)       (Neg)       (Neg)       (Neg)         ug/Pt.Mean sem       Mn       sem       Mean sem       Mean sem       Mean sem       Mean sem       Mean sem         VC       17       1.3       18       1.5       20       1.2       20       2.6       28       4.9       33       4.9         3.3       18       1.3       17       2.6       20       3.2       22       1.5       30       0.9       24       4.7         10       12       1.2       15       2.3       23       0.7       23       1.5       24       2       29       0.3         33       16       2       22       1.2       24       4.2       24       3.2       20       2       28       3.2         100       19       1.5       19       0.6       22       2.9       25       1.3       26       1.7       26       1.7         20       18s<1       27       2.1       29       2.6       333 <t< th=""></t<>
Test substance	Abbreviations: PC = positive control VC = vehicle control RLI = induced male Sprague Dawley rat liver S9 HLI = induced male Syrian hamster liver S9 s = Slight Toxicity; p = Precipitate; x = Slight Toxicity and Precipitate; T = Toxic; c = Contamination
	2-Ethylhexanol CASNO 104-76-7 (component and surrogate)
Conclusion	: Material was non-mutagenic in the presence or absence of standard liver
	metabolic activating systems
Reliability	: (1) valid without restriction
<b>Flag</b> 23.12.2004	<ul><li>NTP Guideline study with data available for review.</li><li>Critical study for SIDS endpoint (7)</li></ul>
Type System of testing Test concentration Cycotoxic concentr. Metabolic activation Result Method Year GLP Test substance	<ul> <li>Chromosomal aberration test</li> <li>Chinese hamster ovary cells (CHO-W-B1)</li> <li>See results</li> <li>See results</li> <li>with and without</li> <li>negative</li> <li>other: NTP Protocol</li> <li>no data</li> <li>other TS</li> </ul>
Method	An in vitro assay for chromosomal damage was conducted in cloned Chinese hamster ovary cells (CHO-W-B1) to identify chemicals capable of inducing chromosomal aberrations (CA). The procedure is described in detail by Galloway et al. (1985, 1987). This assay only detects structural chromosomal damage; it does not detect aneuploidy.
	Test chemicals were supplied to the testing laboratory as coded aliquots. The substance was tested in cultured CHO cells for induction of SCE and CA, both in the presence and absence of Aroclor 1254-induced male Sprague Dawley rat liver S9 enzymes and cofactor mix. Cultures were handled under gold lights to prevent photolysis of bromodeoxyuridine- substituted DNA. Each test consisted of concurrent solvent and positive controls and of at least three concentrations of test substance; the high dose was limited by toxicity or solubility, or in the absence of either of these

factors, the high dose was limited to 5 mg/mL . A single culture flask per concentration was used. Tests yielding equivocal or positive results generally were repeated.

Cells were harvested in their first mitotic division after the initiation of chemical exposure. Without S9, cells were incubated for 8-12 hours with the test chemical in McCoy's 5A medium supplemented with fetal calf serum, L-glutamine, and antibiotics, then Colcemid was added and incubation was continued for 2 hours. The incubation time and the dose levels selected were determined from the information on cell cycling and toxicity obtained from the prior SCE test; if cell cycle delay was anticipated, the incubation period was extended to permit accumulation of sufficient cells in first metaphase for statistical analysis. The cells were harvested by mitotic shake-off, fixed, and stained with Giemsa. For the CA test with S9, cells were treated with the test chemical and S9 for 2 hrs, after which the treatment medium was removed and the cells incubated for 10 hours in fresh medium, with Colcemid present for the final 2 hrs. Cells were harvested in the same way as for the treatment without S9.

Cells were selected for scoring on the basis of adequate morphology and completeness of karyotype (21 +/- 2 chromosomes). All slides were scored blind and those from a single test were read by the same person. One hundred or two hundred first-division metaphase cells were scored at each dose level. The classes of aberrations that were recorded included "simple" (breaks and terminal deletions), "complex" (rearrangements and translocations), and "other" (pulverized cells, despiralized chromosomes, and cells containing 10 or more aberrations).

Data are presented as the percentage of cells with aberrations. To arrive at a statistical call for a trial, analyses were conducted to assess the presence of a dose-response (trend test) and the significance of the individual dose points compared to the vehicle control (Galloway et al., 1987). For a single trial, a statistically significant (P<0.05) difference for one dose point and a significant trend (P<0.015) was considered weak evidence for a positive response; significant differences for two or more doses indicated the trial was positive. A strong trend (P < 0.003) with a single significant dose level was designated weak positive \*, to indicate a high level of induced aberrations. A strongly positive trend (P < 0.003), in the absence of a statistically-significant increase at any one dose point, led to an equivocal call. Ultimately, the trial calls were based on a consideration of the statistical analyses as well as the biological information available to the reviewers. Trials that gave a weak positive or positive result were repeated. The overall result for the CA assay was based on an evaluation of the responses in all trials within an activation condition.

Galloway SM, Armstrong MJ, Reuben C. et al. (1987) Chromosome aberrations and sister chromatid exchanges in Chinese hamster ovary cells: Evaluations of 108 chemicals. Environ. Mol. Mutagen. 10(Supplement 10): 1 - 175.

Galloway SM, Bloom AD, Resnick M et al. (1985) Development of a standard protocol for in vitro cytogenetic testing with Chinese hamster ovary cells: Comparison of results for 22 compounds in two laboratories. Environ. Mutagen. 7: 1-51.

2

	Activation Trial Trial Call No Activation 1 Negative Induced Rat Liver S9 2 Negative
	$ \begin{array}{cccccccccccccccccccccccccccccccccccc$
Test substance	$\begin{array}{cccccccccccccccccccccccccccccccccccc$
Test substance	: 2-Ethylhexanol CASNO 104-76-7 (component and surrogate)Purity 99.8% purity by gas chromatography
Conclusion Reliability	<ul> <li>Material did not induce chromosome aberrations in presence or absence of a metabolic activation system</li> <li>(1) valid without restriction</li> </ul>
<b>Flag</b> 23.12.2004	<ul><li>NTP Guideline study with data available for review.</li><li>Critical study for SIDS endpoint (7)</li></ul>

#### 5.6 GENETIC TOXICITY 'IN VIVO'

#### 5.7 CARCINOGENICITY

#### 5.8.1 TOXICITY TO FERTILITY

#### 5.8.2 DEVELOPMENTAL TOXICITY/TERATOGENICITY

Species Sex Strain Route of admin. Exposure period Frequency of treatm. Duration of test Doses Control group Method Year GLP Test substance	<ul> <li>mouse</li> <li>female</li> <li>CD-1</li> <li>oral feed</li> <li>gd 1 to 17</li> <li>cont</li> <li>90, 300 or 900 ppm</li> <li>yes, concurrent vehicle</li> <li>other TS</li> </ul>
Method	<ul> <li>Groups of 28 pregnant Swiss (CD-1) mice were treated with 2-ethylhexanol (2EH) in feed at 0, 90, 300 or 900 ppm in feed (corresponding to 0, 0.13, 0.46, 1.49 mmol/kg-day)in a microencapsulated form to prevent reaction with feed and loss of bioavailability. Dosed feed was provided as lib from gestational day 0 to gestational day 17, at which time dams were sacrificed and the products of conception were evaluated. At sacrifice, the number of ovarian corpora lutea and uterine implantation sites, including resorptions, and dead or live fetuses, were recorded. Live and dead fetuses were weighed. Live fetuses were sexed and examined for external, visceral and skeletal malformations and variations using the standard protocols employed by the NTP for developmental toxicity of 2-ethylhexanol comes from the di-2-ethylhexyl adipate fertility and developmental toxicity study in which a dose of 1080 mg/kg-day to Wistar rats was associated with minimal fetotoxicity and maternal toxicity. [ICI. 1988b. ICI Central Toxicology Laboratory. Di-(2-ethylhexyl)adipate (DEHA): Fertility study in rats. Report CTL/P/2229 (unpublished study). As cited in IRIS, US EPA.]</li> <li>There is also a dermal developmental toxicity in which groups of 25 pregnant female Fischer 344 rats were treated cutaneously with 2-ethylhexanol at dose levels of 0.0.3, 1.0. or 3.0 ml/kg/day for 6 hours per sethylhexanol at dose levels of 0.0.3, 1.0. or 3.0 ml/kg/day for 6 hours per sethylhexanol at dose levels of 0.0.3, 1.0. or 3.0 ml/kg/day for 6 hours per sethylhexanol at dose levels of 0.0.3, 1.0. or 3.0 ml/kg/day for 6 hours per sethylhexanol at dose levels of 0.0.3, 1.0. or 3.0 ml/kg/day for 6 hours per sethylhexanol at dose levels of 0.0.3, 1.0. or 3.0 ml/kg/day for 6 hours per sethylhexanol at dose levels of 0.0.3, 1.0. or 3.0 ml/kg/day for 6 hours per sethylhexanol at dose levels of 0.0.3, 1.0. or 3.0 ml/kg/day for 6 hours per sethylhexanol at dose levels of 0.0.3, 1.0. or 3.0 ml/kg/day for 6 hours per sethylhexanol at dose levels of 0.</li></ul>
Result	ethylhexanol at dose levels of 0, 0.3, 1.0, or 3.0 ml/kg/day for 6 hours per day on gestation days 6 through 15. No treatment-related maternal deaths or early pregnancy loss were seen in the treatment groups, but maternal weight gain was significantly reduced during gestation day 6 through 9 in the high-dose animals. Exfoliation and crusting were seen at treatment sites at all dose levels and erythema at dose levels 1.0 and 3.0 ml/kg-day. Low-dose groups, showed an increase in postimplantation loss, decreased litter size, and reduced fetal body weights but this was not observed in the high-dose group. There were no significant increases in incidence of malformations in the 2-ethylhexanol group relative to the sham treatment group. It is concluded that 2-ethylhexanol has no developmental toxicity activity by the dermal route in rats. [Developmental toxicity evaluation of 2- ethylhexanol administered cutaneously to Fischer 344 rats (final report) with attachments and cover letters dated 032189 and 050389, Bushy Run Research Center, EPA/OTS; Doc #86-890000216} : In the groups treated with 2-ethylhexanol no dams died, delivered early or were removed from study. The pregnancy rate was high (93-96%) and

	similar in all groups. In the control group, one litter was fully resorbed. All other pregnant animals had live litters at the gd-17 necropsy. The numbers of live litters evaluated were 27 at 90 and 300 ppm and 26 at 0 and 900 ppm levels. No maternal toxicity observed in this study as a result of 2-ethylhexanol administration. Maternal body weights, absolute weight gains, corrected weight gains, gravid uterine weight absolute liver weight and relative liver weight were similar in all groups. Food consumption was significantly increased on gestational-day 3 in the 900 ppm group but unaffected for all other time points evaluated. The calculated consumption of 2-EH, based on gestational food consumption was 0 (0 mmol/kg), 17 (0.13 mmol/kg), 59 (0.46 mmol/kg) and 191 mg/kg/day (1.49 mmol/kg), for the 0, 90, 300 and 900 ppm groups, respectively.	
	Exposure to dietary 2-ethylhexanol was not associated with effects on any gestational parameters. The number of corpora lutea, uterine implantation sites (live, dead, resorbed), pre- and postimplantation loss, sex ratio (%, males) and live fetal body weight per litter (all fetuses or separately by sex) were similar across all groups. No treatment-related changes in the incidence of individual, external, visceral, skeletal or total malformations or variations were observed.	
Test substance	In conclusion, there were no maternal or developmental toxic effects of 2- ethylhexanol dietary exposure throughout gestation at any concentration tested with doses ranging as high as 191 mg/kg/day (1.49 mmol/kg).	
Reliability	2-Ethylhexanol CASNO 104-76-7 (component of EP-204) (1) valid without restriction	
Rendsinty	NTP Guideline study with data available for review.	
<b>Flag</b> 23.12.2004	Critical study for SIDS endpoint (9) (17)	
Species Sex Strain Route of admin. Exposure period Frequency of treatm. Duration of test Doses Control group NOAEL maternal tox. NOAEL teratogen. Method Year GLP Test substance	rat female Crj: CD(SD) dermal gd 6 to 16, 6 hr per day daily 1.0, 2.0 or 4.0 mL/kg-day yes < 1 ml/kg bw = 1 ml/kg bw	
Method	Groups of 25 timed-pregnant female CD rats received cutaneous applications of undiluted EHD at dosages of 1.0, 2.0 and 4.0 mL/kg/day for 6 hr/day under occlusion on gestational days 6-15 inclusive. A similar-sized control group received 4.0 mL/kg/day of deionized water with the same exposure regimen.	
Result	Maternal toxicity was present at 4.0 mL/kg-day (reduced body weight gains and mild skin irritation that were not statistically significant, and increased	

5. Toxicity	ld 68609-68-7 Date 24.12.2004
Test substance	liver weight that was statistically significant), and also minimally at 1.0 and 2.0 mL/kg-day (mild skin irritation and slightly increased but statistically significant relative liver weight to body weight ratio). At 4.0 mL/kg-day there was one visceral malformation (unilateral hydroureter), increased incidences of three visceral variants (atelectasis, dilated lateral cerebral ventricle, and bilateral dilated ureter), and 13 skeletal variants affecting several skeletal districts. At 2.0 mL/kg-day no malformations were observed, but the incidence of two visceral variants, dilated lateral cerebral ventricle and bilateral dilated ureter, and one skeletal variant, reduced caudal segments, was increased.
rest substance	2-Ethyl-1,3-hexanediol (CAS No. 94-96-2) (component)
Conclusion Reliability	<ul> <li>Under the conditions of this study, the test material was considered to be a weak developmental toxicant at 4.0 and 2.0 mL/kg/day, and 1 mL/kg/day was a "no-observed effect level" for developmental toxicity. As developmental toxicity was oserved only in the presence of maternal toxicity (liver weight increase), the test material is not considered a specific developmental toxin.</li> <li>(1) valid without restriction</li> </ul>
23.12.2004	Published study, protocol similar to OECD guidelines. (16)

(1)	BASF, MSDS for Oxoel 800, Ver 2 Druckdatum 27.09.2002
(2)	Estimated by Toxicology and Regulatory Affiars (December 2003) using AOP Program (ver 1.90) as found in EPIWIN 3.05 Syracuse Research Cororation and EPA (April 2000).
(3)	Estimated usng HYDROWIN 1,67 as found in EPIWIN 3.04 Syracuse Research Cororation and EPA. (April 2000).
(4)	Astill BD, Deckardt K, Gembardt C, Gingell R, Guest D, Hodgson JR, Mellert W, Murphy SR, Tyler TR. Prechronic toxicity studies on 2-ethylhexanol in F334 rats and B6C3F1 mice. Fundam Appl Toxicol. 1996 29:31-9.
(5)	BASF AG, Labor Okologie und Umweltanalytic: unpublished report, Prufung der biologischen Abbaubarkeit von Oxooel 800 in CO2 Entwicklungtest. Project Number 96/0418/22/1 7 Feb 1997.
(6)	BASF Technical Data Sheet for EP-204 2-Ethylhexanol Heavies. Product Number 526158, Published December 2003
(7)	Data found on NTP public database at http://ntp-apps.niehs.nih.gov/ntp_tox/index.cfm
(8)	Determination of the acute effect of Oxo Oil 800 on the swimming ability of the water flea Daphnia magna STRAUS. Final Report Project Number 96/0418/50/2 BASF AG 10.07.1998.
(9)	Developmental Toxicity of 2 Ethylhexanol (CAS NO. 104-76-7) in CD-1 Swiss Mice NTP Study: TER90029. Abstract available on the NTP web site and the entire report is available from NTIS.
(10)	EQC Level 3 Model as found in EPIWIN v 3.05, Syracuse Research Corporation, Syracuse NY (April 2000).
(11)	Estimated by Toxicology and Regulatory Affairs, Freeburg IL 2004
(12)	Estimated using HYDROWIN 1,67 as found in EPIWIN 3.05 Syracuse Research Cororation and EPA. (April 2000).
(13)	J.C. Harris in Lyman W, Reehl, W and Rosenblat, D. Handbook of Chemical Property Estimation Methods. American Chemical Society, Washingotn D.C. 1990, page 7-6
(14)	Laboratory Report, BASF Toxikologie, Study of the Acute Oral Toxicity to Rats. Substance 84/44, Oxool 800. 30 August 1984.
(15)	MPBPWIN (v1.40) Program as found in EPIWIN v 3.05, Syracuse Research Corporation, Syracuse NY (April 2000).
(16)	Neeper-Bradley TL, Fisher LC, Butler BL, Ballantyne B Evaluation of the developmental toxicity potential of 2-ethyl-1, 3-hexanediol in the rat by cutaneous application. J Toxicol Cutaneous Ocul Toxicol 1994;13(3):203-14

### 9. References

- Price CJ; Tyl RW; Marr MC; Myers CB; Morrissey RE; Heindel JJ; Schwetz BA
   Developmental toxicity evaluation of DEHP metabolites in Swiss mice. Teratology 1991
   May;43(5):457
- (18) Sage, M; and Sage, G. Vapor Pressure. in Handbook of Property Estimation Methods for Chemicals, RS Boethling and D Mackay eds. 2000, Lewis Publishers.
- (19) Study of Oxoel 800 in an acute inhalation risk test (rats). BASF 84/44 30 May 1984.
- (20) WSKOW program (v1.40) as found in EPIWIN v 3.05, Syracuse Research Corporation, Syracuse NY (April 2000).