WAPDA-USAID

POWER DISTRIBUTION PROGRAM (CONTRACT NO. 391-0473-C-00-2589-00)

QUARTERLY REPORT FOR THE **QUARTER ENDING JUNE 1993 REPORT 93-02**

EBASCO **AUGUST 25, 1993** LAHORE, PAKISTAN

EBASCO OVERSEAS CORPORATION

WAPDA-USAID Power Distribution Program

50-Zafar Ali Road, Gulberg-V, Lahore, Pakistan, Fax. 92-42-5710973 - Tel. 92-42-5713080

EBASCO/AID-93-08-06L

August 25, 1993

Mr. John Kerr Program Manager Power Distribution Program USAID 18 Sixth Avenue, Ramna-5 Islamabad

Subject: Power Distribution Program 391-0473

Contract # 391-0473-C-00-2589

Quarterly Progress Report for period

ending June 30, 1993

Dear Mr. Kerr:

EBASCO is pleased to forward herewith its Quarterly Progress Report for the April through June 1993 period. The report provides the Project activities progress and accomplishments during the reporting period. It also discusses problems affecting Project performance for which WAPDA must take the necessary corrective action to ensure that all Project activities are completed within the remaining Project completion period.

Sincerely,

Louis A. Rodriguez

General Manager

cc: To Distribution

44325 April

REPORT DISTRIBUTION LIST

MINISTRY OF WATER & POWER

Mr. Daud Beg, Additional Secretary, Islamabad

MINISTRY OF FINANCE - ECONOMIC AFFAIRS DIVISION

Mr. Safdar Ally Agha, Joint Secretary, Islamabad

WAPDA

Mr. Mumtaz Hamid, Chairman

Mr. Javid Akhtar, Member Power

Mr. Habibullah Tarar, Member Finance

Mr. Shamsul Mulk, Member Water

Mr. S.M.A. Bokhari, Managing Director (D)

Mr. M. Rafique Chaudhry, General Manager - Finance (Power)

Mr. M.H. Qazilbash, General Manager - Administration (D)

Mr. Naseer A. Qureshi, General Manager - Customer Services (D)

Mr. Sajid Masood Qureshi, General Manager, Planning, Engg & Std (D)

Mr. Ghulam Farid, General Manager - Operations (D)

Mr. Meraj Ahmed, General Manager - Purchasing & Stores (D)

Mr. Khurshid Ghias Ahmad, General Manager - Training (D)

Mr. A.R. Tanvir, General Manager - Management Services (D)

Mr. Mansoor Ali Sheikh, Chief Auditor

USAID

Mr. John S. Blackton, Mission Director

Mr. Randall C. Cummings - Chief, O/PEN

Mr. Michael Hauben - Chief, O/PRO

Mr. Michael Hauben - Chief (A), O/PDM

Mr. Jack L. Swift - Chief, Power Division, O/PEN

Mr. John Kerr - Program Manager, PDP/PEN

Mr. Farrukh Mahmood - Project Manager, PDP/PEN

Mr. A.H. Naseem, Project Engineer, Lahore

Mr. Carlton M. Bennett, Chief, Contracts/Commodities

Mr. Girdard J. LaBombard, Commodities Management Officer

AID/WASHINGTON

Mr. Thomas J. Nicastro, Chief, ASIA/DR/TR

Ms. Nancy Hardy, Pakistan Desk Officer

Mr. James Sullivan, Director S&T/EN

EBASCO - New York

Mr. Cono A. Petrizzo

Mr. Timothy R. Vardaro

TABLE OF CONTENTS

			PAGE #
	,	I. INTRODUCTION	1
A.	PURPOSE	AND SCOPE	1
в.	SUMMARY	***************************************	1,
	1. Ac 2. Ac	tivity 10 - Administrationtivity 20 - Mapping/Energy Loss Reduction	1 3
	a. b. c. d. e. f. g.	General Specific Issues BVI - Package I ICC - Package III Mapping Contractors Progress to Date Energy Loss Reduction On-the-Job Training Activities ELR Program Financial Status ELR Fixed Amount Reimbursement Funds Utilization	3 3 3 3 7 8 8
	3. Act	tivity 30 - Engineering Planning and Development	11
	4. Act	civity 40 - Finance	12
		II. ACTIVITY 10 - CONTRACT ADMINISTRATION	13
	·II	. ACTIVITY 20 - MAPPING/ENERGY LOSS REDUCTION	20
Α.	SUB-ACTIV	71TY 20.01 SURVEYING/MAPPING OF FEEDERS	20
В.	SUB-ACTIV	VITY 20.02 ENERGY LOSS REDUCTION	25
	20.02.01		25 25
	a. b.	Work Order Review Approvals	25
	c.	and Certification	25
• .		Procedures/OJT	26
	d. e.	Safety Post Construction Monitoring	27 28

TABLE OF CONTENTS

•			PAGE #
	IV. ACTI	VITY 30 - ENGINEERING PLANNING & DEVELOPMENT	29
Task	30.00.01 30.00.02 30.00.03	Load Forecasting	29 30 31
Task Task	30.00.04 30.00.05	PDW Metering	31 31
	30.00.06	Expansion Planning	31
V. A	CTIVITY 40	- INSTITUTIONAL IMPROVEMENT & REORGANIZATION	33
SUB-	ACTIVITY 40	0.01 ADMINISTRATION	33
	40.01.01	Computerization of Employee Records	33 33
SUB-	ACTIVITY 40	0.02 FINANCE	34
Task	40.02.01 40.02.02 40.02.03	Fixed Assets - Physical Verification	34 34
Task	40.02.04	Improvement Program	35 35
sub-	ACTIVITY 40	0.03 FURCHASING AND INVENTORY CONTROL	35
	40.03.01 40.03.02	Computerized Stores Inventory System (CSIS) Material Control Procedures	35 35
SUB-	ACTIVITY 40	0.04 CUSTOMER SERVICES	35
Task	40.04.01 40.04.02 40.04.03	Commercial Procedures	35 35 35
		ATTACHMENTS	i .
1.	WAPDA IMPL	EMENTATION PERSONNEL AND EBASCO COUNTERPARTS	
2.	PROJECT ST	ATUS REPORTS	
3.	PROJECT AC	TIVITY MILESTONES	
4.	ACTIVITY T	IME PHASED WORK PLAN - PROJECTIONS/ACCOMPLISHMENTS	
5.	LIST OF AB	BREVIATIONS / ACRONYMS	
6.	EBASCO MON	THLY ELR REPORT FOR JUNE 1993	

WAPDA/USAID POWER DISTRIBUTION PROGRAM QUARTERLY PROGRESS REPORT FOR THE QUARTER ENDING JUNE 1993

I. INTRODUCTION

A. PURPOSE AND SCOPE

This report presents the progress of the miscellaneous activities stated in Contract Number 391-473-C-2589-00 between USAID and EBASCO Overseas Corporation and as modified in the Minutes of Negotiation dated April 22, 1992. The Contract effective date is May 1, 1992. The objective of the Project is to provide technical assistance services to the Power Distribution Program. The report, entitled "Quarterly Progress Report for the Quarter Ending June 1993 Report 93-05", is the fifth progress report to USAID under the current contract covering the period of April 1, 1993, through June 30, 1993.

The report includes the Project Activities status to date, problems affecting each task, if any, and possible recommendations to resolve these problems. There are two major tasks under this Project assignment, namely, Energy Loss Reduction and Mapping. Energy Loss Reduction includes the rehabilitation of high power loss feeders to bring these losses to acceptable levels. Mapping includes the distribution system feeder survey, field inventory, development of maps and data bases. The EBASCO Team concentrates a great deal of its level of efforts in meeting the scope of these two Project objectives.

B. SUMMARY

1. Activity 10 - Administration

The Project progress is satisfactory and in accordance with the schedule of activities. The following summarizes the major Administration activities:


- accordance with the Contract schedule of 1. In activities, Mr. Cono A. Petrizzo, Corporate Vice President and Timothy R. Vardaro, Home Office Project Manager from EBASCO New York visited Pakistan from June 24 through June 28, 1993. The purpose of their visit was to review the Project status and achievements to date, problems and their resolution and to provide guidance on the development of a demobilization plan. During their stay in Pakistan the EBASCO officials held meetings with the Project Site Management, WAPDA and USAID Mission Director and other USAID Senior officials to discuss various Project activities. Photograph No. 1 shows the EBASCO team with WAPDA officials at the EBASCO Award Ceremony.
- 2. Three WAPDA Engineers working with EBASCO as Advisors on Distribution System Planning, Computer Applications/Business Systems and ELR Work Orders review respectively were transferred back to WAPDA after completion of their deputation with EBASCO at the end of May 1993. These Engineers joined WAPDA starting June 01, 1993. During their stay on the Project these Engineers gained experience in their respective fields for the benefit of WAPDA distribution system.
- 3. One of the pioneer Pakistani Advisors on the Project, Mr. Jameel ur Rehman who joined the Project from its inception in early 1984 and was currently working as Chief Advisor Finance/Administration and Institutional Improvements, resigned and was released from the Project on June 30, 1993. Mr. Jameel provided excellent advice and services to WAPDA in the finance and accounting fields during his long stay with EBASCO. Photograph No. 2 shows the EBASCO General Manager and other team members wishing Mr. Jameel farewell.
- The Performance Incentive Award Committee of EBASCO reviewed the performance evaluations of Project vehicle The Committee determined that drivers with an outstanding and continuous accident free record along with other desirable qualities would be given Performance As a result with the approval of Incentive Awards. USAID, awards and letters of appreciation were given to three drivers namely, Messrs. Habib-ur-Rehman, Mohammad Siddig and George Bhatti in an Award Ceremony held at 50 Zafar Ali Road, Lahore in the presence of USAID and EBASCO Senior Management officials. Photograph No. 3 (b) and (c) shows the EBASCO General Manager presenting the awards to Mohammad Siddig, Abdul Wasay Khan on behalf of George Bhatti and the Project Manager USAID/Islamabad Mr. Farrukh Mahmood on behalf of Habibur-Rehman respectively.



PHOTOGRAPH 1



PHOTOGRAPH 2



PHOTOGRAPH 3 (a)



PHOTOGRAPH 3 (b)



PHOTOGRAPH 3 (c)

2. Activity 20 - Mapping/Energy Loss Reduction

a. General

Submission of Distribution Record Maps (DRMs) registered a noticeable increase in the current quarter. There was some improvements in survey and inventory activities but the Contractors overall production rate will have to be increased to acceptable levels.

b. Specific Issues

BVI-Package I.

U.S. based Surveying/Mapping Contractor BVI has been released from the Project. A Release Agreement was signed between WAPDA and BVI with the approval of USAID. EBASCO played a very active role in bringing all parties together until a mutually acceptable conclusion was reached. WAPDA has released BVI and their subcontractor Techno-Consult from all responsibilities by canceling and returning their bank guarantees and bonds. As part of the agreement both BVI and Techno-Consult are committed to hand over all equipment and vehicles procured for the Project to WAPDA.

WAPDA is negotiating with TECHRED and GEONEX the extension of their Contracts to include the Package I work in Multan and Faisalabad Area Electricity Boards left by BVI.

ICC Package III.

A new payment schedule for ICC is being reviewed by USAID which will be retroactively effective as of January 1, 1993 and will continue till the end of the Project. ICC has requested WAPDA for extension of Project duration by twelve months.

c. Mapping Contractors Progress to Date

The Mapping Contractors progress to date is as shown in Table 1.

SUMMARY OF WORK COMPLETED BY MAPPING CONTRACTORS BASED ON SUBMITTAL OF PRELIMINARY DRAWINGS

JUNE 30, 1993

TABLE 1

		WORK COMPLETED				
Contractor	Assigned	H.T.	L.T.	Composite	Total	Percent of
	km	km	km	km	km	Assigned km
GEONEX	27,498	2186.70	3116.92		5982.93	21.76
ICC	42,320	1432.44	1738.16		3360.69	7.94
TECHRED	46,063	3224.41	1341.92		4719.45	10.24
TOTALS	115,881	6843.55	6197.00	1022.52	14063.07	12.13

WORK COMPLETED BY MAPPING CONTRACTORS BASED ON SUBMITTAL OF PRELIMINARY DRAWINGS
JUNE 30, 1993

TABLE 2

	ICC						
1	ISL	Taxila	55.00	48.00	8.00	111.00	
2	ISL	I-8	110.00	144.00	23.00	277.00	
3	PWR	Gadoon	19.00	1.00	11.00	31.00	
4	PWR	Nizampur	135.00	88.00	8.00	231.00	
5	ISL	I-10	137.84	237.70	32.75	408.29	
6	ISL	Rasul	54.40	52.24	3.29	109.93	
7	ISL	Bhimber	90.59	164.90	8.10	263.59	
8	ISL	Gujrat-II	130.53	322.60	31.39	484.52	
9	PWR	Pabbi	323.11	263.05	18.94	605.10	
10	PWR	Fort PWR	5.75	6.24	4.35	16.34	
11	ISL	KTM	184.96	243.93	26.65	455.54	
12	PWR	Noshera Ind	186.26	166.50	14.62	367.38	
TOT	TOTALS:		1432.44	1738.16	190.09	3360.69	

TABLE 2 (Cont.)

WORK COMPLETED BY MAPPING CONTRACTORS BASED ON SUBMITTAL OF PRELIMINARY DRAWINGS JUNE 30, 1993

			GEON	IEX		
SR NR	AEB	GRID STATION	H.T. km	L.T.	COMPOSITE km	TOTAL km
1	LHR	Kot Lakhpat	369.05	306.49	38.97	714.51
2	GUJ	Kamoke	298.27	194.10	21.22	513.59
3	LHR	PWR	36.33	118.54	29.31	184.18
4	GUJ	Q. D. Singh	322.70	251.66	22.10	596.46
5	GUJ	Daska	33.19	48.36	2.38	83.93
6	LHR	Chah Miran	16.21	98.61	8.98	123.80
7	LHR	Sunny View	16.85	56.70	11.44	84.99
8	LHR	United Steel	1.72	_	_	1.72
9	GUJ	Nandipur	67.99	82.64	6.00	156.63
10	GUJ	Shaheenabad	51.32	100.09	18.75	170.16
11	LHR	EMCO	24.38	8.76	0.42	33.56
12	GUJ	Theri Sansi	159.71	317.40	33.29	510.40
13	LHR	Defence	56.91	220.62	63.94	341.47
14	GUJ	Guj/Pasur	186.91	282.95	80.64	550.50
15	LHR	A.I. Town	49.94	80.20	49.15	179.29
16	LHR	Nawan Kot	46.33	202.61	49.48	298.42
17	LHR	Garden Town	41.02	65.96	118.40	225.38
18	LHR	Rewaz Garden	34.62	139.79	31.78	206.19
19	LHR	Rustam	132.44	231.32	15.61	379.37
20	LHR	K.Lakhpat Old	33.28	86.70	45.17	165.15
21	GUJ	Marala	203.26	211.49	14.15	428.90
22	GUJ	Sialkot (Old)	4.27	11.93	18.13	34.33
TOT	ALS:		2186.70	3116.92	679.31	5982.93

TABLE 2 (Cont.)

WORK COMPLETED BY MAPPING CONTRACTORS BASED ON SUBMITTAL OF PRELIMINARY DRAWINGS JUNE 30, 1993

		·	TECI	IRED		
1	QTA	Yaru	231.00	112.80	10.20	354.00
2	QTA	Kalat	138.55	47.89	9.26	195.70
3	QTA	Noushki	135.35	111.69	11.85	258.89
4	ATQ	Kanak	240.74	57.28	2.73	300.75
5	ATQ	Mastung	367.70	112.10	12.98	492.78
6	QTA	Bhag	194.91	85.46	19.92	300.29
7	QTA	Sibi	365.85	195.22	19.74	580.81
8	HYD	Jhimpir	49.33	11.15	0.84	61.32
9	HYD	Jhirak	79.12	24.39	1.51	105.02
10	HYD	Kalo Kohar	125.75	17.04	1.35	144.14
11	HYD	Gharo	21.22	4.64	1.15	27.01
12	HYD	M.P. Sakro	72.00	30.17	2.82	104.99
13	ATQ	Panjpai	155.53	23.28	0.43	179.24
14	HYD	Pir Patho	92.23	41.37	6.39	139.99
15	QTA	Kird Ghab	271.75	40.77	1.42	313.94
16	QTA	D.M. Jamali	683.38	426.67	50.53	1160.58
TOT	ALS:		3224.41	1341.92	153.12	4719.45

TABLE 3

SUMMARY BASED ON ACTUAL FIELD SURVEY AND INVENTORY WORK COMPLETED BY THE MAPPING CONTRACTORS JUNE 30, 1993

		WORK COMPLETED				
Contractor	Assigned km	Inventory km	Percent of Assigned km	Survey km	Percent of Assigned kn	
GEONEX	27,498	18,560	67.49	15,320	55.71	
ICC	42,320	18,012	42.56	12,310	29.08	
TECHRED	46,063	6,967	15.12	6,967	15.12	
TOTALS	115,881	43,539	37,57	34,597	29.85	

Note: Due to the release of BVI, the U.S. based Mapping Contractor, from the Project, the 68,711 kilometers of lines contracted to BVI for mapping are being reassigned to TECHRED and GEONEX. Contracts are in the process of finalization.

d. Energy Loss Reduction

Review/approval and inspection/certification of ELR Work Orders both for USAID and ADB funded programs during the reporting period and the cumulative total to date is as shown in the following Tables 4 and 5 respectively. Table 6 shows the USAID procured fixed and switched capacitors utilization under the ELR Program.

TABLE 4

	During the	Quarter	Cumulative Total		
Work Orders	Reviewed	Approved	Reviewed	Approved	
USAID ADB	0 616	0 356	28 3052	18 2272	

TABLE 5

	During the	e Quarter	Cumulative Total	
Work Orders	Inspected	Certified	Inspected	Certified
USAID ADB	4 240	4 226	78 806	78 750

TABLE 6
Capacitor Installation Status

Туре	Provided	Utilized	Balance
Fixed	600	600	0
Switched	150	150	- U
Total	750	750	o

e. On-The-Job Training Activities.

On-the-job training to the Planning Staff from all AEBs in the development of Planning proposals using the Computer Aided Distribution Planning Analysis Program (CADPAW) was concluded. More than 146 Planning Engineers from various AEBs have been trained.

f. ELR Program Financial Status

Based on the PILs available within EBASCO, the USAID ELR Program financial status to the end of June 30, 1993, has been summarized in Table 5. EBASCO is pleased to report that in terms of PILs issued, the USAID US\$ 17.7 million have been fully utilized under the WAPDA/USAID Power Distribution Program, Energy Loss Reduction activity, as summarized in Table 7.

TABLE 7

SUMMARY	
	Dollars x 1000
Available ELR Resources FAR Funds Allocated by USAID Material Purchased by USAID	9,490 8,196
Total Allocated ELR Resources	17,686
Total Work Orders Certified (USAID+ADB)	
Material Offset Amount Reimbursable to WAPDA	8,196 7,236
Total WOs Certified	15,432
Work Orders Pending Completion	
Based on PILs (USAID+ADB) Material to be Offset	0 -
Value of WOs Pending	2,496
Total WOs Pending Completion	2,496(1)
Remaining Available Resources to WAPDA	
Material Available in the Stores	0
FAR Funds to be Utilized	. 0
Total Available Resources to WAPDA	0

⁽¹⁾ Due to the variation in the Rupee exchange rate, the dollar sum of PILs issued may be greater than the FAR allocated funds but the actual reimbursements to WAPDA will not exceed the FAR allocated funds.

g. ELR Fixed Amount Reimbursable (FAR) Funds Utilization

Table 7 has shown that the total available USAID resources to WAPDA's ELR Program were US \$ 17.7 million. The Graph of Figure I-1 illustrates the final utilization of these funds by each Area Electricity Board. The Figure I-1 shows that the Lahore and Peshawar AEBs were the AEBs that benefitted the most from the USAID ELR Program. Lahore utilized about US \$ 3.5 million and Peshawar about US \$ 3.2 million of the US \$ 17.7 million. The lowest allocation of the USAID funding was utilized by Quetta AEB, about US \$ 1.2 Million. It is noted that the utilization of resources was a function of the availability within each AEB of a large number of feeders with high energy losses. As an example, the Lahore AEB power distribution system had the largest number of high energy loss feeders and consequently the highest number of Work Orders were approved and implemented by WAPDA in that AEB.

UTILIZATION OF USAID ELR PROGRAM FUNDS BY EACH AREA ELECTRICITY BOARD

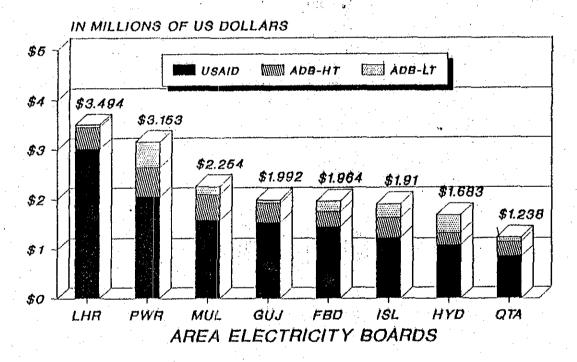


Figure I-1

The Figure I-1 also shows that USAID reimbursements have been and/or will be made to WAPDA based on the Asian Development Bank (ADB) ELR Program. The total USAID contribution to this ELR Program will be about US \$ 4.9 million. This amount has been used to reimburse HT and LT feeder rehabilitation Work Orders as shown on the Graph of Figure I-1.

The Graph of Figure I-2 illustrates the total cost allocations of the ELR funds to each AEB. It shows the amounts based on the USAID ELR Program and the ADB Program.

Based on the PILs issued and including WAPDA's and the Asian Development Bank contributions, the total ELR Program cost to date is estimated at US \$ 41.66 million. Figure I-3 illustrates the distribution of these resources on per AEB basis. The Figure I-3 also shows the percent utilization by each AEB of the overall invested funds. The highest percent benefit went to the Peshawar and Lahore AEBs with 18 and 16 percent respectively. The lowest benefit went to the Quetta AEB, 7 percent.

TOTAL COST OF USAID AND ADB ELR PROGRAMS AND UTILIZATION BY EACH AEB

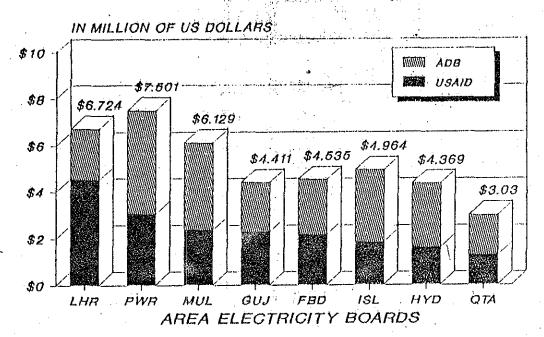


Figure I-2

USAID AND ADB ELR PROGRAM FUNDS UTILIZATION BY EACH AEB




Figure I-3

3. Activity 30 Engineering Planning and Development

The two WAPDA Planning Engineers groups have completed data collection for Kot Lakhpat and Gujrat areas. The load forecasting exercises for the two areas are expected to be completed in the July - September 1993 quarter.

Outage Reporting System has been revised and reprogrammed. This activity will be completed in the July - September 1993 quarter.

Ten more WAPDA Planning Engineers from Islamabad AEB were trained in using PC Based Feeder Analysis Program, CADPAW.

4. Activity 40 Finance

Fixed Assets Accounting Manual

The Fixed Assets Accounting Manual was finalized and submitted to the approval of WAPDA.

Computerization of Accounts

On-the-Job Training with actual data for the computerization of accounts continued to the Accounts staff of the Lahore AEB Divisions.

II. ACTIVITY 10 - CONTRACT ADMINISTRATION

The overall Project administration is being provided effectively. A remarkable improvement in overall Project efficiency is being experienced. The necessary liaison with USAID, WAPDA and Mapping Contractors continues effectively. Project continues on schedule and within the budget. Summaries of the Level of Effort and financial status shown on Tables 1 and 2 are to the end of June 1993. The Graphs Figures II-1, II-2, II-3 and II-4 show additional details of the overall Project status to the end of June 1993.

Table 1 presents the Level of Effort status to the end of June 30, 1993, and shows the total person months budget, cumulative actual person months expended and percent utilization to the end of the reporting period.

TABLE 1

LEVEL OF EFFORT STATUS TO THE END OF JUNE 30, 1993

	PERSON MONTHS EXPENDED			
CATEGORY	BUDGET (REV)	PMs	PERCENT	
Long Term Expatriate Short Term Expatriate Home Office Support	37.0 3.0 12.0	24.5 0.0 4.7	66.2% 0.0% 39.2%	
TOTAL EXPATRIATE	52.0	29.2	56.2%	
Long Term Pakistani Professionals Short Term Pakistani Professionals Pakistani Professional Support Staff	360.4 6.0 132.2	229.4 6.0 79.2	63.6% 100.0% 59.9%	
TOTAL PAKISTANI STAFF	498.6	314.6	63.1%	
TOTAL LEVEL OF EFFORT	550.6	343.8	62.4%	

Table 2 provides the total Contract Budget and Actual Project costs cumulative to the end of June 30, 1993.

TABLE 2
BUDGET AND ACTUAL COST SUMMARY
TO JUNE 30, 1993

	បន		
CATEGORY	BUDGET	ACTUAL	%
Salaries and wages	347,051	179,561	51.7
Overhead	272,832	110,056	40.3
Allowances	110,986	54,841	49.4
Subcontractor and Site Costs: ITECO ABACUS EMMAY Site Office	68,181 575,210 445,162 192,628	0 308,453 246,506 47,385 (*)	0.0 53.6 55.4 24.6
Subtotal Subcontracting/Site Costs	1,281,181	602,344	47.0
Other direct costs Travel/per diem	38,207 107,834	7,096 19,167	18.6
Sub total	2,158,091	973,065	45.1
Fixed fee @ 8.5%	183,438	82,710	45.1
TOTAL COST PLUS FIXED FEE	2,341,529	1,055,775	45.1

^(*) Site office actual included to the end of the previous month only.

The curves of Figure II-1 illustrate on a monthly basis the person months budgeted for the home office and site (expatriate personnel) and the foreign service nationals (FSNs) over the two year contract period. The curves of Figure II-1 also show the actual person months expended to the end of the reporting period, June 30, 1993.

The curves of Figure II-2 illustrate on a monthly basis the funds budgeted for the home office and site (expatriate personnel), the FSNs and includes the home office and site projected expenditures over the two year contract period. The curves of Figure II-2 also show the actual expenditures in US dollars to the end of the reporting period, June 30, 1993.

The curves of Figure II-3 illustrate on a cumulative basis the person months budgeted for the home office and site (expatriate personnel) and the FSNs over the two year contract period. The curves of Figure II-3 also show the actual accumulated person months expended to the end of the reporting period, June 30, 1993.

The curves of Figure II-4 illustrate on a cumulative basis the funds budgeted for the home office and site (expatriate personnel), the foreign service nationals (FSNs) and includes the home office and site projected expenditures over the two year contract period. The curves of Figure II-4 also show the actual expenditures in US dollars to the end of the reporting period, June 30, 1993.

EXPATS AND FSN PERSON MONTHS

CONTRACT BUDGET AND ACTUAL TO DATE

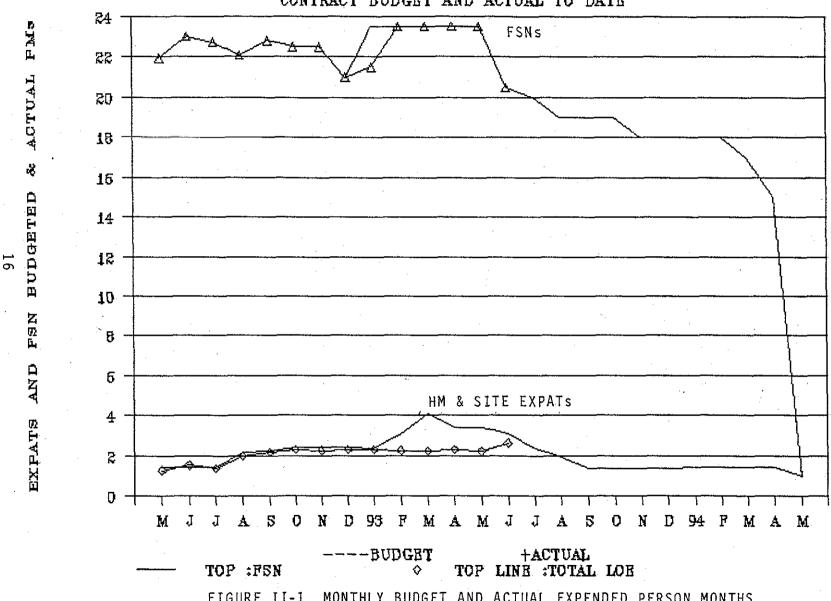


FIGURE II-1 MONTHLY BUDGET AND ACTUAL EXPENDED PERSON MONTHS

CONTRACT COST (THOUSAND DOLLARS)

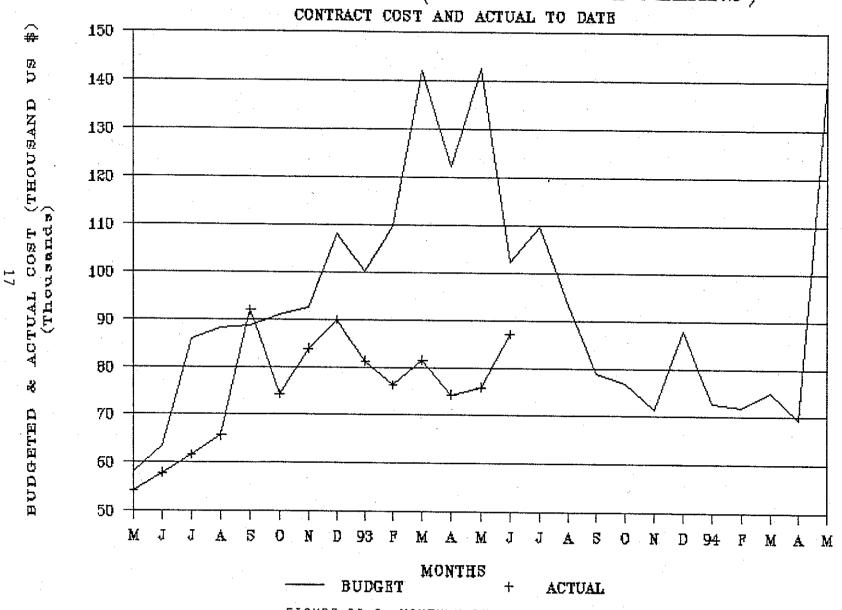


FIGURE II-2 MONTHLY BUDGET AND ACTUAL COSTS

CUMULATIVE EXPATS AND FSN PERSON MONTHS

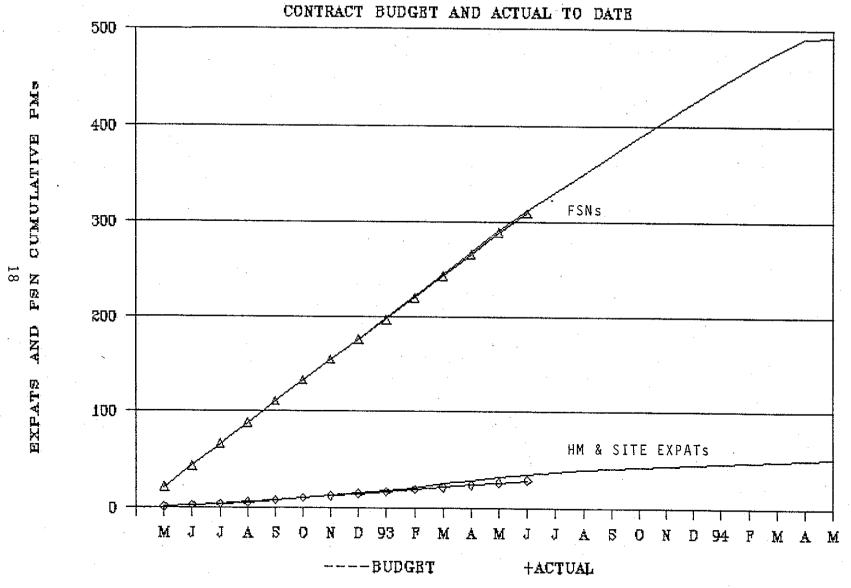


FIGURE II-3 CUMULATIVE BUDGET AND ACTUAL EXPENDED PERSON MONTHS

CUMULATIVE CONTRACT COST (MILLION \$)

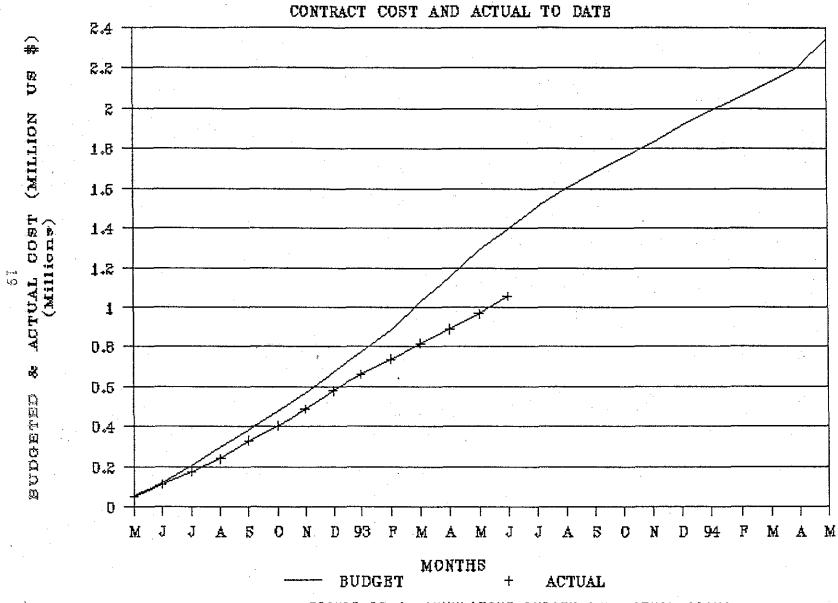


FIGURE II-4 CUMULATIVE BUDGET AND ACTUAL COSTS

III. ACTIVITY 20 - MAPPING/ENERGY LOSS REDUCTION

A. SUB-ACTIVITY 20.01 SURVEYING/MAPPING OF FEEDERS

1. Progress

a. EBASCO continued providing assistance to WAPDA in Contract management of the Mapping Contracts progress monitoring. Assisted WAPDA in preparing amendments, modifications and clarifications of Mapping Contract scope and schedules for the Contractors as needed. Assistance was also provided to WAPDA in resolving technical issues as per Contract specifications. EBASCO provided active assistance to WAPDA in magnetic tape data validation and verification.

WAPDA headquarters, AEB personnel and EBASCO Mapping Inspection Teams continued verifying the accuracy and quality of the maps submitted by the Contractors.

GEONEX Based on the approved Sample Drawings, GEONEX submitted Preliminary Drawings for six Grid Stations of Lahore AEB and three Grid Stations of Gujranwala AEB for a combined total of 2,635 kilometers.

WAPDA has approved the Sample Drawings which were resubmitted by ICC after incorporating WAPDA/EBASCO comments. Based on the Sample Drawings, ICC submitted Preliminary Drawings for the inspection of WAPDA. These drawings were based on 1,929 kilometers of lines for three Grid Stations of Peshawar AEB and two Grid Stations of Islamabad AEB.

TECHRED TECHRED's Sample Drawings were approved by WAPDA after the Contractor had made corrections and resubmitted necessary drawings. Based on these Sample Drawings, TECHRED submitted Preliminary Drawings, of 2,651 kilometers of lines for four Grid Stations of Quetta AEB, and four Grid Stations of Hyderabad AEB. Comments were provided to TECHRED on the data tape submitted for Noushki TECHRED has resubmitted the Grid Station. data tape for Noushki grid station making the corrections.

BVI was released from their Contractual Agreement with WAPDA for the Mapping/Surveying Project and is now no longer a WAPDA Contractor.

The Contractors cumulative project progress in kilometers to the end of the report quarter is as follows:

Contractor	Survey/Inventory	DRMs Submitted	
GEONEX	15,320/18,560 km	5,982.93 km	
ICC	12,310/18,012 km	3,360.69 km	
TECHRED	6,967/ 6,967 km	4,719.45 km	

b. The progress of ICC and GEONEX is being monitored as per their approved Work Plans. TECHRED has not submitted its revised Work Plan and its progress is being monitored with reference to its contractual scope of work. The pace of survey and inventory work picked up momentum in the current quarter as compared to the January-March 1993 quarter. The number of Preliminary DRMs in terms of kilometers more than doubled as compared to the last quarter.

There has been some improvement in the survey/inventory progress as compared to the last quarter. ICC's progress in the field survey and inventory has picked up momentum. TECHRED, now concentrating its efforts on the Hyderabad AEB, demonstrated slightly higher progress rate than the previous quarter. The survey rate progress of GEONEX remained slow with a little improvement in inventory work. All three Contractors have to show substantial increase in field work to be able to finish the project in the stipulated time period.

All Contractors have shown significant increase in submission of preliminary drawings. In the current quarter GEONEX submitted over 2,600 kilometers of preliminary DRMs. TECHRED increased its progress rate by making submission of about 2,700 kilometers of preliminary DRMs. ICC improved its progress in this area substantially by submitting DRMs covering more than 1,900 kilometers. The progress of DRMs submission is expected to register further increase in the next quarter.

BVI, their subcontractor Techno-Consult and WAPDA have signed a Release Agreement on May 31, 1993. As part of the agreement BVI and Techno-Consult agreed to hand over all the equipment procured for project execution to WAPDA. In return WAPDA agreed to release the Performance Bonds and Advance Payment Guarantees submitted by BVI and Techno-Consult. Both parties agreed to absolve each other of all responsibilities. BVI has handed over office field to WAPDA. and equipment WAPDA representatives will visit Karachi and Multan to take over equipment and vehicles from Techno-Consult.

WAPDA is negotiating the terms and conditions with TECHRED and GEONEX to take up surveying/mapping work in the Multan and Faisalabad AEBs. This work amounting to over 68,000 kilometers of line length was originally to be completed by BVI which has been released from the Project. On successful negotiations of the contracts, TECHRED will be assigned 20,043 kilometers in Multan and GEONEX will be assigned 30,876 kilometers in Faisalabad as additional work.

- d. USAID approved the amendment schedule of payments to the Contractors to take effect from January 1, 1993, to the end of the Contract. As per the new schedule of payments, ICC and GEONEX will receive 40% on submission on Preliminary Drawings, 25% on approval of preliminary drawings and 35% on approval of final drawings and data tapes. TECHRED is entitled to receive 30% on submission of preliminary drawings, 25% on approval of preliminary drawings and 35% on approval of final drawings and data tapes. The amended schedule of payments is expected to alleviate the Contractor's cash flow problems without any adverse effect on WAPDA's contractual interests.
- e. On-the-Job-Training (OJT) to WAPDA survey and mapping staff of Lahore, Peshawar, Islamabad, Gujranwala, Quetta and Hyderabad Area Electricity Boards in the field inspection of DRMs has been completed. Upon submission of DRMs for the two AEBs, Faisalabad and Multan by GEONEX/TECHRED, the EBASCO inspectors will provide OJT to the respective AEB survey and mapping staff during actual field inspections of the DRMs.
- g. The mapping inspectors visited Peshawar, Islamabad, Lahore, Gujranwala, Quetta and Hyderabad Area Electricity Boards to perform field validations of Maps and the Preliminary Maps submitted by ICC, GEONEX and TECHRED respectively. Reports prepared by the inspectors and their comments form the basis of evaluation of the Preliminary DRMs submitted by the Contractors. TECHRED has only recently submitted DRMs for two more Grid

Stations in Quetta AEB. These maps are being checked for presentation quality and adherence to standardized symbols and line styles provided to the Contractors. ICC's one Grid Station drawings for Peshawar AEB submitted recently are also currently under review.

h. After EBASCO/WAPDA had pointed out errors/deficiencies in the WIDGIT RDBMS AM/FM and communicated these problems in a telephone conversation with ABB-ADD Programmer, Mr. Ken Aldridge, ABB-ADD sent a corrected program tape to WAPDA. The latest tape was comprehensively tested and it was except that for two major problems, defects/errors had been rectified by ABB-ADD. WAPDA has informed ABB-ADD that WIDGIT RDBMS payments will be released by WAPDA/USAID once these two major problems WAPDA expects that other minor have been resolved. problems will be resolved during the warranty period. ABB-ADD has already agreed to sending Mr. Ken Aldridge to Pakistan for rectifying the remaining problems and completing the training program. Mr. Aldridge is expected to visit Pakistan in September to remove the major problems identified by EBASCO/WAPDA and conduct the remaining part of training.

2. Constraints and Problems

- survey/inventory progress has shown a slight a. improvement in this quarter, but even with this improvement, it is unlikely that the Contractors will be able to complete the project within the planned schedule. to be geared survey/inventory work has substantially to meet the scheduled goals. The progress in submission of DRMs is increasing satisfactorily, but the survey/inventory work is lagging behind and because of slow field progress, the plotting and submission of DRMs will finally slow down.
- b. ABB-ADD has now agreed with EBASCO/WAPDA point of view that it is difficult for Mr. Ken Aldridge to remove all the bugs while working in the United States. Each time a new tape is sent to WAPDA, new problems are discovered. Currently the major problem is the extremely slow speed of data validation and reading of Contractor's ASCII data file by the WRDTP program. It takes several days to read and validate an average sized data file. There are several other relatively minor problems which can be corrected by Mr. Aldridge when he comes to Lahore.

3. Recommended Solutions

- a. WAPDA has directed GEONEX to prepare and submit a new work plan to highlight their planned progress for the rest of the Project duration. USAID has recommended that all Contractors be asked to prepare new work plans indicating completion time for the remaining grid stations and providing details of manpower and equipment resources employed by them. Separate meetings with each Contractor to evaluate and monitor progress and to make recommendations for making improvement in progress rates will be undertaken. These measures will help the Contractors in allocating the required resources and finishing the work within the schedule.
- b. Since ABB-ADD has in principle agreed to a visit by Mr. Aldridge to correct the remaining problems in WIDGIT RDBMS AM/FM Mapping Program, WAPDA should contact ABB-ADD and finalize the schedule of Mr. Aldrigde's visit to Lahore at the soonest. While in Lahore, Mr. Aldridge will make the corrections and also impart training to WAPDA engineers in using the new program.

B. SUB-ACTIVITY 20.02 ENERGY LOSS REDUCTION

Task 20.02.01 USAID Energy Loss Reduction
Task 20.02.02 ADB Feeder Rehabilitation Project

1. Progress

a. Work Order Review/Approvals

Review and approval of ELR Work Orders for the ADB funded program continued:

777 13	During t	Cumulative Total		
ELR Program	W.O. Reviewed	W.O. Approved	Reviewed	Approved
USAID	0	0	28	18
ADB	616	356	3052	2272

The difference between the reviewed and the approved Work Orders indicates the Work Orders that were returned to WAPDA as unapproved due to various technical reasons including those with less than unity benefit to cost ratio.

b. Work Order Execution Monitoring Inspection and Certification

Activity continued for both USAID and ADB ELR Program Work Orders:

ELR Program	During the Quarter			Cumulative Total	
	W.O.Inspected	W.O.	Certified	Inspected	Certified
USAID ADB	4 240		4 226	78 806	78 750

The difference between Inspected and the Certified Work Orders indicates the Work Orders that were not certified by EBASCO after field inspections. The work executed was either not in accordance with the Planning Proposal or the execution did not correspond to the WAPDA Construction Standards.

With the issuance of PIL 109, the USAID allocated ELR funds have been completely utilized by WAPDA in the ELR Work Orders. EBASCO has therefore, curtailed the activity related to the review and approval of ELR Work Orders prepared by WAPDA.

The 1,152 pending Work Orders for which PILs are available from USAID are currently in the process of execution by WAPDA. EBASCO will continue to inspect and provide certification of completion of these ELR Work Orders until all Work Orders for which PILs have been issued by USAID are executed by WAPDA and their completion is certified by EBASCO. The reimbursable amount for each Work Order is payable to WAPDA upon EBASCO's certification.

The following table summarizes the PIL wise status of the pending Work Orders to June 30, 1993:

PIL #	WOs Pending Completion/ Certification	Date of Issuance	Date of Expiry	Reimbursable Amount US\$
90	5	Feb 25, 92	Feb 24, 93	6,989
94	8	Jun 10, 92	Jun 09, 93	46,225
97	64	Aug 16, 92	Aug 15, 93	149,948
98	1 1	Aug 17, 92	Aug 16, 93	20,216
100	22	Oct 29, 92	Oct 28, 93	151,702
101	19	Nov 23, 92	Nov 22, 93	128,924
103	290	Dec 15, 92	Dec 14, 93	495,604
104	142	Dec 15, 92	Dec 14, 93	249,247
105	23	Jan 11, 93	Jan 10, 94	149,854
106	186	Jan 11, 93	Jan 10, 94	342,215
107	223	Feb 11, 93	Feb 10, 94	287,715
108	33	Mar 17, 93	Mar 16, 94	309,401
109	136	May 12, 93	May 11, 94	175,839
Total:	1,152			2,513,879

c. Construction, Maintenance and Operation Procedures/OJT

The ELR Inspectors continued to assist the field personnel in the use of the approved WAPDA procedures. The ELR Inspectors while on duty performing feeder inspections instructed and provided on-the-job training and guidance to WAPDA construction crews in the use of proper tools and procedures to construct/rehabilitate the feeders according to the laid down WAPDA standards. The and their supervisors were quided installation of compression sleeves using appropriate tools and the installation of bolted parallel groove In addition training and guidance was connectors. in the the construction crews provided to execution of the following line works:

- Dead-end assemblies using the recommended hardware both for HT and LT lines.
- Conductor stringing.
- Structure/pole grounding.
- Preparation of pole mounted substations (transformers) with proper bus-bar and adequate clearances.
- Use of proper clamps and LT strips for LT stringing.

Factors that contribute to the improving of general appearance of the lines such as verticality of structures, correct horizontal installation of cross-arms and their dressings and the proper locations of guys etc., were explained to the construction crews at various work locations.

The ELR Inspectors also provided on-the-job training to the maintenance and operation staff available at the time of final inspections in the use and maintenance of installed ELR facilities, particularly the line capacitors.

d. Safety

During inspection of ELR works guidance and on-the-job training, where required, was provided to the construction staff in the proper execution of ELR Work Orders, utilizing WAPDA approved standards, policies, procedures, and guides following the specified safe work procedures. Importance and use of personal protective equipment, such as hard hats, boots, and safety belts in the performance of the construction jobs was explained to construction staff. Need for the installation of proper earthing and observance of correct clearances for protecting life and equipment was highlighted.

Importance of earthing of lines for safety of line crews by using the appropriate grounding apparatus before starting the work was explained.

e. Post Construction Monitoring

The post construction inspection of lines and capacitors was carried out in Faisalabad and Peshawar AEBs. A total of 46 capacitor banks and the rehabilitated line portions in the vicinity of these capacitors were randomly inspected 72% of capacitor banks out of the total inspected were found in operation. Comments were provided to WAPDA indicating operational status of the installed capacitors.

Monthly ELR Status Reports were issued showing the updated status of ELR Work Orders implemented to date and those certified by EBASCO. The reports also show the Work Orders that are still pending with WAPDA for implementation after issuance of PILs. Information on USAID Funds Utilization Status based on Work Orders certified by EBASCO to the end of the report month is also provided in the report.

This ELR Status Report helps Chairmen AEBs to determine where their efforts are to be concentrated to expedite Work Orders completion/certification.

2. Constraints and Problems

WAPDA has requested EBASCO to continue providing assistance to WAPDA in the review/approval and inspection/certification of additional HT/LT ELR Work Orders that WAPDA will continue to and implement under the ADB funded rehabilitation program. This assistance from EBASCO will permit the continuation of on-the-job training and guidance to WAPDA staff that will ensure the use and adherence to Work Order procedures and construction standards by WAPDA field staff. WAPDA considers this assistance important to sustain the quality achieved by WAPDA in Work Order development and field implementation with EBASCO's assistance.

3. Recommended Solutions

In order to enable EBASCO to continue providing assistance to WAPDA, authorization from USAID is needed to permit EBASCO the use of the existing Power Distribution Program support facilities including the use of vehicles etc. WAPDA is to contract EBASCO to provide ELR inspection services. These services will include the review/analysis of the additional Work Orders that are being generated by WAPDA to complete the ADB funded ELR Program and to continue with the field inspections of the large number of ELR Work Orders (for which there are no PILs from USAID) that WAPDA intends to implement under the ELR Program.

IV. ACTIVITY 30 - ENGINEERING PLANNING AND DEVELOPMENT

Task 30.00.01 Load Forecasting

1. Progress

After completion of Sheikhupura and Gujranwala III Divisions Load Forecast and Load Forecast Procedures Report, WAPDA planning engineers were reorganized into two groups to work on load forecast and area planning.

WAPDA group on load forecast of Kot Lakhpat has completed data collection work. They are now entering the data, processing it and preparing all the inputs for the LOADSITE module SLF-2 for load forecasting. Data entry is about 90% complete. Data is being processed, spatial distribution of the customers is in progress, load profiles are under preparation and other CADPAD Loadsite inputs are being prepared for use in SLF-2 module - the more sophisticated of the two load forecast modules available. Forecast is expected to be completed in the July-September quarter. Progress is 50%.

The second WAPDA planning engineers group has completed data collection for the three Gujrat Divisions. They are in the process of initiating data entry. The team is now working with the available data to prepare load profiles, spatial distribution of customers, working out customer growth rates and other CADPAD Loadsite inputs for developing the load forecast. This will be the biggest load forecast study as forecast of three WAPDA Divisions will be undertaken in the same study. Forecast is expected to be completed in the July-September quarter. Progress is 40%.

On-the-job Training of WAPDA planning engineers in load forecasting by EBASCO continued with real data during this quarter.

2. Constraints and Problems

a. Data collection pace of WAPDA engineers needs to be improved. The Kot Lakhpat team has picked up the pace of work but it needs to do more of the same for even at the current pace, it might not be able to meet the schedule. The Gujrat team has worked at a better rate and it needs to maintain this speed to meet the schedule.

b. The delay in submission of circuit maps by Mapping Contractors is a serious impediment in ensuring accuracy of a high degree in load forecasting. The non-availability of DRMs does not hinder load forecast studies but the accuracy of forecast could be improved substantially if the maps were available.

3. Recommended Solutions

- a. Regular monitoring and vigilance is required by the WAPDA management to ensure fuller participation of WAPDA engineers in On-the-Job Training and studies.
- b. WAPDA may consider the possibility of requesting the Contractors to provide DRMs (Distribution Record Maps) for Divisions under study earlier than scheduled. Alternately, WAPDA may undertake studies of those Divisions for which the DRMs have already been provided or, are committed to be provided at the required time.

Task 30.00.02 Outage Reporting System

1. Progress

The Outage Reporting System is being programmed afresh after a detailed EBASCO review to make it more comprehensive and useful for WAPDA. The program now has three main sections; input, edit and review. Two reports have also been designed. About 75% of the programming has been completed. Work is in progress on the reporting section which shall be completed after design of reliability reports has been finalized. Operating instructions manual will be prepared for the WAPDA users for learning data entry, editing and report generation. The activity is delayed by one quarter.

2. Constraints and Problems

Operating instructions manual can not be drafted before the programming is completed.

3. Recommended Solutions

It was recommended in the last quarterly report to assign a full time programmer to this activity. EBASCO programmer has now been assigned to this activity on full time basis to incorporate the proposed reliability report and new changes and develop the operating instructions manual.

Task 30.00.03 Institutional Improvement Support

1. Progress

EBASCO is randomly monitoring the development of Work Orders based on the CWOS and assistance is being provided to WAPDA for incorporating the pertinent modifications as needed.

Task 30.00.04 PDW Metering

No change

Task 30.00.05 PC Based Feeder Analysis Program

1. Progress

On-the-Job Training program continued to assist WAPDA AEBs in the operation and implementation of the Computer Aided Distribution Planning Analysis Program (CADPAW) for the development of HT/LT Work Order Planning proposals. In the current quarter ten (10) planning engineers from Islamabad AEB were trained in using CADPAW for analyzing HT/LT circuits and generating proposals. Cumulative number of HQ/AEB staff trained in CADPAW to the end of the report quarter is 146.

Task 30.00.06 Expansion Planning

1. Progress

A macro level area planning study was done for Sheikhupura Division. The study was based on revised load forecast results. The program used for undertaking the planning exercise was CADPAD FEEDERPLAN module SUBSITE. Job is completed. Updated feeder data is required to undertake detailed feeder planning using FEEDERSITE module of FEEDERPLAN. Current network configuration is more than three years old.

A similar planning study was done for Gujranwala III Division primarily for training purposes. The Gujranwala III Division is connected with adjoining Divisions in a manner that a meaningful study with practical proposals cannot be done without studying the area as a whole. The program used for undertaking the planning exercise was CADPAD FEEDERPLAN module SUBSITE. Feeder data for Gujranwala III grid stations network is still awaited from the Mapping Contractor to undertake detailed area planning using FEEDERSITE module. Job is completed.

Area planning for Kot Lakhpat and the three Gujrat Divisions is expected to be completed in the third quarter of 1993. Although circuit data may not be provided by the Mapping Contractors in time for detailed FEEDERSITE studies, it may be made available by digitizing the old maps currently used by these Divisions. However, accuracy of the results is bound to suffer if the option of digitizing the old maps is exercised. There is no plan to digitize the existing Kot Lakhpat maps as the quality of maps obtained is poor. Job is 20% completed.

2. Constraints and Problems

- a. Data collection pace of WAPDA engineers needs to be improved. The Kot Lakhpat team is working too slowly and it might not be able to meet the schedule at this speed.
- The delay in submission of circuit maps and particularly b. mapping data on magnetic tapes by Mapping Contractors is delaying the undertaking of detailed area planning studies. There are two aspects of area planning; 1) grid station optimization using SUBSITE module of FEEDERPLAN which can be done without the circuit maps, and 2) planning detailed feeder and optimization FEEDERSITE module of FEEDERPLAN which cannot be done without the circuit data on magnetic tapes. In a worse case scenario, at least the circuit maps should be available so that they may be digitized to obtain the circuit data. This however, will considerably increase the time required for the detailed area planning study.

3. Recommended Solutions

- a. Regular monitoring and vigilance is required by the WAPDA management to ensure fuller participation of WAPDA engineers in On-the-Job Training and studies.
- b. WAPDA may consider the possibility of requesting the Contractors to provide circuit maps and data tapes for Divisions under study earlier than it is scheduled. Alternately, WAPDA may undertake studies of those Divisions for which circuit data has already been provided or, is committed to be provided at the required time. Contractors should be advised to speed up the preparation of data tapes so that circuit data is available for detailed feeder planning.

V. ACTIVITY 40 - INSTITUTIONAL IMPROVEMENT AND REORGANIZATION

SUB-ACTIVITY 40.01 ADMINISTRATION

Task 40.01.01 Computerization of Employee Records

Task already complete

Task 40.01.02 Reorganization

1. Progress

EBASCO, at the request of WAPDA, has agreed to reorganize the Peshawar AEB instead of Multan which was due for reorganization according to the current work plan. The Managing Director (Distribution) was provided assistance for preparing Office Order for the reorganization of Peshawar AEB in preference to Multan AEB. Formal Office Order from the Managing Director (Distribution) is still awaited.

A decision from WAPDA is still awaited about the level of Reorganization to be implemented in the Divisions of Lahore AEB.

2. Constraints and Problems

A formal Office Order for the reorganization of Peshawar AEB has not yet been issued by WAPDA.

The reorganization of Lahore AEB except for the computerization of accounts and customer information system, will remain pending until a decision about the level of reorganization is reached by WAPDA.

'3. Recommended Bolutions

Office Order for the reorganization of Peshawar should be issued at the soonest so that the work can be taken in hand for timely completion. A quicker decision about the level of reorganization for Lahore AEB will enable EBASCO to complete the remaining work of Lahore AEB.

SUB-ACTIVITY 40.02 FINANCE

Task 40.02.01 Fixed Assets - Physical Verification

1. Progress

In consultation with the Chief Advisor, Planning and Engineering, a plan has been developed for reallocating the costs available as per the line assets data tapes received from the Mapping Contractors and the computerized data of the fixed assets maintained by the Director Assets of the office of Deputy General Manager (Field Operations).

2. Constraints and Problems

The task of reallocating the costs will remain slow until data tapes are analyzed to show the fixed assets available in each Division and Sub-Division separately. Presently, the computerized data is available Divisions and Sub-Divisions wise whereas the data tapes are prepared Grid Stations wise. For meaningful reallocation of costs it will be essential to convert the Grid Station based data on tapes to Divisions and Sub-Divisions wise.

3. Recommended Solutions

The fixed assets data tapes for at least one complete Division should become available so that the exercise for one Division as a sample can be completed for replicating on the rest of the data.

Task 40.02.02 Fixed Assets - Accounting Manual

1. Progress

The Fixed Assets Accounting Manual was finalized and submitted to the approval of WAPDA.

2. Constraints, Problems and Recommended Solutions

It will not be possible to go ahead with the implementation of the Fixed Assets Accounting Manual unless the approval to implement the Manual is received from WAPDA.

Task 40.02.03 Reorganization under Institutional Improvement Program

1. Progress

On-the-Job Training for the computerization of accounts continued to be provided to the accounts staff of the Divisions of Lahore AEB.

2. Constraints and Problems

On-the-Job Training is a slow process and time consuming effort.

3. Recommended Solutions

EBASCO will continue to provide guidance as and when required.

Task 40.02.04 Bifurcation into Rural/Non Rural Accounts

1. Progress

Assistance was provided to the Deputy General Manager Finance (Field Operations) for the preparation of accounts on the split basis.

SUB-ACTIVITY 40.03 PURCHASING AND INVENTORY CONTROL

Task 40.03.01 Computerized Stores Inventory System (CSIS)

Task already complete

Task 40.03.02 Material Control Procedures

Task already completed and transferred to WAPDA.

SUB-ACTIVITY 40.04 CUSTOMER SERVICES

Task 40.04.01 Commercial Procedures

Task completed for the Lahore AEB.

Task 40.04.02 Division Reorganization

Task completed for the Lahore AEB.

Task 40.04.03 AEB/Circle Reorganization

1. Progress

Implementation of Customer Information System has been completed in all the Circles of Lahore AEB.

WAPDA IMPLEMENTATION PERSONNEL AND EBASCO COUNTERPARTS

WAPDA IMPLEMENTATION PERSONNEL AND EBASCO COUNTERPARTS

POWER DISTRIBUTION WING

WAPDA: EBASCO: Mr. S.M.A. Bokhari, Managing Director (D)

Mr. Louis A. Rodriguez, General Manager

ADMINISTRATION (D)

WAPDA:

Mr. M.H. Qazilbash, GM, Administration (D)

EBASCO:

Mr. Umar Hayat Khan, Chief Advisor, Mapping/ELR

PLANNING AND ENGINEERING (D)

WAPDA:

Mr. Sajid M. Qureshi, GM, Planning, Engineering &

Standard (D)

EBASCO:

Mr. Zahid Siddiqi, Chief Advisor, Distribution System

Planning

OPERATIONS (D)

WAPDA:

Mr. Ghulam Farid, GM, Operations (D)

EBASCO:

Mr. Umar Hayat Khan, Chief Advisor, Mapping/ELR

PURCHASING AND INVENTORY CONTROL (D)

WAPDA:

Mr. Meraj Ahmed, GM, Purchasing & Stores (D)

EBASCO:

Mr. Umar Hayat Khan, Chief Advisor, Mapping/ELR

CUSTOMER SERVICES (D)

WAPDA:

Mr. Naseer A. Qureshi, GM, Customer Services (D)

EBASCO:

Mr. Umar Hayat Khan, Chief Advisor, Mapping/ELR

FINANCE (D)

WAPDA:

Mr. M. Rafique Chaudhry, GM, Finance (P)

EBASCO:

Mr. Umar Hayat Khan, Chief Advisor, Mapping/ELR

PROJECT STATUS REPORTS

STATUS REPORTS

40.002 12 /15 /92

DOCUMENT(START DATE) (RPT DATE) (STATUS) DOCUMENT

MM /DD /YY MM /DD /YY OF IMPL LOCATION

AID EBASCO WAPDA

5 /17 /93

REPORT TITLE

ENGINEERING PLANNING AND DEVELOPMENT

30.001 8 /15 /92 3 /31 /93 -- -- X LOAD FORECAST PROCEDURES (REVISED)

ADMINISTRATION

40.001 1 / 1 /92 6 / 2 /92 NA -- -- X LAHORE AEB DIVISION REORGANIZATION PLAN VOLUME I AND II
40.001 1 / 1 /92 9 / 3 /92 NA -- -- X LAHORE AEB DIVISION REORGANIZATION REVISED RECOMMENDATIONS

X FIXED ASSETS ACCOUNTING MANUAL

PROJECT ACTIVITY MILMETORNA

PROJECT ACTIVITY MILESTONES

TASK	MILES EBASCO	TONE WAPDA	STATUS
20.01.01	19	92	
Assist WAPDA in training of WAPDA Surveyors and Line Superintendents (WAPDA Mapping Inspectors)	Jul	Ju1	Complete June 93 Except for Multan and Faisalabad AEBs
30.00.01			
Finalize Data Collection Procedures Manual	Jun		Complete
Develop Sheikhupura and Gujranwala I Load Forecast	II Dec	Dec	Complete
30.00.04			
Develop specifications/costs of Metering equipment	Sep		On hold
Prepare data collection Procedure report	Sep		On hold
Prepare Work Plan for procurement/ installation equipment	Oct		On hold
40.01.01			
Assist WAPDA data collection and preparation of Reports			
Faisalabad AEB	Sep	Sep	Complete
40.01.02			
Assist in implementation of Level I Reorganization Plan for Divisions of:			
Lahore AEB	Oct	oct	Complete

TΆ	SK

MILESTONE **EBASCO** WAPDA STATUS

1992

40.02.03

Assist PDW in Implementation of Level I Reorganization in Divisions of:

Lahore AEB Oct Oct Complete 40.02.04 Assist PDW in splitting the opening Completed Sep balances 40.03.01 Assist PDW in implementation of CSIS in: Faisalabad AEB Sep Completed Sep 40.03.02 Approval Material Control Procedures Jun Complete and Manual transferred to WAPDA Approval Material Disposal Procedure Jun Complete and transferred to WAPDA Assist implementation in Headquarters Complete and Dec transferred to WAPDA Master Stock Catalog approval Complete and Ju1 transferred to WAPDA Design Central Reports for Transformer Tracking for Division, Sub-Divisions, AEB and Headquarters Approval of Authority Oct Complete and transferred

to WAPDA

TASK		MILES' EBASCO	rone Wapda	STATUS
40.0	4.01	199	92	
- \	Revise Commercial Procedures			
	New Application Procedure Meter Reading Procedure Billing Procedure	Nov Aug Jun	Nov Aug Jun	Complete Complete Complete
				•
40.0	4.02	•	•	
	Assist PDW in implementation of Level I Reorganization:			
	Lahore AEB	Dec	Dec	Complete
40.0	4.03			
	Assist PDW in implementing Institutional Improvement Plan in AEBs and their Circles:			
	Lahore	Dec	Dec	Complete
TASK		MILEST EBASCO	ONE WAPDA	STATUS
		199	3	·
20.0	1.01	, ——		•
	Develop and implement Mapping update procedures	Jun		In progress
	Train WAPDA in Map updating procedures	Dec	Dec	In progress
	Assist WAPDA in designing report formats	Jun	Jun	In progress
20.02	2.02			
	Assist, guide WAPDA W.O. preparation, provide OJT to AEB/Division staff	May		Complete

•				•	
Task		MILES EBASCO 19		STATUS	
0.0	0.01				
	Train WAPDA Headquarter in Load Forecast	Jun		In progress (Delayed)	
0.0	0.02				
	Design code and test Outage Reporting System (ORS) Program	Jan		In progress	
	Develop ORS Users Manual	Feb		Start July 93 (Delayed)	
0.0	0.03				
	Complete Divisions.Reorganization	Jul	Jul	In progress	
0.0	0.05				
	Assist training AEB Headquarters/ Divisions in CADPAW	Mar		Complete June 93	
	Assist training AEB Headquarters/ Divisions in CWOS	Jun		Complete June 93	
0.0	0.06			. •	
	Develop case study - Sheikhupura	Mar	Mar	Complete	
	Develop procedure report based on Case Study	Jun		In progress (Delayed)	
0.03	1.02		•		
	Assist in implementation of Level I Reorganization:				
	Peshawar AEB	Dec	Dec	In progress	
0.02	2.01				
	Fixed Assets physical verification costs allocation				
	Quetta AEB	Jul	Ju1	In progress	
	4				
			·		

TASK	MILES' EBASCO	TONE WAPDA	STATUS
40.02.02	199	93	
Fixed Assets - Accounting Manual			
Complete and submit to approval of WAPDA	Apr	Apr	Complete
Obtain approval and implement	Jul	Jul	Approval awaited
40.02.03	,		
Assist in the implementation of Level I Reorganization	Dec	Dec	In progress
40.02.04	•		
Develop and implement Bifurcation of Accounts etc., procedure	Dec	Dec	In progress
40.04.01			
Revise Commercial Procedures			
Computer Billing	Jan	Jan	Ongoing process
20.00.00	199	4	· .
30.00.06			
Proposal on Substation sites	Mar	Mar	In progress

ACTIVITY TIME PHASED WORK PLAN PROJECTIONS/ACCOMPLISHMENTS

ACTIVITY TIME PHASED WORK PLAN PROJECTIONS/ACCOMPLISHMENTS

2 000000		-								· ·			711		<i>/</i> / 1 1	~~								_			
ACTIVITY/	DESCRIPTION	<u></u>	1	12. 1	1_	9	9	2						,	_ 1	9	9	3					1	9	9	4	
SUB-ACTIV		<u> </u>	May	Jun	Jul	Aug	Sep	Oct	Nov	Dec	Jan	Feb	Moz	Apr	May	Jun	Jul	Aug	Sep	Oct	Nov	Dec	Jan	Feb	Max	Apr	May
<u> </u>		-	1				ļ	<u> </u>			<u> </u>					<u> </u>	<u> </u>	١.		ļ				1			
10.00	CONTRACT ALMINISTRATION	P	XXXX	XXXX	ZXXZ	XXXX	XXXX	XXXX	***	XXXX	XXXX	ZXXX	XXXX	XXXX	LXXX)	XXXX	ZZZZ	XXXX	XXXX	2222	XXXX	XXXX	XXXX	XXXX	YXXX	IZZZ	ZZZZ
		A	ZXXX	IIII	XXXI	XXXX	****	XXXX	IIXI	IXXI	XXXX	XXXX	XXII	XXX		IIII									1		$\overline{}$
	MAPPING/ENERGY LOSS REDUCTION	┦—					<u> </u>				<u> </u>																1
	SURVEYING/MAPPING OF FEEDERS	-					<u> </u>			1	ļ		<u> </u>		<u> </u>	1		<u> </u>				<u> </u>					
20.01.01	Feeder Surveying/Mop Development		XXXX	XXXX	XXX	XXX	XXXX	ZZZZ	XXXX	2221	IXII	XXXX	XXXX	ZZZJ	U XXXX	2224	ZZZZ	***	ZZZZ	ZZZZ	XXX	III	IXXX	XXXX	ZZZZ	XXXX	4
<u> </u>		A	IXXX	XXXX	XXXX	XXXX	***	ZZZZ	ZXXX	2222	2222	XXXX	XXXX	***	ZXXX	XXXX	1	<u> </u>									
	ENERGY LOSS REDUCTION	1					ļ	<u> </u>		<u> </u>	<u> </u>	<u>i</u>	1	<u> </u>		<u>i</u>	<u> </u>	<u> </u>	<u> </u>	<u></u>	ĺ	1					
	USAID/ADB Energy Loss Reduction/	1						<u> </u>		<u> </u>	ļ	<u> </u>	<u> </u>	<u> </u>		ļ		į.		ļ					T		
	Feeder Rehabilitation	1					<u> </u>	<u> </u>		<u> </u>		<u> </u>	i				İ		1					1		<u> </u>	$\overline{}$
1	1. Work Order Review Approvals	P	IXXX	XXXX	1111	XXXX	ZZZZ	XXXX	XXXX	IIII	XXXX	XXXX	XXXX	XXX	XXX	, d						1		1	1		
!		A		XXXX	1221	ZXXX	ZZZZ	XXXX	XXXI	XXXX	XXXX	***	XXXX	XXX	UXXI.	J								 	1	\vdash	
1 '	2. Work Order Execution	P	XXXX	XXXX	XXXX	1111	XXXX	IXXX	***	1111		XXXX	XXXX	111		IXXX	XXXX	XXXX	***	1111	1111	XXXX	2227	XXX	***	2227	
1	Monitoring, Insp & Cert	A	ZXXX	XXXX	XXXX	XXXX	***	ZXXX	EXXX	XXXX	LEER	XXXX	XXIX	XXX	. zzz	XXXX	1	-	1	ĺ	1			1	1		†
. '	3. Construction, Maintenance &	P	XXXX	XXXX	XXXX	XXXX	2223	1112	XXXX	XXXX	1111	***	XXXX	XXX	LIXX	IXIX	XXIX	LXXX	LXXX	X 2 2 2	1117	LEXX	XXXI	X	ZZZA	\Box	<u> </u>
	Operation Procedures/OJT	A	XXXX	XXXX	ZZZZ	ZXXX	XXXX	XXXX	KXXX	XXXX	İxxxx	. xxxx	EXXX	XXX	(zzzj	ZZZZ	į <u> </u>		1		1			Ī	1		
·	4. Safety	P	XXXX	XXXX	xxxx	XXXX	2222	ZZZZ	XXXX	XX21	XXXX	XXX	1211	XXX	4222	IXXX	XXXX	ZZZJ	ZZZZ	XXXX	XXX.	LILI	XXXX	***			1.
		λ	XXXX	XXXX	XXXX	XXXX	1111		IXXX	2221		121)	XXXX	XXX.		XXXX			i			1	1	1		<u> </u>	
· ·	5. Post Construction Monitoring	P	IIXX	XXXX	XXXX	1223	ZZZZ	XXXI	1111	***	XXXX	IXI	2223	111	UXXX	Z Z Z Z	222	1111	ZXXX	XXXX	1111		XXXX	***			,
· [A	XXXI	XXXX	xxxx	XXX	XXXX	XXXX	ZXXI	***	XXXI	XXXI	***		C XXX	XXXX							1		1		1
30.00	ENGINEERING PLANNING & DEVEL		1				Ì	1					1		1	1	1			1		1	 	 	 	 	
30.00.01	Load Forecasting	P	2222	ZXXA	1111	IZIJ	III	IIXI	2223	IIIA	XXX	ZXX	C X X X 3	***	- x x z x	***	****	***	****	****	7777					\vdash	
		A	XXXX	XXXX	xxxx	IXX	1111	XXXI	***	1114	IXXI	XXXX	***	***		***					1	1	1			 	
30.00.02	Outage Reporting System	P													X XXX					<u> </u>	 	 	 	 	 		
•		A	ZZZZ	XXXX	XXXX	IXXX	XXXX	XXXX	1111	XXXX	XXXX	***		222	XXXX	****			 	 		1	 	 	1		
30.00.03	Institutional Impr Support	P	XXXX	xxxx	1211	XXX	XXX	xxxx	XXX	1111	***	2221		***	* * * * *		****	***	LXXX			 	┼──	-		\vdash	-
		A													XXXX				7			1-	 	├─	 	 	
30.00.04	PDW Metering	p						ZZZA		1			1	1	1	1		 		 	 	 	 	 	┼		+
		A	1				1		-		 	 	,	 	1		 	_	 		-	 	 	-	 	├──	1
30.00.05	PC Based Feeder Analysis	P	IIII	III I	1111	xxxx	***			XXXX		× = × >			* ***				 	-	 	├──	+				
	Program	A	XXXX	1111		1		***	***	XXXX	***				XXXX		1		 	-	├──	<u> </u>	 	\vdash	+	 	├
30.00.06	Expansion Planning	P	XXXX	XXXX	XXXX	***	X I X X	***	***			V 7 7 1											****			1	
		A	1			XXX	***	***	222	***	7777			777	XXXX				7	1	***	4444	1222	1117	LILLA	1111	
40.00	INST IMPROVEMENT & REORGAN.	1-	1-			 	1				1	1	7	7	7	1	-	 	 	1	 	1	+-	 	 	\vdash	+
40.01	AUMINISTRATION		1					 		†	1	1	+	 	 	 	 	 	 		 	+	 	 	+	├	+
	Computerization of Employee	P	2277	XXXX	***	IZY:	X X Y 4		1	t	ì	 	1	1-	+	+	 	 	 	 	 	 	+-	 	-	 	
	Records	A		XXX			1	1		 	1	1	-	+	1	1-	 	+	†	} -	 		 	-	+	-	+
40.01.02	Level I Reorganization	P				***	X X 7 1	7 Y F -	***		XXXA	1	1	 	 	 		\vdash	 	 	 	+		1	 	 	
		Ā	XXXX								1	1	1-	+	 	1	}	+	 	[-	 	 	 	-		
40.02	FINANCE	+==					1	1	 		 	\vdash	1-	 	+	 	+	1	1		 	-		1	1	 	+
	Fixed Assets - Physical	P	****	****	I 7 7 7			7777	777		,,,,,	 			X X X X X		<u> </u>	 -	<u>:</u>		 	-	+	<u> </u>	1	├	
	Verification	A			777	777	,,,,,	,,,,,		7			ATT		X X X X X		III	-	 	ļ	-	 	 		 		-
40.02.82	Fixed Assets Accounting Manual	P	1,,,,												X IXX				-			 	-				
		A													XXXX							+	1-		 	 	
40.02.03	Reorganization under Inst	P																	***				1	+	 	 	
1	Improvement Program	1																III	1 X X X X	XXXX	TXX	4 XX4	1	 	1	 	1-
40 02 04	Bifurcation into Rural/	P													XXX			1	1	<u> </u>	ļ <u></u> -	 	┼	1	<u> </u>	-	
40.02.04	,	-	HIX	XXXX	XXXX	XXX	IIII	IIXI	IIX	XXXX	YXXX	CXXX	XXXX	UZZZ.	X X X I :	41211	CIII	III		III	XXX	TIX	+	 	-		
L	Urban Accounts		IXXX	LXXXI	XXXX	XXXX	G XXXI	Q X X X X	ZZZ	(XXX)	CIXI	4 XXXI	XXXX	UXXX.	x xxx	UXXXX	d ·	l	.i	1	1	<u> </u>	1	1		!	1

		·	A(TI	VI]	ľΥ	TIN	ИE	PH	AS	ED	W	OR	K	PLA	<u>i</u>										;	
			P	RO	JE	CT.	O	4 S/.	AC	CO	MI	LI	SHI	ИE	NT	'S		٠.			٠.	٠					
ACTIVITY/	DESCRIPTION				1	9	9	. 2			•				1	9	9	3					1	9	9	4	
SUB-ACTIV		-	May	Jun	Jul	Aug	Sep	Oct	Nov	Dec	Jan	Σæb	Max	Apr	Mary	Jun	วยา	Aug	Sep	೦೮೪	Nov	Dec	Jan	Feb	Mox	Apz	Mary
40.03	PURCHASING & INVENTORY CONTROL	+		-		-	-	-			-				<u> </u>		 		-		-	1-	 -				\vdash
40.03.01		P			_	 	TXX																				二
	System	Α.			!	-	XXX	}	1	ļ					<u> </u>		ļ	ļ	<u> </u>		ļ				<u> </u>	<u> </u>	ــــ
40.03.02	Material Control Procedures	P A		-	7	,	L XXX		XXXX	XXI	XXXA								-			-			-		├
40.04	CUSTOMER SERVICES	1	1	T				1	1.		1						1		İ	<u> </u>	†		1	ì		$\overline{}$	
49.04.01	Commercial Procedures	P	Z X X X	TXX	XXX.	ZZZ	XXX.	XXXX	ZXX)	2223	XXXI	XXXX	XXX	***	2222	IIII	IXXX	XXXX	XXXX	IXXX	***	***					
		A	1.	1	222	XXX.	XXX:	XXXX	LIII.	IIII	XXXX	XXXX	XXXA	IIII	1111	XXXX	±	}		<u> </u>	1	ļ	<u> </u>	<u>L</u>			1
40.04.02	Level I Division Reorganization	P	2223	XXXX	IXX	HIXX:		ZXX	XXXI	XXXX	¥ X Z Z	ZZZZ	XXXA	XXXX	***	1222	2223	XXXX	XXXX	***	IZZZ	1114	Ĺ				
		A	XXXX	LXXX	XXXX			L XXXX	LXXX	XXXX	ZZZZ	***	ZZZA			Ì	<u> </u>	ł	<u> </u>	<u> </u>	l			<u> </u>			
40.04.03	AEB/Circle Reorganization	P	XXXX	XXX	XXX			XXX	ZXXX	XXX	***	***	ZIZA	XXXX	***	***		XXXI	XIXX	***	ZZZZ	XXX	Ĺ	<u> </u>			
	1	A	1	}	LXXX	dxxx:	d zzz	LXXX	***	XXXX	d xxxx	XXXX	XXXA		l	Į.	Į	Į.	į	ŧ	ì	1	{	{	1 /		1

LIST OF ABBREVIATIONS / ACRONYMS

LIST OF ABBREVIATIONS / ACRONYMS

Asea Brown Boveri/Advanced Systems Technology ABB/AST Asian Development Bank ADB AEB Area Electricity Board BVI Black and Veatch CADPAD Computer Aided Planning and Design Computer Aided Distribution Planning Analysis CADPAW Computer Graphics Services CGS Customers Information System CIS Construction, Maintenance & Operations CM&O Computerized Stores Inventory System CSIS DEC Digital Elect. Corporation Deterministic Load Forecast DLF Distribution Record Map DRM Ebasco Overseas Corporation **EBASCO** EC/LM Energy Conservation/Load Management Expatriate Long Term ELT ELR Energy Loss Reduction EST Expatriate Short Term Fixed Amount Reimbursement FAR Foreign Service National FSN Government of Pakistan GOP HQ Headquarters HTHigh Tension Institutional Improvement Program IIP JBL Jaffer Brothers Ltd. LTLow Tension LOE Level of Effort OJT On the Job Training PCPersonal Computer PDW Power Distribution Wing Project Implementation Letter PIL PLT Pakistani Long Term PSS Pakistani Support Staff Relational Database RDB Relational Database Management System RDBMS. RDIC Regional Director Inventory Control Rural System Expansion RSE SDO Sub Divisional Officer SE Superintending Engineer Stores and Inventory System SIS SLF Simulation Load Forecast T&G Transmission & Grid Terms of Reference TOR Universal Transfer Mercator MTU United States Agency for International Development USAID WAPDA Water & Power Development Authority WAPDA Computer Center WČC WO Work Order Work Order System WOS XEN Executive Engineer

EBASCO MONTHLY ELR REPORT FOR JUNE 1993

EBASCO

WAPDA-USAID Power Distribution Program

INTEROFFICE CORRESPONDENCE

IOM/25/93/073

July 11, 1993

To : Gi

Ghulam Farid

General Manager Operation (D),\WAPDA

From :

Umar H. Khah

General Manager (A), EBASCO

sub:

WAPDA Feeder Rehabilitation Under USAID/ADB ELR Programs Implementation Status Summary Report as of June 30, 1993

Attached is the status summary of the USAID and ADB funded ELR programs to the end of June 1993.

The Tables A-II and B-II, for USAID and ADB ELR programs respectively, provide information on Work Orders pending with the Area Electricity Boards. The pending Work Orders have been classified as a function of AEBs. This information will help Chairmen AEBs to determine where their efforts are to be concentrated to expedite the completion/certification of these Work Orders:

A. USAID PROGRAM

Table A-I shows the PILs issued and the corresponding Work Orders certified to June 30, 1993. The cost offset of the USAID procured ELR material and the reimbursable amounts to WAPDA based on Work Orders certified by EBASCO to June 30, 1993 are also shown in the Table. The reimbursable amount to the end of June 30, 1993, is US \$ 12,859,690. This amount includes the cost of material procured by USAID for WAPDA, US \$ 8.196 Million.

Table A-II shows the Work Orders that have not been completed by AEBs to the end of the report month. These Work Orders account for a reimbursable amount of US \$ 20,216.

B. ADB PROGRAM

Table B-I shows the PILs issued to date and the corresponding Work Orders certified to June 30, 1993. The reimbursable amount to the end of June 30, 1993, is US \$ 2,571,775.

Table B-II shows the Work Orders that have not been completed by AEBs to the end of the report month. These Work Orders account for a reimbursable amount of US \$ 2,476,217.

C. FIXED AMOUNT REIMBURSEMENT (FAR) STATUS

Tables C-I and C-II for USAID and ADB programs respectively, summarize the status of funds utilization based on Work Orders certified by EBASCO to the end of June 1993. The total amount utilized is US \$ 15,142,155.

D. SUMMARY

1. PILs Issued

EBASCO is pleased to report that in terms of PILs issued the USAID allocated US \$ 17.7 Million have been fully utilized under the WAFDA/USAID Power Distribution Program Energy Loss Reduction activity.

The following summarizes the Status:

SUMMARY	
Available ELR Resources	Dollare x 1000
FAR Funds Allocated by USAID Material Purchased by USAID	9,490 8,196
Total Allocated ELR Resources	17,686
Total Work Orders Certified (USAID+ADB) Material Offset Amount Reimbursable to WAPDA	8,196 7,236
Total WOs Certified	15,432
Work Orders Pending Completion Based on FILs (USAID+ADB) Material to be Offset Value of WOs Pending	0 2,496
Total WOs Pending Completion	2,496(1)
Remaining Available Resources to WAPDA Material Available in the Stores FAR Funds to be Utilized	0 0
Total Available Resources to WAPDA	0

⁽¹⁾ Due to the variations in the Rupee exchange rate, the dollar sum of PILs issued may be greater than the FAR allocated funds but the actual reimbursements to WAPDA will not exceed the FAR allocated funds.

2. Work Orders Pending Execution and Certifications

Out of the total 2,425 Work Orders for which PILs have been issued by USAID, 1,152 Work Orders are pending completion and subsequent certification by the Supervisory Consultant (EBASCO). The following table summarizes the PIL wise status of the pending Work Orders to June 30, 1993:

PĮL #	WOs Pending Completion/ Certification	Date of Issuance	Date of Expiry	Reimbursable Amount US \$
90	5	Feb 25, 92	Feb 24, 93	6,989
94	8	Jun 10, 92	Jun 09, 93	46,225
97	64	Aug 16, 92	Aug 15, 93	149,658
98	1	Aug 17, 92	Aug 16, 93	20,216
100	22	Oct 29, 92	oct 28, 93	151,336
101	19	Nov 23, 92	Nov 22, 93	129,800
103	290	Dec 15, 92	Dec 14, 93	483,190
104	142	Dec 15, 92	Dec 14, 93	243,208
105	23	Jan 11, 93	Jan 10, 94	149,855
106	186	Jan 11, 93	Jan 10, 94	342,217
107	223	Feb 11, 93	Feb 10, 94	287,720
108	33	Mar 17, 93	Mar 16, 94	309,401
109	136	May 12, 93	May 11, 94	175,841
Total:	1152			2,496,433

It should be noted that the PILs are only valid for one year from the date of issuance of each PIL. The above table also summarizes the PIL priority that should be followed in expediting the execution of the Work Orders. As an example, PIL 97 expiration date is August 15, 1993. After that date no reimbursement will be made by USAID based on this PIL.

cc: Javid Akhtar, Member Power, WAPDA
John D Kerr
S M A Bokhari
M S Qureshi
Meraj Ahmed
Ishaque Khan
Chairmen AEBs
A H Naseem
Umar H Khan

TABLE A-1

Execution of PIGs USALD Program Status 30-06-1993

S.# 1	2 2	Issue Date 3	Value of Nork in Rs	Value of Work in \$	PIL Amount in Rs.	Izch Rate	PIG Amount in \$	Material Set-off Ra.	Material Set-off \$	F of NOs	NO Capitd 12	InComp 100s	Certified Amount in \$ 14	Certified Amount in Ro 15	Balance Amount in Re 15
				·								**-**			
1	12	03/06/88	6,630,279	379,524	4,641,195	17.47	265,667	0	0	13	13	0	265,667	4,641,195	Đ
2	47	06/08/88	16,734,072	947,033		17.67	662,923		0	13	13	0	662,923	11.713.850	0
3	49	05/30/88	3,774,082	211,191		17.81	147,038		Ō	5	5	0	147.838	2.641.857	Ġ
4	73	07/25/90	37,064,916	1,723,950		21.50	1,207,000	Ó	Ó	6	6	0	1,207,000	25,945,441	Ö
5	364	08/23/87	17,672,387	1,014,468		17.42	153,487	9,696,932	556,655	10	10	Û	153,487	2,673,739	Ó
6	37	10/25/87	100.988	5,777	15,165	17.46	868	55,527	3,177	1	1	0	. 868	15,165	0
7		01/12/88	49,683,554	2,858,662	7,196,002	17.38	414,040	27,582,639	1,587,033	43	43	0	414,040	7,196,002	0
В	41	03/06/88	5,315,653	304,971	788,024	17,43	45,211	2,932,934	168,269	52	52	0	15,211	788,021	Ō
8	13	03/14/88	1,158,875	66,335	167,390	17.47	9,582	643,822	36,853	19	19	0	9,582	167,393	0 .
10	- 44	03/30/88	5,842,427	511,873	1.574,798	17.47	90,143	4,684,901	268,168	16	16	0	90,143	1,574,797	0
11	464	05/10/68	18,938,876	1,080,986	2,476,616	17.52	141,359	10,780,597	615,331	73	73	0	141,359	2,476,593	0
12	50	06/30/88	1,751,946	98,868	253,054	17.72	14,281	973,308	54,927	16	16	0	14,281	253,057	0 1
13	53	11/02/88	13,905,799	767,428	1,703,435	18.12	94,000	8,030,624	443, 191	18	18	0	94,000	1,703,438	0
- 14	54	12/04/88	2,316,824	126,120	334,650	18.37	18,217	1,287,127	70,067	28	28	8	18,217	331,656	0 .
15	64	08/30/89	12,526,758	599,366	1,716,714	20.90	82,139	1,716,714	82,139	10	10	0	82,139	1,716,715	0 1
16	68≉	12/04/89	36,090,109	1,718,577	4,360,027	21.00	207,620	20,903,050	995,383	34	34	0	207,620	4,360,031	0
17	72*	07/24/90	5,704,912	271,662	1,063,162	21.00	50,627	2,930,279	139,537	14	14	Q	50,627	1.063.158	0 (
18	80*	12/11/90	914,243	{3,535	132,857	21.00	6,327	507,115	24,148	- (- (0	6,327	132,856	0 ;
19		02/19/91	1,668,286	212,195	814,094	22.00	37,005	2,453,707	111,532	12	12	Q	37,005	814.094	S
20	82		5.793,604	246,536	1.102.408	23,50	47,000	2,953,116	125.665	15	15	Ö	47.000	1,102,403	ò
21	88	01/22/92	124,967,485	5.100.714		24.50	910,000	65.090.425	2,656,752	104	101	j	853,615	20,906,579	1.410.236
22	93	05/25/92	10.637.626	425,505	1.656,203	25,00	66,248	5,790,137	231.605	8	ß	o o	65.248	1,656,203	0
23	98	08/17/92	10,428,047	417,122	1,728,397	25.00	69,000	5,571,236	222,849	10	9	i	48,919	1,222,975	505,422
		TOTAL =	395,721,750	19,132,426	97,015,893		4,740,582	174,584,190	8,393,283	524	520	4	1,661,116	95,100,223	1,915,658

Explanatory Notes

- 1. The exchange rate shown in column 7 is the exchange rate prevailing on the Pil issuance date.
- 2. The dollar PIL amount shown in column 8 is the original or revised earmarked/committed amount, and is rounded-off, therefore, not an exact conversion.
- * Shows those Pile that have been smended. These Pile now include the revised number of Work Orders and the revised earmarked/committed amounts.

D:\ELR-SS\T-A1.WE1

TABLE A-II

Pending Work Orders USAID Program Status 30-06-1993

Sr. No.	A.E.B.	W.O. #	Name of the Work	PIL #	Total Est'ed Cost	Re imble Cost	REMARKS
					Rø.	\$	igan gana daga danga anama anama kanan gana anama anama anama anama anama anama anama anama anama anama anama
1	Islamabad	9205010	Kunjah	98	3,362,976	20,216	
					ang saga gapi dahi sada dan gapi pencahan masa saga 200 mag dari	بار دور داد ساه داد که مند دور کا وجو دو دور داد ساه داد که دور دور دور کا وجو	
				TOTAL =	3,362,976	20,216	

TABLE B-I

Execution of PILs ADB Program Status 30-06-1993

5. \$ 1	PIL 1	Issue Date 3	Value of Nork in Rs	Value of Work in \$ 5	PIL Amount in Rs.	Exch Rate	PIL Amount in \$	f of MOs	WO Cmpltd 10	InComp WOs 11	Certified Amount in \$ 12	Certified Amount in Rs 13	Balance Amount in Rs 14
1	85	07/21/91	26,715,618	1,105,779	4,589,585	24.16	190,000	50	50	0	189,966	4,589,579	}
2	80	02/25/92	22,086,825	907,429	3,497,425	24.34	144,000	65	60	5	136,701	3,327,302	170,123
3	94	06/10/92	123,363,984	4,938,510	21,912,789	24.98	877,000	162	154	8	830,988	20,758,080	1,154,708
4	97	08/16/92	10,496,970	419,878	3,867,681	25.00	155,000	. 71	7	64	5,052	126,300	3,741,381
5	100	10/29/92	73,333,362	2,933,334	12,778,371	25.00	511,500	137	115	22	359,798	8,994,950	3,783,421
6	101	11/23/92	64,744,946	2,589,798	11,177,777	25.00	447,500	100	81	19	318,576	7,964,400	3,213,377
7	103	12/15/92	40,209,568	1,576,846	15,531,587	25.50	621,500	375	85	290	125,896	3,210,348	12,321,239
8	104	12/15/92	20,121,018	800,825	7,534,216	25.50	301,500	- 183	41	142	52,253	1,332,452	6,201,765
9	105	01/12/93	53,241,244	2,087,892	9,369,140	25.50	367,417	76	53	23	217,563	5,547,857	3,821,284
10	106	01/12/93	25,799,439	1,050,958	9,934,881	25.50	389,603	212	26	186	47,388	1,208,394	8,726,487
11	107	02/11/93	24,823,366	973,465	8,479,143	25.50	332,515	249	26	223	44,800	1,142,400	7,336,743
12	108	03/17/93	81,802,506	3,146,250	14,244,093	26.00	547,850	82	49	33	238,449	6,199,674	8,044,419
13	109	05/12/93	13,275,743	500,971	4,774,879	26.50	180,184	139	. 3	136	4,345	110,798	4,664,082
		TOTAL =	581,314,619	23,031,937	127,691,567		5,065,570	1,901	750	1,151	2,571,775	64,512,533	63,179,028

Explanatory Motes

- 1. The exchange rate shown in column 7 is the exchange rate prevailing on the Pib issuance date.
- 2. The dollar PIL amount shown in column 8 is the original or revised earmarked/committed amount, and is rounded-off, therefore, not an exact conversion.

WORK ORDERS PENDING WITH AREA ELECTRICITY BOARD FAISALABAD

TABLE B-II

Pending Work Orders Under ADB Status 30-06-1993

SR. NO.	A.E.B.	FEEDER / LOCATION	w.o.no.	PIL#	TOTAL EST'TED COST (RS)	REIM'ABLE COST (\$)
	· · · · · · · · · · · · · · · · · · ·	HT WORK ORDERS			حقوق المحالة المحالة المحالة المحالة المحالة المحالة المحالة المحالة المحالة المحالة المحالة المحالة المحالة ا	
1	FAISALABAD	CITY FEEDER	92033016	105	991,970	6,487
2	FAISALABAD	MOUCH-MIANWALI	91033040	105	225,526	1,285
. 3	FAISALABAD	PIR SALAHUDDIN	91033067	105	2,175,127	12,434
4	FAISALABAD	MIANWALI-I	90033031	100	264,653	1,771
5	FAISALABAD	N.C.C.	90033037	100	184,618	1,072
6	FAISALABAD	SERTAJ	90033046	100	139,530	812
7	FAISALABAD	JANDAN WALA	91033056	100	351,595	2,744
8	FAISALABAD	BEHAL	91033015	100	203,167	1.484
9	FAISALABAD	JALAL ABAD	90033050	100	231,839	1,348
10	FAISALABAD	PANSARA/GOJRA	91033064	100	998,871	6,024
11	FAISALABAD	MAQBOOL ROAD	90033032	100	817,193	6,067
12	FAISALABAD	DAUD KHEL	91033003	100	780,974	5,206
13	FAISALABAD	KAMALIA CITY	91033054	100	487,471	3,578
14	FAISALABAD	ESSA KHEL	91033002	100	2,667,068	20,100
	• .		TOTAL	= .	10,519,601	70,410

TABLE B-II

Pending Work Orders Under ADB Status 30-06-1993

SR. NO.	A.E.B.	FEEDER / LOCATION	W.O.NO.	PIL#	TOTAL EST'TED COST (RS)	REIM'ABLE COST (\$)
		LT WORK ORDERS				
	FAISALABAD	SCHOOL WEAVER CLY	92030800	109	6,339	36
	FAISALABAD	CHAK NO.279/R.B.	91030777	109	61,128	1,450
	FAISALABAD	GRAVE YARD FAIZABAD	91030714	109	310,900	4,356
	FAISALABAD	CHUHR MAJRA	91030713	109	193,928	2,257
	FAISALABAD	BUDHOO WALA	92030802	109	17,581	102
	FAISALABAD	CHAK NO.188/R.B.	92030812	109	157,352	
	FAISALABAD	SUMMANRI RD NR KING		109	13,528	79
	FAISALABAD	DOGER BASTI	92030853	109	88,600	504
	FAISALABAD	B-BLOCK P/CLY NO.1	92030854	109		419
	FAISALABAD	B-BLOCK F/CLY NO.1	92030856	109	49,581	978
	FAISALABAD FAISALABAD	C-BLOCK P/CLY ST. NO.4 KUCHARY BAZAR	92030857	109	83,503 18,160	1.365
	FAISALABAD	MUNSHI MOH. KOTWALI RD	92030939 92031069	109 109	10,100	147
	FAISALABAD	JHANG BAZAR	92030887	109	27,920	
	FAISALABAD	SHADMAN RD MOH.M/ABAD	92030881	109	24,510	
	FAISALABAD	SHADMAN RD M/OIL MILL		109	120,745 64,291	
	FAISALABAD	CHAK NO.66/G.B.	92030920	109	71,504	1,321 1,186
	FAISALABAD	MUSLIM BAZAR	92030863	109	172,983	2.088
	FAISALABAD	LATIF CHOWK	91030277	109	152,275	1.777
	FAISALABAD	CANAL RD.	91030231	109	78,333	
	FAISALABAD	SATTELITE TOWN D-BLOCK	91030403	109	69,791	469
	FAISALABAD	ADDA M/WALA	91030232	109	68,433	553 ·
	FAISALABAD	TAJ COLONY ST. NO.4	91030213	109	149,849	
	FAISALABAD	CHAK NO.333/G.B.	91030258	109	105,150	823
	FAISALABAD	CHAK NO.254/J.B.	91030222	109		777
	FAISALABAD	CHAK NO.277/J.B.	91030236	109	104,031	
	FAISALABAD	SULTANI CHOWK			160,694	2,611
			91030201	109	111,112	649
	FAISALABAD FAISALABAD	CISTIAN CHOWK	91030265	109	154,090	
	FAISALABAD	MOH JAMIL ROAD	91030270	109	33,372	264
	FAISALABAD	MAIN BAZAR NASIR ROAD CHAK NO.345/53 GOJRA	91030274	109	64,880 83,813	
	FAISALABAD	BALAL CHOWK	91030247 91030260	109 109	26,029	•
	FAISALABAD		91030263	109	54,802	187 407
	FAISALABAD	CHAK NO.661/2 G.B.	91030259	109	98,485	824
	FAISALABAD	TALIB LATHE MACHINE	91030236		72,674	1,291
	FAISALABAD	W-BLOCK STREET NO.12	91030244	109	173,354	2.285
	FAISALABAD	T/WELL GROUP NO.2	91030226	109	30,551	182
	FAISALABAD	CHAK NO.122/J.B.	91030242	109	94,321	1,665
	FA1SALABAD	MOH. BALWANT PURA	91030235	109	84,275	1,331
	FAISALABAD	CHAK ABBU WALA	91030448	109	224,860	2.527
	FAISALABAD	CHAK NO.353/J.B.	91030249	109	154,289	2,077
	FAISALABAD	CHINIOT RD NR S/OFF.	91030581	109	77,826	1,436
	FAISALABAD	MOUZA SATIANA	91030578	109	106,364	857.
	FAISALABAD	B-BLOCK P/CLY	91030507	109	74,728	1,181
	FAISALABAD	MUSLIM TOWN NO.1	92030523	109	105,912	1,621
	FAISALABAD	PANSARA ROAD	91030458	109	161,794	2,143
	FAISALABAD	GHAZI ABAD JHANG	91030680	109	196,398	2,472
	FAISALABAD	CHAK NO.8/J.B.	91030630	109	13,835	117

TABLE B-II

Pending Work Orders Under ADB
Status 30-06-1993

		•				
SR.	A 17 17	EPETITED A TOCKETTON	61 0 110	777.4	TOTAL EST TED	REIM'ABLE
NO.	A.E.B.	FEEDER / LOCATION	W.O.NO.	PIL#		
,		LT WORK ORDERS				
49	FAISALABAD	MOHALLAH MEHADI GOJRA	91030281	109	102,855	1.672
50	FAISALABAD	ST.NO.5 MAHMOOD ABAD	91030284		91,818	1.551
51	FAISALABAD	CHAK NO.423/J.B.	91030288	109	272,275	2,960
52	FAISALABAD	MOH H/PURA CH.214/RB	91030294	109	51,814	1,226
53	FAISALABAD	near makki mosque	91030296	109	39,628	275
54	FAISALABAD	NEAR PARK FAIZ ABAD	91030297	109	56,686	
	FAISALABAD	SHADAB CLY	91030300	109	29,049	213
56	FAISALABAD	JHANG BAZAR REGAL CHOWK	91030303	109	137,789	213 2,589
57	FAISALABAD	NR BOYS P/S CH.739/GB	91030310	109	21,680	181
58	FAISALABAD	NR ANWAR MASJID A-BLOCK	91030312	109	78,780	1,339
59	FAISALABAD	MADINA CHOWK G.M.ABAD	91030349	109	117,578	1,796
60	FAISALABAD	CHAK NO.66/J.B.	90030096	109	63,042	1,233
61	FAISALABAD	MAIN BAZAR TAJ CLY	91030214	109	63,042 193,067	2,358
62	FAISALABAD	CHABHIAN WALA CHOWK	91030149	109	157.590	2.019
63	FAISALABAD	MUSLIM TOWN	91030706	109	38,701	. 244
64	FAISALABAD	BILAL CHOWK	91030546	109	22,650	160
65	FAISALABAD	AL-FATEH FEEDS SKP RD	90030001	109	7,364	
66	FAISALABAD	MADINA ABAD	91030172	109	62,213	407
67	FAISALABAD	NR NAUSHAI C/BASTI ARIAN	91030196	109	150,621	1.814
68	FAISALABAD	PUBLIC SILK FACTORY	90030012	109	99,420	1,695
69	FAISALABAD	GOLE KARIANA SKP RD	90030002	109	5,747	
70	FAISALABAD	DILDAR CHOWK D-BLOCK	91030146	109	80,485	
	FAISALABAD	MASJID CHUHAR MAJRA	91030182	109	74,375	1,317
	FAISALABAD	MAIN RD DIJKOT RD	91030139	109	81,860 53,343 88,624	1,428
	FAISALABAD	YOUSAF SHAH RD JHANG	90030108	109	53,343	405
	FAISALABAD	GALI MC BANK	91030128	109	88,624	610
	FAISALABAD	1QBAL CLY 3.5 M/SCHEME	91030124	109		
	FAISALABAD	NR TEHSIL JHANG SADDAR	90030107	109	123,556	1,971
	FAISALABAD	MOH SAMAN ABAD JHANG	90030110	109	111,270	1,716
	FAISALABAD	BAZAR NO.1 RAZABAD	91030173	109	53,981 187,140 39,381	383
	FAISALABAD	syed wala town J/wala	91030514	109	187,140	1,423
	FAISALABAD	MOH GAZIA ABAD	91030330	109	39,381	322
	FAISALABAD	HAKEEM JALANI BLCK NO.8	90030119	109	218,000	2,744
	FAISALABAD	LINE S.NO.8 KHALID ABAD	90030104	109	22,457	
	FAISALABAD	CHANIB SIZING ST NO.16	90030105	109	37,362	308
84	FAISALABAD	SADDAR CHOWK 66/J.B.	90030097	109	58,882	518
85	FAISALABAD	Masjid Haji Gulab Bhera	90030085	109	67,092	533
86	FAISALABAD	ST NO.2 KHALID ABAD	90030065	109	11,054	64
87	FAISALABAD	NR O/O ASAD-UR-REHMAN	90030056	109	64,880	1,492
88	FAISALABAD	ATB UNIQUE P/SCHOOL	90030082	109	70,572	573
89	FAISALABAD	MOH. MUSHKI SHAH	90030061	109	100,434	841
90	FAISALABAD	RAJHBA RD FAIZI ST 20	91030308	107	17,119	143
91	FAISALABAD	CHAK 279/RB GM ABAD	91030364	107	137,718	1,974
	FAISALABAD	MOH KACHA B/CHAMAN BZR	91030450	107	170,275	2,423
	FAISALABAD	MOZA AHMAD NAGAR	91030344	107	349,830	3,706
	FAISALABAD	MOH. BAKSHI PARK	80030101	107	289,080	3,458
	FAISALABAD	FAIZ ABAD	91030616	107	251,052	5,013
	FAISALABAD	CHAK NO.208/R.B.	91030476	107	61,033	1,162
			J =	,	,000	-,

TABLE B-II

Pending Work Orders Under ADB
Status 30-06-1993

		and the second s				
SR. NO.		FEEDER / LOCATION	W.O.NO.	PIL#	TOTAL EST'TED COST (RS)	REIM'ABLE COST (\$)
		LT WORK ORDERS				
97	7 FAISALABAD	VILL HUSSAIN KHAN WALA	91030368	107	61,487	523
	B FAISALABAD	MOH. SADDAL BHAKKAR	91030497	107	102,132	857
86	FAISALABAD	SHAHID SHAHEED RD S/KOT	91030380	107	116,329	1.814
) FAISALABAD	MAJADADI MASJID FAIZABAD	91030211	107	20,760	156
	L FAISALABAD	NR K.NO.4	91030133	107	48,159	284
	? FAISALABAD	MOH. MUNIR ABAD	91030617	107	110,035	1,557
	FAISALABAD	MAIN RD D-TYPE CLY	9103272	107	28,320	181
	FAISALABAD	TA PATHA MANDI	91030561	107	85,057	674
	FAISALABAD	TANDLIANWALA RD	91030183	107	106,042	1.839
	FAISALABAD	DELUX HOSIERY JHANG RD	91030359	107	22,246	136
	FAISALABAD	B-BLOCK NR 612-B	91030264	107	30,935	235
	FAISALABAD	B-BLOCK P/CLY	91030157	107	199,117	
	FAISALABAD	YASEENABAD	9103273	107	9,638	59
	FAISALABAD	HAJKA SHRIF	91030539	107	89,045	681
	FAISALABAD	ARSHAD MARKET	91030190	107	9,024	53
	FAISALABAD	A. BLOCK	91030341	107	81,291	1 478
	FAISALABAD	REHMANIA TRADING J/RD	91030360	107	27,658	172
	FAISALABAD	BLOCK C	91030416	107	13,579	107
	FAISALABAD	IMAM BARGAH AMINFUR BZR	91030421	107	53,867	371
	FAISALABAD	MOH: DAUD NAGAR	91030641	107	31,277	208
	FAISALABAD	MOH. GHREEBABAD	91030352	107	50,750	379
	FAISALABAD	BLOCK C GULBERG	91030207	107	26,088	156
	FAISALABAD	MOH. AKBARABAD	91030282	107	21,808	130
	FAISALABAD	CHAK NO.265/J.B.	91030682	107	133,228	1.918
	FAISALABAD	MOHMADPURA MORE 240 JRW	91030353	- 107	51,892	429
	FAISALABAD	allama farman W/Shop	91030608	107	3,477	21.
	FAISALABAD	ZAFARABAD KACHA CHINIOT	91030649	107	82,357	1,290
	FAISALABAD	ABADI BULLA ZAREEN	91030496	107	219,348	3.302
	FAISALABAD	DOCTOR CHOWK	9103434	107	16,630	108
	FAISALABAD	VILL. SHAH YOUSAF	91030529	107	137,857	1.029
	FAISALABAD	LILLIANI TOWN	91030508	107	30,997	190
	FAISALABAD	C-QUARTER CHOKI RD	91030302	107	8,470	
	FAISALABAD	T.B. HOSPITAL	91030181	107	27,807	168
	FAISALABAD	ST.5 AWAMAI CLY GM ABAD	91030206	107	16,264	95
	FAISALABAD	SAYED WALA TOWN	91030334	107	496,481	5,093
	FAISALABAD	MAIN RD. JAWALA NAGAR	91030166	107	158,623	2,362
	FAISALABAD FAISALABAD	MOUZA K/S/SINGH JHANG S.NO.12 MANSOORABAD	91030379 91030363	107 107	36,248	245
	FAISALABAD	GOLE MOSQUE FAIZABAD	91030210	107	27,860	234
	FAISALABAD	ALLAH KHEL	91033210	107	67,345 46,615	403 950
	FAISALABAD	SALIME PARK	91030398	107	141,234	2.012
	FAISALABAD	MOH. MOHAMDA ABAD	91030350	107	117,140	1,054
	FAISALABAD	NR GROUND GULBERG-B	91030204	107	79,001	485
	FAISALABAD	MUTIAR HOTLE AYUB CLY	91030280	107	34,832	234
	FAISALABAD	KOTWALI RD	91030418	107	46,809	234 276
	FAISALABAD	MADINA FARK	91030416	107	55,293	
	FAISALABAD	GULZAR CHOWK	91030147	107	89,642	357 1,722
	FAISALABAD	T-OFF FAIZ MOHAMMAD	91030595	107	33,846	.204
		THE EARTH ROWS IN MILEY	0.1000000	701	00,030	, 204
	the state of the s					

TABLE B-II

Pending Work Orders Under ADB
Status 30-06-1993

SR.	A E D	FEEDER / LOCATION	ti o No	ntt#	TOTAL EST'TED	REIM'ABLE
NO.	A.E.B.		W.O.NO.		COST (RS)	COST (\$)
	-	LT WORK ORDERS				
1.45	FAISALABAD	CHAK BAKHOWALA	91030455	107	61,987	1,148
	FAISALABAD	MUNER KHAN PEPSI	91030140	107	20,531	136
	FAISALABAD	CHAK NO.48/J.B.	91030600	107	55,802	450
	FAISALABAD	RAILWAY MAIN GATE	91030678	107	10,078	
	FAISALABAD	SHABNIM CINEMA	91030351	107	8,450	62 52
	FAISALABAD	GOLE GHEE WALA JHANG BZR	91030384	107	29,015	171
	FAISALABAD	BACK SIDE FARS	91030240	107	21,635	152
	FAISALABAD	MUSTAQ INDUSTRY 2	91030326	107	8,094	
		BLOCK A			0,084	69 67
	FAISALABAD		91030415	107	15,754	97
	FAISALABAD	TAJ CLY	91030215	107	40,007	
	FAISALABAD	ALHAJ MASJID	91030174	107	73,019	463
	FAISALABAD	A-BLOCK WASA OFFICE	91030221	107	41,203	
	FAISALABAD	CHAK NO.200/G.B.	91030142	107	45,408	991
	FAISALABAD	GULBERG-A	91030331	107	31,020	185
	FAISALABAD	PENSARA RD KACHA GOJRA		107	171,755	
	FAISALABAD	BLOCK-B P/CLY	91030224		21,226	
	FAISALABAD	MOSQUE CHUHAR	91030152	107	109,271	1,837
	FAISALABAD	MOITI MOSQUE JHANG BZR	91030216	107	21,124	166
	FAISALABAD	MUSLIM BZR B/NO.12-18	91030200	107	50,634 88,827	1,268 1,995
	FAISALABAD	MONTOGOMERY BAZAR	91030306	107	00,02 <i>1</i>	1.995
	FAISALABAD	DANA PURE G.M. ABAD	91030278	107	66,760	
	FAISALABAD	WARD NO. 8 & 9	91030409	107	54,070	
	FAISALABAD	RAJA CHOWK	91030175	107	44,992	270
	FAISALABAD	CHAK NO.232/R.B.	91030545	107	64,168	556
	FAISALABAD	JATTAN WALA CHOWK S/BZR	91030324	107	245,607	2,649
	FAISALABAD	CHAK NO.240	91030254	107	59,896 16,310	1,141
	FAISALABAD	JHANG BAZAR	91030316	107	16,310	96
	FAISALABAD	TUBEWELL NO.60 & 48	91030179	107	19,628	
	FAISALABAD	ALAF SANI CHOWK	91030429	107	132,539	· ·
	FAISALABAD	TALI WALI	91030112	107	70,699	435
	FAISALABAD	A BLOCK G.M. ABAD	91030148	107	35,731	214
	FAISALABAD	MOH. S'N BHABRAN CITY	91030471	107	41,297	355
	FAISALABAD	WARD NO.8 PACCA RLY RD	90030074	107		2,812
	FAISALABAD	MOH.JOURA FAC.	91030257	107	13,190	81
	FAISALABAD	CHAK KAKI NALI SHORKOT	91030673	107	153,597	2,094
	FAISALABAD	MAIN BAZAR GOJRA	91030189	107	37,162	367
	FAISALABAD	MAIN RD AMIN ABAD	91030167	107	79,423	1.441
-	FAISALABAD	GOLE CHOWK D-TYPE CLY	91030535	107	41,724	253
	FAISALABAD	D-TYPE RD BATALA CLY	91030227	107	21,579	. 132
	FAISALABAD	CHAK NO.329	91030187	107	68,618	1.104
185	FAISALABAD	INSAR PURA	91030397	107	13,963	143
186	FAISALABAD	CHAK 203/GB SAMMUNDARI	91030389	107	101,325	1,536
187	FAISALABAD	MOH KHANI WALA	91030642	107	53,466	480
	FAISALABAD	RAJA CHOWK P-CLY NO.2	91030370	107	14,994	111
	FAISALABAD	MOHANMADI CLY	91030558	107	215,104	1,852
	FAISALABAD	SAYEED PARK	91030484	107	107,723	1.526
	FAISALABAD	A/BLOCK WATER TANKY	91030664	107	182,992	2,571
	FAISALABAD	NR MPA HOUSE	91030291	107	688,712	6,929
100		THE THE HOUSE	CIVOVAGI	AU1	VUU, 114 -	0,040

TABLE B-II

Pending Work Orders Under ADB Status 30-06-1993

SR.					TOTAL EST'TED	REIM'ABLE
NO.	A.E.B.	FEEDER / LOCATION	W.O.NO.	PIL#	COST (RS)	COST (\$)
		LT WORK ORDERS			محمد همد خانده خانون وبين لهمد جديد جديد المحمد المحمد المحمد المحمد المحمد المحمد المحمد المحمد المحمد المحمد -	and the state of t
193	FAISALABAD	AFGHAN ABAD	91030625	107	103,153	799
	FAISALABAD	IMAM BARGAH RD	91030194	107	96,541	1,705
195	FAISALABAD	MANZOOR HAYAT CLY	91030572	107	71,101	558
196	FAISALABAD	ZABRIA MOSQUE	91030165	107	20,527	123
197	FAISALABAD	IJAZ TOWN NR GANDA NALA	91030329	107	100,296	1,616
198	FAISALABAD	STREET NO.7	91030208	107	27,111	162
	FAISALABAD	TAJ CLY	91030437	. 107	92,366	1,405
	FAISALABAD	MAIN BAZAR T.T.SINGH	91030322	107	99,659	1.858
	FAISALABAD	ZAIN FUR	91030405	107	149,671	
	FAISALABAD	CHAK NO.275 JB	91030784	107	142,213	1,712
	FAISALABAD	TEZAB RD NEAR 5-D	91030677	107	21,854	152
	FAISALABAD	AKBAR MASJID	91030317	107	111,216	1,833
	FAISALABAD	CHAK NO.190/R.B.	91030377	107	202,407	2,234
	FAISALABAD	CHANDNI CHOWK SAMANABAD	91030301	106	34,701	244
	FAISALABAD	GHARIBABAD PIPLAN MIANWALI	91030354	106	388,622	4,251
	FAISALABAD	NR TOFAN SOAP FACTORY	80030098	106	16,557	140
209	FAISALABAD	CHAK 52/GB GOJRA	91030250	106	401,191	4,332
210	FAISALABAD	SARMETST KHEL MIANWALI	90030102	106	98,760	747
211	FAISALABAD	CHAK 364/JB GOJRA	91030191	106	55,197	1.094
212	FAISALABAD	SCARP T/W GROUP 7 J'WALA	91030253	106	64,107	543
213	FAISALABAD	CHAK 467/GB SAMMUNDARI	91030314	106	41,711	987
214	FAISALABAD	CHOWK SOOTAR MANDI M/BAZAR	91030228	106	88,253	1,974
215	FAISALABAD	52-JB MULLANPUR FBD	91030482	106	138,924	2,912
216	FAISALABAD	PUNG JHARAN NASHAIB D'KHAN	91030295	106	84,743	1,548
217	FAISALABAD	CHIBBAN CHIBBAN ROAD	91030386	106	59,622	520
218	FAISALABAD	N/ROAD MGATE J/CLY	91030378	106		2,333
219	FAISALABAD	KULIAN SHAHPUR SARGODHA	90030114	106	164,893	2,666
220	FAISALABAD	MOH: NASIRABAD MAIN BAZAR	91030238	106	45,831	1,032
	FAISALABAD	CHAK NO. 133/S.B.	91030319	106	67,724	1,566
222	FAISALABAD	HAMID CHOWK D-BLOCK	91030729	106	13,479	114
	FAISALABAD	CHAK NO.152 SHAH JEWNA	91030503	106	51,889	1,275
224	FAISALABAD	KATCHA RLY RD JHANG	90030086	106	399,175	4,419
225	FAISALABAD	ST NO.5-9 AFGHANABAD	91030426	106	76,119	1,437
226	FAISALABAD	MUSLIM BAZAR B/19-2 SRG	91030134	106	85,402	1,732
227	FAISALABAD	CHAK 67/JB NAZIMABAD	91030357	106	29,919	176
228	FAISALABAD	DARUL FAZAL	90030062	106	224,300	2,754
	FAISALABAD	NR PAKISTAN TYRE CO.FBD	91030356	106	7,878	48
	FAISALABAD	SHADAB COLONY FBD	91030332	106	9,200	55
	FAISALABAD	ALI PARK PEOPLES COL	91030414	106	21,017	174
	FAISALABAD		91030144	106	86,884	1,557
	FAISALABAD	NOOR COL SILLAN WALI SRG	91030318	106	55,323	1,144
234	FAISALABAD		91030266	106	95,683	1,757
	FAISALABAD		91030145	106	27,305	163
	FAISALABAD		90030071	106	96,169	816
	FAISALABAD		90030095	106	8,312	48
	FAISALABAD	· ·	91030271	106	135,751	1.747
	FAISALABAD	NR.SINGA WALA (NOSHAHI CEN)		106	140,213	2.004
	FAISALABAD	_	90030063	106	252,196	3,129
		VIDER AND WE VIDER WOULD	~~~~~~	100	2029 200	0.120

TABLE B-II

:	SR. NO.	A.E.B.	FEEDER / LOCATION	W.O.NO.	bir#	TOTAL EST'TED COST (RS)	REIM ABLE COST (\$)
			LT WORK ORDERS				
	241	FAISALABAD	CHAK 58/JB G M ABAD	91030509	106	145,687	1,934
		FAISALABAD	CHAK 41/GB(JUGDAY) GOJRA	91030248	106	113,885	1,607
		FAISALABAD	HIGHWAY BRIDGE ISLAMPURA	91030442	106	65,031	1,551
		FAISALABAD	DR. ARSHAID BHOWANA CHINIOT		106	89.877	
	245	FAISALABAD	SARVER COL 298 RD GOJRA	91030234	106	69.816	637
	246	FAISALABAD	MOH: NAWAN KOT SARGODHA	90030118	106	125,904	1,724
	247	FAISALABAD	ST. NO.7 PARTAB NAGAR	90030111	106	223,806	1,866
	248	FAISALABAD	GOAL CHOWK D-TYPE COL	9103333	103	15,874	94
	249	FAISALABAD	DIGRAN WAN RD P/CLY	9003087	103	12,114	74
	250	FAISALABAD	DIGRAN WALA RD P/CLY	9003078	103	20,428	145
	251	FAISALABAD	FAROOQIA MOSQUE D-T CLY	91030275	103	32,916	221
	252	FAISALABAD	CHOWK FACTORY A. SARGODHA	90030080	103	54,884	564
	253	FAISALABAD	MOH EIDGAH S'LI BHAKKAR	9103192	103	130,593	1,990
	254	FAISALABAD	KHIZERABAD K'N MIANWALI	9103361	103	87,770	1,357
	255	FAISALABAD	BASTI ESAIAN K.F S/GODHA	90030117	103	182,539	2,539
	256	FAISALABAD	CHAK NO. 248 RB	9103470	103	107,593	1,727
	257	FAISALABAD	NEW ABADI NORTH QKB	91030460	103	99,509	1,658
	258	FAISALABAD	AT CHAK NO. 240 GB	9103373	103	10,478	103
	259	FAISALABAD	CHUNGI NO.12 SARGODHA	9003079	103	25,553	232
	260	FAISALABAD	BLOCK 2 SARGODHA	9103130	103	79,089	1,657
	261	FAISALABAD	HASEEB SHAHEED COL P/CLY	9203849	103	92,811	1,796
	262.	FAISALABAD	VILLAGE DHERMA	9003120	103	13,060	75
	.*	• · · · · · · · · · · · · · · · · · · ·		TOTAL	=	23,338,508	297,728

WORK ORDERS PENDING WITH AREA ELECTRICITY BOARD GUJRANWALA

TABLE B-II

SR. NO.	A.E.B.	FEEDER / LOCATION	w.o.no.	PIL#	TOTAL EST'TED COST (RS)	REIM ABLE
	ه شده حمل چین وجی بست ملت کا چاک پین بده مده	HT WORK ORDERS	19 740 Main dies des este also Mills dies esse esse, aus	- Trob. wiesk anno se augs piet	بعد جود جای شده ای <u>ن سید بین</u> و پیره جای شدر بینو بیده شده شد.	
1	. GUJRANWALA	FAROOQ GANJ- GRW	92020042	108	434,128	2,762
2	GUJRANWALA	SHAHKOT CITY	93020025	108	393,116	3,874
3	GUJRANWALA	MES SKT CANTT	93020028	108	647,498	4,499
. 4	GUJRANWALA	KOTLI LOHARAN EAST	92020048	108	920,405	6,734
5	GUJRANWALA	SCARF-2/66KV SHARQFUR	92020038	108	616,724	3.978
6	GUJRANWALA	SIE-1,2 & FATEH GARH	92020052	105	149,211	1,076
.7	GUJRANWALA	SADIQABAD NAROWAL	91020010	105	387,787	2,347
8	GUJRANWALA	MOHAMMAD PURA	93020021	105	958,672	6,243
9	GUJRANWALA	BAGHBAN PURA	92020041		867,970	5,587
	GUJRANWALA	PUNJAB FDR 5KP	92020053	105	859,244	6,045
	GUJRANWALA		92020036		501,182	3,397
	GUJRANWALA		93020012	105	566,189	3,844
	GUJRANWALA		92020054	105	1,209,522	8,036
	GUJRANWALA		92020039		1,426,334	9,664
	GUJRANWALA	MOR KHUNDA MANGTAWALA	92020057	105	2,428,164	17,639
	GUJRANWALA	MURIDKAY	92020055	105	751,359	5.046
	GUJRANWALA	KOT NAINA	93020022	105	1,972,724	13,930
	GUJRANWALA	SIE-2/132 KV GRW	92020050	105	684,139	4,255
19	GUJRANWALA	SIE-2/132-KV COLLEGE RD	93020008	105	1,577,078	10,442
20	GUJRANWALA	SKP ROAD	92020056	105	1,168,492	8,333
21	GUJRANWALA	SCARP-54	9002036	100	160,300	1,060
22	GUJRANWALA	C-5	90-2032	100	1,832,314	12,765
23	GUJRANWALA	- G-102	90-2053	100	2,573,409	18,404
24	GUJRANWALA	F-7 & F-8	91-2021	100	1,449,581	9,265
25	GUJRANWALA	JASSAR	9002057	94	257,331	1,637
26	GUJRANWALA	MANGIAN	9002062	94	834,314	6,137
27	i i	CITY-2	9002064	94	326,038	2,006
_	GUJRANWALA	MUZAFFARPUR	9002058	94	1,614,385	11,248
			TOTAL	<u>.</u>	27,567,611	190,254

SR.	A.E.B.	FEEDER / LOCATION	W.O.NO.	PIL#	TOTAL EST TED COST (RS)	REIM ABLE COST (\$)
		LT WORK ORDERS				
1	GUJRANWALA	BIDDIQUE SADIQ CLY SKP	90020273	109	24,020	198
	GUJRANWALA	MOH. EID GHAH WARBURTON	90020354	109	406,424	4,260
	GUJRANWALA	BHAGHTERA	90020244	109	110,057	800
	GUJRANWALA	OPP.ALLAMA IQBAL HOSPITAL	90020024	109	171,526	2,078
5	GUJRANWALA	RANG FURA NALA AIK	90020021	109	42,344	281
6	GUJRANWALA	SHABAZ CLY CHAH RAGGIAN	90020023	109	171,925	2,544
	GUJRANWALA	NAI ABADI MOH.ALI FURA	90020116	109	35,937	266
	GUJRANWALA	TALVARA MUCHLLAN	90020271	109	117,871	
	GUJRANWALA	VILLAGE LADHAY WALA	90020406	109	59,901	
	GUJRANWALA	TIBBAH HAIDER FARK	90020102	109	73,732	1,430
	GUJRANWALA	GARDEN TOWN SKP	90020290	109	23,058	159
	GUJRANWALA	CHANDALI RD KAMOKE	92021478	109	65,151	1,495
	GUJRANWALA	BAKAR MANDI SKP RD	91020445	109	98,780	1,985
	GUJRANWALA	VILL HAFAT MUDDER	90020266	109	134,286	2,009
	GUJRANWALA	VILL MALIK WARBURTON	90020234	109	115,940	1,440
	GUJRANWALA	LARRY ADDA SKP	90020530	109	50,248	1,004
	GUJRANWALA	RAKH KIKRAN	9002144	109	223,894	
	GUJRANWALA	SAEED PLAZA QILA CHAND	90020311	109	6,936	
	GUJRANWALA		90020131	109	123,873	
	GUJRANWALA	VILL. CHRIND	91020297	109	167,093	
	GUJRANWALA	VILL JODIWALI KALAN	92020799	109	73,078	1,424
	GUJRANWALA	VILL HARAR SKT	90020020	109	100,427	1.634
	GUJRANWALA	KACHA SHAHAB RD NR DARBAR		109	266,773	3.035
	GUJRANWALA	VILL CHOBRA PASRUR	91020471	109	81,256	1,513
	GUJRANWALA	CHEEMA RICE MILLS DASKA	90020303	109	116,405	
	GUJRANWALA	KANCHI CHUNGI NO.8 DASKA	91020310	109	49.520	
	GUJRANWALA	DEFENCE RD NR B/PETROL	90020190	109	49,342	
	GUJRANWALA	BAZAR LOHARAN SIALKOT	90020218	109	99,692	
	GUJRANWALA	VILL. KUAKA PADA	90020164	109	79,851	1,305
	GUJRANWALA GUJRANWALA	CIRCULAR RD DASKA	90020198	109	72,051 61,776	1,383
		MOH. BAN WALA DASKA	91020214 90020202	109 109		
	GUJRANWALA GUJRANWALA	NR CHEEMA HOSPITAL MOHALA PAK TOWN KAMOKE	92020747	109	75,599 58,837	
	GUJRANWALA	NEW MODEL TOWN W/COLLEGE	92020615	109	107,812	1,801
	GUJRANWALA	VILL.BEER	91020630	109	169,803	2.196
	GUJRANWALA	MOH. KASHMIRIAN Q.S.SINGH	91020626	109	14,574	2,180 95
	GUJRANWALA	KOTLI LOHARAN EAST	91020624	109	131,282	1.803
	GUJRANWALA	DAOKI KHURD	91020631	109	81,395	1,305
	GUJRANWALA	NR FRINGAZ INDUSTRIES	91020459	109	106,342	2,053
	GUJRANWALA	GALI KHOIWALI Q/ABAD	91020573	109	324,979	3.600
	GUJRANWALA	BHOTH NEAR CHURCH	91020426	109	138,308	1,915
	GUJRANWALA	USMAN PARK D'L RD	91020558	104	43,344	327
	GUJRANWALA	MANGOO TAROO NANKANA	90020220	104	95,615	1,452
	GUJRANWALA	MOHLLAH SHARIF PURA	90020070	104	149,356	2,129
	GUJRANWALA	JILLANI H.NAROWAL	91020542	104	140,859	3.442
	GUJRANWALA	NR CHACHA METAL WORKS	80020118	104	92,235	2,006
	GUJRANWALA	DERA BARKAT VILL.RAJA	90020004	104	21,632	148
	GUJRANWALA	KACHA SHAB ROAD SKT	90020111	104	177,423	2.253
10	are washing the sound		- ~ ~ ~ ~ ~ ~ ~ ~	~~ -	2.,,,,,,,,,,,,,,,,,,,,,,,,,,,,,,,,,,,,,	- 1000

TABLE B-II

SR. NO.	A.E.B.	FEEDER / LOCATION	w.o.no.	PIL#	TOTAL EST-TED COST (RS)	REIM ABLE COST (\$)
		LT WORK ORDERS			, 	
	GUJRANWALA	HASSANPURA M/TOWN SKT	90020088	104	185,339	2.295
	GUJRANWALA	G.T RD CANTT GRW	90020283	104	102,563	1.462
	GUJRANWALA	DERA MEHBAN F'ABAD	90020064	104	5,614	37
	GUJRANWALA	PAKI KOTLI MOH. SOUTH	91020683	104		1.425
	GUJRANWALA	VILLAGE BADDO RATTA	90020226	104	112,835	1.782
	GUJRANWALA	VILLAGE GOJRA	91020515	104	255,093	3.010
	GUJRANWALA	NR MOSQUE G/COLLEGE	90020410	104	66,218	409
	GUJRANWALA	JABBOKI KALAN GRW	91020684	104	83,797	618
	GUJRANWALA	VILLAGE GHUMAN WALA	90020077	104	50,236	1,129
	GUJRANWALA	SLAMAT PURA KHIALI GRW	90020073	104	60,652	1.406
	GUJRANWALA	TIBBA MOHD NAGAR KAMOKI	90020046	104	40,603	885
	GUJRANWALA	CHAK NO. 42 S' HILL	90020259	104	58,427	1,333
	GUJRANWALA	MOH. SHARIFFURA F'ABAD	90020066	104	77,200	1,644
	GUJRANWALA	ASGHAR COLONY GT RD	90020345	104	50,570	1,231
	GUJRANWALA	SHABAZ TOWN SK	91020559	104	59,500	1,080
64	GUJRANWALA	VILLAGE MAHAY CHATTA	90020416	104	45,753	980
65	GUJRANWALA	CHAK NO 46R.B 5 HILL	90020260	104	134,158	1.021
66	GUJRANWALA	KACHA EMINABAD RD	90020346	104	50,571	1.240
67	GUJRANWALA	GALI SHAIKHAN WALI	90020132	104	50,967	1.269
68	GUJRANWALA	RAHIM PUR KACHIAN	90020104	104	78,155	1,495
69	GUJRANWALA	VILL.HUNDAL SKT.	91020699	104	186,082	
70	GUJRANWALA	MUH.REHMATFURA KAMOKE	90020225	104	58,256	1.350
71	GUJRANWALA	ST GHOPRA BLD C/LINE	90020038	104	21,972	156
72	GUJRANWALA	MOH.NAI ABADI K'LOHRAN	90020100	104	101,804	1.555
73	GUJRANWALA	ABAS NAGAR MORE E'ABAD	91020433	104	112,840	1,568
-	GUJRANWALA	MOHAMMAD FURA(K/B)	90020026	104	171,773	2.534
			TOTAL	=	7,521,943	111.650

WORK ORDERS PENDING WITH AREA ELECTRICITY BOARD HYDERABAD

TABLE B-II

SR. NO.	A.E.B.	FEEDER / LOCATION	W.O.NO.	PIL#	TOTAL EST'TED COST (RS)	REIM ABLE COST (\$)
-		LT WORK ORDERS				
1 1	HYDERABAD	MAHAR & ARIAN MOH.	9207590	107	90,908	1,610
	HYDERABAD	SABZI MANDI PIRYALO	91070256	107	102,757	
	HYDERABAD		9107558	107		1,302
	HYDERABAD	N.BANK TANDO ADAM	9107436	107		1,550
	HYDERABAD	AGHA T/SCHOOL SUKKUR			131,434	
	HYDERABAD	VILLAGE MEENA KAMBER	9107497	107	125.913	
	HYDERABAD	B/DISTRICT COUNCIL	9107542	107	188,530	
	HYDERABAD	VILL BER SHARIF KAMBER	9207591	107	49,981	1.050
	HYDERABAD	MISSION RD SUKKUR	91070243	107	73.511	1,248
	HYDERABAD	DOCK TALA MOH.	9107503	107	73,511 117,895	1,942
	TYDERABAD	NUMAISH ROAD OLD SUKKUR		107	85,725	1.690
12 F	IYDERABAD	NATIONAL BANK SUKKUR	90070217	107	72,581	
13 H	HYDERABAD	VILL KHAN MUHAMMAD	9107289	107	103,054	
14 H	IYDERABAD	N-MUHALLAH PIRYALO	91070255	107	115,563	
15 H	IYDERABAD	VILL TANDO SOOMRO	91070344	107	135,149	
16 H	IYDERABAD	QURESHI RD SUKKUR	91070246	107	70,815	1,186
17 H	IYDERABAD	IMAMIA CLY SOCIETY	9107540	107	137,843	2,077
18 H	HYDERABAD	TAKKAR MUHALLAH SUKKUR	9107271	107	76,475	1,636
19 H	HYDERABAD	SABZI MANDI KHAIRFUR	91070252	107	99,777	
20 H	HYDERABAD	L/S OF SHAIKH ZAID CLY	9107501	107	250,483	3,997
	IYDERABAD	VILL. FAZAL TALPUR	9107525	107	132,692	1,663
22 H	IYDERABAD	HIGH SCHOOL HINGORA	91070257	107		2,576
23 H	IYDERABAD 📑	NEAR MICRO WAVE	91070248	107	76,548	1,126
24 H	IYDERABAD	D/COUNCIL RD SANGHAR	9207559	107	76,548 91,781	1,616
25 H	IYDERABAD	KUMBAR PARA SUKKUR	91070240	107	53, 034	1.070
26 H	IYDERABAD	COM. UNIT-6 LATIFABAD	91070269	107	126,236	2,111
27 H	IYDERABAD		9107506	107	128,334	2;022
	IYDERABAD	AFGHAN HOTEL SUKKUR-2	91070241	107	64,651	
	IYDERABAD		91070258	107	26,160	
	IYDERABAD	VILL BHAWAL DIN ARIAN	91070276	106	95,101 114,454	1.365
	IYDERABAD	PUNJ HATTI KHAIRPUR	91070355	106	114,454	1.389
	YDERABAD	NOMAN CLY	91070510	106		2.027
	IYDERABAD	SHEIKH MOHALLAH GAMBAT		106	- -	
	IYDERABAD	JUNWARI MOHALLAH LUQMAN	91070311	106	103,942	1.802
	IYDERABAD	MURADABAD DADU	91070467	106	135,924	1.684
	IYDERABAD	SHAHI BAZAR DOKRI	91070499	106	180,109	3,433
	IYDERABAD	DAULAT CLY NAWABSHAH	91070544	106	219,811	2.891
	IYDERABAD	BABAR KI BAZAR SUKKUR	91070294	106	93,011	1,884
	IYDERABAD	AZAM CLY KHAIRFUR MIRS	91070310	106	95,775	1,748
	IYDERABAD IYDERABAD	BHAI KHAN CHARI	91070480	106	18,421	$\frac{173}{2,475}$
	YDERABAD	KUMBHAR PURA DEGAN	91070566	106 106	173,946	
		SUKKUR RD SHIKARFUR	91070338		118,003	1.900
	YDERABAD	BHARO MOH. NEW PIND SUKKUR	91070305	106	209,282	2.794
	YDERABAD	BASHIRABAD SUKKUR	91070303	106	118,088	1.935
	YDERABAD	NISRAT CLY NO.4 SUKKUR	91070464	106	10,618	69 2.055
	YDERABAD	JAMSHED CLY	91070507	106	157,167	2,055
	YDERABAD	KANDO ROAD ODERO LAL	91070543	106	97,902	1,853
40 H	YDERABAD	MIR ALI BAZAR	91070358	106	25,385	257

			•			
SR.	•	FEEDER / LOCATION	4 4		TOTAL EST TED	REIM'ABLE
	A.E.B.	FEEDER / LOCATION	W.O.NO.	PIL#	COST (RS)	COST (\$)
`		LT WORK ORDERS			and the same and the same first from the same and and	
		LI WORK ORDERS				
49	HYDERABAD	NR HAJI YAQOOB STADIUM	91070272	106	44,813	442
	HYDERABAD			106	45,596	1.022
	HYDERABAD	BUS STAND KATTI BAZAR SUKKUR	91070300	106	65,218	
	HYDERABAD		91070386	104	108 816	1 468
	HYDERABAD	VIL. ARAIN RD SUKKUR	91070304	104	131.352	2.075
	HYDERABAD	MOH MEHAR BAZAR GHOTEKT	92070633	104	212.164	3.006
	HYDERABAD	MOH.MEHAR BAZAR GHOTKI MOHALLAH MAIN GARIBABAD	92070634	104	131,352 212,164 99,015	1.846
	HYDERABAD	BEHAR COLONY SUKKUR	91070306	104	239.625	3,884
57	HYDERABAD	VILLAGE BAGO BHUTTO		104 104 104 104	82,938 26,931 105,937 43,634	1,262
58	HYDERABAD	VILLAGE BAGO BHUTTO V.SUNGER KHAN R/FUR AGRA RD GAMBAT RANIPUR COL NO.6 NEAR C-SEC	91070326	104	26,931	261
59	HYDERABAD	AGRA RD GAMBAT RANIPUR	91070312	104	105,937	1.742
60	HYDERABAD	COL NO.6 NEAR C-SEC	91070461	104	40,004	1.009
61	HYDERABAD	LAKHAN MUH.GHUIKI	91070321	104	136,414	1,800
62	HYDERABAD	KATHI PARA TANDO ADAM	91070337	104	101,509	1.588
63	HYDERABAD	NISHTER RD	91070319	104	78,016	1.638
64	HYDERABAD	DC OFFICE SUKKUR	91070259	104	82,615 119,216 210,279	1.686
65	HYDERABAD	ANAJ BAZAR SUKKUR	91070391	104	119,216	2,005
66	HYDERABAD	MOH: MIR BAHAR RANIPUR	91070263	104	210,279	2.695
67	HYDERABAD	JINNAH COL	91070309	104	175,078	2,358
68	HYDERABAD	OLD P/ HOUSE T M KHAN	91070267	104	121,442	2,292
69	HYDERABAD	KUMAR PURA SUKKUR	91070302	104	138,644	2.421
70	HYDERABAD	GREEN SHOP FREE RD	91070298	104	112,593 51,461 47,719 66,147	2.025
71	HYDERABAD	MUH.BAIJI CHOWK P'AKIL	92070627	104	51,461	1.060
72	HYDERABAD	JINNAH CHOWK OLD 5°R	91070457	104 104	47,719	1.036
73	HYDERABAD	SHAPRY ROAD SUKKUR	92070520	104	66,147	1.249
	HYDERABAD	HADHAN KA PIR MCH P'LI	91070523	104	68,147	681
	HYDERABAD	NEW PIND OLD SUKKUR	91070462	104	47,800	1,036
	HYDERABAD	VILLAGE CHOUNGA	92070624	104	159,416	1.797
	HYDERABAD	MOH.FAUJI/PANO AKIL		104	159,416 189,125 30,532 179,874	1.963
	HYDERABAD	GAOU SHALA USMANABAD	92070522	104	30.532	275
-	HYDERABAD		91070387	104	179,874	275 2.131
	HYDERABAD	NEWTERO CLY. ROHRI NR DIG OFFICE SUKKUR	91070291		59,192	1.046
	HYDERABAD	VILLAGE BALO NAICH	91070357	104	144,681	1,773
	HYDERABAD	SHIKARFUR RD	91070238	104	104,257 501937	2.105
	HYDERABAD	VIL. M ALI SHAIKH	92070715	104	50,937	953
84	HYDERABAD	SANGHAR VIL.ROHRI	91070383	104	159,705	1,859
	HYDERABAD	DAYA MUH.GARI YASIN	91070280	104	320,453	5.081
	HYDERABAD	NUSRAT COL NO.4 5-IV	91070465	104	75,750	1,218
	HYDERABAD	MUH.SADHAJA RD P'AKIL	92070547	104	136,351	2,013
	HYDERABAD	VIL.RAIS GUL MOHAMMAD	91070392	104	28,542	257
	HYDERABAD	SHAMSABAD SUKKUR	91070250	104	104,837	1,834
	HYDERABAD	SHAIKH MUH.GARHI YASIN	9107496	103	67,986	1,366
	HYDERABAD	GOTH ISMAIL DAL M.K.	9107469	103	69,265	1,679
	HYDERABAD	SHAIKH MUH.BHIRA RD	9007222	103		273
	HYDERABAD	REHMANI NAGAR	9007224	103	51,410	1,272
	HYDERABAD	PACCA CHANG KANDIARO	9007221	103	81,512	1,162
	HYDERABAD	NEAR I GRA SCHOOL MIRWAH	9107292	103	118,572	1.601
	HYDERABAD	CHAMBAR CITY P/STATION	9007202	103	129,412	
<i>0</i> 0	HI DESTABLED	CHOLUMN OTH F/BIBLION	0001404	100	120,412	1,983

TABLE B-II

Pending Work Orders Under ADB
Status 30-06-1993

SR. NO.	A.E.B.	FEEDER / LOCATION	W.O.NO.	PIL#	TOTAL EST TED COST (RS)	
		LT WORK ORDERS				
98 99 100 101 102 103 104 105 106 107 108 109 110	HYDERABAD HYDERABAD	VILL. BER SHARIF KAMBAR NASIR KHAN MADWANI VILL. VILL. CH. INAYAT DAUR SHAHI BAZAR REHMANI MUH. KHANPUR VILL.K PUR N/S NUSRAT MUH.KANDIARO JILANI MADRASA LARKANA VILL. SUFI MUHAMMAD BUX MUH.BUGHIO/BAREJA WARAH BASAR PURA TANDO ADAM DADFAN SAIN PARA, T.A. CAMP NO.2 NAWAB SHAH AHMEDFUR MUH.KANDIARO SUM HOUSE RD SHAHDADFUR GULISTAN-E-BALDIA M.K.	9207591 9007205 9207572 9007227 9007223 9007219 9107341 9107490 9107435 9207509 9207508 9107506 9007220 9107539 9107454	103 103 103 103 103 103	46,003 72,293 64,799 60,869 55,937 86,849 139,817 99,208 137,331 100,914 170,416 297,287 15,627 111,643 72,313	1,091 1,073 1,156 1,197 1,370 2,386 1,696 2,172 1,853 2,556 3,387 115 1,526 1,596
113	HYDERABAD HYDERABAD HYDERABAD	BABAN SHAH KANDIARO IRRIGATION R/H SANGHAR ICE FACTORY CHAMBAR T A Y		103 103 103	91,919 87,944 117,180	1,507
-			TOTAL	×	12,390,436	192.851

WORK ORDERS PENDING WITH AREA ELECTRICITY BOARD ISLAMABAD

TABLE B-II

Pending Work Orders Under ADB
Status 30-06-1993

SR. NO.	A.E.B.	FEEDER / LOCATION	W.O.NO.	PIL#	TOTAL EST TED COST (RS)	
		HT WORK ORDERS				
. 1	ISLAMABAD	JHANGI	92040045	108	2,168,776	12,422
2	ISLAMABAD	GULAFSHAN	92040043	108	2,221,097	14,454
. 3	ISLAMABAD	NEW SUNNY BANK	92040039 -	108	671,805	4.438
4	ISLAMABAD	JHANGIR ROAD RWP CANTT	92040038	108	544,618	3,222
5	ISLAMABAD	M.T.M CHAKWAL-1	92040033	108	691,818	4.091
6	ISLAMABAD	CHAK BELI KHAN	92040027	108	2,496,596	14,639
7	ISLAMABAD	KALLAR KAHAR CHAKWAL-2	92040046	108	2,812,893	19,246
8	ISLAMABAD	GANGAL RWP	92040029	108	1,987,331	12,664
9	1SLAMABAD	DHUDIAL CHAKWAL	92040014	108	4,291,737	29,305
10	ISLAMABAD	BARAMUSA M.B.DIN	92010031	105	596,420	3,378
11	15LAMABAD	F-3 ISLAMABAD	90040060	101	2,149,914	15,183
12	ISLAMABAD	ATTOCK	92040051	101	1,101,965	7,238
13	ISLAMABAD	D.S. BILAWAL	9005011	94	764,390	5,445
14	ISLAMABAD	SARAFA BAZAR	9005042	90	95,335	566
15	ISLAMABAD	MALL ROAD	9005045	90	189.934	1,127
16	ISLAMABAD	B-BLOCK	9005039	90	369,702	
	ISLAMABAD	LAL KURTI	9005041	90	260,450	1,546
	ISLAMABAD	UNIVERSITY	9005046		260,450	1,546
			TOTAL	=	23,675,233	152,716

TABLE B-II

	SR.	A.E.B.	FEEDER / LOCATION	W.O.NO.	PIL#	TOTAL EST'TED COST (RS)	
			LT WORK ORDERS			·	
	1	ISLAMABAD	SARAFA BZR NOORANI ST SKP	91040320	109	66,026	488
		ISLAMABAD	MOH NOOR KHAN CKWI.	91040670		166,288	2,190
		ISLAMABAD	DHOK SAYYEDAN RD T/B	91041002		119,063	1,929
		ISLAMABAD	DHOK SAYYEDAN RD T/B PHALIA GUJRAT	91040296			659
		ISLAMABAD	M/GALA KHALIDABAD GUJRAT	91040346			
		ISLAMABAD	MOH.MAJ.R/MURID CHAKWAL	91040668			
		ISLAMABAD	MOHALLAH G/S TALAGANG	91040737	107	20.110	. 104
		ISLAMABAD	POLICE STATION RD	91040250		183,650 59,462 106,596	3,193
		ISLAMABAD	OLD JALALPURI ADDA	91040830	107	59,462	505
		ISLAMABAD	VIL. AHDI GUJAR KHAN	91040428	107	106,596	1,665
		ISLAMABAD	WESTRIDGE NO.1 S/8-B RWP	91041004		46,266	422
		ISLAMABAD	WESTRIDGE BAZAR RWP	91041003		148,860	2,133
		ISLAMABAD	GALI HAMDARD	91040600	107	65,954	529
		ISLAMABAD	DOKE MEHR MUHAMMAD	91040742	107	63,833	1,540
		ISLAMABAD	ENGLISH SCHOOL	91040261	107	35,175	288
		ISLAMABAD				106,219	871
		ISLAMABAD	VIL. H/PARIANWAL MB DIN MOH. KHALID ABAD		107	35,175 106,219 65,486	516
		ISLAMABAD	WESTRIDGE NO.1 S/13 RWP	91041005	107	31,390	282
		ISLAMABAD	VILL KHATALA	91040265		34,014	266
		ISLAMABAD	NAZ STREET CIRC. RD				
		ISLAMABAD	WARD NO.3 BARKI JADEED			173,011	2,333
		ISLAMABAD	SHAHABAD PIND GULAM KHAN	91040277		186,372	2,512
		ISLAMABAD	VIL.M/AWAN DUDIAL CHAKWAL			189,819	2,497
		ISLAMABAD	DOKE NASRO WAH CANTT.	91040535		53 140	1.246
		ISLAMABAD	DHOK M/BEWAL GUJAR KHAN	91040576		48,007 66,543	925
٠		ISLAMABAD	H/CLY BILAL TOWN	91040278		66,543	1,555
		ISLAMABAD	DHOK DIL M/GUJAR KHAN	91040579	107	74,407	1.446
		ISLAMABAD	MOHRA SHEIKHAN CHAKWAL-2	91040820	107		1,226
		ISLAMABAD	CHAKLALA RD TAMASABAD	91040943	107	106.148	1,857
		ISLAMABAD	GALI T WALI MOH. MUSLIMABAD		107	106,148 111,090 60,157	886
		ISLAMABAD	OPP J/STEEL JINNAH RD	91040962	107	60.157	1,402
		ISLAMABAD	RAHAT ST. MUGHAL ABAD	91040567	107	291,662	3.373
		ISLAMABAD	RAHAT ST. MUGHAL ABAD ARSHAD ABAD	91040292	107	147-840	1,986
		ISLAMABAD	VIL.MALIK KALIAN ATTOCK	91040368	107	138,743	1,924
		ISLAMABAD	T/W SAIDA PHALIA GUJRAT	91040446	107	138,743 29,418	237
		ISLAMABAD	MOH. KARIM PURA	91040455	107	29,257	255
		ISLAMABAD	RIGHT CINEMA JHLM	91040340	107	93,528	1,776
	38	ISLAMABAD		91040370	107	137,612	1,794
	39	ISLAMABAD		91040570	107	223,486	2,875
	40 1	ISLAMABAD	BARA BAZAR	91040422	107	25,597	155
	41	ISLAMABAD	RATTA ROAD	91040435	107	92,985	897
	42	ISLAMABAD	VILLAGE KHAI CHKWAL-2	91040821	107	20,438	154
	43	ISLAMABAD	PAK SIZING PLANT	91040454	107	52,061	413
	44	ISLAMABAD	H/COL BILAL TOWN JHELUM	91040466	107	81,355	1,661
	45	ISLAMABAD	GUL ABAD MAIN RD G/MANDI	91040415	107	51,886	438
	46	ISLAMABAD	CHAK QADA GUJAR KHAN	91040427	107	101,986	1,617
		ISLAMABAD	VIL. MAKHNA WALI MB DIN	91040440	107	207,736	2,462
	48	ISLAMABAD	NEW PARIAN F-BLOCK	91040690	107	205,417	2.676
			·				

TABLE B-II Pending Work Orders Under ADB Status 30-06-1993

SR.			•		Want bankbur	DEIMANDI E
NO.	A.E.B.	FEEDER / LOCATION	W.O.NO.	PIL#	TOTAL EST TED COST (RS)	COST (\$)
		LT WORK ORDERS			···	
49	ISLAMABAD	SHAHZAD CLY BAHAR COLONY MOH. TARIQ ABAD DINGA SADI RD DHOK FATEH SARWAR RD LALARUKH WAH CANTT.	91040860	107	236,920	2,844
-	ISLAMABAD	BAHAR COLONY	91040756	107	200,323	2.630
51	ISLAMABAD	MOH. TARIQ ABAD DINGA	91040599	107	183,424	2.401
52	ISLAMABAD	SADI RD	91040991	107	68,456	1,586
53	ISLAMABAD	DHOK FATEH SARWAR RD	91040768	107	160,664	2,282
54	ISLAMABAD	LALARUKH WAH CANTT.	91040723	107	118,738	1,946
55	ISLAMABAD	VILL. MALHAL MUGHLAN VILL HATTIAN TALI MOORI OLD ABADI	91040679	107	200,323 183,424 68,456 160,664 118,738 141,413 166,560	2,065
56	ISLAMABAD	VILL HATTIAN	91040752	107	166,560	2,200
57	ISLAMABAD	TALI MOORI OLD ABADI RATTA BRIDGE PIRWADAI VILL. MIANWAL BUTCHER KHANA KHARIAN CHURCH RD L'MUSA GUJRAT CIRCULAR RD NR W/KHAN T/W	9104316	103	426,082	4,533
58	ISLAMABAD	RATTA BRIDGE PIRWADAI	9104310	103	29,908	216
59	ISLAMABAD	VILL MIANWAL	9104030	103	200,060	2,542
	ISLAMABAD	BUTCHER KHANA KHARIAN	9104263	103	122,085	966
61	ISLAMABAD	CHURCH RD L'MUSA GUJRAT	9104433	103	7,335	59
62	ISLAMABAD			103	11,207	108
	ISLAMABAD	GAMALABAD DK. SY.RD		103	177,852	2,482
	ISLAMABAD	BHARA BAZAR RAWALPINDI	9104396	103	49,376	424
	ISLAMABAD	ST. NO.1 MOHANPURA RWP	9104236	103	200,080 122,085 7,335 11,207 177,852 49,376 77,356	645
	ISLAMABAD	BHARA BAZAR RAWALPINDI ST. NO.1 MOHANPURA RWP QURESHI MOH.LALAMUSA BEHARI COLONY NR QUAID-E-AZAM CHOWK NR NAFEES BAKERY A/MALL GHALLA MANDI VILL. GAGGAN ZAHEER CLY KAMALABAD TYRE BAZAR RWP DAHAMA SAIDIAN T/ABAD KURI ROAD SHEKRIAL MAREER HASAN NO.2 RWP KUMHAR ROAD GAWALMANDI	9104432	103		
	ISLAMABAD	BEHARI COLONY	91040285	103	36,061	279
	ISLAMABAD	NR QUAID-E-AZAM CHOWK	9104409	103	81,948	1,506
	ISLAMABAD	NR NAFEES BAKERY A/MALL	9104399	103	105,247	865
	ISLAMABAD	GHALLA MANDI	91040377	103	8,380	69
	ISLAMABAD	VILL. GAGGAN	91040243	103	36,061 81,948 105,247 8,390 116,424	1,791
	ISLAMABAD	ZAHEER CLY KANALABAD	9104476	103	360,196	3,868
	ISLAMABAD	TIRE BAZAR RWP	9104322	103	360,196 40,210 297,317 144,648 164,140 39,106	355
	ISLAMABAD	WHATA DAIDIAN 1/ABAD	92041084	103	297,317	3,385 6,000
	ISLAMABAD	MADEED HACAN NO O DUD	9104302	103	144,545	2.000
	ISLAMABAD ISLAMABAD	KUMHAR ROAD GAWALMANDI	91040712	103	104,140	1.849
	ISLAMABAD	NR GOVT.G/S, GHANZI RD	9104326	103	09,100	1 912
79	ISLAMABAD	KURISHIAN PURA S/TOWN	9104299	103	93, 985	879
80	TSLAMARAD	KURISHIAN PURA S/TOWN NR RABUN SHOP SAIDPUR RD 8-CIVIL LINE	91040401	103	62,288	528
81	ISLAMABAD	8-CIVIL LINE	9104235	103	42,533	332
82	ISLAMABAD	8-CIVIL, LINE DHOKE FEROZ RWP CHAK MADAD KHAN, PIR WDH	91040333	103	94,183 93,985 62,288 42,533 46,371	353
83	ISLAMABAD	CHAK MADAD KHAN, PIR WDH	91040471	103	135,247	1,956
84	ISLAMABAD	ARJEN NAGAR RATTA	9104334	103	34,610	294
85	ISLAMABAD	VILL.KHAI KULTA	9104031	103	137,946	1,958
	ISLAMABAD	GOVT. H/SCHOOL RD	91040045	103	73,401	688
	ISLAMABAD	RAJA BAZAR CHOWK R/CITY	9104561	103	63,345	565
	ĮSLAMABAD	TIMBER MARKET	91040332	103	56,755	574
	ISLAMABAD	NR VILL.SARIANI L'MUSA	9104248	103	23,097	181
	ISLAMABAD	S.NO.3 ST.NO.18 CHAKLALA	91040011	103	92,725	1,704
	ISLAMABAD	SHUMALI MOH.GANDA NALA	9104029	103	321,908	3,817
	1SLAMABAD	VILL. CHUHAN TEH.	9104463	103	131,541	2.016
	ISLAMABAD	JANGI JADEED RWP	9104400	103	161,075	1,539
	ISLAMABAD	NR NOVELITY CINEMA	9104560	103	84,231	757
	ISLAMABAD	FAISAL SHAHEED CLY	9104424	103	126,255	2,017
96	ISLAMABAD	COAT DHERAN	91040453	103	118,970	916

TABLE B-II

SR. NO.	A.E.B.	FEEDER / LOCATION	W.O.NO.	PIL#	TOTAL EST'TED COST (RS)	REIM ABLE COST (\$)
ر چينې پښتو شنې		LT WORK ORDERS			- 1999 AMI AMI AMI AMI AMI PAR MAN MAN AMI AMI AMI AMI AMI AMI AMI AMI AMI	
97	ISLAMABAD	DHOK BOSTAN	9104482	103	244,947	2,966
	ISLAMABAD	DHOK BOSTAN VILL. BHUBHAR	91040014		127,410	1,973
	ISLAMABAD	GLASS FAC.CHOWK	91040944			
	ISLAMABAD	GHANIA ROAD	91040445	103	122,098	-
	ISLAMABAD	NR HOSPITAL CHOWK E/B		103	117,643	
	ISLAMABAD	SULTANPURA B/CG HOSPITAL		103	207,377	2,728
	ISLAMABAD	STR#13 MOHANPURA	91040965	103	59,512	
104	ISLAMABAD	MOHANFURA	9104337	103	59,512 323,578	3,593
105	ISLAMABAD	MOH.ASHRAF TOWN C' CITY	9104358	103	186,246	2,487
106	ISLAMABAD		9104349	103	144,953	2,078
107	ISLAMABAD	STR 9 MOH ALLAHABAD	92041052	103	176,714	1,402
108	ISLAMABAD	NAZIRABAD RAWALPINDI	9104356	103	151,305	2,094
109	ISLAMABAD	MOHALLAH WARIS KHAN	9104356 9104389 92041081	103	73,907	588
110	ISLAMABAD	QAZI RD LAL KURTI DHOK KHABA ST. 12/2	92041081	103	77,239	1,629
111	ISLAMABAD	DHOK KHARA ST 12/2	9104390	103	160 909	1 167
	ISLAMABAD	NEAR FERVAIZ K/STORE	91040402	103	185,786	2,570
113	ISLAMABAD	NR H.NO.64-A ASCHAR MALL	9104021	103	122,692	1,995
114	ISLAMABAD	SARAFA BAZAR GOLDEN MKT	91040321	103	45,162	357
115	ISLAMABAD	HOON ABADI/TARIQABAD	91040709	103	87,162	1,168
116	ISLAMABAD	NR COMM.CENTER B-BLOCK	9104304	103	147,038	2,311
117	ISLAMABAD	MOH.LINE PARK C' CITY	9104359	103	154,623	2,113
118	ISLAMABAD	ALI TOWN RWP	91040631	103	63,427	513
119	ISLAMABAD	ALI TOWN RWP SHAKRIAL RAWALPINDI	9104018	103	263,201	
120	ISLAMABAD	MUH. MASJID KAMAL DIN	91040487	103	178,395	2,670
	ISLAMABAD	CHAUDHRY BAZAR RWP	91040325	103	59,149	531
	ISLAMABAD	DHAKOU RD CHAKWAL CITY		103	174,669	
	ISLAMABAD	DHOK GANGAL VILL. CHITTAN	9104403	103	224,659	
	ISLAMABAD		91040006	103	194,843	2,595
	ISLAMABAD	DHOK ELAHI BAKHSH RWP	9104388	103	39,558 151,464 120,978	350
	ISLAMABAD	SHAHIA WAH CANTT	91040470	103	151,464	2,117
	ISLAMABAD	KOALA CENTER NR Q/GALI		103 103	120,978	1,928
	ISLAMABAD		9104317	103	127,903	
	ISLAMABAD ISLAMABAD	MOH. EID GAH NR JUDGE COLONY C/L RWP	91040376	103		
	ISLAMABAD	GHAZNI ROAD RWP	91040558 9104330	103	57,997 53,159	471
	ISLAMABAD	ST.NO.4 MOHANPURA RATTA	9104696			
	ISLAMABAD	VILL. CHOAMAL	91040241	103	47,570 144,386	1,047
	ISLAMABAD	K.S.S. SEC. 1-48	91040241	103	80,271	2,068 1,652
	ISLAMABAD	DHOKE PARACHA C/CHOWK	9104303	103	127,671	-
	I SLAMABAD	ALVI HOSPITAL CHOWK	91040009	103	146,818	1,916 2,278
	ISLAMABAD	ASTABAL CHOWK RATTA RD	9104324	103	53,281	398
	ISLAMABAD	KHURRAM CLY ST. NO.24	9104511	103	40,524	342
	ISLAMABAD	LUNDA BAZAR RWP	91040339	103	150,865	1,161
	ISLAMABAD	MERA MOHRA SAWAN RWP	9104525	103	54,980	1,292
	ISLAMABAD	CHINJI CHOWK T'CITY	91040013	103	126,268	2,042
	ISLAMABAD	KSS.SEC.II NR RAJA HOTEL	91040408	103	111,773	1,745
	ISLAMABAD	MOH. EIDGAH MIANWALI RD	91040028	103	273,668	4,030
	ISLAMABAD	JINNAH RD ITTEHAD	9104421	103	138,433	2,182
			ATA 1451	*^0	100,400	نه ۱۷ و ده

TABLE B-II
Pending Work Orders Under ADB
Status 30-06-1993

SR. NO.	A.E.B.	FEEDER / LOCATION	W.O.NO.	PIL#	TOTAL EST-TED COST (RS)	REIM'ABLE COST (\$)
		LT WORK ORDERS				
145	ISLAMABAD	COLLEGE RD CHOWK	91040950	103	62,324	1,430
146	ISLAMABAD	SARAI GANDA SINGH B/RD	9104331	103	119,748	2,054
147	ISLAMABAD	MOH DHAMA LALAMUSA	91040431	103	47,529	. 392
148	ISLAMABAD	KUCHA S.W BOHR BAZAR RWP	91040972	103	65,409	1,437
149	ISLAMABAD	RIASAT NAGAR DINGA	91040290	103	174,171	2,331
150	ISLAMABAD	MOHALLAH SHAFQATABAD	91040047	103	274,350	3,536
151	ISLAMABAD	KAMAL RD NR ENGG MESS	92041087	103	83,362	766
152	ISLAMABAD	GHAZNI COL MUJ/ABAD	91040328	103	93,902	1,774
153	ISLAMABAD	BAGH SAROARAN RWP	9104298	103	54,288	482
154	ISLAMABAD	SOHAWA CHOWK KUNJAH	91040375	103	55,106	445
155	ISLAMABAD	MAI ABADI MUGHALPURA	91040242	103	139,107	1,997
156	ISLAMABAD	ST.NO.7 DHOKE RATTA	9104046	103	317,267	3 ,793
157	ISLAMABAD	FANTAN STREET	9104373	97	259,641	3,132
158	ISLAMABAD	CHOWK BOOTA	9104380	97	136,200	1,507
159	ISLAMABAD	UMERABAD	9104371	97	32,935	279
160	ISLAMABAD	VILL KALOSAN	9104385	97	113,296	1,648
161	ISLAMABAD	KALARA KHASA	9104372	97	17,682	155
162	ISLAMABAD	SOHABA CHOWK	9104375	97	52,673	420
			TOTAL	= .	18,911,049	246,425

WORK ORDERS PENDING WITH AREA ELECTRICITY BOARD LAHORE

SR. NO. A.E.B.	FEEDER / LOCATION	W.O.NO. PIL#	TOTAL EST TED COST (RS)	REIM ABLE COST (\$)
	HT WORK ORDERS	الله والله عنه نشد شده بديم بدين مري مال الله الله عند الله والله والله عند الله عند والله والله والله عند الل		
1 LAHORE 2 LAHORE	MOMAN PURA LADY AITCHISON	91010058 105 92010006 101	643,659 242,750	4,201 1,824
•		TOTAL =	886,409	6,025

TABLE B-II

Pending Work Orders Under ADB
Status 30-06-1993

					÷	
SR.					TOTAL EST'TED	REIM-ABLE
NO.	A.E.B.	FEEDER / LOCATION	W.O.NO.	PIL#	COST (RS)	COST (\$)
		LT WORK ORDERS				
1	LAHORE	MENTAL HACTITAL LUD	01/008/41	103	ยย ววว	1 756
	LAHORE	MENTAL HOSPITAL LHR LALAZAR PARK SHALAMAR TOWN	0100041	103	88,333 52,208 42,426 61,305 64,365	1 050
	LAHORE	CHATAMAR TOWN	0100031	103	42,200 42,426	968
	LAHORE .	FULLY WALA K/PARK RAVI RD	91000018	103	42,420 61 305	1 530
	LAHORE	TODDI MALE (DAMO 89)	0100733	103	64 365	1 547
	LAHORE	FULLY WALA K/FARK RAVI RD TIMBER MKT (P/NO.89) TAJ PARK BADAMI BAGH FRUIT MARKET TIMBER MARKET LAHORE CANAL BANK ROAD GULISTAN CLY, M'ABAD AWAN TOWN BUND ROAD MEHBOOB ROAD B/BAGH BARTH K.K. ROAD ROHI NALA KASUR A.I.O UNIVERSITY RACE COURSE ROAD KARIM PARK, RAVI RD CANAL PARK SABZI MANDI B/BAGH	9100345	103	109,431 128,731 74,321 44,896	2.059
	LAHORE	FRITT MARKET	0100030	103	100,301	3,000
	LAHORE	TIMBER MARKET LAHORE	9100701	103	74 321	1 652
	LAHORE	CANAL RANK ROAD	91010836	103	11,021 11 806	1,002
	LAHORE	CULTSTAN CLY MARAD	91010000	103	44,000 . 64 306	1 547
	LAHORE	AWAN TOWN	9100260	103	63 700	1 543
	LAHORE	RIND ROAD	91010428	103	37 403	616
	LAHORE	MEHROOR ROAD B/RACH	9100167	103	44,896 64,396 63,700 37,403 66,702 51,043 45,719 64,396 51,436 63,700 54,591 64,365 55,005 78,078 64,396 80,026	1 560
	LAHORE	BARTH K K BUAD	9100107	103	51 043	1.000
	LAHORE	DOUT NATA VACUE	91010911	103	45 710	1,000
	LAHORE	V I U HRITABOGADA	01010211	103	40,110 40,110	1 547
	LAHORE	DACE COURSE BOAR	0100780	100	04,000 61 496	1,047
	LAHORE	MACE COURSE ROAD	81010000	103	21,430	1,040
		CANAL DADE	0100744	100	00,700	1,040
	LAHORE	CARAL FARA	0100744	100	04,081	1,072
	LAHORE	DABZI HANDI B/BAGH	9101042	103	54,350	1,047
	LAHORE	SABZI MANDI B/BAGH HABIB ULLAH ROAD JAMAT KHANA INFANTORY RD M'ABAD	9100856	103	55,005	1,043
	LAHORE	JAMAT KHANA	91010219	103	78,078	1,185
	LAHORE	INFANTORY KD EF ABAD	9100298	103	64,396	1,547
	LAHORE	MADIXA BOAR MOUNT CHAR	9101541	103	80,026 64,396 64,365	1,737
	LAHORE	MADINA KOAD TOWN SHIP	9100743	103	64,396	1,547
	LAHORE	GANDA NALA MISRI SHAH	9100565	103	64,365	1,547
	LAHORE	KHATTAK MANDI	91000303	103	71,484 64,396 138,112 87,484 71,614 48,469	1,604
	LAHORE	GUNJAY KALAN	91010921	103	64,396	1,547
	LAHORE	Q.L. SINGH LHR	9101543	103	138,112	2,187
	LAHORE	SIDDIQUE COLONY LHR	9100730	103	87,484	1,748
	LAHORE	TIMBER MARKET LHR	9100732	103 103	71,614	1.610
	LAHORE	HAJI FARK	91010266	103	48,469	1,060
	LAHORE	TAJ PARK BADAMI BAGH	9100346	103	98,857	1,852
	LAHORE	INFANTORY RD MABAD MALIK SHABIR IND.LHR MADINA ROAD TOWN SHIP GANDA NALA MISRI SHAH KHATTAK MANDI GUNJAY KALAN Q.L. SINGH LHR SIDDIQUE COLONY LHR TIMBER MARKET LHR HAJI FARK TAJ FARK BADAMI BAGH SADEN SHAH MASON ROAD PURANI MASJID	9100843	103	98,857 67,809 18,972	1,567
	LAHORE	MASON ROAD	9100842	103	18,972	172
36	LAHORE	PURANI MASJID	9100564	103	72,650	1,594
			TOTAL		2,439,582	52,296

WORK ORDERS PENDING WITH AREA ELECTRICITY BOARD MULTAN

TABLE B-II
Pending Work Orders Under ADB
Status 30-06-1993

SR. NO. A.E.B.	FEEDER / LOCATION	W.O.NO.	PIL#	TOTAL EST'TED COST (RS)	REIM'ABLE COST (\$)
	HT WORK ORDERS				
1 MULTAN	CITY-II D.G.KHAN	90050044	108	753,583	4,785
2 MULTAN	CITY-II B/WALA	91050084	108	1,150,150	7,701
3 MULTAN	ADAM WAHAN-WAHAN	90050017	108	2,175,434	14,094
4 MULTAN	HUSSAIN AGAHI	90050048	108	909,112	5,376
5 MULTAN	ALI PUR- LODHRAN	92050019	108	1,222,169	8,521
6 MULTAN	CITY JALAL PUR- P/WALA	92050003	108	269,898	1,841
7 MULTAN	SHEIKH WAHAN- R.Y.KHAN	90050014	108	2,623,568	16,615
8 MULTAN	MECLOD GUNJ	92050025	108	433,219	2,999
9 MULTAN	JALLAH VEHARI	90050009	101	1,724,786	11,343
10 MULTAN	22/WB VEHARI	91050063	101	68,181	394
11 MULTAN	QUTABPUR LODHRAN	90050023	101	2,664,603	18,486
12 MULTAN	MIAN CHANNU	90050002	101	258,908	1,692
		тотаг		14 253 610	93.846

TABLE B-II

Pending Work Orders Under ADB
Status 30-06-1993

SR. NO.	A.E.B.	FEEDER / LOCATION	W.O.NO.	PIL#	TOTAL EST'TED COST (RS)	REIM'ABLE COST (\$)
		LT WORK ORDERS				
1	MULTAN	FAISAL CLY G/COLLEGE	92050664	107	54,946	433
	MULTAN	ADDA ROAD HUJRA	91050679	107	41,899	329
	MULTAN	CIRCULAR ROAD RAJANPUR	91050653	107	75,002	1,470
	MULTAN	TUGLAK ROAD MLT	91050633	107	103,704	1,029
	MULTAN	CHOK B/NO.26,4 DG KHAN	91050552	107	223,889	2,821
6	MULTAN	RAHIMABAD HASANABAD	91050632	107	106,313	792
7	MULTAN	MOHALLAH PIR QATTAL	91050714	107	350,203	3,7 95
8	MULTAN	GULSHAN ISHAQ CLY	90050503	107	161,970	2,181
9	MULTAN	MOHALLAH TALI WALA	92050726	107	209,513	2,710
10	MULTAN	NEAR POST OFFICE C/RD	91050646	107	200,883	3,373
	MULTAN	MOHALLAH NOOR KOT	92050727	107		2,097
	MULTAN	KOT MOHAMMAD HUSAIN	91050740	107	30,038	240
	MULTAN	MOH.GORISTAN JAMPUR	91050648	107	76,904	631
	MULTAN	KARI WALA JAGEER	92050660	107		2,384
	MULTAN	REHMATULLAH TOWN	91050681	107	85,691	791
	MULTAN	S-BLOCK NEW MULTAN	91050790	107	85,621	1,716
	MULTAN	REHMAN PURA NO.1	91050707	107	103,727	1,648
	MULTAN	CHAK NANAK PUR	92050716	107	194,943	2,478
	MULTAN	BISMILLAH CLY	91050599	104	45,651	334
	MULTAN	BASTI DORATTA G/GASHT	92051059	104	243,850	2,924
	MULTAN	FARID NAGAR HUJRA	92050586	104	91,014	1,472
	MULTAN	BLOCK NO. AB & EF	91050726	104	160,632	2,324
	MULTAN	CHAK 72/N.P.	91050526	104	309,665	4,259
	MULTAN	BASTI SIYALAN CHAH	91050872	104	208,963	2,194
	MULTAN	SOBA RAM	91050833	104	48,530	1,018
	MULTAN	MOH. BAGBAN PURA	92050577	104	102,455	
	MULTAN	POST OFFICE	92050875	104	212,309	2,792
	MULTAN	GILANI CLY DH, SARRI RD	92050595	104	147,877	1,945
	MULTAN MULTAN	D/LAND CINEMA MOH.LIAGUAT ABAD	92050616 92050903	104 104	108,589 205,392	1,910
	MULTAN	MOHAMMADI MOH.NO.1	92050803	104	164,357	2,673 2,238
	MULTAN	FOUJI HOTEL	91050610	104	67,068	1,578
		ALAM PUR HAR ABAD	91050760	104	58,822	1,398
	MULTAN	MAHFOOZ PAAN WALA	92050784	104	28,586	258
	MULTAN	MOHALLAH GHAIB	91050706	104	38,016	340
	MULTAN	ELEMENTRY COLLEGE	92051047	104	119,366	2,000
	MULTAN	AHSAN COLONY	92051054	104	107,099	1,878
	MULTAN	BASTI CHOKEBALOO	91050886	104	180,413	2,427
	MULTAN	HASSAN FARWANA	92050899	104	77,470	1,905
40	MULTAN	BLOCK NO. N & O	91050733	104	326,738	3,607
41	MULTAN	BASTI KHAJA WALA	91050878	104	148,361	1,991
	MULTAN	TIMBER MARKET	92050909	104	179,062	2,479
	MULTAN	BASTI NAWAB PUR	91050876	104	108,176	1,591
	MULTAN	BASTI KARLOOO G/GASHT	92051056	104	301,611	4,197
	MULTAN	BHUTTA CLY	92051007	104	227,938	2,795
	MULTAN	BASTI ARRAIN GULGAST	91050882	104	238,861	2,396
	MULTAN	RTA KHANNAH SHAIR GHAZI	91050809	104	121,505	2,356
48 1	MULTAN	GANNA MANDI PAK GATE	92050894	104	119,959	2,010

TABLE B-II

Pending Work Orders Under ADB
Status 30-06-1993

SR. NO.	A.E.B.		FEEDER / LOCATION	W.O.NO.	PIL#	TOTAL EST'TED COST (RS)	REIMTABLE COST (\$)
			LT WORK ORDERS				
49	MULTAN		MILL PHATAK ISMAILABAD	92050744	104	118,136	1,182
	MULTAN		MACHEY DARA CIRCULAR	91050655		245,898	
	MULTAN		ADDA PAHAR LEIH	91050897	104		
	MULTAN		BASTI KHALIQ PURA	92050617			
	MULTAN		CIVIL DEFENCE NO.2	92050898	104	46 997	313
	MULTAN		PULL CHUCHAK ABDALI RD	92050531	104	180,249	2.838
	MULTAN		SADIQ DI TALIAN G/GASHT	92050852	104	166,134	1.356
	MULTAN	-	BASTI JHOK BLOKY	92050619	104	90,131	724
	MULTAN		GHAZIABAD BLIND SCHOOL	92051050			
	MULTAN		TIMBER MARKET	92050910	104		
	MULTAN		JAMII DA BAGH	92051053	104	47,022	402
	MULTAN		BASTI KHUDA DAD	92050776	104		1,861
	MULTAN		JALILABAD CLY NO.1	92050893	104	119,665	2,238
	MULTAN		GULISTAN CHAUK	91050804	104	76,191	1.348
	MULTAN	>>-	CHAH CHANAN WALA	92050960	104	132,567	1,808
64	MULTAN		NIZAM DIN DEPAL PUR	91050845	104	171,092	2.095
65	MULTAN		BLOCK-B GUL GASHT	92050797	104	50,495	343
66	MULTAN		KOAY KI BAHAWAL	91050812	104	54,885	421
67	MULTAN		AYUB STADIUM RD	92050731	104	81,220	1.702
68	MULTAN		CIVIL DEF.NALA WALI	92050897	104	54,440	459
69	MULTAN		BASTI ARIF PURA	92050890	104	216,037	2.788
.70	MULTAN		MOHALLAH MOHALLAH	92051057	104	225,572	2,790
71	MULTAN		RAZA ABAD CANTT.	91050871	104	67,649	1,566
72	MULTAN	•	GALI ARA MACHINE	92051169	104	68,931	556
73	MULTAN		LAL KURTI CANTT.	92050529	104	90 446	650
74	MULTAN	٠.	FIDA SHAHEED RD	92050895	104	58,970	1,397
75	MULTAN		GRASS MANDI PHATAK	92050913	104	359,907	4,022
76	MULTAN		BLOCK NO. 5 & 2	91050730	104	209,413	2.785
	MULTAN		CHOTI JHOK VAINCE H/ABAD	92051055	104	143,962	2,039
	MULTAN		JINNAH TOWN JAIL RD	91050773	104	157,064	2,282
	MULTAN		GRASS MANDI PHATAK CANTT	92050733	104	19,523 108,049	121
80	MULTAN		BASTI CHOORIAN WALI	91050880	104	108,049	815
81	MULTAN		MOH.AMIN ABAD H/BAGH RD	92051029	104	204,774	2,748
82	MULTAN		SHALIMAR CLY B/RD	91050873	104	137,555	1.845
83	MULTAN		AURANGZEB RD CANTT.	92050618	104	156,765	2.463
84	MULTAN		BASTI THATHI	91050881	104	160,554	1.819
85	MULTAN		HAMAYUN RD	92050596	104	45,245	371
86	MULTAN		BLOCK NO. 9 & 10	91050750	104	163,656	1,238
87.	MULTAN		CHOWK SHAHEEDAN	92050887	104	36,961	311
	MULTAN		TEHSIL DAR MORR	92050853	104	192,416	2,550
	MULTAN		BISMILLAH CLY Z/PEER	90050502	104	202,908	3,402
				TOTAL	=	12,117,204	160,806

WORK ORDERS PENDING WITH AREA ELECTRICITY BOARD PESHAWAR

TABLE B-II
Pending Work Orders Under ADB
Status 30-06-1993

SR. NO.	A.E.B.	FEEDER / LOCATION	W.O.NO.	PIL#	TOTAL EST'TED COST (RS)	REIM ABLE COST (\$)
		HT WORK ORDERS				
1	PESHAWAR	IND JAMRUD - KHYBER	92060113	105	1,056,494	7,763
	PESHAWAR	RAMAK - D.I.KHAN	92060110	105	649,408	4,116
3	PESHAWAR	SADDA HANGU	92060114	105	549,994	4,306
4	PESHAWAR	AWAN/D I KHAN	92060109	101	2,062,636	14,917
5	PESHAWAR	HEADQUARTER KALAYA	91060894	101	465,225	3,356
6	PESHAWAR	BEGU KHEL LAKKI	90060842	101	91,967	531
7	PESHAWAR	JANIXILA/TANK	90060851	101	91,967	531
8	PESHAWAR	TERRI/LACHI, KOHAT	90060841	101	91,967	531
9	PESHAWAR	KACHA GARHI KHYBER	92060107	101	441,490	3,217
10	PESHAWAR	MUNDA HEAD SHABQADAR	92060106	101	805,781	6,656
11	PESHAWAR	KHAR/TIMERGARA	92060803	101	555,062	3,822
	PESHAWAR	UMERZAI	92-6100	100	1,309,070	9,134
	PESHAWAR	REPCO	92-6098	100	1,176,736	9,392
	PESHAWAR	MANGU CITY	92-6099	100	640,342	5,044
	PESHAWAR	REHANA	9106074	100	1,614,838	12,328
	PESHAWAR	TERNAB	92-6101	100	1,129,460	8,951
17		KHAR	92-6103	100	497,915	3,888
	PESHAWAR	CANTT. ABBOTTABAD	9106067	94	1,182,941	8,753
	PESHAWAR	CITY 2 MARDAN	9106088	94	977,192	6,965
	PESHAWAR	SAIDU SHARIF	9106093	94	533,449	4,034
			тотал	. =	15,923,935	118,236

TABLE B-II

SR. NO.	A.E.B.	FEEDER / LOCATION	W.O.NO.	PIL#	TOTAL EST TED COST (RS)	REIM'ABLE COST (\$)
		LT WORK ORDERS				
1	PESHAWAR	V.NAR JFAR KHAN VILL. MIAN GULZAR-2	91060224	106	153,467 62,284 132,546 59,242 153,889	2,637
	PESHAWAR	VILL MIAN GULZAR-2	91060122	106	62.284	1.368
	PESHAWAR	VIL YAR HUSSAIN SWABI	91060169	106	132,546	1,902
	PESHAWAR	CHAMMATTI MANSEHRA	91060185	106	59.242	1.192
	PESHAWAR	MIRAN SHAH BANNU	91060102	106	153,889	2.220
	DECHAWAR	PIA OFFICE C/RD B/CANTT	91060184	106	211,700	3.890
	PESHAWAR	PIRDIL KHEL SURANI	91060181	106	193,281	1,963
	PESHAWAR	PIRDIL KHEL SURANI VILL ANANGORE V.ADDINA NEW COL KOHAT URBAN VILL SURANGI M KHEL	91060239	106	211,700 193,281 210,731 475,520 109,316 142,067	2,206
	PESHAWAR	V.ADDINA	90060026	106	475.520	7,143
	PESHAWAR	NEW COL KOHAT URBAN	92060419	106	109,316	1.735
	PESHAWAR	VILL SURANGI M KHEL	91060110	106	142,067	2,139
	PESHAWAR	A 1 1 (203 - KO (M) 4 (400)	91000130	106	142,007 118,914 36,551 152,357 128,477 161,648 286,582	1,534
	PESHAWAR	VILL DAFTER KOROONA	91060292	106	36,551	838
14	PESHAWAR	VILL NUMBA LORA	92060430	106	152,357	1,761
	PESHAWAR	VILL DAFTER KOROONA VILL NUMBA LORA VILL DARWESH V.CHAMAPAL	91060136	106 106	128,477	1,962
	PESHAWAR	V.CHAMAPAL	90060001	106	161,648	3,047
	PESHAWAR	VILL G.H.SCHOOL ZAROBI	91060234	106	286,582	3,176
	PESHAWAR	SHATDU K/KHATI.	91060128	106	127.704	1//5
	PESHAWAR	SUFAID DEHRI	91060260	106	166,875	2,511
20	PESHAWAR	SUFAID DEHRI VILL.NAHQI MOH CHANNI VILL PALOSAI	9106308	106	166,875 24,973 123,422 116,562 211,836	177
	PESHAWAR	MOH CHANNI	91060237	106	123,422	1,794
	PESHAWAR	VILL PALOSAI	91060179	106	116,562	1,552
	PESHAWAR	THECT AN MIDDER DIN	01/02/02/7	100	211,836	2,600
	PESHAWAR	BACO DHERI G.KAPOORA	91060187	106	119,572	1.564
	PESHAWAR	VILL GULI BAGH	92060362	106	219, 225	2.518
	PESHAWAR	VIL. KOCHIAN	91060123	106	109,317	1,463
	PESHAWAR	BACO DHERI G.KAPOORA VILL GULI BAGH VIL. KOCHIAN ISLAMIA CLY PHASE-1 H/ABAD VILL JABAGAI	91060044	106	109,317 205,638 67,111 106,181	2,588
28	PESHAWAR	PHASE-1 H/ABAD	9106080	106	67,111	1,452
	PESHAWAR	VILL JABAGAI	92060370	106	106,181	1,436
30	PESHAWAR	VIIII DATA DAKI	20/3/10/13/13/1		197.860	2.398
31	PESHAWAR	FISH MRK BANNU BAZAR VILL KOTKAI DEHRI BANDI MAIRA	9106051	106	93,704	2,049
32	PESHAWAR	VILL KOTKAI DEHRI	92060369	106	31,443	246
33	PESHAWAR	BANDI MAIRA VILL REHANA DINGA	91060097	106	154,776	2,319
	PESHAWAR	VILL REHANA DINGA	91060230	106	93,704 31,443 154,776 45,361 116,358	353
	PESHAWAR	V.ABDARA PAWARA RD	9106049	106	116,358	1,912
	PESHAWAR	AITH LIK RUPA	81060581	100	104,101	1,449
	PESHAWAR	VILL. LORA MADAN	92060432	106	80,404	1,095
	Peshawar	VIL M. UMAR KILLI	91060214	106	210,483	2, 525
	PESHAWAR	V.ISLAMABAD	9106035	106	81,425	1,708
	PESHAWAR	VILL KOTKA GOWSMIR	91060182	106	127,145	1,526
	PESHAWAR	ŞALHAD	91060039	106	222,376	2,772
	PESHAWAR	MAYAR BAZAR TORU	90060011	106	251,195	4,160
	PESHAWAR	V.DOBANDI	9006019	106	61,707	1,152
	PESHAWAR	MOH YAQOOB KHEL KHAR	91060238	106	92,682	1,607
	PESHAWAR	VILL REGI DVN RURAL	90060013	106	272,451	5,209
	PESHAWAR	V.MANGLOWER	91060210	106	280,095	4,227
	PESHAWAR	V.RIGI KANDAR	9006015	106	124,310	2,156
48	PESHAWAR	JABORI SHINKIARI M'SEHRA	91060126	106	76,445	486

TABLE B-II

Pending Work Orders Under ADB
Status 30-06-1993

	SR. NO.	A.E.B.	FEEDER / LOCATION	W.O.NO.	PIL#	TOTAL EST^TED COST (RS)	
			LT WORK ORDERS	*			
	40	PESHAWAR	VILLAGE HARYANA	91060095	106	40,287	975
		PESHAWAR	SHAHEEN BAZAR		100	140 500	2 003
		PESHAWAR	VIL RASHID G/WAZIR BAGH	92060408	106	73 613	2,000
		PESHAWAR	KHYBER PARK H'ABAD	91060129	106	135 825	1 995
		PESHAWAR		91060233	106	116 548	1,776
		PESHAWAR	MOH: SHOHIB ZAI	91060064	106	161 315	2 304
		PESHAWAR	VIL SHAGAI H' DAUD ZAI	92060402	106	161 222	2 189
		PESHAWAR	MOH: MALKAL DODIAL M'SEHRA		106		1 541
		PESHAWAR		92060390	106	\$17 ABU	1 645
		PESHAWAR	VIL DOBANDI CHOWK			282,594 75,096 129,555	5 235
		PESHAWAR	MOH DEGAN KHEL	91060316	106	75 004	1 7/7
		PESHAWAR	MOH DEGAN KHEL CHAKDARA TIMARGARH	91060138		129,555	2 256
		PESHAWAR	OUNTAIN THUMANI	01000100	100	120,000 260 689	2,200
		PESHAWAR	DIE DUPUE	01000104	100	400,000 107.050	1 727
		PESHAWAR	VIII. HEBERH HARIFUR	81000170	100	77 960	1,141
		PESHAWAR	ALD REPORT WIND DATES	91060139	106	116 269	1,002
		PESHAWAR	DIR BAZAR VIL. MEBLAM HARIPÚR VIL ASLAM KHAN DAIRY VIL. KARIRAI GULBELA SHOAB ZAI N/SHER YOUSAF QILLA	81000198	100	260,658 107,050 77,860 116,268 174,369	1,000
		PESHAWAR	DUCAD CALLA	81000710			
		PESHAWAR	YOUSAF QILLA VIL NASAPA BALA V.NARIAN VILL. AKHON ABAD MOH:MUMTAZ KHAN ZAIDA MOH: HAYATULLAH	91000107	100	92,631 91,486 106,494 72,927 123,495 58,452 78,515	1,002
		PESHAWAR	A NADAWA DUTU	01060900	106	106 404	1,071
		PESHAWAR	A MUNITUM ABAD	02060416	100	70,404	1,400
		PESHAWAR	MOH MIMTAT KHAN TATNA	94000410	106	12,841	1,202
		PESHAWAR	MOH: HAVATHIAN ANIM	01000110	100	59 452	1 328
		PESHAWAR	VILL GUL IMAM DOMAIL	01060101	106	78 515	1,020
		PESHAWAR	MADCHIT CAN TATEM	91060189	106	102,932	1 677
		PESHAWAR	MARGHUZ S/D ZAIDA SARD CHINA	91060048	100	102,932 301,440 234,463 82,782 50,846 67,742 467,683 53,389 70,961 165,840 78,613	1 247
٠		PESHAWAR	TAPI KOTKA M.AWAL BANNU		100	001,440	4,547 2 654
		PESHAWAR	MII DANIYWA CHADI	910600124	106	204,400 97 797	4,004
		PESHAWAR	VIL DANDOQA SWABI P/COM. M/BAZAR HARIPUR NR. SHER DIL KHAN SAIDAN JALBAI SARWAR ABAD NOTHIA	01060180	106	02,702 50 946	1,027
		PESHAWAR	NR SHER DIL KHAN	91060160	106	50,040 67 742	1,200
		PESHAWAR	SAIDAN JALBAI	90060024	106	467,683	5,281
			SARWAR ABAD NOTHIA	91060065	106	53,389	1,283
		PESHAWAR	SARWAR ABAD NOTHIA V. JALSAI CHANGAN SHAMALI V.DARBAR BADWAN		106	70,961	454
		PESHAWAR	V.DARBAR BADWAN	92060436	106	165,840	2,208
	83	PESHAWAR	TEHKAL PAYAN	91060140	106	78,613	1,516
	84	PESHAWAR	MIR PUR	91060074	106	158,669	2,268
		PESHAWAR	VIL MEWRA	91060228	106	61,623	1,070
	86	PESHAWAR	MIAN DHERY SWABI-1	91060165	106	294,650	4,666
		PESHAWAR	PATHAN CLY	91060127	106	76,340	1,120
		PESHAWAR	agran payan gulbela	91060188	106	214,987	2,647
		PESHAWAR	v.nasafa	91060223	106	96,079	1,258
	90	PESHAWAR	V.MATKANI BATKHELA	92060437	106	137,388	1,979
	91	PESHAWAR	V.GASHCOR	92060363	106	72,681	1,246
		PESHAWAR	A.KARAN & B.ZARGARAN	91060043	106	102,101	2,088
		PESHAWAR	VIL NAUGMAN	91060131	106	53,451	420
		PESHAWAR	nazran hoti mardan city	91060171	106	108,558	1,726
		PESHAWAR	TORU ZAID KHEL M'ABAD	90060022	106	124,920	1,845
	96	PESHAWAR	VILL.GARHI USMAN KHEL	91060081	106	200,594	2,756

						*
SR. NO.	A.E.B.	FEEDER / LOCATION	W.O.NO.	PIL♯	TOTAL EST TED COST (RS)	REIM'ABLE COST (\$)
		LT WORK ORDERS				
97	PESHAWAR	YAKKA TOOT	91060067	106	104,636	1,800
	PESHAWAR	VIL: DODA GAMBAT KOHAT		106	200,055	
	PESHAWAR	MOH. DR. FIDA HUSSAIN	92060385	106	151,269	
	PESHAWAR	VIL PIR IMAM HARIPUR	91060229	106	140,351	
	PESHAWAR	SWABI ADDA	91060098	106	354,718	3,914
	PESHAWAR	VIL. RANI TIMARGARH	91060175		202,111	2,519
	PESHAWAR	ABBAZAI (MATTA)	92060398	106	99,266	1,821
104 I	PESHAWAR	BANDI MANSOOR	91060071	106	102,427	1,549
105	PESHAWAR	VIL KUCHIAN	92060376	106	155,017	2,027
106 I	PESHAWAR	SHEIKH ABAD RD S PURA	91060055	106	102,717	1,707
107 I	PESHAWAR	GHARHI SAIDAN LANDI	91060314	106	15,481	123
108 I	PESHAWAR	VIL KUMAR GAI RUSTAM	92060347	106	92,840	1,365
109 I	PESHAWAR	VILL CHAM THANA	91060100	106	79,873	1,479
110 H	PESHAWAR	SHEKHAN WAHID GARHI	91060219	106	262,455	3,125
111 F	PESHAWAR	VILL. KALOGI JAG	91060242	106	116,523	1,950
112 I	PESHAWAR	LT JUGIAN M/ROAD	91060073	106	40,287	975
113 H	PESHAWAR	INZERI	91060032	106	214,896	2.857
114 I	PESHAWAR	TAKYAH SINGAN S'PURA	91060054	106	191,456	2,690
115 F	PESHAWAR	INDUS COL. NR.W/SHOP	91060045	106	48,485	1,056
	PESHAWAR	VIL SATAL KHAWAZA KHELA	92060361	106	187,955	•
	PESHAWAR	NWAN KALY (SHIN)	92060360	106	33,079	
	PESHAWAR	GARI LOHARIAN CHARKHA		106	34,798	
119 F	PESHAWAR	VIL TAZAGRAM	91060226	106	107,116	
120 E	PESHAWAR	VIL WALAI ZARGAR ABAD JABBAR WALA BAR ABASKHEL	92060389	106	157,618	2,070
121 F	PESHAWAR	ZARGAR ABAD	91060066	106	126,513 92,107	2,018
122 F	PESHAWAR	JABBAR WALA	91060288	106	92,107	1,346
123 F	PESHAWAR	BAR ABASKHEL	9006021	103	23,161	221
124 F	PESHAWAR	VILL: MIAN KALI	91060174	103	234,564	~3,32 3 /
125 F	Peshawar	VILL: MANGA	91060096	103	143,201	2,023
126 F	PESHAWAR	SWATI GATE	9106031	103	86,624	1,704
127 F	PESHAWAR	VILL. ABOHA	91060111	103	349,749	4,081
128 F	PESHAWAR	SECTOR-4 KDA KOHAT	91060216	103	106,086 184,169	1.870
129 F	PESHAWAR	VILL. BURKI ABAD	9106183	103		
130 F	PESHAWAR	SHINKI ADDA	9106232	103	95,828	1,385
131 F	PESHAWAR	VILL: MAIRA PRANG	91060220	103	97,732	1,634
132 F	PESHAWAR	PIRAN BATKHELA	91060172	103	25,528	247
133. F	PESHAWAR	H.NO 517D4 H/ABAD	9106070	103	128,382	2,206
134 F	Peshawar	VILL: KHARKAI	91060057	103	94,992	1,818
	PESHAWAR	V.PATTAK MALAKAND	91060058	103	136,772	2,206
	PESHAWAR	VILL: MANKAI	90060005	103	173,593	3,313
	PESHAWAR	SHEIKH DEHRI	9006025	103	171,686	3.195
	PESHAWAR	GUMBAT BAKI KHEL	9106072	103	131,986	2,220
	PESHAWAR	VILL. ZANGIKHEL	9106227	103	224,590	2,561
	PESHAWAR	SREEKH ADDA REGI	9006007	103	198,926	3,998
	PESHAWAR	BASTI USTRANA SHUMAL	91060112	103	118,896	1,957
	PESHAWAR	VILL: MEHMOODKHEL	91060211	103	117,642	1.774
	PESHAWAR	PHASE-3 H/ABAD	9106078	103	68,068	1,488
144 P	PESHAWAR	NAWAN KILLI	9106033	103	189,487	2,887

TABLE B-II

SR. NO. A.E.B.	FEEDER / LOCATION	w.o.no.	PIL#	TOTAL EST TED COST (RS)	
	LT WORK ORDERS				
1 AE DECUADAD	DUACE 1 WADAD	0106060	103	172 406	2 7/2
145 PESHAWAR 146 PESHAWAR	PHASE-1 H/ABAD	9106069 9006014	103	173,426 270,319	2.743
	VILL. MANI KHELA ILYASSI MOSQUE	90060016	103	180,928	4,947 2,617
147 PESHAWAR 148 PESHAWAR		91060047	103	96,227	1,342
140 PESHAWAR	VILL: POTAR LACHERA		103	164,840	2,483
150 PESHAWAR	VWDED THRU DU	9006003	103	117,761	2,403
151 PESHAWAR	VILL KAMBER KHEL	9106125	103	168 019	2,536
152 PESHAWAR	LACHERA AMBER HUND RD VILL. KAMBER KHEL VILL: GANJGAI VILL. TARNAB	92060349	103	168,019 120,923 248,488	1,534
153 PESHAWAR	VILL TARNAR	9106038	103	248.488	3,181
154 PESHAWAR	VILLA NARI	9006002	103	188,830	2,664
155 PESHAWAR	URDAGAN & MULAKHEL	9006008	103	320,298	
156 PESHAWAR	BATKHELA	91060010	103	82,000	
157 PESHAWAR	BATKHELA MOHIB BANDA VILL. SHINWARI	9106075	103	93,880	
158 PESHAWAR	VILL SHINWARI	9006020	103	69,901	
159 PESHAWAR	MISKEENABAD	9006009	103	119 466	1 965
160 PESHAWAR	VILL: DALAN HUJRA	91060130	103	160,443	2,080
161 PESHAWAR	VILL. SHAH NAWAZABAD	9106286	103	134,429	1,644
162 PESHAWAR	BABIKHEL ISMILA	9006006	103	69,115	1,428
163 PESHAWAR	VILL: ACHINI MERA	9106050	103	87,320	
164 PESHAWAR	VILL. KOT	9106034	103	135,646	
165 PESHAWAR	V:KOT MALAKAND AGENCY		103	127,917	2,248
166 PESHAWAR	JHOKE KHALAR	90060029	103	256.472	3,308
167 PESHAWAR	VILL: UMANI SARDEHRI	91060052	103	118.750	1,678
168 PESHAWAR	PHASE-1 H/ABAD	91060077		256,472 118,750 114,249	1,973
169 PESHAWAR	VILL: KALO KHAN	91060167	103	57,869	1,061
170 PESHAWAR	DARABAND KHURD	90060027	103	178,247	2,572
171 PESHAWAR	MAYAR MOH: SADIKHEL	9106068	103	98,435	1,556
172 PESHAWAR	SHAGI BAZAR PHASE-1 H/ABAD VILL. BACHAI	9006017	103	186,214 73,821 221,468	3,464
173 PESHAWAR	PHASE-1 H/ABAD	91060079	103	73,821	1,562
174 PESHAWAR	VILL. BACHAI	9006023	103	221,468	4,001
175 PESHAWAR	PIR SABAQ	91000134	103	265,564	
176 PESHAWAR	VILL. YARIK	9106177	103	146,817	2,256
177 PESHAWAR	H.NO.301/D-2 H/ABAD	91060076	103	149,001	
178 PESHAWAR	VILL. MANDRA SAIDAN	9106240	103	73,884	
179 PESHAWAR	VILL. SHERKNA	92060407	103	294,008	4,084
180 PESHAWAR	SPIN KHANI PABBI	9006012	103	147,039	2,215
181 PESHAWAR	MUSLIMABAD NO.4	9106094	103	75,812	1,393
182 PESHAWAR	VILL. GANDINAGAR	9106163	103	206,119	2,560
183 PESHAWAR	BANURIAN	9106040	103	64,276	1,542
184 PESHAWAR	MOH. SHERUKHEL PIRAN	9106135	103	132,278	1,588
185 PESHAWAR	VILL: KHUNDA	90060004	103	463,341	5,898 4,225
186 PESHAWAR	VILL.S. KALISADDA	9106209	97 07	174,640	
187 PESHAWAR	OPP.NBP DAB NO.1	9206334	97	88,627	1,748 2,030
188 PESHAWAR	VILL SANGO	9106205	97 97	117,045	
189 PESHAWAR 190 PESHAWAR	VILL DODBA	9106151	97 97	271,221	3,501
190 PESHAWAR 191 PESHAWAR	VILL.SHAH KOROONA	9106117	97 97	151,792 226,696	2.101
192 PESHAWAR	MOH.GARI ISAMILZAI VILL.BARIKOT NR C/OFF.	9206331 9106198	97 97	163,090	3,203 2,388
TOT I DUMMIN	**TIM*INITITION HIT O/OFF.	0100100	φ.	100,000	2,000

TABLE B-II

Pending Work Orders Under ADB
Status 30-06-1993

SR. NO.	A.E.B.	FEEDER / LOCATION	W.O.NO.	PIL#	TOTAL EST TED COST (RS)	REIM'ABLE Cost (\$)
		LT WORK ORDERS				
193	PESHAWAR	VILL. MIAN ASSA	9106208	97	210,561	2.717
	PESHAWAR	VILL BATHIAN N/GALI	9206336	97	305,852	2,993
	PESHAWAR	VILL S KALT SADDA	9106207	97	88.783	1.820
	PESHAWAR	VILL.BATHIAN, N/GALI VILL.S. KALI SADDA NR W/SHOP HANGU RD	9106114	97	196,490	3.058
	PESHAWAR	VILL RAFIQABAD CLY	9206332	97	305,852 88,783 196,490 51,384	1.969
	PESHAWAR	VILL JUGHA BANG	9106153	97	225,357	3,075
	PESHAWAR	VIIJ. KASS DIR	9106150	07	211 173	2 994
	PESHAWAR	NR W/SHOP HANGU RD VILL.RAFIQABAD CLY VILL.JUGHA BANG VILL.KASS DIR VILL.BEHAR KUND VILL. MOHSIN KHEL HAYAT ABAD (HANGU) MUSLIM ABAD NO.3	9106190	97	43,521 114,857 146,481 98,627 121,819	393
	PESHAWAR	VILL MOHSIN KHEL	9206341	97	114,857	1.829
	PESHAWAR	HAYAT ABAD (HANGU)	9206330	97	146,481	2.271
	PESHAWAR	MUSLIM ABAD NO.3	9106091	97	98,627	1,990
	PESHAWAR	LIVID : AMORILLIA LMN	22.2.3.1(3, 3.2.3.)	97	121,819	2,290
	PESHAWAR	VILL PESHAI NR G.C.	9106116	97	206,042	2,861
	PESHAWAR	MOH KHAZANCHI	9206328	97	95,553	2,050
207	PESHAWAR	VILL.SHAHI KOTO	9106120	97	197,840	2,593
208	PESHAWAR	VILL.PESHAI NR G.C. MOH. KHAZANCHI VILL.SHAHI KOTO ST-5 FAQIRABAD	9206327	97	55,056	1,315
	PESHAWAR	VILL. CHITA BATTA	9106206	97	143,700	
	PESHAWAR	VILL. CHITA BATTA MALANGAI KOTO	9106115	ด7	287 707	3 330
	PESHAWAR	VILL, KADH	9106119	97	222,919	2.741
	PESHAWAR	VILL MIAN H.G. CHAWA	9106113	97	89.726	1.398
	PESHAWAR	T/W AREA NR F/ FOUND.	9106204	97	281,731	5.882
	PESHAWAR	VILL.KADH VILL.MIAN H.G.CHAWA T/W AREA NR F/ FOUND. VILL.NARANGI	9106160	97	91,602	1.841
	PESHAWAR	V.K.GARHI & DR.N.K.	9206339	97	162,411	2.054
	PESHAWAR	VILL ASLAM KHAN MNA	9106203	97	222,919 89,726 281,731 91,602 162,411 83,505	1.727
	PESHAWAR	VIII. DARA	9106201	97	293,712	3 388
	PESHAWAR	VILL. DARA VILL.CHINGLAI	9106161	97	81,471	1 730
	PESHAWAR	VILL.MANZARAI TANGI	9106118	97	129,855	2.075
	PESHAWAR	VILIMISKEEN KHEL	9106194	97	179 759	2,010
	PESHAWAR	VILLMISKEEN KHEL VILL. MOHAR KALAN VILL. DARORA VILL. KASS BALA	9106199	97	282 185	2,827 2,579 2,743 2,962
	PESHAWAR	VIII. DARORA	9106157	97	173 032	2,370
	PESHAWAR	VILL KASS BALA	9106159	97	205 507	2,750
	PESHAWAR	VILL.GUL KOTAI	9106156	97	123,699	11782
	PESHAWAR	MOH SHEE KAHN D/ROAD	9106197	97	127,035	
	PESHAWAR	VIII RIRIWAR	9106155	97	267,206	•
	PESHAWAR	MOH.SHER KAHN D/ROAD VILL.BIBIWAR DOCTOR COLONY	9106162	97	92,868	1,469
	PESHAWAR	VILL.WARAI PAYEEN	9106154	97	230,321	3,292
	PESHAWAR	VILL. BARIKOT	9106195	97	159,811	2,321
	PESHAWAR	MOH. NEW ABA KHEL	9206329	97	127,881	1,751
	PESHAWAR	MOH. BAZED K.U. PAYEEN	9106192	97	239,699	3,152
	PESHAWAR	VILL. CHUKYATAN	9106158	97	243,523	3,990
	PESHAWAR	VILL. BEGA KOT	9106193	97	181,770	2,428
	PESHAWAR	M.ABAD RAILWAY RD	9206335	97	149,394	2,308
	PESHAWAR	VILL. GUJAR ABAD	9106196	97	86,694	1,767
	PESHAWAR	VILL. YAQOOBI NO.1	9206340	97	173,677	2,461
	PESHAWAR	VILL.KHAKI	9106191	ย7	148,388	2,401 2,285
		VILL.AMIRI KASS			233,354	
	PESHAWAR		9106152	97 97		3,145
	PESHAWAR	VILL.M. ABAD, H. ABAD	9106200	97	50,996	1,428
240	PESHAWAR	VILL. SURDAG	9206338	97	107,046	1,994

SR. NO.	A.E.B.	FEEDER / LOCATION	W.O.NO.	PIL#	TOTAL EST'TED COST (RS)	REIM'ABLE COST (\$)
		LT WORK ORDERS	**************************************		***********	
242	PESHAWAR PESHAWAR PESHAWAR	VILL. DARBAND ADDA VILL. BANDA PAYEEN VILL.GAMDIGAR PAYEEN	9206333 9206342 9106163	97 97 97	34,948 180,493 198,001	979 2,664 2,697
	•		TOTAL	=	35,689,680	532,329

WORK ORDERS PENDING WITH AREA ELECTRICITY BOARD QUETTA

TABLE B-II

Pending Work Orders Under ADB
Status 30-06-1993

SR. NO.	A.E.B.	FEEDER / LOCATION	W.O.NO.	PIL#	TOTAL EST'TED COST (RS)	REIM'ABLE COST (\$)
		HT WORK ORDERS	· · · · · · · · · · · · · · · · · · ·			
1	QUETTA	DOLANGI NO.1	91080009	108	313,861	1,744
2	QUETTA	ZHOB CANTT	91080018	108	89,737	499
3	QUETTA	ISMAIL	91080023	108	313,861	1,744
4	QUETTA	QILLA ABDULLAH	91080022	108	973,832	6,359
5	QUETTA	JINNAH ROAD	92080014	108	935,990	6,438
.6	QUETTA	MAIZAI	91080026	108	1,459,477	10,011
. 7	QUETTA	SOHBATFUR	92080051	108	2,130,728	15,046
8	QUETTA	PASHTCONABAD	92080050	108	1,648,171	11,503
9	QUETTA	MALAZAI	92080007	108	2,355,277	16,924
10	QUETTA	OLD SAMUNGLI	92080279	108	3,680,861	26,736
11	QUETTA	QUETTA CITY	92080280	108	2,065,840	14,140
12	QUETTA	SIBI CITY	91080015	101	334,800	2,267
13	QUETTA	GANGLEZAI PISHIN	92080004	101	4,282,949	29,647
14	QUETTA	DUKI LORALAI	92080017	101	279,698	2,065
15	QUETTA	PISHIN	92080024	101	890,739	6,099
	QUETTA	GANGAL, ZAI	9208012	100	1,385,871	10,901
		•	TOTAL	. =	23,141,693	162,121

		•				
	R. O. A.E.B.	FEEDER / LOCATION	W.O.NO.	PIL#	TOTAL EST'TED COST (RS)	
	یده ختیار بیشه پیها کشد شد _{د ک} ید. انجوا بخود <u>مید سرد به ا</u>	LT WORK ORDERS				
	1 QUETTA	KILLI SHAPS KALAT	91080061	109	73,072	1,392
	2 QUETTA		91080062	109	71,003	
1	O OUNDON'S				65,819	
•	4 QUETTA			109	04 616	1.560
	5 QUETTA	KILLI TIRKHA	91080069	109	73,688	1,552
	6 QUETTA	MOH. EAST HURAMZAI PISHIN		107	129,578	1,813
	7 QUETTA	NR NBP DALBANDIN TURBAT	91080099	107	73,688 129,578 154,226	1,945
	8 QUETTA	BABU MOH. PISHIN	91080095	107	42,526	335
	9 QUETTA	GUD MOLVI MASJID CHAMAN		107	51,224	1,271
	LO QUETTA	KARRELLA MOH.Q/PISHIN	91080117	107	135,495	
	11 QUETTA	MECONGY ROAD RAILWAY H/SOCIETY QTA	9108075	103		
	L2 QUETTA	RAILWAY H/SOCIETY QTA	9108075 9108024	103	61,251	507
	13 QUETTA	MANCONGY KUAD	9108047	103	61,251 106,270	942
-	4 QUETTA	BREACH COLONY	91080040	103	103,839	1,171
	15 QUETTA	KILLI QAMBARANI S/TOWN	9108045		113,561	1,913
-	L6 QUETTA	ARBAB KARAM KHAN/S.Z.RD		103		
	L7 QUETTA		9108044	103	122,987	2,023
	L8 QUETTA	KANSI ROAD	9108056	103	99,516	1,178
-	L9 QUETTA	KILLI JADEEBABAD P'ABAD	9108042	103	148,007	1,908
2	O QUETTA	ZARGHOON ROAD	9108022	103	37,227	295
	21 QUETTA		-	103		2,167
	22 QUETTA	JAN MOHAMMAD ROAD	9008003	103		2,027
	23 QUETTA			103		
. 2	24 QUETTA			103		
2	25 QUETTA	S/TOWN	9108035	103		
	26 QUETTA	GULLY PIR BUKHARI	9008004	103	60,653	
	27 QUETTA	BALOCH GULLY NO.1 NEWABAD	9008002	103		1,884
	28 QUETTA		9108053	103	82,767 128,074 303,260	814
	29 QUETTA	HINDU MOHALLA LORALAI	9108084	103	128,074	992
3	O QUETTA	BAZAR BULEDA TURBAT	91080094	103	303,260	2,189
	1 QUETTA			103	48,836	600
	2 QUETTA	MIRA ABAD PISHIN	9108119	103	106,751	1,681
Č	3 QUETTA	FATEL KUAD QUETTA	9108020	103	5,926 102,984	51
	84 QUETTA	PATEL ROAD QUETTA NR AGRI BANK LORALAI	9108098 91080086	103	102,804	1,671
	DE QUETTA	NADRIN WEN TOURTRI	9108096	103	111,373	445
	36 QUETTA	KABARI BAAR LORALAI ZARGHOON RD JAN MOHD.	9108030	103 103	68,460 17,353	151
	37 QUETTA	KILLI CHAKER KHAN DOMKI	9108043	103	84,672	1,710
	B QUETTA	NR LONI RES'T LORALAI	9108097	103	30,919	251
	19 QUETTA 10 QUETTA	JAT MOHALLAH	9108011	103	89,563	1,747
	1 QUETTA	MURADA ROAD CHAMAN	9108018	103	50,816	1,269
	2 QUETTA	BLOCK NO.4 SAT/TOWN	80080005	103	88,948	1,711
	3 QUETTA	FEDERAL CLY QTA.CANIT	9108051	103	171,183	2,500
	4 QUETTA	KILLI SHAHNAWAZ P-I	9108055	103	103,985	1,859
	5 QUETTA	SAYAL MOH.BEL PAT	9108017	103	45,060	877
	6 QUETTA	KAKAR COLONY	9108030	103	41,663	931
	7 QUETTA	KILLI LAJWAR (K/SAIDAN)	9108070	103	121,100	1,828
	8 QUETTA	GHARIBABAD SIBI	9108028	103	182,707	2,483

TABLE B-II

SR. NO.	A.E.B.	FEEDER / LOCATION	W.O.NO.	PIL#	TOTAL EST'TED COST (RS)	REIM'ABLE COST (\$)
		LT WORK ORDERS				
50 51 52 53 54 55 56 57 58 69 60	QUETTA QUETTA QUETTA QUETTA QUETTA QUETTA QUETTA QUETTA QUETTA QUETTA QUETTA QUETTA QUETTA QUETTA	NAZIR MOHALLAH IMJ ARBOSEEN LORALAI MADRASSA ROAD OLD TEMPLE DERA DMJ ALLAHABAD KILLI KHALIQABAD NR N/BANK DALBANDIN KABARI BAZAR LORALAI MAIN ROAD DHADAR MAIN SARIAB ROAD SHAHRA-E-IQBAL QUETTA RAILWAY RD MUSLIM BAGH MECONGY ROAD	9108016 9108026 9108064 9108012 9108015 9108013 9108099 9108027 9108014 9108058 9108025 9108029 9108074	103 103 103 103 103 103 103 103 103 103	80,706 93,861 222,140 139,886 241,979 94,790 154,491 138,668 114,686 93,844 31,948 273,721 29,992	1,162 1,801 2,820 2,136 3,618 1,443 1,946 2,177 2,048 1,569 250 3,076 320
-			TOTAL		6,156,138	88.524

TABLE B-II

Pending Work Orders Under ADB
Status 30-06-1993
Gummary

R.	A.E.B.	TOTAL Wo's		TOTAL EST TED COST (RS)	REIM'ABLE COST (\$)
	HT WORK ORDERS	, — — — — — — — , — — , —		ه حسی جنب چند چند مید بینو حص خفت خدد هند جنب چنج چنج چید خدد د	، جبت طا ف ت س ن فت سه مند چین بین فقا ساز ش
1	FAISALABAD	14		10,519,601	70,41
2	GUJRANWALA	. 28		27,567,611	190,25
3	HYDERABAD	0	•	. 0	•
4	ISALAMABAD	18		23,675,233	152,71
5	LAHORE	2		886,409	6,02
6	MULTAN	12		14,253,610	93,84
7	Peshawar	20		15,923,935	118,23
8	QUETTA	16		23,141,693	162,12
	· · · · · · · · · · · · · · · · · · ·	110	TOTAL (A) =	115,968,092	793,60
	LT WORK ORDERS				
	LT WORK ORDERS				
1		262		23.338.508	297.72
1 2	FAISALABAD	262 74		23,338,508 7,521,943	
2	FAISALABAD GUJRANWALA	74		7,521,943	297,726 111,650 192,85
2	FAISALABAD GUJRANWALA HYDERABAD	74 114		7,521,943 12,390,436	111,650 192,85
3 4	FAISALABAD GUJRANWALA HYDERABAD ISALAMABAD	74		7,521,943 12,390,436 18,911,049	111,650 192,85 246,42
2	FAISALABAD GUJRANWALA HYDERABAD ISALAMABAD LAHORE	74 114 162		7,521,943 12,390,436 18,911,049 2,439,582	111,650 192,85 246,420 52,290
2 3 4 5	FAISALABAD GUJRANWALA HYDERABAD ISALAMABAD	74 114 162 36		7,521,943 12,390,436 18,911,049	111,650 192,85 246,42
23456	FAISALABAD GUJRANWALA HYDERABAD ISALAMABAD LAHORE MULTAN	74 114 162 36 89		7,521,943 12,390,436 18,911,049 2,439,582 12,117,204	111,650 192,85 246,42 52,290 160,800
234567	FAISALABAD GUJRANWALA HYDERABAD ISALAMABAD LAHORE MULTAN PESHAWAR	74 114 162 36 89 243	TOTAL (B) =	7,521,943 12,390,436 18,911,049 2,439,582 12,117,204 35,689,680	111,65 192,85 246,42 52,29 160,80 532,32
234567	FAISALABAD GUJRANWALA HYDERABAD ISALAMABAD LAHORE MULTAN PESHAWAR	74 114 162 36 89 243 61	TOTAL (B) =	7,521,943 12,390,436 18,911,049 2,439,582 12,117,204 35,689,680 6,156,138	111,65 192,85 246,42 52,29 160,80 532,32 88,52

FUNDS UTILIZATION Status 30-06-1993

TABLE C-I

	· · · · · · · · · · · · · · · · · · ·	USAID		
	<u> </u>	TOTAL	MATERIAL	REIMBURSABLE
ACTIVITY	aOW	UTILIZED	SET OFF	AMOUNT
CERTIFIED WOS	520	\$12,859,690	\$8,195,574	\$4,664,116

TABLE C-II

		ADB		
ACTIVITY	WOs	TOTAL UTILIZED	MATERIAL SET OFF	REIMBURSABLE AMOUNT
CERTIFIED WOS	750	\$ 2,571,775	\$0	\$2,571,775

Based on the records available within EBASCO, the ELR financial status on May 31, 1993, is as follows:

	Dollars x 1000
Available ELR Resources	
FAR Funds Allocated by USAID Material Purchased by USAID	9,490 8,196
Total Allocated ELR Resources	17,686
Total Work Orders Certified (USAID+ADB) Material Offset Amount Reimbursable to WAPDA Total for Certified WOs	8,196 7,236 15,432
Work Orders Pending Completion Based on PILs (USAID+ADB)	•
Material to be Offset	0
Value of WOs Pending	2,496
Remaining Available Resources to WAPDA Material Available in the Stores	0
FAR Funds to be Utilized	ŏ