

YOUR AMERICA





SULPHUR WORKS LOOP ROAD OBLITERATION



YOUR AMERICA





SULPHUR WORKS LOOP ROAD OBLITERATION



YOUR AMERICA





SULPHUR WORKS LOOP ROAD OBLITERATION



YOUR AMERICA





SULPHUR WORKS LOOP ROAD OBLITERATION AND CULVERT REMOVAL



YOUR AMERICA





SULPHUR WORKS LOOP ROAD OBLITERATION AND CULVERT REMOVAL



YOUR AMERICA






SULPHUR WORKS LOOP ROAD OBLITERATION



YOUR AMERICA





ROAD SHOULDER AND PULLOUT OBLITERATION



YOUR AMERICA





PULLOUT LENGTH REDUCTION



YOUR AMERICA





BEFORE AFTER



YOUR AMERICA



BEFORE



YOUR AMERICA



BEFORE



DURING



YOUR AMERICA





BEFORE AFTER



YOUR AMERICA



BEFORE



YOUR AMERICA



BEFORE



EXCAVATION AND PLACING ROCK



YOUR AMERICA







EXCAVATION AND PLACING ROCK



YOUR AMERICA





BEFORE

TOPSOIL PLACED



YOUR AMERICA






BEFORE

AFTER




YOUR AMERICA



BEFORE



YOUR AMERICA




BEFORE



DURING CONSTRUCTION



YOUR AMERICA





BEFORE

AFTER



YOUR AMERICA



BEFORE



YOUR AMERICA



BEFORE



DURING CONSTRUCTION



YOUR AMERICA





BEFORE AFTER



YOUR AMERICA





BEFORE AFTER



YOUR AMERICA



BEFORE



YOUR AMERICA





BEFORE

SLIPOUT DURING EXCAVATION



YOUR AMERICA





BEFORE

CLOSE UP OF SLIPOUT DURING CONSTRUCTION



YOUR AMERICA





BEFORE

DURING EXCAVATION



YOUR AMERICA





BEFORE

PLACING ROCK AND FILL MATERIAL



YOUR AMERICA





BEFORE AFTER



YOUR AMERICA



BEFORE



PRIOR TO CARVED SHOTCRETE APPLICATION



YOUR AMERICA




SHOTCRETE TEST PANELS



APPLYING SHOTCRETE TO TEST PANELS



YOUR AMERICA



CARVING SHOTCRETE
TEST PANELS



PANELS AND PAINT
APPLICATION







APPLYING SHOTCRETE TO MSE WALL



CARVING SHOTCRETE



YOUR AMERICA





BEFORE

AFTER



YOUR AMERICA






BEFORE

AFTER



YOUR AMERICA





FORMLINER TEST PANEL OF ROCK SIZES, SHAPES, TEXTURES AND COLORS



YOUR AMERICA



LAYOUT PANEL



DEVELOPING STONES WITH PLASTER



YOUR AMERICA



PANELS IN DIFFERENT STAGES
OF DEVELOPMENT



CONTINUING TO DEVELOP STONES WITH PLASTER



YOUR AMERICA





FINAL ADJUSTMENT TO STONES USING SHAPING TOOLS AND CLAY