

An Introduction to 3rd Generation Light Sources

Fernando Sannibale

UCB Physics 39 - Particle Accelerators: From Fundamental Research to Applied Science, April 4, 2007

1

Contents



Introduction (accelerators and applications)

Motivation for building a light source

How particles generate light

Storage ring accelerator basics

3rd generation light sources



Particle accelerators are devices producing beams of energetic particles such as ions, protons, neutrons, electrons, positrons, molecules, ...

Accelerators represent a fundamental research tool in science and technology that allowed for revolutionary progresses in many fields.

These include:

- Ultra-precise electron microscopy
- Fundamental particle physics
- High brightness photon sources for material science, spectrometry, protein crystallography,
- Ion Implanters for surface modification, accelerators for sterilization and polymerization, ...
- Radiation surgery and diagnostics, therapy of cancer, ...



World wide inventory of accelerators, in total 15,000.Data collected by W. Scarf and W. Wiesczycka
(See U. Amaldi Europhysics News, June 31, 2000)CategoryNumberIon implanters and surface modifications7,000

	Accelerators in industry	1,500	
	Accelerators in non-nuclear research	1,000	
	Radiotherapy	5,000	
	Medical isotopes production	200	
	Hadron therapy	20	
<	Synchrotron radiation sources	70	
	Nuclear and particle physics research	110	

• About half of the world's 15,000 accelerators are used as ion implanters, for surface modification and for sterilization and polymerization.

• The ionization arising when charged particles are stopped in matter is often utilized for example in radiation surgery and therapy of cancer. At hospitals about 5,000 electron accelerators are used for this purpose 4

First Accelerator-Based Light Source






Cathode Ray Tube

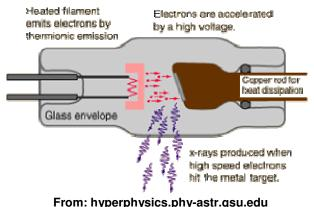




In 1895 Röntgen, using a cathode ray tube discovered the x-rays. (1901 Nobel Prize)



But it was only in 1897 that Thomson discovered the electron, showing that the cathode rays were these small negative charged particles being accelerated in the tube. (1906 Nobel Prize)



Particle accelerators were used even before being discovered!


Modern Storage Ring Based Light Sources











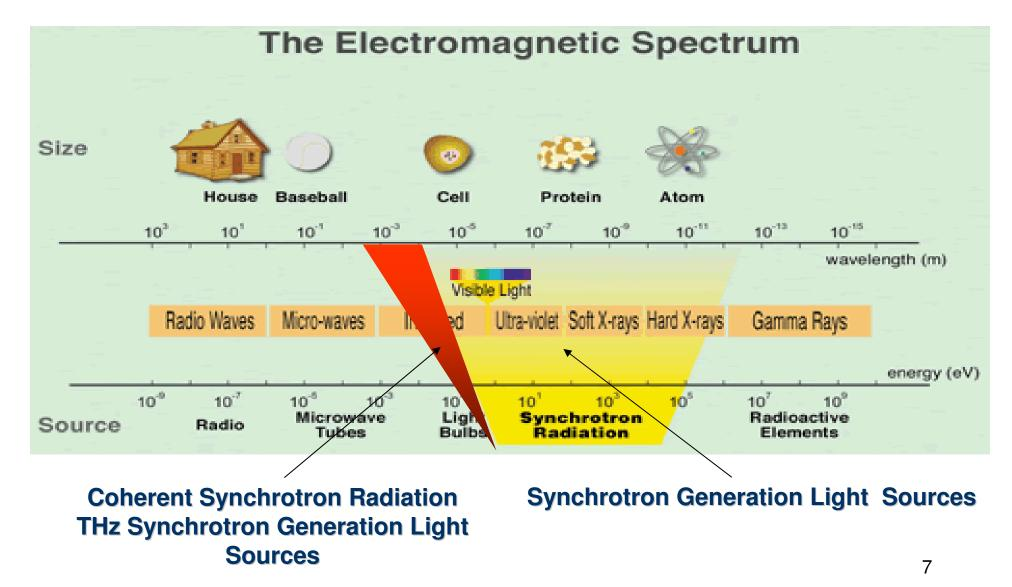
Modern synchrotron light sources are accelerators optimized for the production of synchrotron radiation.

ALS Fundamental Training - Introduction to Accelerators and Generation Light Sources, February 2007

6

Synchrotron Radiation Electromagnetic Spectrum





ALS Fundamental Training - Introduction to Accelerators and Generation Light Sources, February 2007

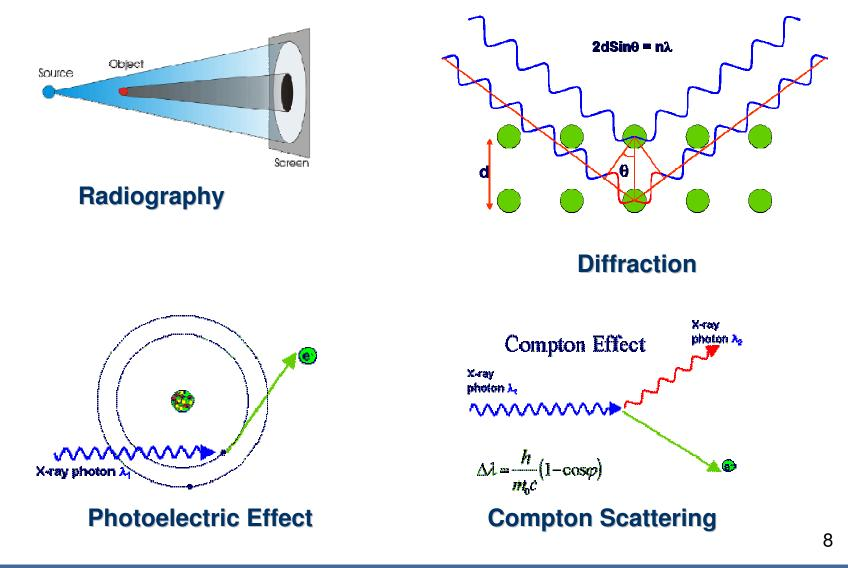
Interaction of Photon's with Matter

An Introduction to 3rd

Generation Light Sources

F.Sannibale





ALS Fundamental Training - Introduction to Accelerators and Generation Light Sources, February 2007

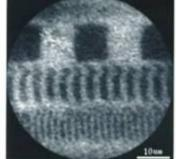
Applications




- Medicine
- Biology
- Chemistry
- Material Science
- Environmental Science
- and much more

Materials Science

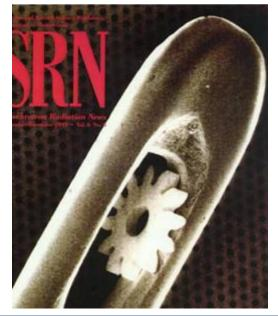





Visualizing magnetic bits on a computer hard drive




Using SR to learn how high temperature superconductors work



Using synchrotron radiation (SR) to make miniature mechanical and electromechanical devices and generating smaller and smaller chips devices by UV and EUV (13.5 nm) Lithography



45 nm 3:1



39 nm 3:1

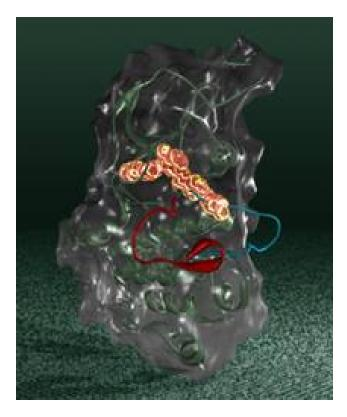
10

An Introduction to 3rd F.Sannibale

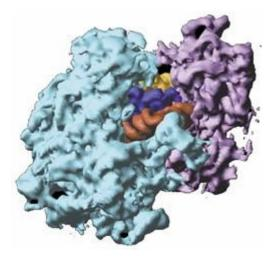
Generation Light Sources Protein Crystallography



Drug Design GLEEVEC



Understanding how protein's are made



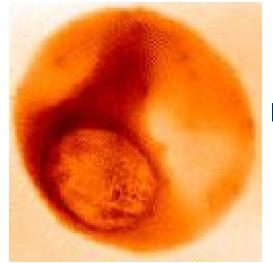
Ribosomes make the stuff of life. They are the protein factories in every living creature, and they churn out all proteins ranging from bacterial toxins to human digestive enzymes

Leukemia

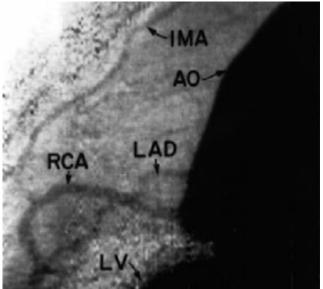
11

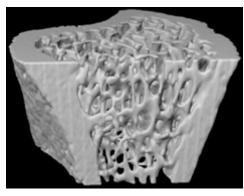
Cellular Imaging and Biomedicine

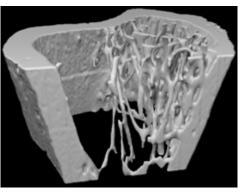




This is an image taken with the x-ray microscope of a malaria-infected blood cell. Researchers at Berkeley Lab use pictures like this to analyze what makes the malaria-infected blood cells stick to the blood vessels.







before estrogen loss after estrogen loss

Image of a human coronary artery taken with synchrotron radiation at SSRL

Studies of osteoporosis at SSRL

ALS Fundamental Training - Introduction to Accelerators and Generation Light Sources, February 2007

Art & Archaeology



Sulfuric acid causing the decay of the *Vasa*, the Swedish warship which sank in Stockholm harbor in 1628



Virgin, Child, and Saint John A renaissance panel painting by Jacopo Sellaio or Filippino Lippi being restored at the Cantor Art Center



An Introduction to 3rd Generation Light Sources F.Sannibale Seminal scientific discoveries



18 Nobel Prizes Based on X-ray Work

Chemistry

- 1936: Peter Debye
- 1962: Max Purutz and Sir John Kendrew
- 1976 William Lipscomb
- 1985 Herbert Hauptman and Jerome Karle
- 1988 Johann Deisenhofer, Robert Huber and Hartmut Michel
- 1997 Paul D. Boyer and John E. Walker
- 2003 Peter Agre and Roderick Mackinnon

Physics


- 1901 Wilhem Rontgen
 1914 Max von Laue
 1915 Sir William Bragg and son
 1917 Charles Barkla
 1924 Karl Siegbahm
 1927 Arthur Compton
- 1981 Kai Siegbahn

Medicine

- 1946 Hermann Muller 1962 Frances Crick, James Watson and Maurice Wilkins
- 1979 Alan Cormack and Godrey Hounsfield



20 000 Users World-Wide



• 54 in operation in 19 countries used by more than 20,000 scientists • 8 in construction • 11 in design/planning

For a list of SR facilities around the world see http://ssrl.slac.stanford.edu/SR_SOURCES.HTML www.sesame.org.jo

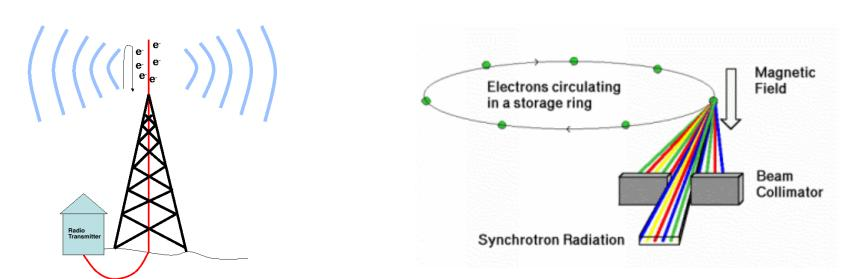
ALS Fundamental Training - Introduction to Accelerators and Generation Light Sources, February 2007

How Accelerators Can Generate Light from Charged Particles?



Electrons accelerating by running up and down in a radio antenna emit radio waves (long wavelength electromagnetic waves)

 Synchrotron radiation is electromagnetic radiation emitted when charged particles are radially accelerated (move on a curved path).




Both cases are manifestation of the same physical phenomenon: Charged particles radiate when accelerated.

The Classical Picture



The theory for the radiation from charged particles can be derived in the framework of classical electromagnetism.



- In 1897 Joseph Larmor derived the expression for the instantaneous total power radiated by an accelerated charged particle.

 $P = \frac{q^2}{6\pi\varepsilon_0 c^3} a^2$ Larmor Power

1898 Liénard:

ELECTRIC AND MAGNETIC FIELDS PRODUCED BY A POINT CHARGE MOVING ON AN ARBITRARY PATH

(by means of retarded potentials)

	L'Eclairage	Électrique
1	REVUE RERDONADAI	BE D'ELECTRICITÉ

DIARCTICN SCIENTISTURE 1. Mart. Performer of Heat Performance. Name in Status – a Factorization of Content in Tence. Montre do Tencio en 6 SPERASE, Promotion do Sectoria, Romano do Contentitarione. Montre a Flucture – a 1. PERES. Primare de Tencio do Nova. Status do Contentilarizatione. Montre a Flucture – a 1. PERES. Primare do Tencio do Nova. Status do Contenti-8. MORTO, Primare aprox of Tenciona.

	T QUELOSTROS EN UN PRINT ET ANURÉE
Admetistical qu'une masse discritique en mogramismo de dessaré y et de visione a en chaque pouse produit la mome champ qu'un	
averane de conduction d'intentión ay. En con-	$(Y^{i}a = -(y))a = -e^{iy}b$.
nervous las nerations d'un précédent unicie [] neres abbiendress proir découtient la champ.	$\left(V^{*} \mathbf{x} = - \frac{\sigma}{M^{*}} \right) f^{*} \mathbf{x} = \sigma \langle V \rangle \langle \mathbf{x}_{1} \rangle$
les équations	(13 = 5) (in - 43)
:::(승-숏)===+ 등 ===	$\left(\nabla \mathbf{k} - \frac{\mathbf{p}}{\mathbf{k}T}\right)\mathbf{E} = -i\mathbf{k}\nabla \mathbf{p}_{\mathbf{k}}$
<(중-중)=-☆중 =	On activity and conditions (g or (b) on p
"www.line.com/kgases.dudaitees.pur.potenveusion. Internation of the active line.internation	++=- A- + K
>= (∯ + ∯ + ∰ - ⊕	•
5.5.5.	Quant son aquations (1) h (2), pour qu'ait voient activitien, il fautes que, et plus de
In a space dispersion of displated-	et 25, et al la confiden
lations) for columnts	중+중+중+성++ ·
(m-5)m-5-5-5 10	Ourspensioness Extend in Experient
$\left(\nabla Q = \frac{d^2}{2d^2}\right) = d^2 \nabla \left[\frac{d}{dq} \cdot (\alpha_1) + \frac{d}{Q^2} \cdot (\alpha_1)\right] \Rightarrow t$	On suit que la solution la plus générale e la suit-anne i
(b) An elevery of Lawren, E Beller, pr. Alertopa, 1, 207. (b) Web (5, 5), while the supported of the lawren support report (0, 1, 5), while the approximate that U form.	$t = \int \frac{d \left[e_{i} \varphi_{i}^{*} g_{i}^{*} g_{i} \phi_{i}^{*} - \frac{1}{2} \varphi_{i}^{*} \right]}{d} dd$

Fig. 1. Free sup of Libert's 1890 appe

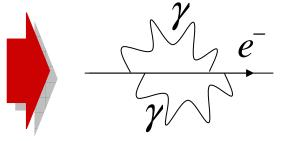
- and in 1898 Alfred Lienard (before the relativity theory!) extended Larmor's result to the case of a relativistic particle undergoing centripetal acceleration in a circular trajectory



A Different Point of View



• According to quantum field theory, a particle moving in the free space is "surrounded" by a cloud of virtual photons that appear and disappear and that indissolubly travel with it.



 The acceleration process acts as a "kick" that separates the particle from its photons that become real and independently observable.

•Lighter particles are "easier" to accelerate and radiate photons more efficiently than heavier particles.

Charge at rest: Coulomb field



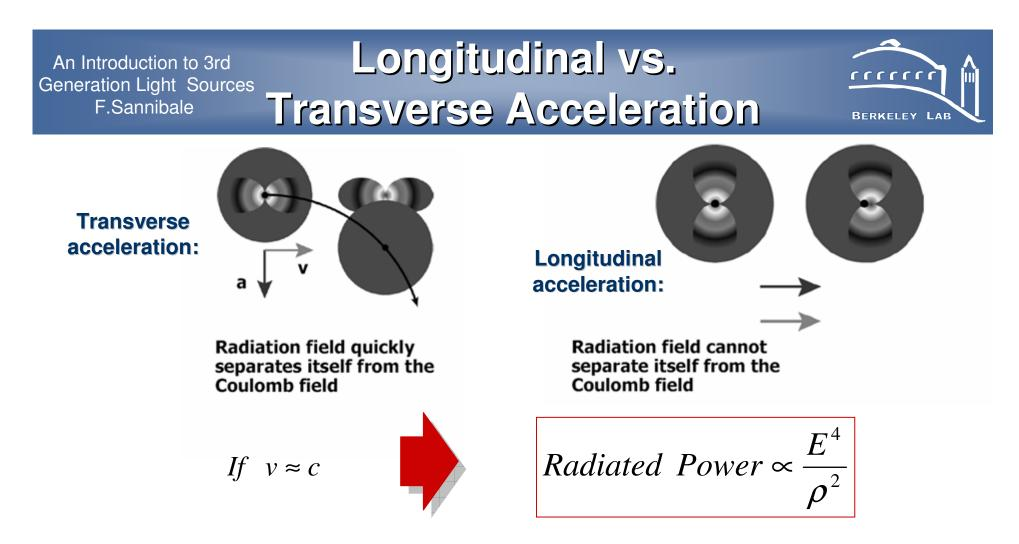
Uniformly moving charge

Accelerated charge

In the field of the magnets in a synchrotron, charged particles move on a curved trajectory. The transverse acceleration, if strong enough, allows for the separation and synchrotron radiation is generated.

18

ALS Fundamental Training - Introduction to Accelerators and Generation Light Sources, February 2007



 $v \equiv particle \ speed, \ c \equiv speed \ of \ light, \ \rho \equiv curvature \ radius, \ E \equiv particle \ energy$

• Radiated power for transverse acceleration increases dramatically with energy. This sets a practical limit for the maximum energy obtainable with a storage ring, but on the other hand makes the construction of synchrotron light sources extremely appealing! 19

ALS Fundamental Training - Introduction to Accelerators and Generation Light Sources, February 2007



We just showed that if we accelerate charged particles to a velocity approaching the speed of light and that if we force them on curved trajectories we can generate high intensity radiation.

We also saw that the lighter the particle the easier is to accelerate it to ~ speed of light.

Electron mass $\approx 9.1095 \times 10^{-31} \text{ kg}$ Proton mass $\approx 1.6726 \times 10^{-27} \text{ kg}$

Electrons (positrons) storage rings are the ideal candidates for an accelerator-based light source!

Building an Accelerator: The Main Ingredients



- Maxwell Equations in vacuum (SI Units – differential form):

 $\nabla \cdot \overline{E} = \frac{\rho}{\varepsilon_0}$ $\nabla \times \overline{E} = -\frac{d\overline{B}}{dt}$

Coulomb's or Gauss' law for electricity

Faraday's law

 $\nabla \cdot \overline{B} = 0$


Gauss' law for magnetism


$$\nabla \times \overline{B} = \mu_0 \overline{J} + \mu_0 \varepsilon_0 \frac{dE}{dt}$$

Ampere's law

- Lorentz Force:

$$\overline{F} = q \left(\overline{E} + \overline{v} \times \overline{B} \right)$$





Changing the Particle Energy



$$\overline{F} = q \left(\overline{E} + \overline{v} \times \overline{B} \right)$$
$$W = \int \overline{F} \cdot d\overline{l} = q \int \overline{E} \cdot d\overline{l} + q \int \left(\overline{v} \times \overline{B} \right) \cdot d\overline{l}$$

B fields can change the trajectory of a particle But <u>cannot</u> do *work* and thus change its energy

$$\overline{F} = q\overline{E} \qquad W = q\int \overline{E} \cdot d\overline{l}$$

Charged particle energy can be modified by electric fields.

22

An Introduction to 3rd Confining Charged Particles Generation Light Sources F.Sannibale on a Specific Trajectory

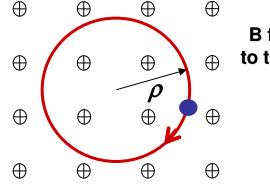


Both electric and magnetic field can be used for confining and steering charged particles.

$$\overline{F} = q(\overline{E} + \overline{v} \times \overline{B})$$
$$\overline{F} = q \overline{v} \times \overline{B}$$

But in the great majority of particle accelerators is mainly the magnetic field used for the scope.

For example, it is well known that a particle with momentum *p* and charge *q* inside an uniform magnetic field *B* moves on a circle.



B field perpendicular to the viewgraph plane

$$\rho = \frac{p}{qB}$$

Larmor Radius

Approaching the Speed of Light

 $\beta = \frac{v}{c} \Rightarrow 0 \le \beta \le 1$

 $\gamma = \frac{1}{\sqrt{1 - \beta^2}} = \frac{E_T}{m_0 c^2}$

 γ 14t

0.2

12 10



 $\frac{1}{1}\beta$

0.8

0.6

0.4

 $v \leq c$ always

The special relativity states that the speed of light is a velocity limit:



The relativistic momentum:

 $p = \gamma m_0 v$ $p = m_0 v$ $v \ll c$ $p \cong \gamma m_0 c$ $v \approx c$

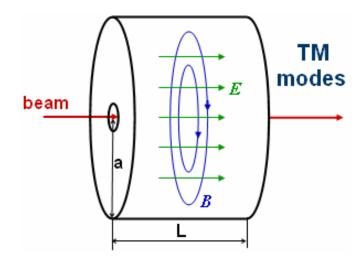
- The electron case:

If $E_T = 10$ MeV $\Leftrightarrow \gamma \cong 20.6 \Leftrightarrow \beta \cong 0.9988 \approx 1$

For energies of ~ 10 MeV and above, electrons are "relativistic" particles traveling at the speed of light. 24

An Introduction to 3rd Controlling the Electric Field Generation Light Sources F.Sannibale For Beam Acceleration



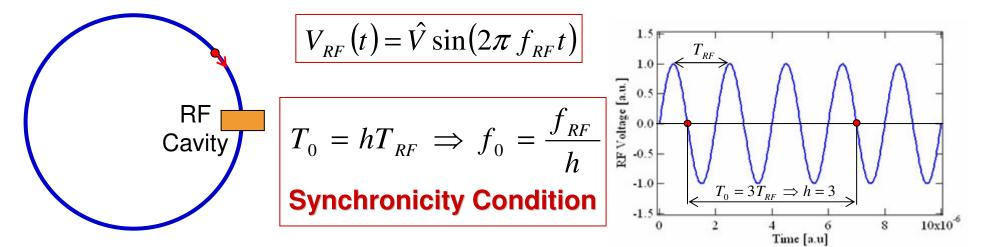


For the TM₀₁₀ mode in metallic "pillbox":

$$E_z^{TM_{010}} = E_0(r)\cos(\omega_c t)$$
$$f_c = \omega_c/2\pi = 2.405 c/2\pi a$$

Example $f_0 = 500 MHz \iff a = 229.5 mm$

In a storage ring, the energy is controlled by one or more RF cavities:



Real RF Cavities









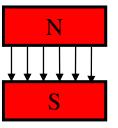


Using the Magnetic Field for Beam Confinement



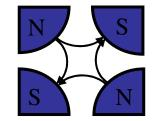
There are several magnet types that are used in storage rings, for example:

Dipoles \rightarrow used for steering $B_x = 0$ $B_y = B_o$



Quadrupoles \rightarrow used for focusing

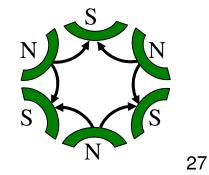
$$B_x = K y$$
$$B_y = K x$$



Sextupoles → used for chromatic correction


$$B_x = 2S xy$$

$$B_y = S (x^2 - y^2)$$



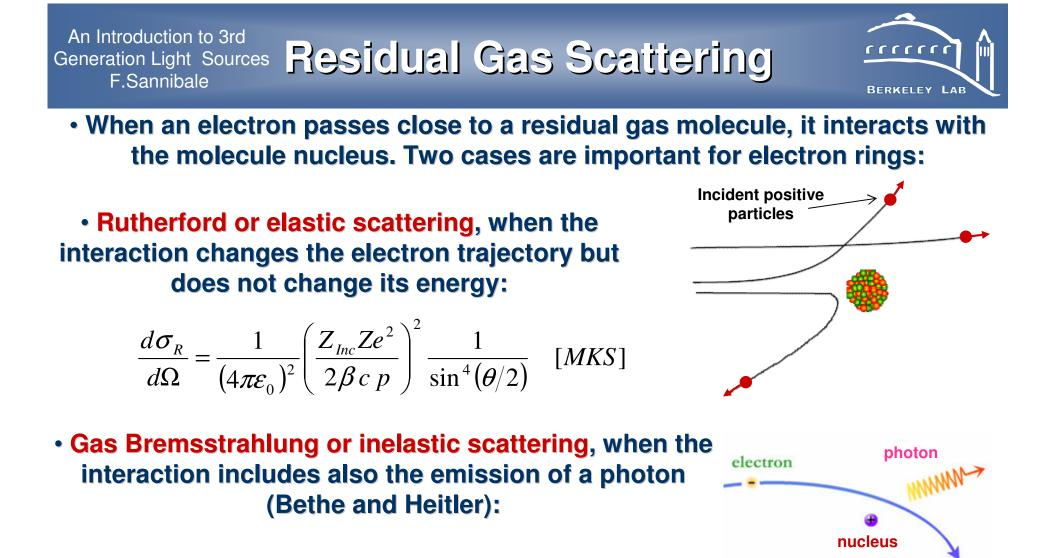












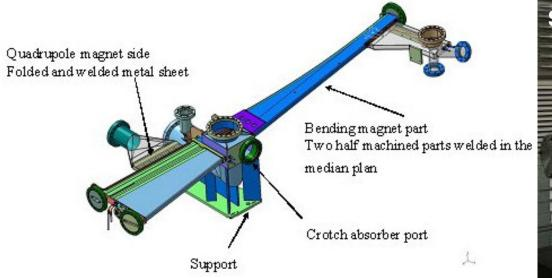
$$\frac{d\sigma_B}{d\kappa} = \alpha \frac{Z^2 r_0^2}{\kappa} \left\{ \left[\frac{4}{3} \left(1 - \frac{\kappa}{E_0} \right) + \left(\frac{\kappa}{E_0} \right)^2 \right] \left[\varphi_1(\kappa_1) - \frac{4}{3} \ln Z \right] + \frac{2}{3} \left(1 - \frac{\kappa}{E_0} \right) \left[\varphi_2(\kappa_1) - \varphi_1(\kappa_1) \right] \right\}_{29} \right\}$$

Vacuum Requirements



 Evaluating the loss rate of particles due to residual gas scattering for the typical electron ring case, one finds that a vacuum pressure as small as 10⁻⁹ Torr is typically required for ensuring many hours of beam lifetime.

• This can be achieved only by enclosing the beam inside a vacuum chamber and using a sophisticate pumping system for *ultra high vacuum* (UHV).



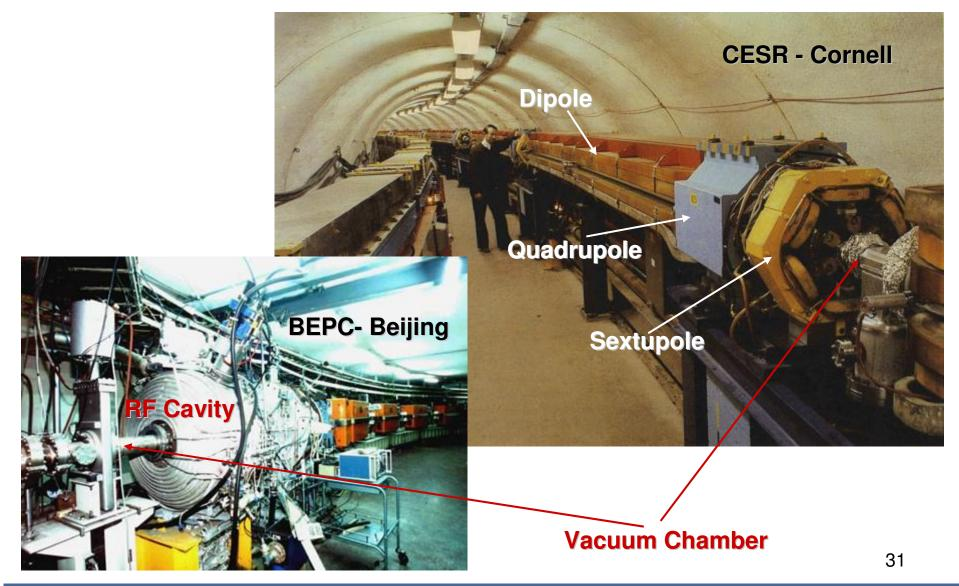
An Introduction to 3rd

Generation Light Sources F.Sannibale



All Things Together






Synchrotrons & Storage Rings



• In 1943 M. Oliphant conceived the synchrotron where the radius is fixed and all the fields can be confined only around the fixed orbit.

$$R = \frac{\gamma m_0 \beta c}{ZeB} = \text{constant} \implies B \text{ must scale} \propto \text{ to } \beta \gamma$$

 Synchrotrons have achieved energy as high as 100 GeV for electrons and 1000 GeV for protons



• A synchrotron operates as a storage ring when the particles are not accelerated but just stored at a fixed energy for a relatively long time. Colliders, synchrotron light sources, ... 32

A Glance to the Particle Motion in a Storage RIng

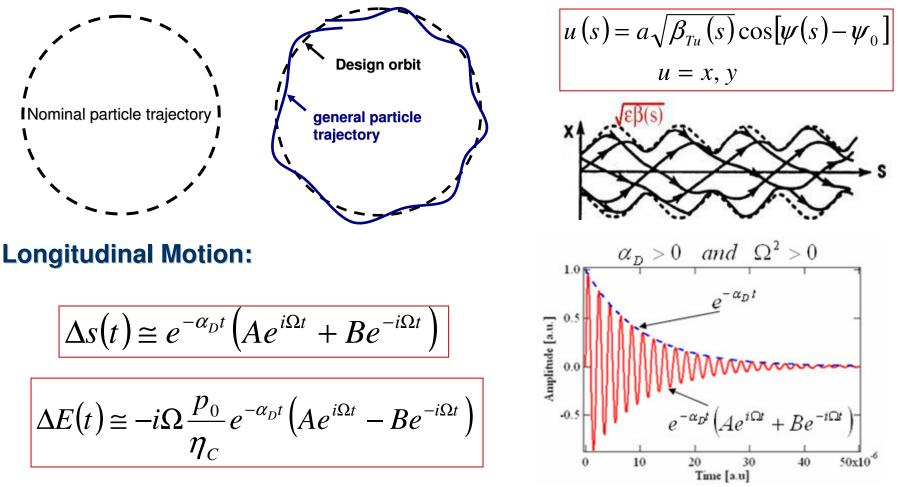


Transverse Plane Motion:

An Introduction to 3rd

Generation Light Sources

F.Sannibale



The electrons oscillate around the nominal particle position and energy! Damping of the oscillation is due to the emission of synchrotron radiation.

Time Scale in Storage Rings



Now that we have briefly discussed the motion of a particle in an accelerator for all the planes. It can be useful remarking the time scale for the different phenomena governing the particle dynamics in a storage ring.

Revolution period: ~ hundreds of ns to μ s

Transverse (betatron) oscillations: ~ tens of ns

Longitudinal (synchrotron) oscillations: ~ tens of µs



 So far we have discussed the dynamics of a single particle.
 The number of particles per bunch in most accelerators is typically between 10⁵ to 10¹³.

 Integrating the particle motion for such a large number of particles along long accelerators can prove to be a quite tough task!

- Fortunately, *statistical mechanics* gives us very developed tools for representing and dealing with sets of large number of particles.
- The particles loose their individuality and are now represented by their distribution in the coordinate-momentum space (phase space).
 The evolution of such a distribution in the ring can be studied and the behaviour of the whole beam can be characterized.

Flux and Brightness of a Light Source

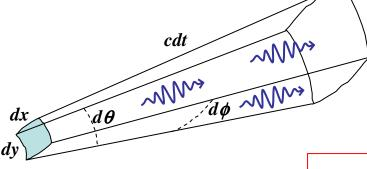


• The Photon Flux of a light source is defined as:



•Brightness is the main parameter characterizing the performance of a light source.

• Brightness is defined as the number of photons in bandwidth in the elementary volume:



Brightness = **# of photons in given** $\Delta\lambda/\lambda$

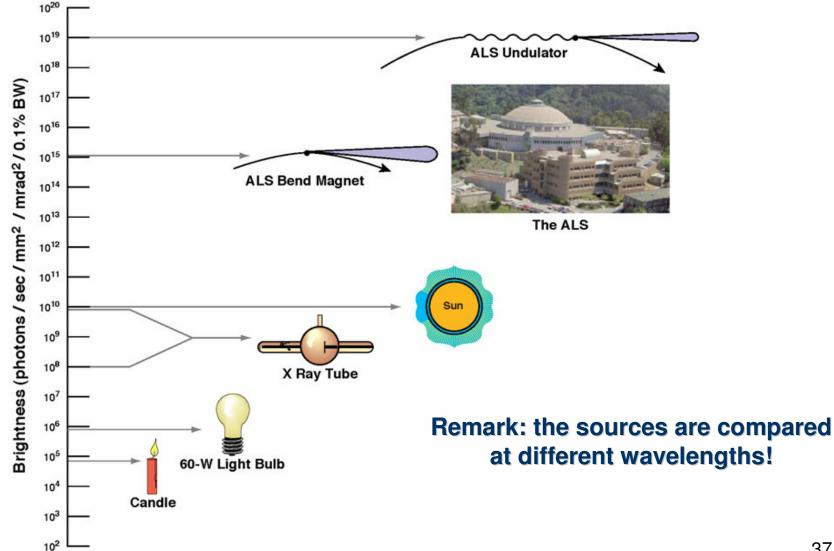
sec, mrad θ , mrad ϕ , mm²

$$Flux = \frac{d\dot{N}}{d\lambda} = \int Brightness \, dS \, d\Omega$$

36

ALS Fundamental Training - Introduction to Accelerators and Generation Light Sources, February 2007

An Introduction to 3rd Generation Light Sources F.Sannibale Synchrotron Light Source?



ALS Fundamental Training - Introduction to Accelerators and Generation Light Sources, February 2007

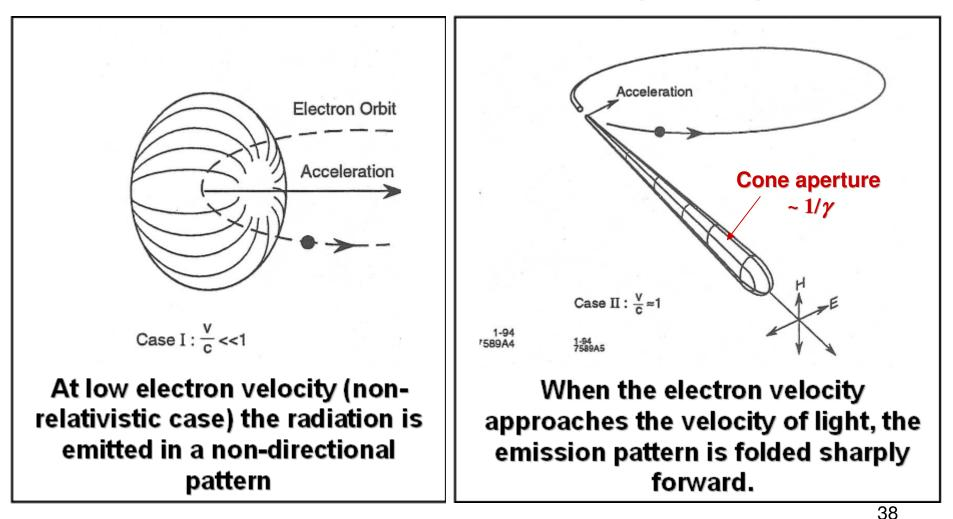
.....

BERKELEY LAB

Synchrotron Radiation Angular Distribution



• Radiation becomes more focused at higher energies.



An Introduction to 3rd Generation Light Sources F.Sannibale How to Optimize a Synchrotron Light Source



The ultimate performance parameter of a synchrotron light source is the brightness.

The battle for the brightness maximization is fought in two fronts:

 In the storage ring parameters, by increasing the current and designing new lattices capable of smaller emittances (phase space volume occupied by the particles). Currents of hundreds of mA and lattices with ~ 1 nm emittance are typically used.

– In the ring elements where the synchrotron radiation is actually generated: <u>dipole magnets and insertion devices</u>. And this is where spectacular improvements have been achieved!

Light sources are usually classified for increasing brightness as:

– 1st generation: "parasitic" synchrotron radiation sources from dipoles in colliders.


- 2nd generation: dedicated storage rings with light ports in dipoles
- 3rd generation: dedicated storage rings with insertion devices
- 4th generation: free electron lasers, ...

Bend Magnet



Normal-Conductive ~ 1.5 T Max

"C" shaped for allowing to the radiation to leave the magnet



40

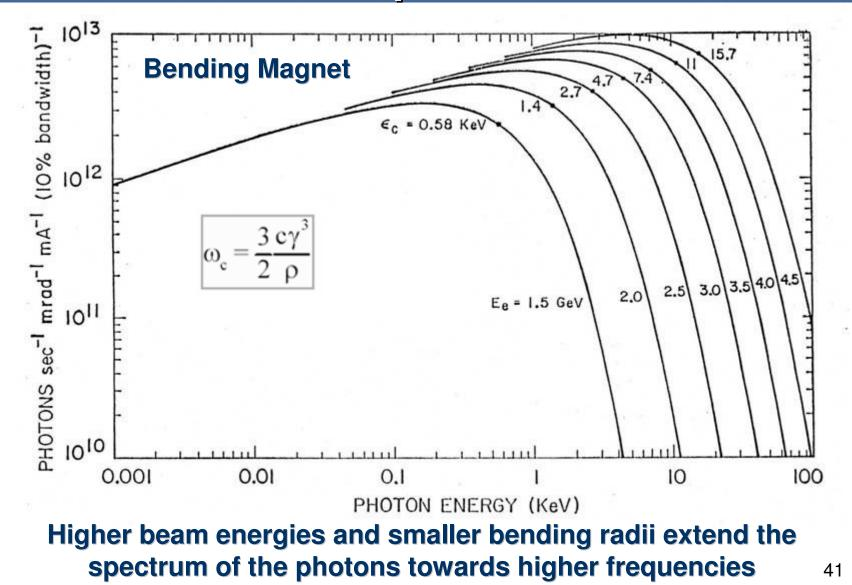
Spectrum Energy from a Dipole Source

An Introduction to 3rd

F.Sannibale

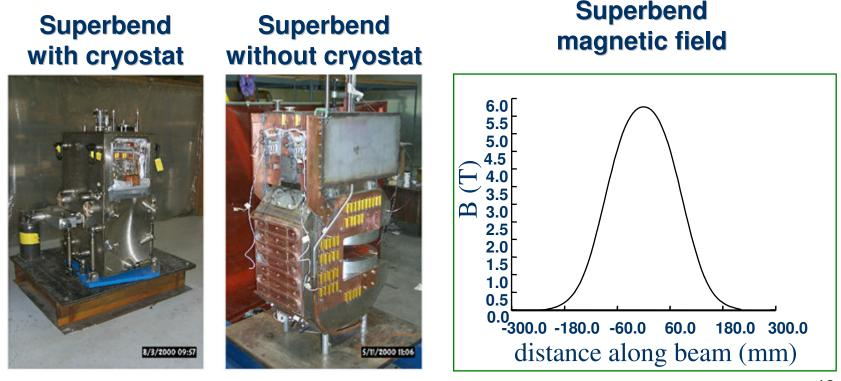
Generation Light Sources







At the Advanced Light Source three of the existing thirty six 1.3 T dipoles were replaced by three 5 T superconducting dipoles ("superbends") for extending the spectrum to higher frequencies (> 10 KeV photons).




ALS Fundamental Training - Introduction to Accelerators and Generation Light Sources, February 2007

42

Undulators and Wigglers



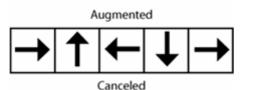


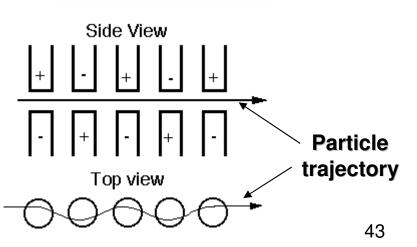
Permanent Magnets

Invented by Klaus Halbach



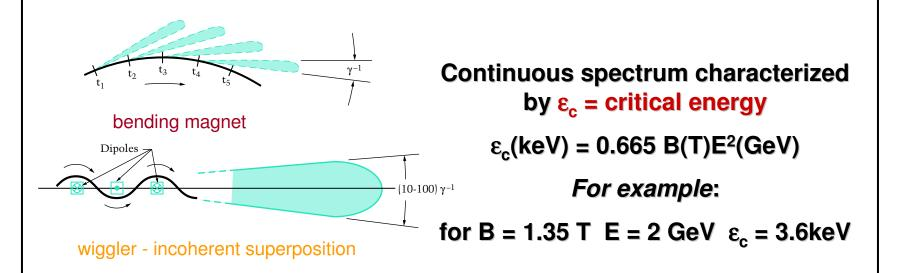
Simple Halbach Array





How Synchrotron Radiation An Introduction to 3rd **Generation Light Sources** is Generated in Storage Rings **F.Sannibale**





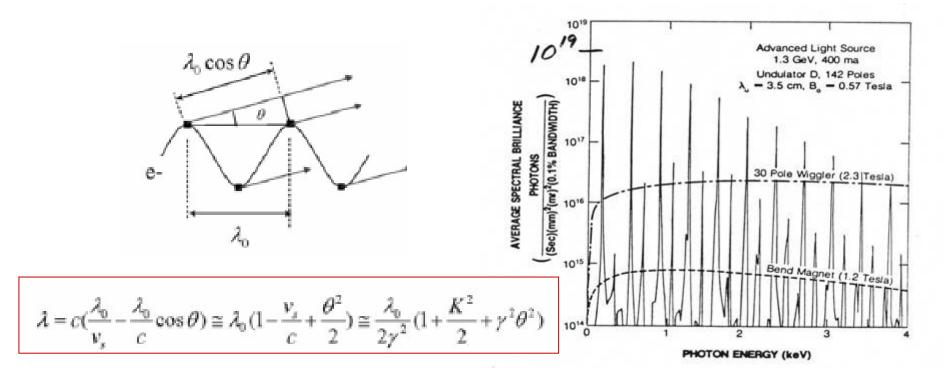
Quasi-monochromatic spectrum with peaks at lower energy than a wiggler $\lambda_1 = \frac{\lambda_u}{2\gamma^2} (1 + \frac{K^2}{2}) \sim \frac{\lambda_u}{\gamma^2}$ (fundamental) $(\gamma \sqrt{N})^{-1}$ $\epsilon_{1} (\text{keV}) = \frac{0.95 \text{ E}^{2} (\text{GeV})}{\lambda_{11}^{(\text{cm})} (1 + \frac{\text{K}^{2}}{2})}$ $K = \gamma \phi$ where ϕ is the angle in each pole + harmonics at higher energy

ALS Fundamental Training - Introduction to Accelerators and Generation Light Sources, February 2007

undulator - coherent interference

Undulator Radiation





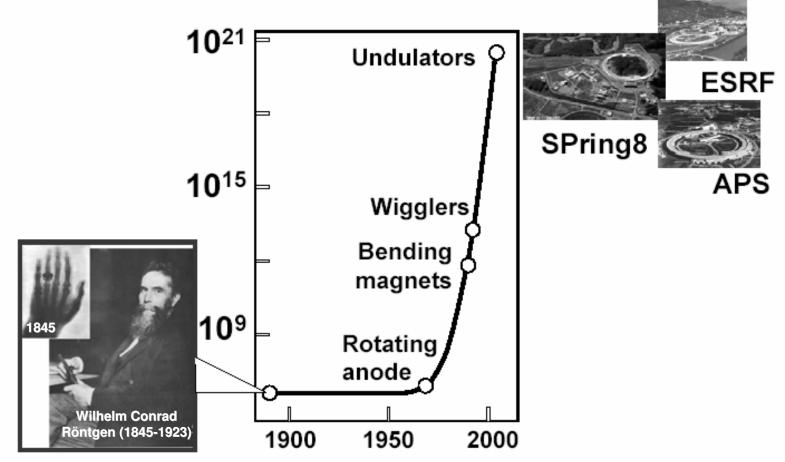
Photons emitted by different poles interfere transforming the continuous dipole-like spectrum into a discrete spectrum

The condition for constructive interference requires that, while traveling along one period of the undulator, the electrons slip by one radiation wavelength with respect to the (faster) photon. 45

Steep Growth in Brightness



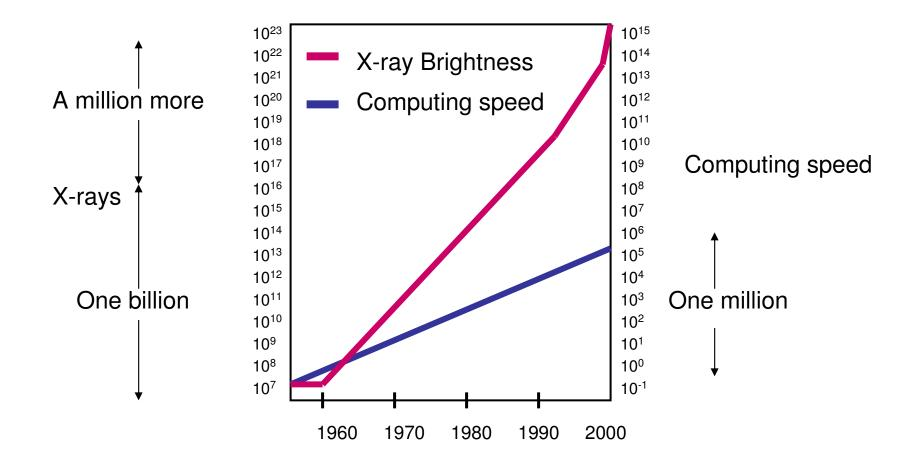
(units: photons/mm²/s/mrad², 0.1% bandwidth)



ALS Fundamental Training - Introduction to Accelerators and Generation Light Sources, February 2007

46

An Introduction to 3rd Generation Light Sources F.Sannibale Growth in X-ray Brightness vs. Growth in Computing Speed



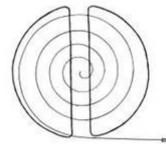
ALS Fundamental Training - Introduction to Accelerators and Generation Light Sources, February 2007

rrrrr

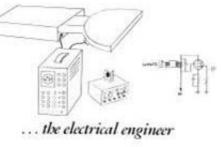
BERKELEY LAB


An Introduction to 3rd Generation Light Sources F.Sannibale Different Points of View

The Cyclotron, as seen by ...



... the inventor








... the experimental physicist



From LBNL Image Library Collection

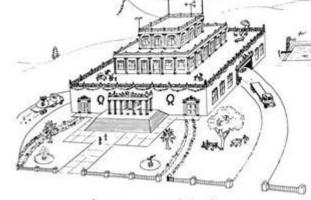
By Dave Judd and Ronn MacKenzie



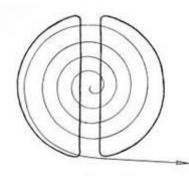
....the visitor



... the laboratory director



... the governmental funding agency



... the student

UCB Physics 39 - Particle Accelerators: From Fundamental Research to Applied Science, April 4, 2007