NY-Monsey New Square Trails Corporation

Eight Washington Avenue Spring Valley, NY 10977 (914)354-7026

Chief Executive Officer: Chaim Lunger,

President ID Number: 2135


System Wide Information

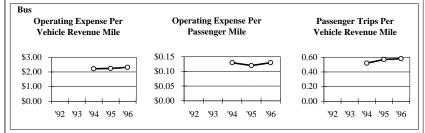
Modal Information


General Information Urbanized Area (UZA) Statistics - 1990 Census		Financial Information	
		Sources of Operating Funds Expended	
New York, NYNortheastern NJ		Passenger Fares	\$1,312,065
Square Miles	2,967	Local Funds	110,700
Population	16,044,012	State Funds	838,468
Population Ranking Out of 405 UZA's	1	Federal Assistance	0
-		Other Funds	0
		Total Operating Funds Expended	\$2,261,233
Service Area Statistics			
Square Miles	176		
Population	274,812	Summary of Operating Expenses	
•		Salaries/Wages/Benefits	\$765,869
Service Consumption		Materials & Supplies	196,763
Annual Passenger Miles	16,479,306		0
Annual Unlinked Trips	526,587	Other Operating Expenses	1,156,056
Average Weekday Unlinked Trips	1.977	Total Operating Expenses	\$2,118,688
Average Saturday Unlinked Trips	108		. , -,
Average Sunday Unlinked Trips	226	Reconciling Cash Expenditures	\$142,545
Service Supplied			
Annual Vehicle Revenue Miles	915,387	Sources of Capital Funds Expended	
Annual Vehicle Revenue Hours	54,476	Local Funds	\$0
Total Fleet	24	State Funds	0
Vehicles Operated in Maximum Service	24	Federal Assistance	0
Base Period Requirement	-0	Total Capital Funds Expended	so

Vehicles Operated in Maximum Service	Uses of Capital Funds

	Directly	Purchased		Rolling	Facilities	
	Operated Tra	ansportation		Stock	and Other	Total
Bus	24	0	Bus	\$0	\$0	\$0







Source: 1996 National Transit Database