University of Minnesota – Twin Cities, Minneapolis, MN

2004 EPA STAR Graduate Fellowship Conference

Next Generation Scientists—Next Opportunities



Environmental Issue

Organic Matter + Disinfectant -> **Disinfection By-Products**

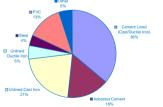
Presence of DBPs in Drinking Water

Compound	R- Group	Average Concentration
		(µg/L)
Chloroform	Н	13.15
Trichloroacetic Acid	СООН	5.4
Dichloroacetonitrile	CN	1.2
1,1,1-Trichloropropanone	COCH3	0.6
Chloral Hydrate	СОН	2.18
Chloropicrin	NO ₂	0.12

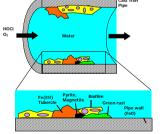
*Adapted from Krasner et al., (1989) J. AWWA 81(8):41

As DBPs travel through the drinking water distribution system they come in contact with the pipe surface

Composition of pipe materials in the distribution system in the U.S.



There are over 65,000 miles of unlined iron pipe in place in the U.S. (AwwaRF, 1996)



Over time, the iron surface is corroded and tubercles are formed

DBPs may react with iron pipe surface DBP + Reduced Fe -> PRODUCTS + Oxidized Fe

Scientific Approach

GOAL: Determine the major reaction pathways that affect the abiotic fate of DBPs in the drinking

water distribution system Aqueous phase reactions Hydrolysis reactions Surface reactions Reduction reactions

Variables to be studied:

•DBP Identity

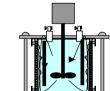
 Iron corrosion mineralogy (Fe⁰, iron corrosion products)

•Water quality parameters

(pH, temperature, dissolved oxygen, residual disinfectant)

Batch and pipe reactors will be used





Impact

DBPs are transformed abiotically via aqueous phase and surface reactions •Potential for DBP degradation in the drinking water distribution system •Potential for change in DBP identity, concentration, and toxicity along the distribution system •Potential for development of end of pipe treatment technologies for DBP removal



DBP Hydrolysis Half-Lives at pH 7.5

Highlights

Class	Compound	t _{1/2} (days)
Halomethanes	Trichloromethane	249
Haloacetic acids	Trichloroacetic acid	890
Haloketones	1,1,1-trichloropropanone	5
Haloacetaldehydes	Dichloroacetaldehyde	128
Haloacetonitriles	Trichloroacetonitrile	2
	Dichloroacetonitrile	30
Halonitromethanes	Trichloronitromethane	11
	Dichloronitromethane	6
	Chloronitromethane	8

DBP Reduction at pH 7.5

Compound	Fe ⁰ k (L m ⁻² hr ⁻¹)	Pipe Solids k (L m ⁻² hr ⁻¹)
^a Trichloroacetic acid	3.52	
^a Dichloroacetic acid	0.056	
^a Chloroacetic acid	0.0056	
Trichloromethane	0.00653	
Dichloromethane	NR ^b	
Dichloroacetonitrile	3.16	0.000139
Trichloronitromethane	22.31	0.0599
Dichloronitromethane	4.79	0.022
Chloronitromethane	7.23	0.000414
Nitromethane	22.78	

a. Reported in Zhang et al. (2004) Accepted to ES& b. No reaction observed

