

Indiana Crop & Weather Report

INDIANA AGRICULTURAL STATISTIC U.S. DEPARTMENT OF AGRICULTUR PURDUE UNIVERSITY 1148 AGAD BLDG, ROOM 223 WEST LAFAYETTE IN 47907-1148 Phone (765)494-8371 Phone (800)363-0469 FAX (765)494-4315 FAX (800)363-0475

Released: Monday, 4PM

November 6, 2000

Vol. 50, #44

West Lafayette, IN 47907

FINAL 2000 REPORT

CROP REPORT FOR WEEK ENDING NOVEMBER 5



AGRICULTURAL SUMMARY

Farmers took advantage of the favorable weather and ideal field conditions to harvest corn and soybeans last week. Soybean harvest is virtually complete in most of the northern and central regions of the state. There were 6.7 **days** suitable for fieldwork. Corn harvest is about 2 weeks ahead of average, but 1 week behind last year's pace. Winter wheat seeding is nearing completion in most areas of the state. Fall tillage is complete, or underway in many fields. Major activities during the week included harvesting corn and soybeans, hauling grain, seeding winter wheat, tilling soils, chopping stalks, equipment cleaning and repair, applying fertilizer, spreading lime and care of livestock.

FIELD CROPS REPORT

Ninety-two percent of the corn acreage has been **harvested** compared with 98 percent last year and 79 percent for the 5-year average. By region, 94 percent of the corn acreage is harvested in the north, 91 percent in the central region and 90 percent in the south. **Moisture** content of harvested corn is averaging 16 percent.

Ninety-seven percent of the soybean acreage is **harvested** compared with 99 percent last year and 95 percent for the average. By region, 99 percent of the soybean acreage is harvested in the north, 99 percent in the central region and 89 percent in the south. **Moisture** content of harvested soybeans is averaging around 11 percent.

Ninety-eight percent of the **winter wheat** acreage is **seeded**, compared with 98 percent a year earlier and 96 percent for the average. Eighty percent of the winter wheat acreage is **emerged** compared with 84 percent last year and 81 percent for the 5-year average. Winter wheat **condition** is rated 73 percent good to excellent compared with 56 percent a year ago at this time.

LIVESTOCK, PASTURE AND RANGE REPORT

Pasture condition is rated 8 percent excellent, 52 percent good, 31 percent fair, 8 percent poor and 1 percent very poor. Pastures are in good condition in most areas. Livestock remain in mostly good condition.

CROP PROGRESS TABLE

Crop	This Week	Last Week	Last Year	5-Year Avg		
	Percent					
Corn Harvested	92	78	98	79		
Soybeans Harvested	97	92	99	95		
Winter Wheat Seeded	98	91	98	96		
Winter Wheat Emerged	80	67	84	81		

CROP CONDITION TABLE

Crop	Very Poor	Poor	Fair	Good	Excel- lent	
	Percent					
Pasture	1	8	31	52	8	
Winter Wheat	0	2	25	60	13	

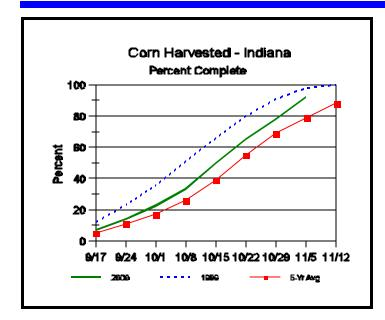
SOIL MOISTURE & DAYS SUITABLE FOR FIELDWORK TABLE

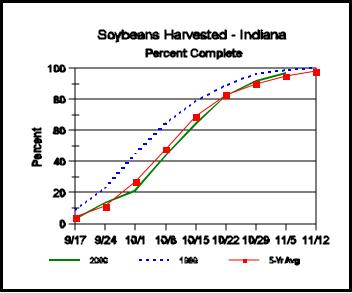
	This Week	Last Week	Last Year
- "		Percent	
Topsoil	ā	•	00
Very Short	4	2	22
Short	22	13	49
Adequate	69	77	29
Surplus	5	8	0
Subsoil			
Very Short	8	6	39
Short	21	19	46
Adequate	66	68	15
Surplus	5	7	0
Days Suitable	6.7	6.4	6.3

CONTACT INFORMATION

- --Ralph W. Gann, State Statistician
- --Bud Bever, Agricultural Statistician E-Mail Address: nass-in@nass.usda.gov http://info.aes.purdue.edu/agstat/nass.html

Crop Progress



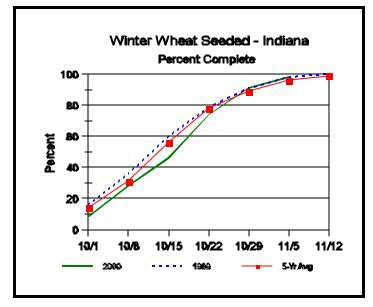


Other Agricultural Comments And News

Changes In Pesticide Program Benefit Farmers

Farmers renewing their pesticide applicator permits may do so in the future by attending recertification programs provided by Purdue Extension.

Under the new system, local county Extension educators hold meetings on pesticide-related topics throughout the year, rather than teach basic courses from a manual. The programs count toward credit for renewing pesticide applicator permits.



Farmers attending three programs in five years can renew their permits without retaking the certification exam. A maximum of two programs in one year can be credited toward recertification.

The programs may cover traditional pesticide issues or new concerns. "In the past, Extension educators taught from a Purdue manual that was used across the state. There was little flexibility to cover local or emerging pesticide issues," says Fred Whitford, coordinator of Purdue Pesticide Programs.

Starting this fall, farmers whose permits expire at the end of the year will receive letters explaining the new system. Their permits will be extended for five years if they pay a \$10 permit fee, according to Dave Scott, pesticide administrator with the Office of the Indiana State Chemist located at Purdue.

The cost of the program will not go up. Each recertification program will cost \$10. If a farmer attends three programs and pays \$10 for the permit, then the cost is still \$40 every five years.

Scott says farmers have a say in what is taught in pesticide application courses. "Farmers can drive the content," he says. "Tell your local educator what you need to know."

(Continued on Page 4)

Weather Information Table

Week ending Sunday November 5, 2000

	Past Week Weather Summary Da											
						April 1, 2000 thru						
Station Air			Avg		Avg							
	<u> T</u>				Precip.		4 in	Precipi	tation	GD	D Base	50°F
	İ						Soil	ĺ		İ		
	Hi	Lo	Avq	DFN	Total	Days	Temp	Total	DFN	Days	Total	DFN
Northwest (1)												
Valparaiso_Ag	70	34	54	+8	0.00	0		27.20	-0.56	87	3051	+105
Wanatah	72	27	51	+6	0.00	0	53	28.09	+1.59	81	2864	+73
Wheatfield	73	34	53	+9	0.05	1		26.06	+0.67	68	3115	+269
Winamac	71	29	52	+7	0.11	1	55	25.03	-0.55	75	3022	+85
North Central (2)											
Logansport	70	30	51	+6	0.03	1		27.04	+2.08	81	3112	+79
Plymouth	71	31	51	+6	0.00	0		28.01	+1.60	85	2899	-197
South_Bend	71	32	52	+7	0.00	0		24.39	-1.45	88	3011	+110
Young_America	72	32	53	+9	0.00	0		24.79	-0.17	72	3200	+167
Northeast (3)												
Bluffton	74	30	52	+6	0.00	0	50	26.50	+2.16	81	3114	-27
Fort_Wayne	73	30	51	+6	0.00	0		27.58	+4.77	76	3098	+49
West Central (4)								ĺ				
Crawfordsville	76	28	55	+7	0.00	0	57	28.00	+1.18	70	3036	-243
Perrysville	79	32	56	+10	0.33	1	58	26.33	-0.30	78	3318	+110
Terre_Haute_Ag	80	36	58	+10	0.00	0	60	35.70	+8.70	75	3797	+360
W_Lafayette_6NW	77	30	55	+9	0.00	0	56	22.90	-2.34	82	3286	+252
Central (5)												
Castleton	73	32	55	+8	0.05	1		34.08	+8.07	90	3304	-89
Greenfield	74	31	56	+9	0.10	1		33.48	+5.73	84	3337	+72
Greensburg	76	34	56	+9	0.14	1		33.50	+6.51	85	3460	+280
Indianapolis_AP	73	33	57	+10	0.00	0		28.91	+3.64	72	3563	+163
Indianapolis_SE	71	35	55	+8	0.02	1		31.88	+5.87	74	3220	-173
Tipton_Ag	72	30	53	+8	0.00	0	53	27.03	+0.90	74	2935	+2
East Central (6)												
Farmland	77	26	52	+7	0.12	1	49	32.00	+7.13	82	3018	+159
New_Castle	74	28	52	+7	0.02	1		30.02	+3.34	74	2719	-213
Southwest (7)												
Dubois_Ag	80	34	59	+10	0.00	0	62	29.74	+0.45	79	3798	+313
Evansville	81	34	61	+10	0.03	2		26.24	+0.46	76	4119	+153
Freelandville	80	37	59	+10	0.04	1		34.87	+8.12	66	3716	+163
Shoals	82	30	59	+10	0.00	0		33.43	+4.42	76	3538	+93
Vincennes_5NE	82	34	59	+11	0.00	0	58	36.50	+9.87	74	3770	+217
South Central (8)											
Bloomington	76	36	57	+9	0.12	1		34.47	+7.60	68	3391	-118
Tell_City	83	37	62	+11	0.05	1		28.55	-0.63	62	4044	+196
Southeast (9)												
Scottsburg	80	29	55	+7	0.02	1		34.52	+6.98	69	3686	+150

DFN = Departure From Normal (Using 1961-90 Normals Period).

GDD = Growing Degree Days.

Precipitation (rain or melted snow/ice) in inches.

Precipitation Days = Days with precipitation of 0.01 inch or more.

Air Temperatures in Degrees Fahrenheit.

Copyright 2000: AWIS, Inc. All Rights Reserved.

Changes In Pesticide Program Benefit Farmers (Continued)

Farmers who do not attend three training sessions in five years must take a pesticide exam to receive a new permit. The test for the permit is given at Purdue on monthly scheduled test days or at regional sites around the state.

Farmers without a permit will need to obtain a manual and teach themselves the basics, or attend pesticide applicator training sessions at Purdue, and then pass the exam. The Purdue Pesticide CORE manual (publication PPP-C) may be purchased from Purdue by calling (765) 494-6795.

Information about the approved pesticide recertification program is available at County Extension Offices or by phone. The Program Line, operational after Nov. 1, is (800) 319-3090.

Additional information is available on the Internet at http://www.btny.purdue.edu/PPP/PA.

Comments on Ag Answers? Story Ideas? Please share them with Steve Leer (sleer@aes.purdue.edu), Ag Answers Writer/Editor, Agricultural Communication Service, Purdue University.

Specific questions about livestock, crops, weeds, gardens, trees, insects, etc., should be referred to Cooperative Extension Service offices, which are located in every county in the United States. Extension offices can provide answers that specifically address local questions and problems.

Source: Agricultural Communication Service, Purdue University.

The INDIANA CROP WEATHER REPORT (USPS 675-770), (ISSN 0442-817X) is issued weekly April through November by the Indiana Agricultural Statistics Service, Purdue University, 1148 AgAd Bldg, Rm 223, West Lafayette IN 47907-1148. Second Class postage paid at Lafayette IN. For information on subscribing, send request to above address. POSTMASTER: Send address change to the Indiana Agricultural Statistics Service, Purdue University, 1148 AgAd Bldg, Rm 223, West Lafayette IN 47907-1148.