

Appendix A- Fate, Exposure, and Monitoring

	onmental Fate Data Requiremen	Are Data			
Guideline #	Requirement Description	Available for Risk Assessment?	MRID	Study Classification	
		ASSESSMENT		Supplemental	
161-1	Hydrolysis	Yes	0013275 40784501	Unacceptable for pH 5 results, but provides acceptable information at pH 7 and 9.	
161-2	Photodegradation in Water	Yes	40809701	Unacceptable	
161-3	Photodegradation on Soil	Yes	00061200 00072377 40809702	Unacceptable Unacceptable Unacceptable	
162-1	Aerobic Soil Metabolism	Yes	41735901	Supplemental	
162-2	Anaerobic Soil Metabolism	Not required if A	Anaerobic Aquati	c Metabolism study	
102-2	Anaerobic Soli Metabolism		is acceptable		
162-3	Anaerobic Aquatic Metabolism	Yes	41768901	Unacceptable	
102-5		165	46997601	Acceptable	
	Aerobic Aquatic Metabolism	Yes	0013361	Unacceptable	
162-4			00128789	Unacceptable	
			42069601	Unacceptable	
163-1	Leaching –	Yes	00071198	Supplemental	
	Adsorption/Desorption		40999001	Supplemental	
163-2	Laboratory Volatility	Yes	42264201	Acceptable	
163-3	Field Veletility	No	41194001 41194001	Acceptable	
163-3	Field Volatility	INO	41481001	Unacceptable	
			41752501	Supplemental Supplemental	
164-1	Terrestrial Field Dissipation	Yes	41481002	Unacceptable	
			41752502	Unacceptable	
			41481003	Unacceptable	
			41481004	Unacceptable	
164-2	Aquatic Field Dissipation	No	41752503	Unacceptable	
			41752504	Unacceptable	
165-1	Confined Accumulation in Rotational Crops	No	41596301	Unacceptable	
	•		41481003	Unacceptable	
165-3	Accumulation in Irrigated	No	41481004	Unacceptable	
100-0	Crops	INU	41752503	Unacceptable	
			41752504	Unacceptable	
165-4	Accumulation in Fish	Yes	41001901	Acceptable	

Table 1 Environmental Fate Data Requirements for Methyl Parathion

Status of Environmental Fate Data

The current status of environmental fate data requirements for support of registration of methyl parathion is detailed below.

(1) Satisfied:

161-1. Hydrolysis (Satisfied) MRID 0013275 and 40784501

Phenyl ring-labeled [¹⁴C]methyl parathion (radiochemical purity >99%), at 3.87-3.95 mg/L, hydrolyzed with half-lives of 68 days at pH 5, 40 days at pH 7, and 33 days at pH 9 in sterile aqueous buffered solutions at 25 C. Major hydrolysis degradates (10% of applied) of methyl parathion are monodesmethylparathion-methyl and 4-nitrophenol. Impurities and "unknowns" comprised a maximum of 2% of the applied during the 30-day study. In an earlier unacceptable study, methyl parathion hydrolyzed in unbuffered distilled water containing 0.1% acetone. Methyl paraoxon was not detected in abiotic hydrolysis studies.

161-2. Photodegradation in Water (Satisfied) MRID 40809701

[¹⁴C]Methyl parathion (radiochemical purity >99%), at 4.71 mg/L, photodegraded with a half-life of 49 hours in sterile aqueous pH 5 buffered solutions that were irradiated continuously for 212 hours with a xenon arc lamp at 25 C. In the dark control solutions (incubation conditions not described), methyl parathion was relatively stable. Major photodegradation products (8-13%) were 4-nitrophenol and monodesmethylparathion-methyl. Unidentified degradates (fractions "A" and "B", which each contained more than one compound) each comprised up to 38% of the recovered radioactivity, and radioactivity designated as "remainder", which included methyl paraoxon, comprised a maximum of 16% of the recovered. ¹⁴CO₂ accounted for 18.4-30.9% of the applied radioactivity at 212 hours posttreatment, and organic volatiles comprised a maximum of 3.0-5.3% of the applied.

161-3. **Photodegradation on Soil (Satisfied)** MRID 00061200, 00072377, and 40809702

In two photodegradation studies on soils under artificial light, [¹⁴C]methyl parathion (radiochemical purity >99%), at approximately 14 μ g/cm², degraded with a biphasic half-life of an initial half-lives of 3.9 to 4.5 days and a secondary half-lives of 8.6 to 24 days on sandy loam soil when irradiated continuously for 281 hours with a xenon arc lamp at 25-28°C. Methyl parathion was stable (t_{1/2} = 29 to 54 days) in dark controls.

In a photodegradation study on soil under natural light, [¹⁴C]methyl parathion (radiochemical purity >99%), at >14 μ g/cm², degraded with a dark control corrected halflife of 61 days on sandy loam soil. The soil was irradiated with sunlight outdoors for 22 days at approximately 25 C at Monheim, Germany, beginning July, 1987. Methyl parathion was relatively stable (t_{1/2} = 106 days) in dark control treatments. The major photodegradate was 4-nitrophenol. However, unidentified radioactivity reached a maximum of 17.8% of the recovered radioactivity. Unextracted methyl parathion residues comprised a maximum of 20.1 to 41% of the applied radioactivity. At 281 hours posttreatment, ¹⁴CO₂ totaled 2.0 to 16.1% of the applied radioactivity, and organic volatiles were <0.1%.

162-1. Aerobic Soil Metabolism (Upgradable Supplemental) MRID 41735901

Ring-labeled [¹⁴C]methyl parathion (radiochemical purity 97.2%) degraded with a registrant calculated half-life of 4.7 days in sandy loam soil that was incubated in the dark at 25 C. Since methyl parathion degradation appears to be biphasic, EFED recalculated a half-life of 3.75 days for methyl parathion using non-linear fitting techniques of the first-order degradation kinetic model to non-transformed data. Minor degradates (<10% of applied) were 4-nitrophenol and O,O-bis(4-nitrophenyl)-O-methyl phosphorothioate. Unidentified degradates ("solvent front") each comprised up to 4.97% of the applied radioactivity. Unextracted radioactivity in the soil was a maximum of 38.72% of the applied at 1 month posttreatment. Unextracted methyl parathion was predominately detected in the fulvic acid (31.9-15.7%) and humin fraction (38.5 to 45.1%). At 6 months posttreatment, volatilized ¹⁴CO₂ totaled 62.72% of the applied, and organic volatiles totaled 1.37% of the applied.

162-2. **Anaerobic Soil Metabolism**; not required if Anaerobic Aquatic Metabolism is made acceptable by the submission of supplemental data.

162-3. Anaerobic Aquatic Metabolism (Satisfied) MRID 41768901 and 46997601

In MRID 41768901 (unacceptable), uniformly ring-labeled [¹⁴C]methyl parathion (radiochemical purity 95%), at a nominal concentration of 10 µg/g, degraded with a half-life of 12.2 hours in flooded sandy loam soil (10 g soil:20 mL water) that was incubated under anaerobic conditions in the dark at 25 ± 1 C. Methyl parathion (50% EC, Metacid), at 25 ppm, degraded with an observed half-life of 1-2 days in flooded alluvial soil incubated at 28 ± 4 C for 12 days. The major degradate of methyl parathion was 4-nitrophenol. Minor degradates (< 10% of applied) of methyl parathion are S-methyl parathion; O,O-bis-(4-nitrophenol)-O-methyl-phosphorothioate; methyl paraoxon; amino-methyl parathion; and S-phenyl-methyl parathion. Five unidentified degradates (Unknowns 2-6) were detected at maximum concentrations of 1.2-14.4% of the initial radioactivity. At 12 months post-treatment, unextracted [¹⁴C]residues in the soil totaled 75.2% and ¹⁴CO₂ totaled 2.74% of the initial radioactivity. Unextracted [¹⁴C]residues in the 14-day and 9-month samples were predominately detected in the fulvic acid (13.2-15.3%) and humin (20.1-20.2%) organic matter fraction. No organic volatiles were detected (detection limit not reported).

In MRID 46997601 (acceptable), [¹⁴C-U-phenyl]-labeled methyl parathion (radiochemical purity 99.9%), at a nominal concentration of 1.02 μ g/g, degraded with a half-life of 8.7 days in flooded sandy clay loam soil from California (50 g soil:73 mL water) that was incubated under anaerobic conditions in the dark at 25 \pm 1 C for 365 days. The major degradates of methyl parathion were 4-nitrophenol (total system

maximum 24.8% at 2 days post-treatment) and aminomethyl parathion (total system maximum 18.8% at 7 days post-treatment). The only identified minor degradate of methyl parathion was desmethyl parathion at <1% of applied, which cochromatographed with HPLC peak U-3. U-3 (maximum 18.8% at 30 days post-treatment) contained several unknown compounds (each <4%). At 365 days post-treatment, Non-extractable [¹⁴C]residues in the soil totaled 70.6% and ¹⁴CO₂ totaled 19.2% of the initial radioactivity. Humin, humic acid and fulvic acid fractions comprised 32.5%, 1.3% and 6.8%, respectively, in the 7 day samples (40.5% total) and 66.4%, 2.2% and 9.3%, respectively, in the 91 day samples (77.8% total). Other volatilized organics totaled 0.1%.

162-4. Aerobic Aquatic Metabolism (Satisfied) MRID 0013361, 00128789, and 42069601

Radiolabeled methyl parathion degraded with a half-life of approximately 4.1 days in sandy loam soil that was flooded with water incubated for 30 days in the dark at 25 C (MRID 42069601). Methyl parathion was primarily associated with the soil fraction; it was not detected in the flood waters after 2 days post-treatment. The only degradate identified was 4-nitrophenol.

163-1. Leaching and Adsorption/Desorption (Not Satisfied-Supplemental) MRID 40999001

Based on batch equilibrium experiments conducted using autoclaved soils, [¹⁴C]methyl parathion (radiochemical purity 98.8%), at 1.86-19.1 ug/mL, is expected to be very mobile in sand and sandy loam soil:0.01 N calcium chloride solution slurries and mobile in silt loam and clay loam soil:solution slurries (3:10 for sand and sandy loam soils, 1:10 for silt loam and clay loam soils) that were equilibrated for 24 hours at 25 C. Freundlich K_{ads} and exponential (1/n) values were 0.574 (1/n=0.96) for the sand soil, 1.82 (1/n=0.909) for the sandy loam soil, 7.09 (1/n=0.917) for the silt loam soil, and 8.71(1/n=0.961) for the clay loam soil. Since there is a correlation of methyl parathion sorption and soil organic matter content, it is appropriate to use the K_{oc} model for describing methyl parathion sorption (Sanchez-Martin and Sanchez-Camazano, 1991). K_{oc} values were 230 for the sand soil, 456 for the sandy loam soil, 591 for the silt loam soil, and 670 for the clay loam soil. Following desorption in pesticide-free calcium chloride solution for 24 hours, 43.12-54.26% of the radioactivity that had been adsorbed to the soils was desorbed from the silt loam and clay loam soil, and 98.62-112.35% was desorbed from the sand soil.

In earlier supplemental soil column studies, methyl parathion was mobile in sand and relatively immobile in sandy loam, silty clay loam, and silt loam through 30 cm soil columns eluted with 15.7 inches of water (MRID 00071198). Methyl parathion was only detected in the leachate of the sand soil. Open literature data indicate that methyl parathion sorption on soil is correlated to soil organic matter content (Sanchez-Martin and Sanchez-Camazano, 1991). Methyl parathion had an average K_{oc} of 697 ml/g across 8 mineral soils. In contrast, methyl paraoxon sorption was correlated to clay content.

Methyl paraoxon had distribution coefficients (K_ds) ranging from 1.77 to 14.3 ml/g in 8 mineral soils.

163-2. Laboratory Volatility (Satisfied) MRID #42264201 and 41194001

Methyl parathion, formulated as 4 lb ai/gallon EC, volatilized slightly (<0.51% of applied) from a Sesquatchie sandy clay loam soil that had been moistened to 50 or 75% at 1/3 of field capacity and then incubated in the dark at 25 C for 9 days. The maximum air concentration and volatility rate of methyl parathion was 55.88 μ g/m³ and 0.0128 μ g/cm²/hour, respectively, when incubated at 75% of the soil water holding capacity and 300 mL/minute air exchange rate.

163-3. Field Volatility-(Not Satisfied) MRID 41194001

Methyl parathion, applied at 1 lb ai/A either as EC or MCAP formulations (concentration of methyl parathion in the formulations not specified) to tobacco plots (soil not characterized) near Raleigh, North Carolina, volatilized with maximum mean air concentrations (110-cm sampling level immediately posttreatment) of 7400 and 3800 ng/m³ for the EC and MCAP formulations, respectively.

In a USGS review, methyl parathion has been detected in air samples in Alabama, Florida, and Mississippi at concentrations ranging from 5.4 to 129 ng/m³ (Majewski and Capel, 1995). Methyl parathion in air also was detected (0.4 to 42 ng/m³) throughout the southeastern United States. Methyl parathion has also been detected (1.60 μ g/L) in Iowa precipitation. The USGS suggested the methyl parathion concentrations in air tend to correspond with methyl parathion use areas associated with cotton, soybeans, wheat, and tobacco production. Of these crops, Cheminova will no longer be supporting the use of methyl parathion on tobacco.

164-1. **Terrestrial Field Dissipation (Partially Satisfied)** MRID 41481001, 41752501, 41481002, and 41752502

Methyl parathion rapidly dissipated with a half-life of approximately 1 day from plots of sandy loam soil located in California following the last of six applications of methyl parathion (4 lb/gal EC) to cotton at 1 lb ai/A/application (total application 6 lb ai/A). Supplemental field dissipation data indicate that methyl parathion (4 lb ai/gal EC), applied at six weekly applications at 1 lb ai/A/application (total 6 lb ai/A) to cotton on plots of loam soil located near Steele, Missouri, beginning July 28, 1988, decreased from an average of 0.052 ppm immediately following the last treatment to below the detection limit (0.05 ppm) by 1 day following the last treatment in the surface 4 inches of soil. Methyl parathion was not detected in the soil by 7 days posttreatment. Methyl parathion did not appear to accumulate or move into the soil as a result of repeated applications.

164-2. Aquatic Sediment Dissipation (Satisfied) MRID 41481003 and 41752503

Methyl parathion dissipated from irrigation water with an observed half-life of approximately 1 day following the last of six weekly treatments of methyl parathion (4 lb

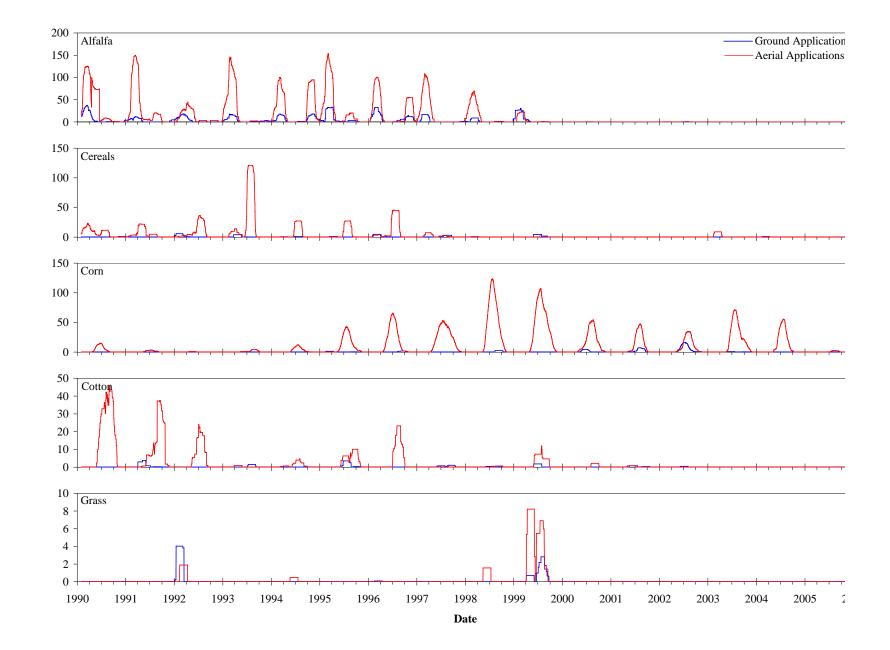
ai/gal EC) at 0.75 lb ai/A/application (total 4.5 lb ai/A) to plots of irrigated (6-inch depth) sandy loam soil that was planted to rice and located near Madera, California; methyl parathion had totally dissipated from the irrigation water by 7 days post-treatment. Methyl parathion dissipated from irrigation water with an observed half-life of <7 days following the last of six weekly treatments of methyl parathion (4 lb ai/gal EC) at 0.75 lb ai/A/application (total 4.5 lb ai/A) to plots of irrigated (3-inch depth) loam soil planted to rice that were located near Steele, Missouri. Methyl parathion did not accumulate in the water as a result of repeated applications. The degradate p-nitrophenol was isolated in the irrigation water.

165-4 Accumulation in Fish (Satisfied) MRID 41001901

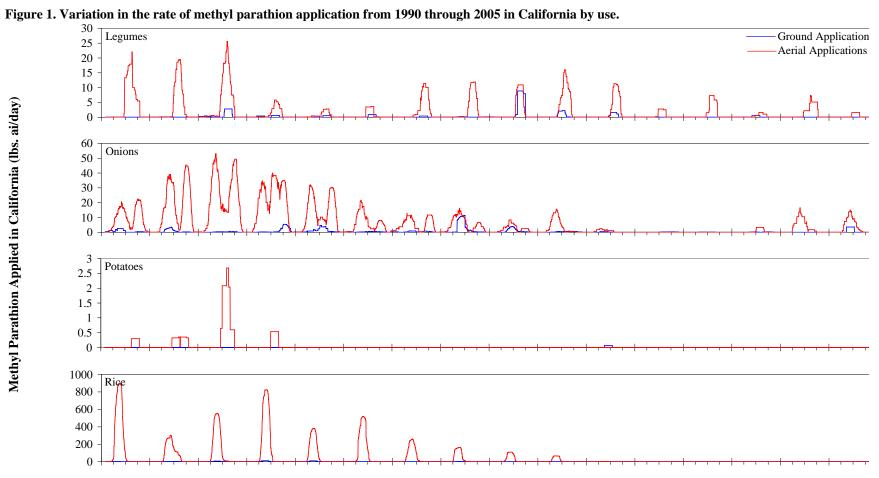
Bluegill sunfish exposed to radiolabeled methyl parathion at 0.104 mg/L had steady-state bioaccumulation factors of 39X in edible tissues, 108X in nonedible tissues, and 71X in whole body over a 28 day accumulation period. Steady-state conditions were obtained within 3 days. Radiolabeled residues in whole fish tissues were identified as 0,0-dimethyl-0-4-nitrophenyl phosphorothioate (methyl parathion 22.6%), 0-methyl-0-4-nitrophenyl phosphorothioate (46.3%), 0-methyl-0-4-nitrophenylphosphate (5.7%), 4-nitrophenol (18.1%), and 4-NP-gluconuride (1.2%). Unextracted residues represented 6.1%.

Determination of Application Dates

Application dates for each crop/site were derived from the CDPR PUR data set. For each exposure scenario group, trends in methyl parathion application (lbs/day) were obtained using moving averages (Figures 1 and 2). Inter-year variation in methyl parathion application are depicted using a 60-day moving average for CDPR PUR data from 1990-2005 (Appendix Figure 1). This graph provides some indication of whether intra-annual temporal trends in methyl parathion applications are consistent between years and how usage has changed over time. Appendix Figure 2 shows a 16-day moving average calculated across all 16 years of CDPR PUR data. (This can be thought of as the *average* moving-average for these years.) The peak of the moving averages in Appendix Figure 2 is used to calculate the midpoint of the methyl parathion applications per growing season and retreatment intervals from Table 5 (in main document), the first and last scenario application days (dashed lines in Appendix Figure2) are calculated to bracket the peak of the methyl parathion application for each exposure scenario group.







Methyl Parathion Applied in California (lbs. ai/day)

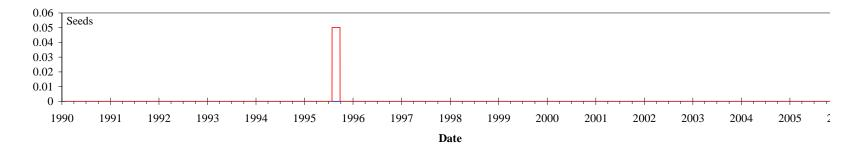


Figure 1. Continued.

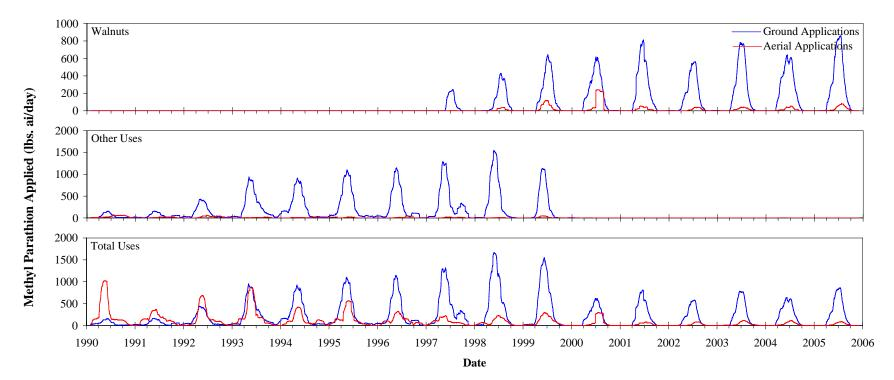


Figure 1. Continued. (The category "Other Uses" includes almond, apple, apricot, artichoke (globe and all or unspecified), beets (in general), broccoli, Brussels sprouts, cabbage, carrots (all or unspecified), carrots (in general), cauliflower, celery, general, cherry, grapes, wine grapes, kale, landscape maintenance, head lettuce (all or unspecified), leaf lettuce (all or unspecified), mustard (in general), nectarine, nursery-greenhouse grown cut flowers or greens, nursery-greenhouse grown plants in containers, nursery-greenhouse grown transplant/propagative material, nursery-outdoor container/field grown plants, nursery-outdoor grown cut

flowers or greens, nursery-outdoor grown transplant/propagative material, orange (all or unspecified), peach, pear, pecan, peppers (chili type and flavoring and spice crop), peppers (fruiting vegetable, bell, chili, etc.), plum (includes wild plums for human consumption), prune, research commodity, right-of-ways, safflower (in general), site unknown, soil application, preplant-outdoor (seedbeds, etc.), sorghum (forage – fodder, sorgo, etc.), spinach, strawberry (all or unspecified), structural pest control, tomato, processing/canning tomatoes.)

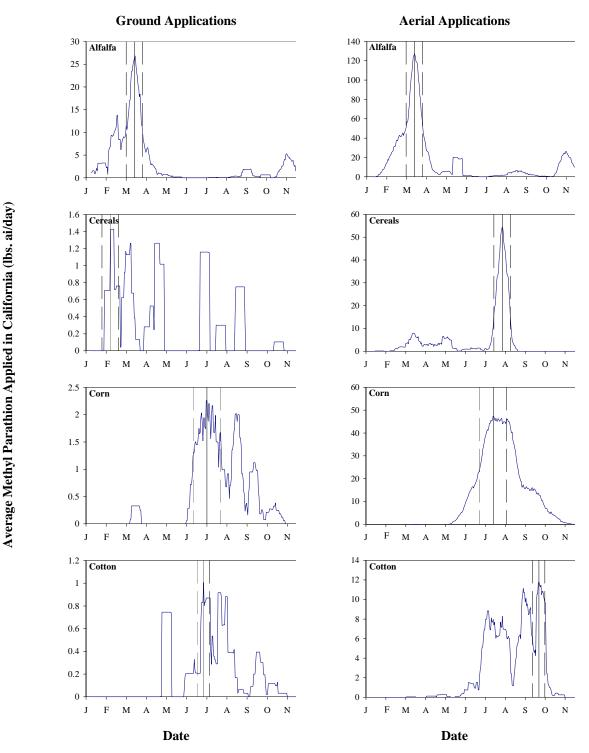
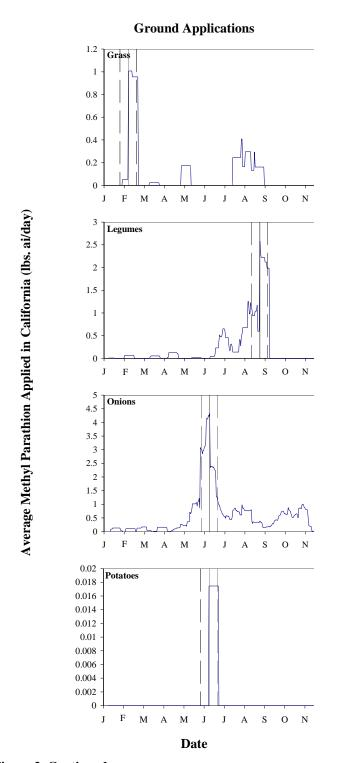


Figure 2. Generalized within-year methyl parathion application by crop use according to the CDPR PUR data. Vertical lines indicate the date of methyl parathion application in the single application scenarios (solid line) and first to last applications in the multiple application scenarios (dashed lines).



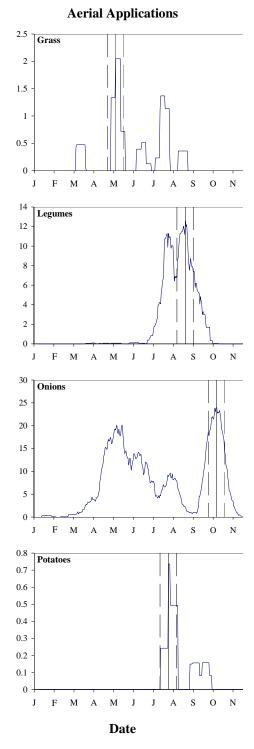


Figure 2. Continued.

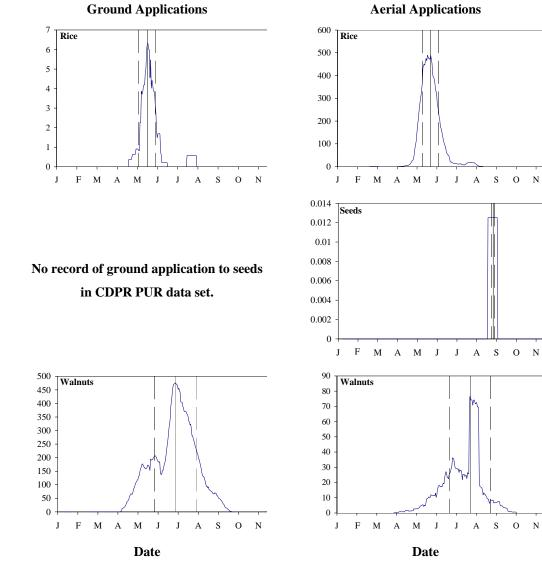


Figure 2. Continued.

Average Methyl Parathion Applied in California (lbs. ai/day)

Registration Number	Crops	Specific Conditions	Max/A	Interval/ Max Apps/yr
		Not popcorn or specialty corn,		
	Corn	field corn only in CA	4 pts	14 days/4
		Sweet corn	3 pts	14 days/3
4581-393	Cotton	None	4 pts	5 days/4
(Section 3) 2 lb ai/gal	Soybeans (not grown in CA)	None	3 pts	7 days/2
2 10 41/941	Wheat, oats, barley	None	3 pts	7 days/2
	Onions	None	2 pts	7 days/4
	White potatoes	None	6 pts	7 days/4
4787-33 (Section 3)		Not considered, formulation interm	•	
	Alfalfa	None	2 pts	Not specified/6 (2 per cutting)
	Corn			(· · · · · · · · · · · · · · · · · ·
	(field, popcorn, sweet)	Sweet corn not in CA	1 pt	Not specified/2
	Cotton	None	1.5 pt	Not specified/5
	Grass (forage)	None	1.5 pt	Not specified/4 (2 per cutting)
4787-48 (Section 3) 4 lb ai/gal	Rapeseed/Canola	Pollinator protection use restrictions, apply 3 hours before sunset until 3 hours after sunrise	1 pt	Not specified/2
	Rice	None	1.5 pts	Not specified/2
	Onions	None	1 pt	Not specified/2
	Potatoes (white)	None	1.5 pts	Not specified/3
	. ,			· · · · · · · · · · · · · · · · · · ·
	Sunflowers	None	2 pts	Not specified/2
	Soybeans (not grown in CA)	None	1 pt	Not specified/2
	Wheat, barley, oats and rye	None	1.5 pts	Not specified/2
5905-533 (Section 3)	Alfalfa	This max use rate specific to CA and NV	0.75 pts	Not specified
4 lb ai/gal	Barley	None	1.5 pts	Not specified
	Beans (Dried)	None	3 pts	Not specified
	Corn	None	1 pt	Not specified
	Cotton	Rate listed is for boll weevil (not applicable in TX)	6 pts	3-10 days
	Grass (Hay, Pasture, Forage)	None	1.5 pts	Not specified
	Oats	None	1.5 pts	Not specified
	Onions	None	1 pts	Not specified
	Peas (Dried)	None	2 pts	Not specified
	Potatoes (white)	None	3 pts	Not specified
	Rapeseed/Canola	Apply only 3 hrs before sunset or 3 hours after sunrise	1 pt	Not specified
	1			1

Table 2 Rate Information for Specific Crops

Registration Number	Crops	Crops Specific Conditions		Interval/ Max Apps/yr
		days Aerial application only		
	Rye	None	1.5 pts	Not specified
	Soybeans (Not grown in CA)	None	2 pts	Not specified
	Sugar beets	None	0.75 pts	Not specified
	Sunflowers	None	2 pts	5 days
	Wheat	None	1.5 pts	Not specified
5905-534 (Section 3) 4 lb ai/gal	Cotton	Also contains malathion Total OP is 1 lb/pt	2 pts	5 days
	Alfalfa	Restriction to 0.75 pts in NV, but not CA	2 pts	Not specified/6 (2 per cutting)
	Barley, oats, rye, wheat	None	1.5 pts	Not specified/2
	Cotton	Highest for bollworm and bollweevil	6 pts	4-5 days/5
67760-43	Corn (field, popcorn)	None	1.5 pts	Not specified/2
(Section 3) 4 lb ai/gal	Grass (forage)	None	1.5 pts	Not specified/4 (2 per cutting)
	Potatoes (white)	None	3 pts	Not specified/3
	Rapeseed/Canola	None	1	Not specified/2
	Rice	None	1.5 pts	Not specified/2
	Onions	None	1 pt	Not specified/2
	Soybeans (not grown in CA)	None	2 pts	Not specified/2
	Sunflowers	None	2 pts	5 days/2
4581-393 (SLN) 2 lb ai/gal	Walnuts	None	8 pts	21 days/4

Table 3	Application	Rates for	Modeling
---------	-------------	-----------	----------

Crop Group Modeled (Scenario)	Surrogate For	Max Rate Lb ai/A	Max # of Apps/year	Interval	Label
Alfalfa (CA Alfalfa OP)	Alfalfa	1	6	Not specified (Assume 5 days)	4787-48 67760-43
Cereals (CA wheat RLF)	Barley Oats Rapeseed Rye Wheat	0.75	6	Not specified (Assume 5 days)	5905-533
Corn (CA corn OP)	Corn Field corn Sweet corn	1	4	14 days	4581-393
Cotton (CA cotton RLF)	Cotton	3	5	Not specified (Assume 5 days)	67760-43 5905-533
Grass (CA range/hay RLF)	Hay Pasture Forage	0.75	6	Not specified (Assume 5 days)	5905-533
Legumes (CA row crop RLF))	Beans (dry)	1.5	6 ^a	Not specified (Assume 5 days)	5905-533
Potatoes (CA potato RLF)	Potatoes	1.5	6 ^a	Not specified (Assume 5 days)	5905-533
Rice (Rice model)	Rice	0.75	6 ^a	Not specified (Assume 5 days)	5905-533
Root &Tuber Vegetables (CA Onion STD)	Onions	0.5	6 ^a	Not specified (Assume 5 days	5905-533
Seeds (CA row crop RLF)	Sunflower	1	2 ^a	Not specified (Assume 5 days)	5905-533
Tree Nuts (CA almonds RLF)	Walnuts	2	4	21 days	4581-533 (SLN)

^a Rates in label given as per season, and were converted to a yearly rate based on crop cycle information developed by BEAD (Kaul 2007).

Crop	Application	Application	1 in 10 year EEC (µg/L)		
(lb ai/A)	Timing	Technique ^a	Peak	21 day average	60 day Average
A 16 - 16 -	3/15	Ground	1.5588	0.96821	0.54961
Alfalfa	3/14	Aerial	3.3487	2.3744	1.2452
Coroolo	2/7	Ground	28.56	19.799	10.181
Cereals	7/28	Aerial	2.097	0.94837	0.41117
Corn	7/2	Ground	0.70589	0.42124	0.2019
Com	7/14	Aerial	2.7979	1.4278	0.6424
Cotton	6/27	Ground	6.06	3.5056	1.49
Collon	9/22	Aerial	14.381	8.7045	5.9958
Cross	2/7	Ground	11.481	7.9935	4.3421
Grass	5/5	Aerial	5.9008	3.8994	2.1136
Logumos	8/24	Ground	0.83909	0.47945	0.2485
Legumes	8/20	Aerial	4.195	2.4027	1.1795
Onions	6/9	Ground	2.0514	1.0907	0.45015
Onions	10/7	Aerial	4.195	2.3661	1.3277
Detetage	6/9	Ground	1.1232	0.51747	0.21059
Potatoes	7/25	Aerial	2.097	0.90721	0.36689
Dies	5/17	Ground	499.46	70.04	24.52
Rice -	5/23	Aerial	499.46	70.04	24.52
Soodo	N/A*	Ground	0.5594	0.31956	0.17113
Seeds	8/27	Aerial	2.797	1.5956	0.78887
\A/alauta	6/28	Ground	2.0767	1.3842	0.73794
Walnuts	7/23	Aerial	5.9033	3.16	1.6705

Table 4 Methyl Parathion EECs in the Standard EXAMS Water Body (single application)

^c Used as the "lowest" bounding estimate for developing risk quotients. Although some estimates for ground applications are lower, the application rate is a function of the crop, not the application method, thus it is more conservative to use the aerial EECs.

Crop (Ib ai/A)	Application	Application	1 in 10 year EEC (μg/L)		
	Timing	Technique ^a	Peak	21 day average	60 day Average
Alfalfa	3/2 – 3/27	Ground	8.2251	5.8958	3.7557
Allalla	3/1 – 3/26	Aerial	14.274	10.6319	7.0691
Cereals	1/25 – 2/19	Ground	119.578	80.275	45.897
Cereals	7/15 – 8/9	Aerial	5.4449	3.9615	2.4001
Corn	6/11 – 7/22	Ground	1.5347	0.99367	0.63917
Com	6/23 – 8/3	Aerial	4.3771	2.9623	2.4053
Cotton	6/17 – 7/6	Ground	23.641	13.35	7.3102
Collon	9/12 - 10/1	Aerial	66.788	42.233	25.673
Grass	1/25 – 2/19	Ground	30.379	21.279	12.471
Glass	4/22 – 5/17	Aerial	9.4192	7.1793	4.6151
Legumes	8/11 – 9/5	Ground	2.7312	2.0459	1.342
Legumes	8/7 – 9/1	Aerial	13.665	10.234	6.6966
Onions	5/27 – 6/21	Ground	6.4987	4.4242	2.3364
Onions	9/24 — 10/19	Aerial	15.327	11.546	7.6946
Potatoes	5/27 – 6/21	Ground	3.5346	2.4175	1.29
Polaloes	7/12 – 8/6	Aerial	5.1891	3.7924	2.1599
Diag	5/4 – 5/29	Ground	571.28	306.16	147.12
Rice	5/10 - 6/4	Aerial	571.28	306.16	147.12
Secto	N/A*	Ground	0.9746	0.59397	0.33462
Seeds	8/24 - 8/29	Aerial	4.8725	2.9675	1.5649
Wolnute.	5/27 – 7/29	Ground	4.2181	2.8797	2.0006
Walnuts	6/21 – 8/23	Aerial	9.539	5.7532	4.7528

Table 5 Methyl Parathion EECs in the Standard EXAMS Water Body (multiple applications)

^c Used as the "lowest" bounding estimate for developing risk quotients. Although some estimates for ground applications are lower, the application rate is a function of the crop, not the application method, thus it is more conservative to use the aerial EECs.

Crop	Application	Application	1 in 10 year EEC (µg/L)		
(lb ai/A)	Timing	Technique ^a	Peak	21 day average	60 day Average
A 16 16	3/15	Ground	0.0327348	0.02033241	0.01154181
Alfalfa	3/14	Aerial	0.0703227	0.0498624	0.0261492
Cereals	2/7	Ground	0.59976	0.415779	0.213801
Cereals	7/28	Aerial	0.044037	0.01991577	0.00863457
Corn	7/2	Ground	0.01482369	0.00884604	0.0042399
Com	7/14	Aerial	0.0587559	0.0299838	0.0134904
Cotton	6/27	Ground	0.12726	0.0736176	0.03129
Collon	9/22	Aerial	0.302001	0.1827945	0.1259118
Grass	2/7	Ground	0.241101	0.1678635	0.0911841
Glass	5/5	Aerial	0.1239168	0.0818874	0.0443856
Legumes	8/24	Ground	0.01762089	0.01006845	0.0052185
Legumes	8/20	Aerial	0.088095	0.0504567	0.0247695
Onions	6/9	Ground	0.0430794	0.0229047	0.00945315
Unions	10/7	Aerial	0.088095	0.0496881	0.0278817
Potatoes	6/9	Ground	0.0235872	0.01086687	0.00442239
Polaloes	7/25	Aerial	0.044037	0.01905141	0.00770469
Rice	5/17	Ground	10.48876204	0.184907539	0.514911225
RICE	5/23	Aerial	10.48876204	0.184907539	0.514911225
Socia	N/A*	Ground	0.0117474	0.00671076	0.00359373
Seeds	8/27	Aerial	0.058737	0.0335076	0.01656627
Malauta	6/28	Ground	0.0436107	0.0290682	0.01549674
Walnuts	7/23	Aerial	0.1239693	0.06636	0.0350805

Table 6 Methyl Paraoxon EECs in the Standard EXAMS Water Body (single application)

^c Used as the "lowest" bounding estimate for developing risk quotients. Although some estimates for ground applications are lower, the application rate is a function of the crop, not the application method, thus it is more conservative to use the aerial EECs.

Crop (Ib ai/A)	Application	Application	1 in 10 year EEC (μg/L)		
	Timing	Technique ^a	Peak	21 day average	60 day Average
Alfalfa	3/2 - 3/27	Ground	0.1727271	0.1238118	0.0788697
Allalla	3/1 – 3/26	Aerial	0.299754	0.2232699	0.1484511
Cereals	1/25 – 2/19	Ground	2.511138	1.685775	0.963837
Cereals	7/15 – 8/9	Aerial	0.1143429	0.0831915	0.0504021
Corn	6/11 – 7/22	Ground	0.0322287	0.02086707	0.01342257
Com	6/23 - 8/3	Aerial	0.0919191	0.0622083	0.0505113
Cotton	6/17 – 7/6	Ground	0.496461	0.28035	0.1535142
Collon	9/12 – 10/1	Aerial	1.402548	0.886893	0.539133
Grass	1/25 – 2/19	Ground	0.637959	0.446859	0.261891
Glass	4/22 – 5/17	Aerial	0.1978032	0.1507653	0.0969171
Legumes	8/11 – 9/5	Ground	0.0573552	0.0429639	0.028182
Legumes	8/7 – 9/1	Aerial	0.286965	0.214914	0.1406286
Onions	5/27 – 6/21	Ground	0.1364727	0.0929082	0.0490644
Onions	9/24 — 10/19	Aerial	0.321867	0.242466	0.1615866
Potatoes	5/27 – 6/21	Ground	0.0742266	0.0507675	0.02709
Polaloes	7/12 - 8/6	Aerial	0.1089711	0.0796404	0.0453579
Pico	5/4 – 5/29	Ground	11.99681257	6.429392335	3.089467058
Rice	5/10 - 6/4	Aerial	11.99681257	6.429392335	3.089467058
Soodo	N/A*	Ground	0.0204666	0.01247337	0.00702702
Seeds	8/24 - 8/29	Aerial	0.1023225	0.0623175	0.0328629
Moleute	5/27 – 7/29	Ground	0.0885801	0.0604737	0.0420126
Walnuts	6/21 – 8/23	Aerial	0.200319	0.1208172	0.0998088

Table 7 Methyl Paraoxon EECs in the Standard EXAMS Water Body (multiple applications)

^c Used as the "lowest" bounding estimate for developing risk quotients. Although some estimates for ground applications are lower, the application rate is a function of the crop, not the application method, thus it is more conservative to use the aerial EECs.