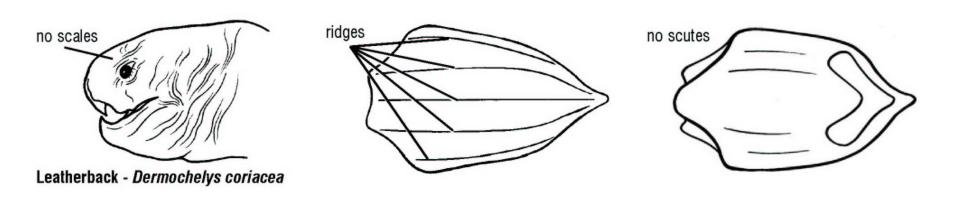
Species Identification



Leatherback sea turtle



Photo by K. James





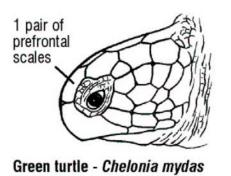
Photos by L. Belskis

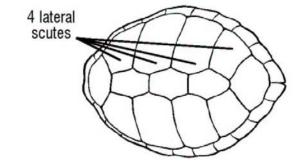


Green sea turtle



Photo by L. Avens





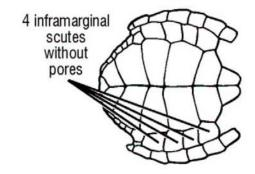




Photo by NMFS Miami




Photo by NMFS Miami



Photo by NMFS Beaufort



Photo by NMFS Beaufort

Hawksbill sea turtle



Photo by US Fish & Wildlife Service, America's Sea Turtles.

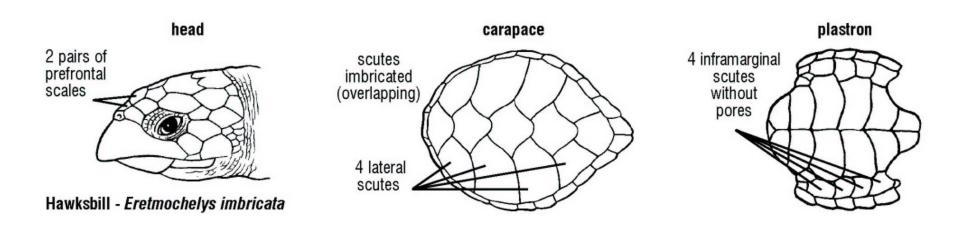




Photo by W. Teas



Photo by NMFS Miami

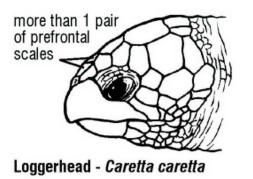


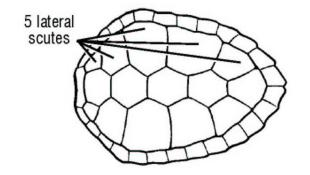
Photo by W. Teas

Loggerhead sea turtle



Photo by L. Avens





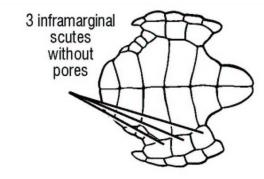




Photo by W. Teas



Photo by L. Avens

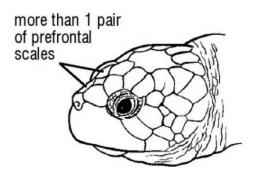


Photo by L. Avens

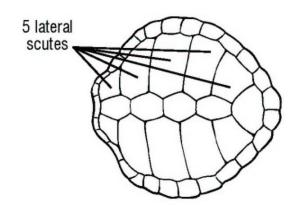
Kemp's ridley sea turtle



Photo by W. Witzell



Kemp's ridley - Lepidochelys kempii



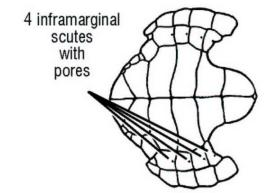




Photo by W. Teas



Photo by W. Teas

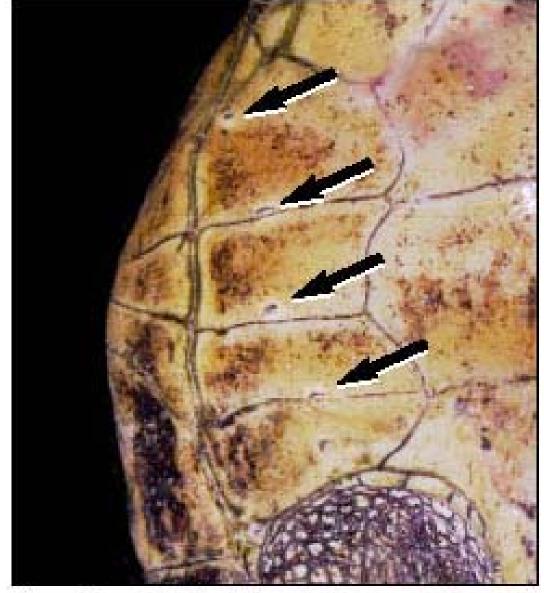


Fig. 22. <u>Lepidochelys</u> inframarginals with Rathke's pores.

Olive ridley sea turtle



Photo by W. Teas

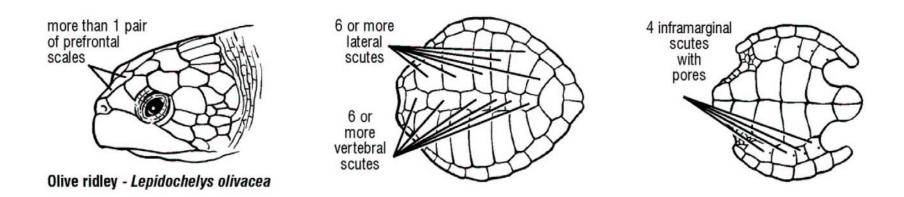




Photo by the Turtle Hospital

Most common hardshell turtles



Photo by L. Avens

Turtle Photographs

Species Identification Leatherback

For leatherbacks one picture should show the top of the head.



Photo by NMFS Miami



Photo by L. Belskis

Species Identification Hardshell turtles

We require a minimum of 3 pictures per turtle:

- 1. picture of dorsal surface
- 2. picture of ventral surface
- 3. picture of front of the head

Species Identification Hardshell turtles

dorsal



ventral



Photos by NMFS Miami

Species Identification Hardshell turtles

head shot



Photo by NMFS Miami

Photograph of Gear Interaction

•At least one picture should show the gear interaction before the hooks are removed.

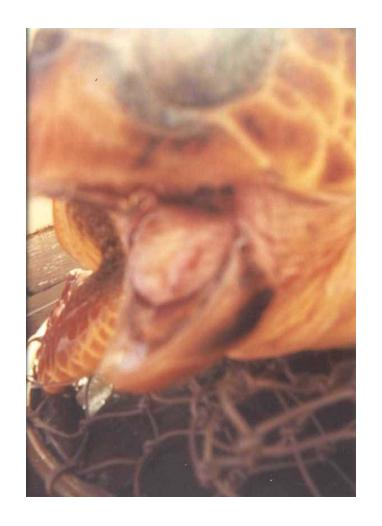




Photos by NMFS Miami

Focal distance

• The disposable cameras have a focal distance of at least four feet.



Miscellaneous Pictures



Left hind flipper missing



PAT tag attachment

Photos by NMFS Miami

Picture Labeling



Photo by NMFS Miami

Use the dive board or the paint sticks to label the animals.

Write the Date, Trip and Specimen #.

Safety



Photo by W. Witzell




Photo by W. Teas



Photo by NMFS Beaufort

Turtle bite

Hind flipper claws



Photo by NMFS Miami

Front flipper claws



Photo by NMFS Miami

Barnacles



Photo by NMFS Beaufort

How to protect yourself



Photo by NMFS Miami