

Sacramento Transportation Authority

1996-97 FINAL BUDGET

- Measure A 1/2¢ Sales Tax for Transportation Improvements
- Sacramento Metropolitan Freeway Service Patrol (FSP)
- Sacramento Abandoned Vehicle Service Authority (SAVSA)
- Countywide Transportation Planning and Coordination

Adopted June 13, 1996



Sacramento Transportation Authority

980 Ninth Street, Suite 1780 Sacramento, CA 95814-2737 Main: 916.323.0080

Fax: 916.443.3709 TDD: 916.323.6541 http://www.ns.net/sta

July 1, 1996

To the Taxpayers of Sacramento:

The Governing Board of the Sacramento Transportation Authority (STA) and the Sacramento Abandoned Vehicle Service Authority (SAVSA) is pleased to present the 1996-97 Final Budget for these two entities. This document represents the operational plan for administering these two agencies and provides summary documentation regarding all agency programs.

The prime directive for both the STA and SAVSA is to **maintain 100 percent account-ability while maximizing the public's return on investment**. This budget provides another opportunity to achieve this goal by providing interested citizens with the ability to closely examine the operations of these two agencies.

For further information about this document or the programs described herein, please contact the STA's administrative offices at (916) 323-0080 or visit the STA Home Page on the World Wide Web at http://www.ns.net/sta/.

Sincerely,

Don Nottoli Chair, Governing Board



Table of Contents

Table of Contents

General Information	Page 1
 How to Use This Budget	
Measure A/STA Administration (Index 9600)	4
Freeway Service Patrol (Index 9601)	12
Sacramento Abandoned Vehicle Service Authority (Index 9602)	19
Countywide Transportation Planning (Index 9603)	24
Appendix	
Measure A Allocations by Project and Agency	
 City & County Measure A State Highways Program County of Sacramento City of Sacramento Regional Transit City of Folsom City of Isleton City of Galt Sacramento Air Quality Management District 	
Paratransit. Inc	



General Information

How To Use This Budget

We have broken this budget into four distinct portions to reflect the four major work functions being performed, and each section has a unique "Index" number:

Measure A	9600
Freeway Service Patrol	9601
Abandoned Vehicle Service Authority	9602
Countywide Transportation Planning	9603

To make it easy to understand each Index, we have created a two-page summary for each, including a program description; a list of legal mandates and sanctions if the mandates are not met; a table summarizing revenues and expenditures; a description of the planned return on investment; program goals for the coming year; and highlights from the workplan for the coming year.

Following these summary pages is a list of the amounts budgeted in the "Accounts" for each Index. Each Account number reflects a specific type of revenue or expenditure. The amounts listed are the amounts budgeted for each Account. You may notice that the Accounts are broken into several major "Objects". These Objects are simply the major divisions of Accounts, such as "Salaries and Benefits", "Services and Supplies", etc.

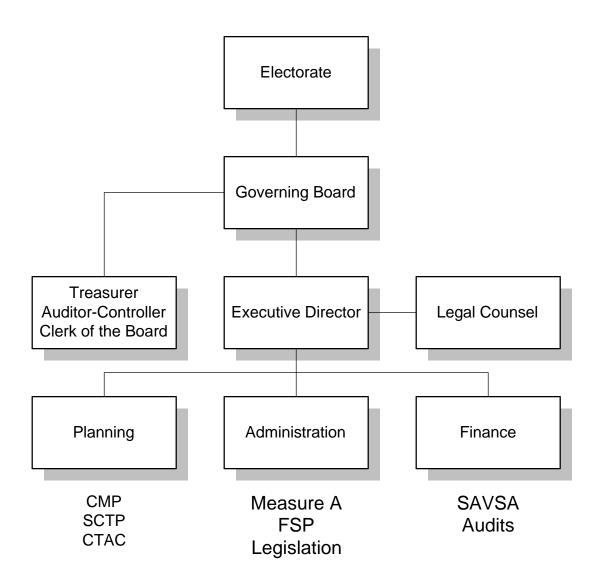
Next is a brief description of each Account, which explains either where the money is coming from (revenues), or for what the money will be spent (expenditures).

Finally, if any positions are being requested for addition or deletion, a one-page justification is provided. This justification includes a description of the duties of the position, an explanation of how these duties are being accomplished currently, and an explanation of why the change is being requested.

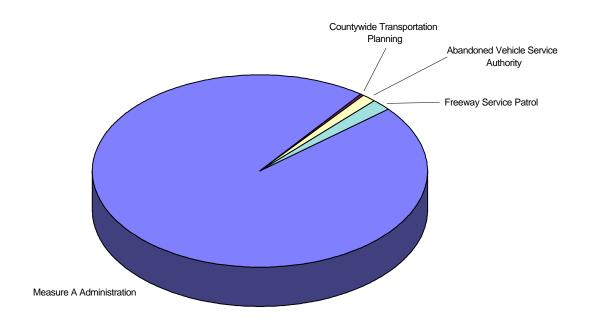
For Index 9600 - Measure A, a listing of the specific amounts allocated to specific projects by agency is included in the Appendix. This includes a description of each project and the amount of Measure A revenue which has been approved for expenditure on the project in 1996-97.

In this General Information Section, we have also included several items which should help you understand the STA, including an organization chart and a summary graphic showing where funds are spent. Available separately from the STA are copies of Measure A as adopted by the voters in 1988, the Measure A County Transportation Expenditure Plan, and the Transportation Expenditure Agreement. These make up the "ground rules" you the voters established for the Measure A program, and may be a handy reference if you have questions about this program.

STA Organization Chart



STA 1995-96 Budget





Measure A/ STA Adminstration

MEASURE A/STA ADMINISTRATION INDEX NUMBER 9600

Adopted 6/13/96

PROGRAM DESCRIPTION

The Sacramento Transportation Authority (STA), a Local Transportation Authority, was created in 1988 with the passage of "Measure A," a local referendum to create and fund a countywide transportation and air quality improvement program. Since then, the STA has assumed the additional responsibilities for the Congestion Management Program (CMP), administration of the Sacramento Abandoned Vehicle Service Authority (SAVSA), the Freeway Service Patrol program (FSP), and the Sacramento County Transportation Plan (SCTP).

The STA Governing Board, consisting of eleven locally elected officials, holds the decisionmaking authority for the STA. Board decisions and policies are carried out by an Executive Director selected by the Board and staff selected by the Executive Director. The administration of the agency and management of its responsibilities is governed by the prime directive, "Maintain 100% Accountability While Maximizing The Public's Return On Investment." Accountability is assured through televised and publicly noticed Board meetings, thorough participation by the public in staff processes through community advisory committees, published quarterly and annual performance and financial reports, and an annual independent audit. Maximization of return on the public's investment is assured by the Board and staff focusing on long term outcomes versus process or short term gains.

MANDATES/SANCTIONS

The Measure A program is mandated by Measure A, a local referendum adopted by Sacramento County voters in 1988. The Measure A program is a twenty year transportation and air quality improvement program funded with a local one-half cent sales tax. The program and agency must conform to state statute, case law as adopted by the judiciary, the Measure A County Transportation Expenditure Plan, and the Measure A Transportation Expenditure Agreement.

Sanctions for failure to comply with these mandates could result in legal costs and judgments, fines, loss of matching state and federal transportation revenues and ultimately the loss of the Measure A sales tax. Any of these sanctions would prevent the completion of the projects in the Measure A County Transportation Expenditure Plan.

REVENUES		EXPENDITURES	
Fund Balance	\$311,270	Personnel	\$165,325
Sales Tax	58,500,000	Services & Supplies	479,675
Interest	35,000	Fixed Assets	0
Audit/Accounting Fees	25,000	Measure A Payments	58,226,270
TOTAL	\$58,871,270	TOTAL	\$58,871,270

MEASURE A/STA ADMINISTRATION INDEX NUMBER 9600

Adopted 6/13/96

PLANNED RETURN ON INVESTMENT

Aggressive management of the Measure A program is expected to maximize the return on both the Measure A tax revenues and matching state and federal transportation funds. The Strategic Plan, commenced in 1994, will ensure that Measure A revenues are invested in only those projects and programs which produce the greatest benefits for the community as a whole. Active financial management will provide construction savings by accelerating projects through financing mechanisms, thus allowing purchases at lower prices. Idle funds will be invested to maximize interest earnings.

The Strategic Plan will also allow for the STA to leverage Measure A revenues against state and federal funding, making possible the best outcome in a competitive arena. When our programs and projects are strategically programmed, we can expect to win matching state and federal funding when competing against other California counties.

By continuing the tradition of consolidating processes undertaken by many public agencies throughout the county, the STA will provide savings to all taxpayers by reducing individual agency costs. The efforts of the Countywide Transportation Planning unit, including the CMP, SCTP, and CTAC, are examples of this consolidation.

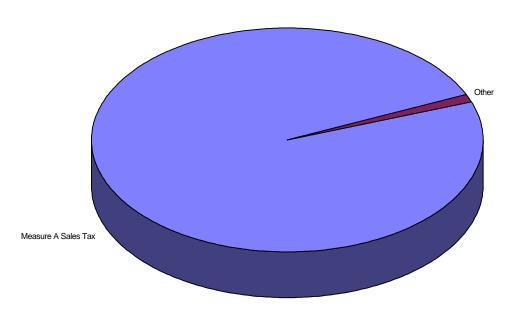
1996-97 PROGRAM GOALS

- Continue to aggressively manage the Measure A p rogram to maximize the benefits of the Measure A revenues
- 2. Increase the public input and exposure to the STA's efforts
- 3. Continue to consolidate transportation planning and programming efforts within the county
- 4. Actively search for and obtain state and federal funds for Sacramento County projects
- 5. Improve the performance of the transportation system and improve the quality of our air by reducing transportation-related air emissions

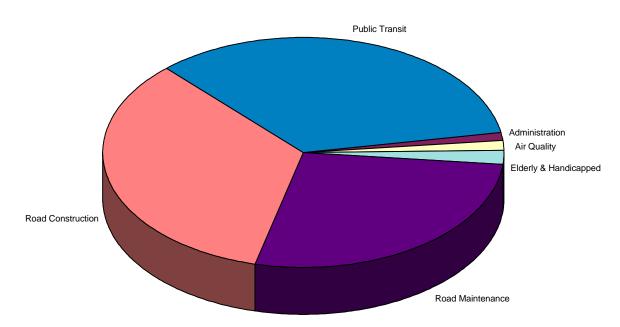
1996-97 WORKPLAN HIGHLIGHTS

- 1. Update the Strategic Plan throughout the year, including managing the Countywide Transportation Project Database cash flow projections
- Propose and implement new investment strategies based on cash flow projections
- Widen the distribution of STA reports, maintain World Wide Web page, and broaden on-line library
- 4. Complete and implement the SCTP; update and monitor the CMP
- 5. Compete aggressively for state and federal funding for FSP and other projects/programs
- 6. Work with local and state transportation and air quality agencies, create consensus among agencies, push for implementation of programs and projects

Revenues



Expenditures



MEASURE A/STA ADMINISTRATION INDEX NUMBER 9600

Adopted 6/13/96

AVAILABLE RESOURCES

1996-97 Total Sales Tax Collections	60,000,000
State Collection Fees	(1,500,000)
	,
Undesignated Fund Balance	311,270
Sales Tax	58,500,000
Interest Revenue (Contin. for Lit. Rsrv.)	35,000
Audit/Accounting/Admin Costs	25,000
	State Collection Fees Undesignated Fund Balance Sales Tax Interest Revenue (Contin. for Lit. Rsrv.)

TOTAL AVAILABLE RESOURCES

58,871,270

APPROPRIATIONS

OBJECT 10 - SALARIES/BENEFITS

1110	Salaries & Wages, Reg. Employees	131,692
1121	Salaries & Wages, Extra Help	10,000
1210	Retirement, Employer Cost	19,115
1220	OASDHI, Employer Cost	1,739
1230	Group Insurance-Employer Cost	1,285
1240	Comp Insurance-Employer Cost	1,000
1250	SUI - Employer Cost	494
1999	Reserved for Reorganization	-
	Total Object 10	165,325

OBJECT 20 - SERVICES AND SUPPLIES

2005	Advertising	1,475
2015	Copying	2,825
2021	Books	1,700
2024	Periodicals	800
2025	Film	200
2029	Conferences	4,425
2031	Business Travel	7,025
2035	Training	2,450
2039	Employee Transportation	1,000
2051	Insurance - Liability	22,000
2061	Memberships	1,000
2076	Office Supplies	7,000
2081	Postage	4,425
2085	Printing	12,000
2171	Rents/Leases	52,000
2197	Telephone Services	8,500
2261	Office Maintenance	1,750

MEASURE A/STA ADMINISTRATION INDEX NUMBER 9600

Adopted 6/13/96

0000	O#: F	4 000	
	Office Equipment	1,000	
2275	Rent/Lease - Equipment	15,000	
2505	Accounting Services	32,000	
2531	Legal Services	75,000	
2541	Personnel Services	400	
2591	Other Professional Services	206,500	
2812	Data Processing Supplies	1,950	
	Transportation Services/Supplies	10,500	
2898	Other Operating Supplies	2,250	
2899	Other Operating Services	2,250	
	Data Processing Services	2,250	
2999	Admin. Reserve	<u>-</u>	
	Total Object 20	479,675	
OBJEC	T 30 - CONTRIBUTIONS		
3700	Contributions to Other Agencies	34,150,000	
3800	Contributions to Other Funds	24,076,270	
	Total Object 30	58,226,270	
ΤΟΤΔΙ	APPROPRIATIONS		58,871,270
IOIAL	ALLINOLINATIONS	_	30,011,210
ENDING FUND BALANCE			0

MEASURE A/STA ADMINISTRATION INDEX NUMBER 9600

Adopted 6/13/96

EXPLANATION BY ACCOUNT

Undesignated Fund Balance - funds remaining/unspent from fiscal year 1995-96

REVENUES

0002

9151 Sales Tax - estimated Measure A sales tax revenues, after deduction of approximately \$1,500,000 by the State Board of Equalization as collection costs 9410 Interest Revenue - interest earned on the funds deposited in the Contingency for Litigation account, used to pay for ongoing legal services and liability insurance 9632 Audit/Accounting/Admin Costs - reimbursement from SAVSA for outside annual audit and ongoing day-to-day administration **EXPENDITURES** 1110 Salaries - Regular Employees - 75% FTE Executive Director; 10% FTE Senior Transportation Administrator, 50% FTE Associate Transportation Planner; 60% FTE Office Manager 1121 Salaries - Extra Help - student interns 1210 Retirement - employer cost for regular employees charged to this program 1220 OASDHI Employer Cost - FICA, Medicare costs for all employees charged to this program 1230 Group Insurance - employer cost for flexible benefit plan for regular employees charged to this program 1240 Workers' Compensation Insurance - for all employees charged to this program 1250 State Unemployment Insurance - for all employees charged to this program 1999 Reserve for Reorganization - it is anticipated that the Countywide Planning/Congestion Management Program will be reorganized during this fiscal year, and revenues will decrease significantly. This reserve is designed to back-fill the anticipated revenue loss 2005 Advertising - legal notices, employment recruiting, etc. 2015 Copying - in-house copying services and supplies and outside copying of large and specialized documents

MEASURE A/STA ADMINISTRATION INDEX NUMBER 9600

Adopted 6/13/96

2021	Books - purchase of reference books
2024	Periodicals - purchase of trade publications
2025	Film - photographic film and developing for presentations and publications
2029	Conferences - registration fees for business and professional conferences
2031	Business Travel - transportation expenses for out-of-county travel
2035	Training - trainer fees and supplies for multi-agency workshop
2039	Employee Transportation - reimbursement for in-county business travel
2051	<u>Insurance - Liability</u> - insurance premium on liability and public officials' insurance (cost offset by transfer of funds from Contingency for Litigation reserve)
2061	Memberships - memberships in professional and trade organizations
2076	Office Supplies - expendable office supplies
2081	Postage - postage for business mail posted from office
2085	<u>Printing</u> - printing and binding from outside vendors, including annual report and other brochures
2171	Rents/Leases - for office space and after-hours lighting and HVAC
2197	Telephone - monthly and long distance telephone service
2261	Office Maintenance - maintenance calls and parts for office equipment
2262	Office Equipment - purchase of office furniture, fixtures, and small machines
2275	Rents/Leases - Equipment - monthly lease and service charges for copy machines
2505	Accounting Services - independent audit of STA and SAVSA
2531	<u>Legal Services</u> - ongoing and specialized legal services obtained from City of Sacramento and outside vendors, including tax collection cost issue (cost offset by transfer of funds from Contingency for Litigation reserve)
2541	<u>Personnel Services</u> - part-time clerical services obtained from outside vendors for special projects and vacation coverage

MEASURE A/STA ADMINISTRATION INDEX NUMBER 9600

Adopted 6/13/96

2591	Other Professional Services - reimbursement for consultants and technical services as follows:	
	Accounting Manager\$85,000Auditor-Controller/Clerk10,000Strategic Plan72,000Graphic Artist4,500Financial Advisor35,000	
2812	<u>Data Processing Supplies</u> - software upgrades and purchase of new accounting and management software	
2871	<u>Transportation Services/Supplies</u> - lease, maintenance, and operation of agency vehicles	
2898	Other Operating Supplies - supplies not covered elsewhere	
2899	Other Operating Services - services not covered elsewhere	
2912	<u>Data Processing Services</u> - maintenance and network changes for computers	
2999	Memo billing - Admin Reserve - annual contribution to the Reserve for Future Administration Need ("savings account" to ensure sufficient administration funding for program after Measure A revenues cease)	
3700	<u>Contributions to Other Agencies</u> - amount of Measure A sales tax revenue which is allocated to Paratransit, the City of Isleton, the City of Sacramento for roadway maintenance, and to Regional Transit for transit operations. The STA Governing Board adopts separate resolutions appropriating specific amounts to specific projects	
3800	<u>Contributions to Other Funds</u> - amount of Measure A sales tax revenue which is allocated to air quality mitigation, the Cities of Folsom and Galt, the County of Sacramento, and Regional Transit and the City of Sacramento for construction projects. The STA Governing Board adopts separate resolutions appropriating specific amounts to specific projects	
4301	<u>Vehicles</u> - purchase of electric vehicle for staff to use when attending in-county meetings and for office errands. Vehicle will be made available to other local government staffs	
4303	Office Equipment - replacement of obsolete computers, purchase of equipment to network office computers, purchase of network software, purchase of portable PC for telecommuting	



Freeway Service Patrol (FSP)

Adopted 6/13/96

PROGRAM DESCRIPTION

The Freeway Service Patrol (FSP) Program, coordinated by the STA, California Highway Patrol (CHP), and Caltrans, is designed to make the freeway system operate more efficiently, especially by reducing freeway congestion. FSP provides a special team of tow truck drivers who continuously patrol the Sacramento area freeway system during peak commute hours to quickly locate and remove minor traffic incidents. These minor incidents cause over half of all freeway congestion. The FSP program also reduces the number of collisions caused by congestion, resulting in reduced property damage and injury costs.

The program began in November, 1992 along Highway 99 and Business 80 and was expanded in 1993 to include Highway 50. Currently 10 tow trucks patrol these areas from 6:00 a.m. - 9:00 a.m. and from 3:00 p.m. - 6:30 p.m. In 1994, FSP drivers assisted about 80 motorists per day. FSP drivers assist motorists by changing a flat tire, providing a gallon of fuel, or jump starting a car. If the FSP cannot get a vehicle running, it is towed free of charge to a CHP approved location off the freeway. The most common assists provided by FSP drivers were for mechanical problems (21%), changing a flat tire (13%), and providing a gallon of fuel (12%). Over 75% of the motorists received assistance from the FSP in less than 10 minutes from the time of breakdown.

MANDATES/SANCTIONS

This is not a mandated program.

Assembly Bill 3345 (1992) enacted the Freeway Service Patrol Act which authorized the implementation of freeway service patrol operations on traffic-congested urban freeways throughout the state. Assembly Bill 31 (1995) extended the program until 2001. Funding is provided from state and federal gasoline taxes.

REVENUES		EXPENDITURES	
Fund Balance	\$933	Personnel	\$121,224
State FSP Funds	478,900	Services & Supplies	964,421
Federal - STP	571,737	Fixed Assets	40,000
Local TSM	74,075		
TOTAL	\$1,125,645	TOTAL	\$1,125,645

Adopted 6/13/96

PLANNED RETURN ON INVESTMENT

The Sacramento FSP program has saved the public nearly 2.5 million hours of delay since its inception in November, 1992. If each hour of delay is valued at only \$5 per hour, the savings equates to more than \$12 million versus program costs of approximately \$900,000, a return of over \$13 for each \$1 invested. This does not quantify costs savings to area businesses, personal safety aspects for motorists, or reduced number of collisions with resulting decreases in property damage and injury costs.

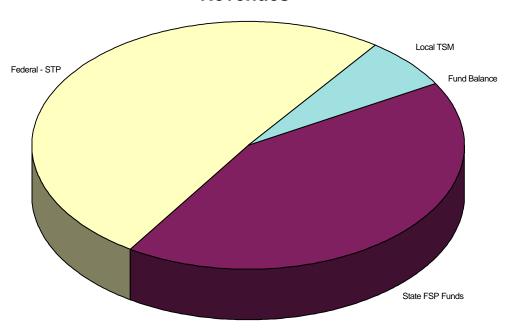
1996-97 PROGRAM GOALS

- 1. Continue to increase public awareness of program
- 2. Provide statistical feedback for operational and administrative analysis on a timely basis
- 3. Provide continuous operational an alysis throughout the year
- 4. Finalize agreements for operations in Yolo County and explore feasibility of service along Interstate 80 into Placer County
- 5. Begin seeking ongoing funding source to provide local match when current ISTEA grant is exhausted in 1999
- 6. Seek additional funds to provide for any recommended expansions

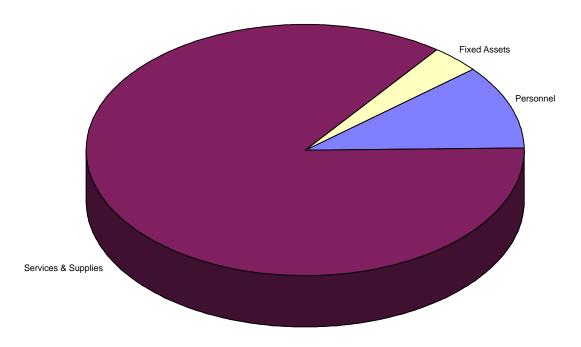
1996-97 WORKPLAN HIGHLIGHTS

- 1. Continue to expand public education program to inform the Sacramento area driving community about FSP and preventive auto maintenance through the use of various media and displays at transportation events and other public events, e.g. California State Fair
- 2. Participate in statewide efforts to explore expanded funding of FSP program
- 3. Continue to produce statistical operations reports on a regular basis for analysis of and recommendations to the existing program in addition to any expansion recommendations
- 4. Finalize agreements with Yolo County, CHP, and Caltrans for both operation of FSP program and transfer of funds in an efficient manner. Pursue agreements with Placer County agencies for operation of program on the I-80 corridor in Placer County

Revenues



Expenditures



Adopted 6/13/96

AVAILABLE RESOURCES

0002	Undesignated Fund Balance	933
9569	State FSP	478,900
9599	Federal - STP	571,737
9599	TSM Match - STP	74,075

TOTAL AVAILABLE RESOURCES

1,125,645

APPROPRIATIONS

OBJECT 10 - SALARIES/BENEFITS

1110	Salaries & Wages, Reg. Employees	92,119
1121	Salaries & Wages, Extra Help	15,000
1210	Retirement, Employer Cost	10,516
1220	OASDHI, Employer Cost	1,001
1230	Group Insurance-Employer Cost	1,286
1240	Comp Insurance-Employer Cost	890
1250	SUI - Employer Cost	412
	Total Object 10	121,224

OBJECT 20 - SERVICES AND SUPPLIES

2005	Advertising	900
2015	Copying	1,250
2029	Conferences	750
2031	Business Travel	2,500
2035	Training	750
2076	Office Supplies	250
2081	Postage	3,000
2085	Printing	20,000
2162	Signs	10,500
2171	Rents/Leases	10,000
2197	Telephone Services	2,250
2262	Office Equipment	250
2271	Communications	17,500
2275	Rents/Leases - Equipment	1,000
2314	Uniform Patches	3,500
2505	Accounting Services	6,500
2525	Contractors - FSP	815,000

Adopted 6/13/96

2591 2871	Public Relations Other Professional Services Transportation Services/Supplies Other Operating Supplies Total Object 20	45,000 22,021 750 750 964,421		
OBJEC	OBJECT 40 - FIXED ASSETS			
4302	Other Equipment Total Object 40	<u>40,000</u> 40,000		
TOTAL	APPROPRIATIONS		1,125,645	
ENDING FUND BALANCE			0	

Adopted 6/13/96

EXPLANATION BY ACCOUNT

REVENUES

0002 Undesignated Fund Balance - funds remaining/unspent from fiscal year 1995-96 9569 State FSP Funds - from State Highway Fund, per legislation 9599 Federal ISTEA Funds - Surface Transportation Act funds dispersed through SACOG 9599 <u>Transportation System Management Funds</u> - a local match which funds projects/programs in urban areas which reduce traffic congestion without major capital expansions. This equates to 11.47% of the federal funds allocated to the program **EXPENDITURES** 1110 Salaries - Regular Employees - 10% FTE Executive Director, 100% FTE Senior Transportation Administrator, 25% FTE Office Manager 1121 Salaries - Extra Help - student interns for FSP demonstrations and programming assistance 1210 Retirement - employer cost for regular employees charged to this program 1220 OASDHI Employer Cost - FICA, Medicare costs for all employees charged to this program 1230 Group Insurance - employer cost for flexible benefit plan for regular employees charged to this program 1240 Workers' Compensation Insurance - for all employees charged to this program 1250 State Unemployment Insurance - for all employees charged to this program 2005 Advertising - legal notices, employment recruiting, etc. 2015 Copying - in-house copying services and supplies 2029 Conferences - registration fees for business and professional conferences 2031 Business Travel - cost of attending statewide FSP meetings and FSP committee meetings and any other FSP associated travel 2035 Training - registration fees for professional courses

Adopted 6/13/96

2076	Office Supplies - expendable office supplies
2081	<u>Postage</u> - postage for business mail posted from office and for business reply mail for survey cards
2085	Printing - printing and binding from outside vendors, including brochures and data/survey cards
2162	Signs - costs of signs for FSP vehicles for approximately 12 trucks
2171	Rents/Leases - for FSP office space
2197	Telephone - FSP allocated telephone costs including cellular phone used by CHP
2262	Office Equipment - purchase of office furniture, fixtures, and small machines
2271	<u>Communications</u> - annual repeater services, mobile radio units, and ancillary equipment
2275	Rents/Leases - Equipment - charges for temporary use of any special equipment for program
2314	<u>Uniform Patches</u> - insignia patches for FSP driver uniforms
2505	Accounting Services - audit services required for FSP grants
2525	FSP Contractor Payments - payments to tow operators for FSP services
2582	<u>Public Relations</u> - public education program, including radio campaign, billboards, display board
2591	Other Professional Services - services not covered elsewhere
2871	<u>Transportation Services/Supplies</u> - lease, maintenance, and operation of agency and rental vehicles
2898	Other Operating Supplies - supplies not covered elsewhere
4302	Other Equipment - scantron/optical reader for data collection and Automatic Vehicle Location (AVL) communication system startup and any required changes to radio system



Sacramento Abandoned Vehicle Service Authority (SAVSA)

SACRAMENTO ABANDONED VEHICLE SERVICE AUTHORITY INDEX NUMBER 9602

Adopted 6/13/96

PROGRAM DESCRIPTION

SAVSA funding allows local entities to pay for vehicle abatement programs which remove abandoned vehicles from local streets and private property. Each participating local entity has adopted ordinances which establish procedures for the abatement, removal, and disposal of abandoned vehicles. Local entities take abandoned vehicle reports, follow specific procedures for the enforcement of abandoned vehicle ordinances, and contract with private tow companies for the subsequent removal of abandoned vehicles.

MANDATES/SANCTIONS

This is not a mandated program.

The Sacramento Abandoned Vehicle Service Authority (SAVSA) was established under California Vehicle Code Section 22710 during the 1991-92 fiscal year. The code establishes a \$1 vehicle registration fee to be used for the abatement of abandoned vehicles for counties electing to impose the fee. The County Board of Supervisors, by a two-thirds vote, and the City Councils of a majority of the cities within Sacramento County having a majority of the incorporated population, adopted resolutions providing for the establishment of SAVSA. Participants in SAVSA include the County of Sacramento and the Cities of Sacramento, Isleton, and Galt. SAVSA also contracts with the Sacramento Transportation Authority to administer and oversee the program.

REVENUES		EXPENDITURES	
Vehicle Regist. Fees	\$900,000	SAVSA Entities	\$875,000
		Services & Supplies	\$ 25,000
TOTAL	\$900,000	TOTAL	\$900,000

PLANNED RETURN ON INVESTMENT

With the severe budget reductions cities and counties are experiencing, vehicle abatement programs are being cut from the general funds of local governments. Abandoned vehicles are not only an eyesore, but pose health and safety problems for residents. SAVSA will fund the abatement of over 20,000 abandoned vehicles in fiscal year 96-97.

1996-97 PROGRAM GOALS

- 1. Fulfill the Abandoned Vehicle Abatement Plan
- 2. Provide accountability to the public and the State
- 3. Fund the abatement of at least 20,000 abandoned vehicles

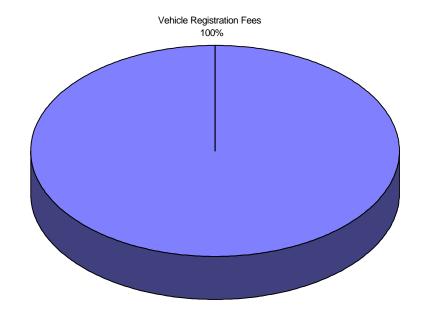
SACRAMENTO ABANDONED VEHICLE SERVICE AUTHORITY INDEX NUMBER 9602

Adopted 6/13/96

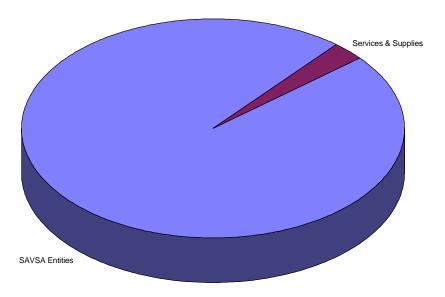
1996-97 WORKPLAN HIGHLIGHTS

- 1. Assist local entities in fulfilling their Abandoned Vehicle Abatement Plans by providing funding and ensuring compliance with Abandoned Vehicle Abatement Legislation
- 2. Compile and make available quarterly and annual status reports for all SAVSA entities and for the program as a whole
- 3. Work with State departments (CHP, State Controller, DMV) to ensure timely and efficient administration and reporting of the program by the State
- 4. Prepare financial statements for SAVSA and facilitate an outside audit of the program

Revenues



Expenditures



SACRAMENTO ABANDONED VEHICLE SERVICE AUTHORITY INDEX NUMBER 9602

Adopted 6/13/96

AVAILABLE RESOURCES			
0002 Undesignated Fund Balance9531 Vehicle Abatement Fees	900,000		
TOTAL AVAILABLE RESOURCES		900,000	
<u>APPROPRIATIONS</u>			
OBJECT 20 - SERVICES AND SUPPLIES			
2591 Other Professional Services Total Object 20	<u>25,000</u> 25,000		
OBJECT 30 - CONTRIBUTIONS			
 3701 City of Sacramento 3702 City of Galt 3703 City of Isleton 3704 County of Sacramento Total Object 30 	481,250 35,000 8,750 <u>350,000</u> 875,000		
TOTAL APPROPRIATIONS 900,000			
ENDING FUND BALANCE			

SACRAMENTO ABANDONED VEHICLE SERVICE AUTHORITY INDEX NUMBER 9602

Adopted 6/13/96

EXPLANATION BY ACCOUNT

REVENUES

9531 <u>Vehicle Abatement Fees</u> - anticipated revenue from the \$1 vehicle registration fee

EXPENDITURES

- 2951 <u>Other Professional Services</u> the amount reimbursed to the STA for administrative services plus the cost of independent auditing services
- 3700 <u>Contributions to Other Agencies</u> estimated disbursements to the County of Sacramento and the Cities of Sacramento, Galt, and Isleton based on their proportionate share of vehicle registration fees



Countywide Transportation Planning

Adopted 6/13/96

PROGRAM DESCRIPTION

The Countywide transportation planning program provides for integrated transportation planning and programming throughout Sacramento County. It consists of three primary functions:

- Preparation and monitoring of the biennial Congestion Management Program (CMP) The CMP promotes coordination between transportation planning and local land use and air quality planning to ensure that anticipated growth is accompanied by appropriate transportation improvements. This effort involves the creation of roadway and transit operations standards, monitoring of existing and anticipated roadway/transit operations relative to the standards, and identification of projects and programs to address existing and forecasted operational deficiencies.
- 2. Preparation and administration of a biennial Sacramento County Transportation Plan (SCTP) and other activities associated with STA participation on the County Transportation Cabinet The SCTP is a compilation of information from existing local plans and programs (including the CMP) into a single comprehensive document. It heightens understanding of existing transportation improvement activities among agency staffs and elected officials, and allows all agencies in the county to present a unified position when soliciting State and Federal funds.
- 3. On-going administration of the Countywide transportation and air quality technical advisory committee (CTAC). This effort consolidates the multitude of project-specific transportation technical advisory committees into a single Countywide committee. The objective is to facilitate more coordinated and comprehensive planning and to reduce the local agency staff time required to prepare for and attend meetings.

MANDATES/SANCTIONS

The CMP portion of this work element is a mandated program under California Government Code Section 65089. Failure to prepare, implement, and monitor a CMP makes a county or nonconforming city ineligible for a variety of significant funding programs, including: Prop. 111 state gas tax subventions; state Flexible Congestion Relief (FCR) and Traffic Systems Management (TSM); and federal Surface Transportation Program (STP) and Congestion Mitigation and Air Quality (CMAQ). Over \$250 million from these sources is currently programmed for projects in Sacramento County.

REVENUES		EXPENDITURES	
Reimbursement from local agencies	\$ 198,200	Personnel	\$ 124,800
		Services & Supplies	\$ 73,400
TOTAL	\$ 198,200	TOTAL	\$ 198,200

Adopted 6/13/96

PLANNED RETURN ON INVESTMENT

An integrated countywide transportation planning and programming process provides affected public agency staff and policy makers with a comprehensive understanding of transportation projects, proposals, and financing from which to make sound recommendations and decisions. It identifies and mitigates the often contradictory and confusing policies of existing local plans, enhances the availability of transportation resources by allowing the presentation of a unified position when advocating for needed State and Federal funding, and diminishes wasteful duplication of effort among local agencies.

As previously indicated, conformity with the CMP portion of the work element is a mandatory condition of receiving Prop. 111 gas tax subventions, state FCR and TSM funds, and federal STP and CMAQ funds. Over \$250 million from these sources is currently programmed for projects in Sacramento County.

1996-97 PROGRAM GOALS

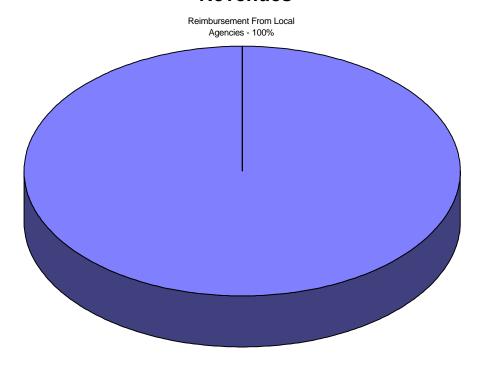
- 1. Enhance coordination, cooperation, and understanding of the transportation planning and programming activities within the county to resolve conflict and duplication
- 2. Provide a multi-modal transportation system to safely and efficiently serve the mobility requirements of people and goods
- 3. Reduce the demand for auto travel by integrating land use and transportation planning
- 4. Reduce the emission of transportation-source pollutants by integrating air quality and transportation planning efforts in the county
- 5. Preserve the Cities' and County's roadway/transit infrastructure to protect existing transportation investments
- 6. Maximize the financial resources available to expand and operate a comprehensive, countywide transportation system

1996-97 WORKPLAN HIGHLIGHTS

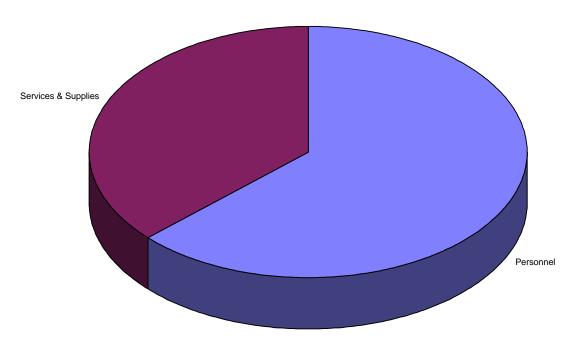
- 1. Administer and facilitate countywide transportation technical advisory committee
- 2. Compile 1997 SCTP and CMP and associated environmental documentation
- 3. Compile roadway traffic volumes, figure level of service, and identify CMP deficiencies
- 4. Monitor CMP multimodal performance standards: routing, frequency, loading, coordination, and mode split
- 5. Perform 7- and 20-year computerized travel demand forecasts for the countywide transportation system
- 6. Review local jurisdiction environmental documentation for CMP impacts
- 7. Provide technical assistance to local agencies relative to CMP requirements
- 8. Update transportation funding reference handbook

Adopted 6/13/96

Revenues



Expenditures



Adopted 6/13/96

AVAILABLE REGOORGE			
0002 Undesignated Fund Balance9641 Planning Services	- 198,200		
TOTAL AVAILABLE RESOURCES	_	198,200	
<u>APPROPRIATIONS</u>			
OBJECT 10 - SALARIES/BENEFITS			
 Salaries & Wages, Reg. Employees Retirement, Employer Cost OASDHI, Employer Cost Group Insurance-Employer Cost Comp Insurance-Employer Cost SUI - Employer Cost Total Object 10 	101,200 15,300 1,400 5,500 900 500 124,800		
OBJECT 20 - SERVICES AND SUPPLIES			
 2015 Copying 2029 Conferences 2031 Business Travel 2035 Training 2061 Memberships 2081 Postage 2085 Printing 2171 Rents/Leases 2197 Telephone Services 2591 Other Professional Services 2898 Other Operating Supplies 2899 Other Operating Services Total Object 20 	2,500 1,200 1,500 1,500 350 800 1,000 24,800 1,250 32,500 1,000 5,000 73,400		
TOTAL APPROPRIATIONS	_	198,200	
ENDING FUND BALANCE			

Adopted 6/13/96

EXPLANATION BY ACCOUNT

REVENUES

9641 <u>Planning Services</u> - reimbursement of program expenditures by local jurisdictions

EXPENDITURES

1110	<u>Salaries - Regular Employees</u> - 90% FTE Senior Transportation Administrator; 50% FTE Associate Planner; 15% FTE Executive Director; 15% FTE Office Manager
1210	Retirement - employer cost for regular employees charged to this program
1220	OASDHI Employer Cost - FICA, Medicare costs for all employees charged to this program
1230	<u>Group Insurance</u> - employer cost for flexible benefit plan for regular employees charged to this program
1240	Workers' Compensation Insurance - for all employees charged to this program
1250	State Unemployment Insurance - for all employees charged to this program
2015	<u>Copying</u> - in-house copying services and outside copying of large and specialized documents
2029	Conferences - registration fees for business and professional conferences
2031	Business Travel - transportation expenses for out-of-county travel
2035	<u>Training</u> - registration fees for professional courses
2061	Memberships - memberships in professional and trade organizations
2081	<u>Postage</u> - postage for distribution of working papers; draft and final reports; TAC and CAC meeting agenda packets; and associated documentation
2085	Printing - specialized printing of report graphics by outside vendors
2171	Rents/Leases - program share of office space lease (2 offices plus common areas); after-hours lighting and HVAC; outside meeting room rental

Adopted 6/13/96

2197	<u>Telephone Services</u> - program share of monthly and long distance telephone service	
2591	Other Professional Services - reimbursement for consultants and technical services as follows:	
	Transportation engineering consultant	
2898	Other Operating Supplies - supplies not covered elsewhere	
2899	Other Operating Services - services not covered elsewhere	



Appendix Measure A Allocations

City & County of Sacramento Measure A State Highway Program

<u>Pı</u>	<u>oject</u>	1996-97 Measure A <u>Allocation</u>
•	Interstate 80/Elkhorn Blvd/Greenback Lane Interchange	\$200,000
•	State Route 50 @ Bradshaw Road	4,120,000
•	State Route 50 @ Power Inn Road/RT Grade Separation	900,000
•	State Route 50 @ Watt Avenue Interchange Modify Lanes	100,000
•	Interstate 80 @ Madison Avenue Interchange Reconstruction	80,000
•	Interstate 80 @ Northgate Road Interchange Reconstruction	100,000
•	State Route 160 @ Exposition Interchange Construction	<u>250,000</u>
	TOTAL	\$5,750,000

County of Sacramento Measure A Allocations

<u>Pr</u>	<u>oject</u>	1996-97 Measure A <u>Allocation</u>
•	Arden Way @ Watt Avenue	\$667,000
•	Auburn Boulevard @ Watt Avenue	287,000
•	Elk Grove-Florin Road @ Florin Road	50,000
•	Elk Grove-Florin Road - Calvin Road to Gerber Road	1,000,000
•	Elkhorn Boulevard - 6 th Street to Dry Creek Road	1,494,490
•	Elkhorn Boulevard - Don Julio Boulevard to Diablo Drive	100,000
•	Fair Oaks Boulevard @ Watt Avenue	\$703,000
•	Fair Oaks Boulevard - Engle Road to Cypress Avenue	427,000
•	Greenback Lane @ Hazel Avenue	937,000
•	Greenback Lane - Auburn Boulevard to Dewey Drive	560,000
•	Greenback Lane - Dewey Drive to San Juan Avenue	110,000
•	Hazel Avenue @ American River	50,000
•	Hazel Avenue - American River to Madison Avenue	70,000
•	Hazel Avenue - Oak Avenue to County Line	50,000
•	Hollister Avenue - Fair Oaks Boulevard to Lincoln Avenue	50,000
•	Walnut Avenue @ Winding Way	50,000
•	Watt Avenue north of US Highway 50 to Fair Oaks Boulevard	1,224,000
•	Advance Right-of-Way Construction and Contingencies	189,922
•	Bikeway Improvements - Various Locations	200,000
•	Elderly & Disabled Ramps - Various Locations	100,000
•	Pedestrian Safety Facilities - Various	200,000
•	Project Study Reports/Advance Planning	200,000
•	Safety Improvements - Various Locations	100,000
•	School Crossing Guard Program	135,000
•	Speed Control Program - Various Locations	<u>50,000</u>
	TOTAL	<u>\$7,829,490</u>

City of Sacramento Measure A Allocations

<u>Project</u>		1996-97 Measure A <u>Allocation</u>
•	Arden-Garden Connector	\$1,708,341
•	Truxel Road Extension	1,341,000
•	Northgate Boulevard (Raise grade and new road - Garden Highway to State Route 160)	100,000
•	7 th Street Northerly Extension Road through SP to Richards Boulevard	100,000
•	Stockton Street & Broadway Intersection Improvements	300,000
•	Richards Boulevard Extension	250,000
•	State Highway Program	2,160,000
•	CMP Reimbursement	50,000
•	Traffic Signal Upgrade Interconnect and Sychronization	600,000
•	Midtown Neighborhood Transportation Improvement	100,000
•	Center Medians/Left Turn Lanes	50,000
•	Neighborhood Traffic Management Program	400,000
•	Handicap Access Program	100,000
•	Bike Program	110,000
•	Traffic Signal	150,000
•	Street Maintenance Program	5,503,472
	TOTAL	. \$12,932,913

Regional Transit Measure A Allocations

<u>Pr</u>	<u>oject</u>	1996-97 Measure A <u>Allocation</u>
•	Payment to STA for CMP	\$15,000
•	ADA Improvements	20,000
•	Paratransit Inc. Vehicles	195,000
•	Paratransit Inc. Maintenance Equipment	20,000
•	Radio System Backbone Payment	54,000
•	Environmental Remediation	500,000
•	Tire Lease	62,000
•	COPS Payment	530,000
•	40 Buses - Annual Local Payment	700,000
•	Associated Capital Maintenance - Bus	80,000
•	Associated Capital Maintenance - Rail	50,000
•	Capital Equipment Leases	15,000
•	Grade Crossing/Pedestrian Improvements	30,000
•	Replace SP Gate Mechanisms	20,000
•	Parking Lot Safety/Security Improvements	16,000
•	Information Systems Expansion	43,000
•	Storm Water Pollution Prevention Improvements	6,400
•	Telephone Information Systems	38,000
•	65 th Street Station Supplement	20,000
•	Shop Tools - Bus	50,000
•	Update Bus Headings	40,000
•	LRV Exterior Washing System	100,000
•	Reroof Tire and Body Shop	8,000
•	Evaluation & Minor Modification to LRV Shop	30,000
•	Shop/Support Equipment - Rail	10,000

•	Miscellaneous Facility Improvements & Procurements	10,400
•	Non-revenue Vehicles Bus & Rail	116,400
•	Purchase Additional Radios & Modify CAD	10,000
•	Folsom Corridor EA/FONSI	20,000
•	65 th Street to Watt Avenue Double Track	71,000
•	SP Underpass Supplement	10,000
•	LRV Freon Conversion	20,000
	TOTAL	<u>\$2,880,200</u>

City of Folsom Measure A Allocations 1996-97 Measure A Allocation **Project** American River Bridge \$250,000 Amercian River Bridge (RT Fund Swap) 2,027,683 TOTAL\$2,277,683 City of Isleton Measure A Allocations 1996-97 Measure A **Project Allocation** Public Road & Sidewalk Maintenance \$42,208 TOTAL\$42,208

City of Galt Measure A Allocations

<u>Pı</u>	roject	1996-97 Measure A <u>Allocation</u>
•	Road Maintenance	\$200,000
•	Lincoln Way Project	656,888
	TOTAL	\$856,888

Sacramento Metropolitan Air Quality Management District Measure A Allocations

<u>Project</u>	1996-97 Measure A <u>Allocation</u>
Mobile Source Control Implementation	\$341,000
Mobile Source Technology Demonstration	198,500
Mobile Source Community Projects	100,000
Mobile Source Control Evaluation	50,000
Air Monitoring	184,000
CMP Reimbursement	<u>6,000</u>
TOTAL	<u>\$879,500</u>
Paratransit, Inc. Measure A Allocations	
<u>Project</u>	1996-97 Measure A <u>Allocation</u>
Operations Expenses	<u>\$1,084,214</u>
TOTAL	\$1.084.214