APPENDIX 3. OVERFISHING DEFINITIONS CONTAINED IN FEDERAL FISHERY MANAGEMENT PLANS

NOTE: Unless otherwise noted, definitions have been approved in conformance with the Sustainable Fisheries Act amendments (i.e. are post SFA criteria)

The following definitions are as contained in the Fishery Management Plans, with minor editing changes to maintain consistency of terms. See Appendix 2 for definitions of acronyms used in this appendix. * = For these stocks, F_{MSY} and B_{MSY} values are from "Assessment of 19 Northeast Groundfish Stocks through 2004" (NEFSC Ref. Doc. 05-13; also called GARM-II).

ATLANTIC SCALLOP

Overfishing defined	F _{MAX}	Overfished defined	B _{MAX}	$\frac{1}{2} B_{MAX}$
Overfishing occurs when one of the three conditions apply: F exceeds F_{MAX} (proxy for F_{MSY}) when the stock biomass is equal to or greater than B_{MAX} (proxy for B_{MSY}); fishing mortality exceeds the level that has a 50 percent probability of achieving B_{MAX} in 10 years when the stock biomass is below B_{MAX} but above $\frac{1}{2}B_{MAX}$, and in that case overfishing occurs when F is above a level to rebuild in 5 years; or F is greater than zero and the stock biomass is below $\frac{1}{4}B_{MAX}$.	0.24	The scallop stock is overfished when the scallop biomass is below ½B _{MAX.}	5.6 kg/tow	2.8 kg/tow

ATLANTIC SALMON

Overfishing defined	F _{MSY}	Overfished defined	B _{MSY proxy}	B _{threshold}
Overfishing is currently not defined (fishing mortality is set equal to zero).	undefined	A stock is overfished when the stock biomass falls below B_{MSY}	54,000 spawning salmon	54,000 spawning salmon

NORTHEAST MULTISPECIES

Cod - Gulf of Maine*

Overfishing defined	F _{MSY}	Overfished defined	B _{MSY}	¹ / ₂ B _{MSY}
---------------------	------------------	--------------------	------------------	--

Overfishing occurs when F exceeds F _{MSY} .	0.23	The stock is overfished when the total stock biomass is less than $^{1\!/_{\!2}}$ B_{MSY}.	82,800 mt	41,400 mt	
--	------	--	-----------	-----------	--

Cod - Georges Bank*

Overfishing defined	F _{MSY}	Overfished defined	B _{MSY}	$\frac{1}{2}$ B _{MSY}
Overfishing occurs when F exceeds F_{MSY} .	0.18	The stock is overfished when the total stock biomass is less than $^{1\!/_{\! 2}}$ B_{MSY}.	216,800 mt	108,400 mt

Haddock - Gulf of Maine*

Overfishing defined	F _{MSY proxy}	Overfished defined	B _{MSY survey}	¹ / ₂ B _{MSY survey} proxy
Overfishing occurs when the relative exploitation index (catch/autumn biomass index) exceeds F_{MSY} proxy.	0.23	The stock is overfished when the total stock biomass is less than the survey proxy for $\frac{1}{2}B_{MSY}$.	22.17 kg/tow	11.09 kg/tow

Haddock - Georges Bank*

Overfishing defined	F _{MSY proxy}	Overfished defined	B _{MSY}	¹ / ₂ B _{MSY}
Overfishing occurs when F exceeds $F_{40\%}$.	0.26	The stock is overfished when the spawning stock biomass is less than $^{1\!\!/_2}$ $B_{\rm MSY}$	250,300 mt	125,150 mt

American Plaice*

Overfishing defined $F_{MSY proxy}$ Overfished defined B_{MSY} $\frac{1}{2} B_{MSY}$
--

Overfishing occurs when F exceeds F _{40%} .		The stock is overfished when the spawning stock biomass is less than $\frac{1}{2}$ B _{MSY} .	28,600 mt	14,300 mt	
--	--	---	-----------	-----------	--

Redfish*

Overfishing defined	F _{MSY proxy}	Overfished defined	B _{target} (B _{MSY)}	$^{1}/_{2}$ B _{MSY}
Overfishing occurs when F exceeds $F_{50\%}$.		The stock is overfished when the spawning stock biomass is less than $\frac{1}{2}B_{MSY}$. B_{MSY} is based on total biomass.	236,700 mt	118,350 mt

Witch Flounder*

Overfishing defined	F _{MSY proxy}	Overfished defined	B _{MSY}	¹ / ₂ B _{MSY}
Overfishing occurs when F exceeds the F_{MSY} proxy ($F_{40\%}$).	0.23	The stock is overfished when the total stock biomass is less than $^{1\!\!/_2}$ $B_{\rm MSY}$	25,248 mt	12,624 mt

Yellowtail Flounder - Georges Bank*

Overfishing defined	F _{MSY}	Overfished defined	B _{MSY}	¹ / ₂ B _{MSY}
Overfishing occurs when F exceeds F _{MSY} .	0.25	The stock is overfished when the total stock biomass is less than $^{1\!/_{\!2}}$ $B_{\rm MSY}$	58,800 mt	29,400 mt

Yellowtail Flounder - Southern New England/Mid-Atlantic*

Overfishing defined	F _{MSY}	Overfished defined	B _{MSY}	¹ / ₂ B _{MSY}
Overfishing occurs when F exceeds F _{MSY} .	0.26	The stock is overfished when the total stock biomass is less than $^{1\!/_{\!2}}$ $B_{\rm MSY}$	69,500 mt	34,750 mt

Yellowtail Flounder - Cape Cod/Gulf of Maine*

Overfishing defined	F _{MSY}	Overfished defined	B _{MSY}	1/2 B _{MSY}
---------------------	------------------	--------------------	------------------	----------------------

Overfishing occurs when F exceeds F_{MSY} .	0.17	The stock is overfished when the total stock biomass is less than $^{1\!\!/_2}$ $B_{\rm MSY}.$	12,600 mt	6,300 mt	
---	------	--	-----------	----------	--

White Hake*

Overfishing defined	F _{MSY proxy}	Overfished defined	B _{MSY proxy}	¹ / ₂ B _{MSY proxy}
Overfishing occurs when F exceeds $F_{MSY proxy}$.	() 55	The stock is overfished when the total stock biomass is less than $^{1\!\!/_2}$ $B_{\rm MSY}.$	7.70 kg/tow	3.35 kg/tow

Pollock*

Overfishing defined	F _{MSY proxy}	Overfished defined	B _{MSY proxy}	¹ / ₂ B _{MSY proxy}
Overfishing occurs when F exceeds the FMSY proxy, a relative exploitation index (catch/survey biomass index).		The stock is overfished when the total stock biomass is less than the survey proxy for $^{1\!\!/_2} B_{MSY}$	3.0 kg/tow	1.5 kg/tow

Ocean Pout*

Overfishing defined	F _{MSY proxy}	Overfished defined	B _{MSY proxy}	¹ / ₂ B _{MSY proxy}
()wertiching occurs when Heyceeds H	1	The stock is overfished when the total stock biomass is less than the $^{1\!\!/_2}B_{MSYproxy}$	4.9 kg/tow	2.45 kg/tow

Atlantic Halibut*

Overfishing defined	F _{MSY}	Overfished defined	B _{MSY}	$^{1}/_{2}$ B _{MSY}
Overfishing occurs when F exceeds the FMSY catch-YPR proxy	0.06	The stock is overfished when the total stock biomass is less than $^{1\!/_{\!2}}$ $B_{\rm MSY}$	5,400 mt	2,700 mt

Windowpane Flounder - Gulf of Maine/Georges Bank*

Overfishing defined	F _{MSY proxy}	Overfished defined	B _{MSY proxy}	¹ / ₂ B _{MSY proxy}
---------------------	------------------------	--------------------	------------------------	--

		The stock is overfished when the total stock biomass is less than $\frac{1}{2}$ B _{MSY proxy} .	0.94 kg/tow	0.47 kg/tow	
--	--	--	-------------	-------------	--

Windowpane Flounder - Southern New England/Middle Atlantic*

Overfishing defined	F _{MSY proxy}	Overfished defined	B _{MSY proxy}	¹ / ₂ B _{MSY proxy}
Overfishing occurs when F exceeds the FMSY proxy of a relative exploitation index		The stock is overfished when the total stock biomass is less than $\frac{1}{2} B_{MSY proxy}$.	0.92 kg/tow	0.46 kg/tow

Winter Flounder - Gulf of Maine*

Overfishing defined	F _{MSY}	Overfished defined	B _{MSY}	¹ / ₂ B _{MSY}
Overfishing occurs when F exceeds F _{MSY} .	0.43	The stock is overfished when the total stock biomass is less than $^{1\!\!/_2}$ $B_{\rm MSY}.$	4,100 mt	2,050 mt

Winter Flounder - Georges Bank*

Overfishing defined	F _{MSY}	Overfished defined	B _{MSY}	¹ / ₂ B _{MSY}
Overfishing occurs when F exceeds F_{MSY} .	(hiomass	The stock is overfished when the total stock biomass is less than $^{1\!\!/_2}$ $B_{\rm MSY}.$	10,136 mt	5,068 mt

Winter Flounder - Southern New England*

Overfishing defined	F _{MSY}	Overfished defined	B _{MSY}	¹ / ₂ B _{MSY}
Overfishing occurs when F exceeds F _{MSY} .	0.32	The stock is overfished when the total stock biomass is less than $^{1\!/_{\!2}}$ $B_{\rm MSY}$	30,100 mt	15,050 mt

Silver Hake - Gulf of Maine/Northern Georges Bank

Overfishing defined	F _{MSY proxy}	Overfished defined	B _{MSY proxy}	¹ / ₂ B _{MSY proxy}
Overfishing occurs when F exceeds F_{MSY} , proxy exploitation index	2.57	The stock is overfished when the total stock biomass is less than $^{1\!/_{\!2}}$ $B_{MSYproxy}$	6.63 kg/tow	3.315 kg/tow

Silver Hake - Southern Georges Bank/Middle Atlantic

Overfishing defined	F _{MSY proxy}	Overfished defined	B _{MSY proxy}	¹ / ₂ B _{MSY proxy}
Overfishing occurs when F exceeds F_{MSY} , proxy exploitation index	34 30	The stock is overfished when the total stock biomass is less than $\frac{1}{2}$ B _{MSY proxy} .	1.78 kg/tow	0.89 kg/tow

Offshore Hake

Overfishing defined	F _{MSY}	Overfished defined	B _{MSY proxy}	Overfished Threshold
Undefined	undefined	The stock is overfished when the 3-year moving average weight per individual in the autumn survey falls below the 25th percentile of the average weight per individual from the autumn survey time series 1963-1997 (0.236) and when the 3-year moving average of the abundance of immature fish less than 30 cm falls below the median value of the 1963-1997 autumn survey abundance of fish less than 30 cm (0.33).	not estimated	0.236 and 0.33

Note: The overfishing definition is the approved definition from Amendment 12 to the NE Multispecies FMP; however, there is an error in this definition that needs to be corrected by the New England Fishery Management Council in the next FMP amendment. The overfishing definition in the FMP should read that "overfishing is occurring when . . ." not that offshore hake is overfished. Thus, the approved overfishing definition contains a B component but not an F component. In this case, overfishing, per se, is undefined. In practice, the correct overfishing definition should contain an F component, leaving the B component undefined.

Red Hake - Gulf of Maine/Northern Georges Bank

			-	
Overfishing defined	F _{MSY}	Overfished defined	B _{MSY proxy}	¹ / ₂ B _{MSY proxy}

Overfishing occurs when F exceeds F_{MSY} .	0.65	The stock is overfished when the total stock biomass is less than $1\!\!\!/_2$ $B_{\rm MSYproxy}$	1.6 kg/tow	0.8 kg/tow
---	------	---	------------	------------

Red Hake - Southern Georges Bank/Middle Atlantic

Overfishing defined	F _{MSY}	Overfished defined	B _{MSY proxy}	Overfished Threshold
Undefined	undefined	The southern stock of red hake is in an overfished condition when the 3-year moving average weight per individual in the autumn survey falls below the 25th percentile of the average weight per individual from the autumn survey time series 1963-1997 (0.12) and when the 3-year moving average of the abundance of immature fish less than 25 cm falls below the median value of the 1963-1997 autumn survey abundance of fish less than 25 cm (4.72).	not available	0.12 and 4.72

Note: The overfishing definition is the approved definition from Amendment 12 to the NE Multispecies FMP; however, there is an error in this definition that needs to be corrected by the New England Fishery Management Council in the next FMP amendment. The overfishing definition in the FMP should read that "overfishing is occurring when . . ." not that the southern stock of red hake is overfished. Thus, the approved overfishing definition contains a B component but not an F component. In this case, overfishing, per se, is undefined. In practice, the correct overfishing definition should contain an F component, leaving the B component undefined.

NORTHEAST SKATE COMPLEX

Winter Skate

Overfishing defined	F _{MSY proxy}	Overfished defined	B _{MSY proxy}	¹ / ₂ B _{MSY proxy}

Overfishing occurs when the 3-year moving average of the autumn survey mean weight per tow declines 20% or more, or when the autumn survey mean weight per tow declines for 3 consecutive years.	See Overfishing defined	The stock is in an overfished condition when the 3- year moving average of the autumn survey mean weight per tow is less than one-half of the 75 th percentile of the mean weight per tow observed in the autumn trawl survey from the selected reference time series.	6.46 kg/tow	3.23 kg/tow	
--	-------------------------------	--	-------------	-------------	--

Thorny Skate

Overfishing defined	F _{MSY proxy}	Overfished defined	B _{MSY proxy}	¹ / ₂ B _{MSY proxy}
Overfishing occurs when the 3-year moving average of the autumn survey mean weight per tow declines 20% or more, or when the autumn survey mean weight per tow declines for 3 consecutive years.	defined	The stock is in an overfished condition when the 3- year moving average of the autumn survey mean weight per tow is less than one-half of the 75 th percentile of the mean weight per tow observed in the autumn trawl survey from the selected reference time series.	4.40 kg/tow	2.20 kg/tow

Little Skate

Overfishing defined	F _{MSY proxy}	Overfished defined	B _{MSY proxy}	¹ / ₂ B _{MSY proxy}
Overfishing occurs when the 3-year moving average of the spring survey mean weight per tow declines 20% or more, or when the spring survey mean weight per tow declines for three consecutive years.	See Overfishing defined	The stock is in an overfished condition when the 3- year moving average of the spring survey mean weight per tow is less than one-half of the 75 th percentile of the mean weight per tow observed in the spring trawl survey from the selected reference time series.	6.54 kg/tow	3.27 kg/tow

Barndoor Skate

Overfishing defined	F _{MSY proxy}	Overfished defined	B _{MSY proxy}	¹ / ₂ B _{MSY proxy}
---------------------	------------------------	--------------------	------------------------	--

Overfishing occurs when the 3-year moving average of the autumn survey mean weight per tow declines 30% or more, or when the autumn survey mean weight per tow declines for 3 consecutive years.	See Overfishing defined	The stock is in an overfished condition when the 3- year moving average of the autumn survey mean weight per tow is less than one-half of the mean weight per tow observed in the autumn trawl survey from 1963-1966.	1.62 kg/tow	0.81 kg/tow
--	-------------------------------	---	-------------	-------------

Smooth Skate

Overfishing defined	F _{MSY proxy}	Overfished defined	B _{MSY proxy}	$\frac{1}{2} B_{MSY proxy}$
Overfishing occurs when the 3-year moving average of the autumn survey mean weight per tow declines 30% or more, or when the autumn survey mean weight per tow declines for 3 consecutive years.	See Overfishing defined	The stock is in an overfished condition when the 3- year moving average of the autumn survey mean weight per tow is less than one-half of the 75 th percentile of the mean weight per tow observed in the autumn trawl survey from the selected reference time series.	0.32 kg/tow	0.16 kg/tow

Clearnose Skate

Overfishing defined	F _{MSY proxy}	Overfished defined	B _{MSY proxy}	¹ / ₂ B _{MSY proxy}
Overfishing occurs when the 3-year moving average of the autumn survey mean weight per tow declines 30% or more, or when the autumn survey mean weight per tow declines for 3 consecutive years.	See Overfishing defined	The stock is in an overfished condition when the 3- year moving average of the autumn survey mean weight per tow is less than one-half of the 75 th percentile of the mean weight per tow observed in the autumn trawl survey from the selected reference time series.	0.56 kg/tow	0.28 tow

Rosette Skate

Overlishing definedI'MSY proxyOverlished definedJ/MSY proxy72 DMSY proxy72 DMSY proxy	Overfishing defined	F _{MSY proxy}	Overfished defined	B _{MSY proxy} ¹ / ₂ B _{MSY proxy}
---	---------------------	------------------------	--------------------	---

Overfishing occurs when the 3-year moving average of the autumn survey mean weight per tow declines 60% or more, or when the autumn survey mean weight per tow declines for 3 consecutive years.	See Overfishing defined	The stock is in an overfished condition when the 3- year moving average of the autumn survey mean weight per tow is less than one-half of the 75 th percentile of the mean weight per tow observed in the autumn trawl survey from the selected reference time series.	0.02 kg/tow	0.01 kg/tow	
--	-------------------------------	--	-------------	-------------	--

ATLANTIC HERRING

Atlantic Herring

Overfishing defined	F _{MSY}	Overfished defined	B _{MSY proxy}	¹ / ₂ B _{MSY proxy}
If the stock biomass is equal to or greater than B_{MSY} , overfishing occurs when F exceeds F_{MSY} . If the stock biomass is less than B_{MSY} , overfishing occurs when F exceeds the level that has a 50-percent probability of rebuilding the stock biomass to B_{MSY} in 5 years ($F_{THRESHOLD}$).	0.31	The stock is overfished when stock biomass is less than ½ B _{MSY} .	629,000 mt	314,500 mt

DEEP-SEA RED CRAB

Deep-Sea Red Crab

Overfishing defined	F _{MSY}	Overfished defined	B _{MSY proxy}	¹ / ₂ B _{MSY proxy}

Overfishing is defined as any rate of exploitation such that the ratio of current exploitation to an idealized exploitation under MSY conditions exceeds a value of 1.0 (the actual measure of exploitation used is determined by the availability of suitable data).	not available	The stock is overfished when one of the following three conditions is met: Condition 1 – The current biomass in the management unit is below $\frac{1}{2} B_{MSY}$. Condition 2 – The annual fleet average CPUE, measured as marketable crabs landed per trap haul, continues to decline below a baseline level for 3 or more years. The baseline level = $\frac{1}{2}$ CPUE under virgin stock conditions (not currently specified). Condition 3 – The annual fleet average CPUE, measured as marketable crabs landed per trap haul, declines below a minimum threshold level in any single year. The minimum threshold level = $\frac{1}{4}$ CPUE under virgin stock conditions (not currently specified).	not estimated	not estimated
--	---------------	--	------------------	---------------

MONKFISH

Monkfish - Northern Stock

Overfishing defined	F _{threshold}	Overfished defined	B _{target}	B _{threshold}
Overfishing occurs when F exceeds $\mathrm{F}_{\mathrm{THRESHOLD}}$, which is set equal to $\mathrm{F}_{\mathrm{MAX}}$	0.31	The stock is overfished when the survey index is less than $B_{THRESHOLD}$, which is set equivalent to $\frac{1}{2}$ B_{TARGET} . Thus, $B_{THRESHOLD}$ =1.25 kg/tow for the northern stock.	2.50 kg/tow	1.25kg/tow

Monkfish - Southern Stock

|--|

Overfishing occurs when F exceeds $\mathrm{F}_{\mathrm{THRESHOLD}}$, which is set equal to $\mathrm{F}_{\mathrm{MAX}}$	0.4	The stock is overfished when the survey index is less than $B_{THRESHOLD}$, which is set equivalent to $\frac{1}{2}$ B_{TARGET} . Thus, $B_{THRESHOLD}=0.92$ kg/tow for the southern stock.	1.84 kg/tow	0.92 kg/tow
	6			

Spiny Dogfish

Overfishing defined	F _{threshold}	Overfished defined	B _{target}	B _{threshold}
Overfishing occurs when F exceeds $F_{THRESHOLD}$, the mortality rate that stabilizes the population at SSB_{MAX} when size at entry to the fishery is at 27.5 inches (70cm).	0.39 (Ftarget=0.0 8)	The stock is overfished when the biomass is less than $^{1\!/_{2}}\!\mathrm{SSB}_{\mathrm{MAX}}.$	not estimated	100,000 mt female biomass

SUMMER FLOUNDER, SCUP, AND BLACK SEA BASS

Summer Flounder

Overfishing defined	F _{MAX}	Overfished defined	B _{MSY}	¹ / ₂ B _{MSY}
Overfishing occurs when F exceeds the threshold of F_{MAX} (F_{MAX} is used as a proxy for F_{MSY}).	0.280	The stock is overfished when the spawning stock biomass falls below the minimum biomass threshold of $^{1}\!\!/_{2}B_{MSY}$. The best available estimate for the proxy of B_{MSY} is 89,411 mt of spawning stock biomass.	89,411 mt (SSB)	44,706 mt (SSB)

Scup

	B _{MSY} B _{THRESHOLD}
--	---

Overfishing occurs when F exceeds the threshold F_{MAX} (F_{MAX} is used as a proxy for F_{MSY}).	0.26	The stock is overfished when the minimum biomass index for rebuilding is less than B _{THRESHOLD} , which is the maximum value of a 3-year moving average of the Northeast Fisheries Science Center's spring survey catch per tow of spawning stock biomass (SSB).	not estimated	2.77 kg/tow (avg. of 1977- 1979)
---	------	--	------------------	--

Black Sea Bass

Overfishing defined	F _{MAX}	Overfished defined	B _{MSY}	B _{THRESHOLD}
Overfishing occurs when F exceeds the threshold F_{MAX} (F_{MAX} is used as a proxy for F_{MSY}).	0.33	The stock is overfished when the minimum biomass index for rebuilding is less than B _{THRESHOLD} , which is the maximum value of a 3-year moving average of the Northeast Fisheries Science Center's spring survey exploitable biomass index (fish >22 cm).	THOF	0.976 kg/tow.

BLUEFISH

Bluefish (except Gulf of Mexico)

Overfishing defined	F _{MSY}	Overfished defined	B _{MSY}	¹ / ₂ B _{MSY}
Overfishing occurs when F exceeds the threshold F _{MSY} .	0.19	The stock is overfished when the minimum biomass is less than $^{1\!/_2}\!B_{MSY}$.	147,052 mt	73,526 mt

ATLANTIC SURFCLAM AND OCEAN QUAHOG

Surfclam

Overfishing defined	F _{MSY}	Overfished defined	B _{MSY proxy}	¹ / ₂ B _{MSY proxy}

Overfishing occurs when F exceeds $F_{MSY} = M$ (the natural mortality rate).		The stock is overfished when the current biomass estimate is less than $\frac{1}{2}$ of the B _{MSY proxy} (1/2 of the B ₁₉₉₉).	730,250 mt (meat weight)	365,125 mt (meat weight)
---	--	---	--------------------------------	-----------------------------

Ocean Quahog

Overfishing defined	F _{TARGET}	Overfished defined	B _{MSY}	¹ / ₂ B _{MSY}
Overfishing occurs when the overfishing target is exceeded, which is F_{TARGET} = $F_{0.1}$ for the exploited region. The best available estimate of $F_{0.1}$ is 0.028.	0.028	The stock is overfished when the minimum biomass is less than the biomass threshold of $^{1/2}B_{MSY}$ or $^{1/4}$ of the virgin biomass.		0.6 million mt (meat weight)

ATLANTIC MACKEREL, SQUID, AND BUTTERFISH

Illex Squid

Overfishing defined	F _{MSY}	Overfished defined	B _{MSY}	¹ / ₂ B _{MSY}
Overfishing occurs when F exceeds the fishing mortality threshold of F_{MSY} .	1.22	The stock is overfished when the minimum biomass is less than $^{1\!/_2}B_{MSY}$.	39,300 mt	19,650 mt

Loligo Squid

Overfishing defined	F _{MAX}	Overfished defined	B _{MSY}	¹ / ₂ B _{MSY}
Overfishing occurs when F exceeds the fishing mortality threshold of F_{MAX} (F_{MAX} is a proxy for F_{MSY}).	0.7 and 1.2 for winter and summer cohorts, respectively	The stock is overfished when the minimum biomass is less than the biomass threshold of $^{1/2}B_{MSY}$.	80,000 mt	40,000 mt

Atlantic Mackerel

Overfishing defined F_{MAX} Overfished defined B_{MSY} $\frac{1}{2} B_{MSY}$	PROXY
--	-------

Overfishing occurs when F exceeds the fishing mortality threshold of F_{MSY} . To avoid low levels of recruitment, the threshold F decreases linearly from 0.45 at 644,000 mt SSB to zero at 161,000 mt SSB (¹ / ₄ B _{MSY}).	0.16	The stock is overfished when the SSB is less than 322,000 mt. The estimates of the component parts of this overfishing definition were not re-estimated from past levels and therefore remain the best available estimates.		322,000 mt
--	------	---	--	------------

Butterfish (Atlantic)

Overfishing defined	F _{MSY proxy}	Overfished defined	B _{MSY}	¹ / ₂ B _{MSY}
Overfishing occurs when F exceeds the fishing mortality threshold of F_{MSY} . Overfishing is defined as $F_{0.1}$	0.38	The stock is overfished when the minimum biomass is less than the biomass threshold of $\frac{1}{2}B_{MSY}$.	22,800 mt	11,400 mt

TILEFISH

Tilefish (except South Atlantic and Gulf of Mexico)

Overfishing defined	F _{MSY}	Overfished defined	B _{MSY}	¹ / ₂ B _{MSY} (B _{threshold})
Overfishing occurs when the catch associated with a threshold F of $\mathrm{F}_{\mathrm{MSY}}$ is exceeded.	0.21	The stock is overfished when the total stock biomass falls below the minimum biomass threshold (B _{THRESHOLD}) of ½B _{MSY} .	9,384 mt	4,692 mt

GOLDEN CRAB OF THE SOUTH ATLANTIC

Golden Crab

Overfishing defined	F _{MSY}	Overfished defined	B _{MSY}	MSST
Overfishing occurs when the F associated with the fishing mortality rate that produces maximum sustainable yield (F_{MSY}) is exceeded.	0.21	A stock is overfished when the current biomass ($B_{CURRENT}$) is less than the minimum stock size threshold (MSST). The MSST is defined as a ratio of current biomass ($B_{CURRENT}$) to biomass at MSY or (1-M)* B_{MSY} , where 1-M should never be less than 0.5.	837,000 lbs	753,000 lbs

Jonah Crab and Red Crab

Overfishing defined	F _{MSY}	Overfished defined	B _{MSY proxy}	MSST
Undefined	Undefined	Undefined	Undefined	Undefined

SHRIMP FISHERY OF THE SOUTH ATLANTIC

White Shrimp

Overfishing defined	F _{MSY proxy}	Overfished defined	B _{MSY proxy}	MSST
Overfishing (MFMT) is a fishing mortality rate that diminishes the stock below the designated MSY stock abundance (B _{MSY}) for two consecutive years.	B_{MSY} is CPUE = 5.868	MSST is established with two thresholds: (1) if the stock diminishes to $\frac{1}{2}$ MSY abundance ($\frac{1}{2}$ B _{MSY}) in one year, or (b) if the stock is diminished below MSY abundance (B _{MSY}) for two consecutive years. In addition a stock is overfished when the overwintering white shrimp population within a state's water declines by 80% or more following severe winter resulting in prolonged cold water temperatures. A proxy for B _{MSY} would be established for each species using CPUE information from SEAMAP-SA data as the lowest values in the 1990-2003 time period that produced catches meeting MSY the following year.	CPUE = 5.868 individuals per hectare	The proxy for B _{MSY} is CPUE = 5.868 individual per hectare.

Rock Shrimp						
Overfishing defined	F _{MSY proxy}	Overfished defined	B _{MSY proxy}	MSST		
MSY/OY for rock shrimp is the mean total landings for the South Atlantic during 1986 through 2000 (4,912,927 pounds heads on), where overfishing (MFMT) for rock shrimp is a fishing mortality rate that leads to annual landings larger than two standard deviations (9,774,848 pounds heads on) above MSY (4,912,927 + 9,774,848 = 14,687,775 //pounds heads on) for two consecutive years.	(on) for two	A stock is overfished when it falls below MSST, which is the parent stock size less than $\frac{1}{2}$ (B _{MSY}) for two consecutive years. A proxy for B _{MSY} has not been defined.	not estimated	MSST would be parent stock size less than ½ (Bmsy) for two consecutive years.		

Brown Shrimp

Overfishing defined	F _{MSY proxy}	Overfished defined	B _{MSY proxy}	MSST
Overfishing (MFMT) is a fishing mortality rate that diminishes the stock below the designated MSY stock abundance (B _{MSY}) for two consecutive years.	The proxy for B_{MSY} is CPUE = 2.000 individuals per hectare.	MSST is established with two thresholds: (1) if the stock diminishes to $\frac{1}{2}$ MSY abundance ($\frac{1}{2}$ B _{MSY}) in one year, or (b) if the stock is diminished below MSY abundance (BMSY) for two consecutive years. A proxy for B _{MSY} would be established for each species using CPUE information from SEAMAP-SA data as the lowest values in the 1990-2003 time period that produced catches meeting MSY the following year.	CPUE = 2.000 individuals per hectare	The proxy for B _{MSY} is CPUE = 2.000 individuals per hectare.

Pink Shrimp

Overfishing defined	F _{MSY proxy}	Overfished defined	B _{MSY proxy}	MSST
Overfishing (MFMT) is a fishing mortality rate that diminishes the stock below the designated MSY stock abundance (B _{MSY}) for two consecutive years.	overfishing definition. The proxy for $B_{MSY} = 0.461$ individuals per	MSST is established with two thresholds: (1) if the stock diminishes to $\frac{1}{2}$ MSY abundance ($\frac{1}{2}$ B _{MSY}) in one year, or (b) if the stock is diminished below MSY abundance (B _{MSY}) for two consecutive years. A proxy for B _{MSY} would be established for each species using CPUE information from SEAMAP-SA data as the lowest values in the 1990-2003 time period that produced catches meeting MSY the following year.	CPUE = 0.461 individuals per hectare	The proxy for $B_{MSY} = 0.461$ individuals per hectare.

SOUTH ATLANTIC SNAPPER-GROUPER

Tilefish

Overfishing defined	F _{MSY}	Overfished defined	B _{MSY}	MSST
Overfishing is defined as an F that exceeds MFMT = F_{MSY} .	0.043	Overfished is defined as a stock size less than MSST. MSST = $(1-M)B_{MSY}$ and M = 0.08. Amendment 15A is being developed, which would change the definition of MSST = $0.75*B_{MSY}$.	1,938,750 lbs	1,783,650 lbs.

Snowy Grouper

Overfishing defined	F _{MSY}	Overfished defined	B _{MSY}	MSST
Overfishing is defined as an F that exceeds MFMT = F_{MSY} .	0.05	Overfished is defined as a stock size less than MSST. MSST = $(1-M)B_{MSY}$ and M = 0.12. Amendment 15A is being developed, which would change the definition of MSST = $0.75*B_{MSY}$.	4,664,980 lbs	4,105,1821 lbs.

Black Sea Bass

Overfishing defined	F _{MSY}	Overfished defined	B _{MSY}	MSST
Overfishing is defined as an F that exceeds MFMT =	0.43	Overfished is defined as a stock size less than MSST. MSST =	15.0 million lbs	10.5 million lbs.
F _{MSY} .		$1-M(B_{MSY})$ and $M = 0.30$.	or 6,813 mt	or 4,768 mt

Red Porgy

Overfishing defined	F _{MSY}	Overfished defined	B _{MSY}	MSST
Overfishing is defined as an F that exceeds MFMT =	0.10	Overfished is defined as a stock size less than MSST. MSST	7.13 million lbs	5.53 million lbs.
F _{MSY} .	0.19	$= (1-M)B_{MSY}$ and M = 0.225.	or 3,236 mt	or 2,508 mt

Gag

Overfishing defined	F _{MSY}	Overfished defined	B _{MSY}	MSST	
Overfishing is defined as an F that exceeds MFMT = F_{MSY} where $F_{MSY} = F_{30\%SPR}$.	0.20	Overfished is defined as a stock size less than MSST, where $MSST = 1-M*B_{MSY}$.	7,925,000 lbs*	6,816,000*	
* Estimate is preliminary pending final review of stock assessment					

Greater Amberjack

Overfishing defined	F _{MSY}	Overfished defined	B _{MSY}	MSST
Overfishing is defined as an F that exceeds MFMT = F_{MSY} where $F_{MSY} = F_{30\%SPR}$.	0.26	Overfished is defined as a stock size less than MSST, where $MSST = 1-M*B_{MSY}$ and $M = 0.25$.	6,631,258	4,973,444

Vermilion Snapper

Overfishing defined	F _{MSY}	Overfished defined	B _{MSY}	MSST
Overfishing is defined as an F that exceeds $MFMT = \frac{1}{MSY}$.	0.38	Overfished is defined as a stock size less than MSST = $(1-c)B_{MSY}$, where c is the lesser of M or 0.5. M = 0.25; the best estimate of MSST is 0.75B _{MSY} .	not estimated	not estimated

Nassau Grouper

Overfishing defined	F _{MSY}	Overfished defined	B _{MSY}	MSST
Overfishing is defined as an F that exceeds MFMT = F_{MSY} , where $F_{MSY} = F_{40\% SPR}$.	There is no estimate of $F_{40\%SPR}$. M = 0.18, which could be used as an approximation of F_{MSY} .		not estimated	not estimated

Red Snapper

Overfishing defined	F _{MSY}	Overfished defined	B _{MSY}	MSST
Overfishing is defined as an F that exceeds MFMT = F_{MSY} where $F_{MSY} = F_{30\%SPR}$.	0.40	Overfished is defined as a stock size less than MSST. MSST = $1-M*B_{MSY}$.	not estimated	not estimated

Speckled Hind

Overfishing defined	F _{MSY}	Overfished defined	B _{MSY}	MSST
Overfishing is defined as an F that exceeds MFMT = F_{MSY} where $F_{MSY} = F_{30\%SPR}$.	014	Overfished is defined as a stock size less than MSST. $MSST = 1-M*B_{MSY}$.	not estimated	not estimated

Scamp

Overfishing defined	F _{MSY}	Overfished defined	B _{MSY}	MSST
Overfishing is defined as an F that exceeds MFMT = F_{MSY} where $F_{MSY} = F_{30\%SPR}$.	0.23	Overfished is defined as a stock size less than MSST. $MSST = 1-M*B_{MSY}$.	not estimated	not estimated

White Grunt

Overfishing defined	F _{MSY}	Overfished defined	B _{MSY}	MSST
Overfishing is defined as an F that exceeds MFMT = F_{MSY} where $F_{MSY} = F_{30\%SPR}$.	0.26	Overfished is defined as a stock size less than MSST. $MSST = 1-M*B_{MSY}$.	not estimated	not estimated

Gray Triggerfish

Overfishing defined	F _{MSY}	Overfished defined	B _{MSY}	MSST
Overfishing is defined as an F that exceeds MFMT = F_{MSY} where $F_{MSY} = F_{30\%SPR}$.	0.80	Overfished is defined as a stock size less than MSST. MSST = $1-M*B_{MSY}$.	not estimated	not estimated

Red Grouper

Overfishing defined	F _{MSY}	Overfished defined	B _{MSY}	MSST
Overfishing is defined as an F that exceeds MFMT = F_{MSY} where $F_{MSY} = F_{30\%SPR}$.	0.28	Overfished is defined as a stock size less than MSST. MSST = $1-M*B_{MSY}$.	not estimated	not estimated

Black Grouper

Overfishing defined	F _{MSY}	Overfished defined	B _{MSY}	MSST
Overfishing is defined as an F that exceeds MFMT = F_{MSY} where $F_{MSY} = F_{30\%SPR}$.	0.25	Overfished is defined as a stock size less than MSST. MSST = $1-M*B_{MSY}$.	not estimated	not estimated

Yellowedge Grouper

Overfishing defined	F _{MSY}	Overfished defined	B _{MSY}	MSST
Overfishing is defined as an F that exceeds MFMT = F_{MSY} where $F_{MSY} = F_{30\%SPR}$.	0.20	Overfished is defined as a stock size less than MSST. MSST = $1-M*B_{MSY}$.	not estimated	not estimated

Warsaw Grouper

Overfishing defined	F _{MSY}	Overfished defined	B _{MSY}	MSST
Overfishing is defined as an F that exceeds MFMT = F_{MSY} where $F_{MSY} = F_{30\%SPR}$.	0.18	Overfished is defined as a stock size less than MSST. MSST = $1-M*B_{MSY}$.	not estimated	not estimated

Wreckfish

Overfishing defined	F _{MSY}	Overfished defined	B _{MSY}	MSST
Overfishing is defined as an F that exceeds MFMT = F_{MSY} where $F_{MSY} = F_{30\%SPR}$.	0.36	Overfished is defined as a stock size less than MSST. MSST = $1-M*B_{MSY}$.	not estimated	not estimated

Lane Snapper

Overfishing defined	F _{MSY}	Overfished defined	B _{MSY}	MSST
Overfishing is defined as an F that exceeds MFMT = F_{MSY} where $F_{MSY} = F_{30\%SPR}$.	0.67	Overfished is defined as a stock size less than MSST. MSST = $1-M*B_{MSY}$.	not estimated	not estimated

Mutton Snapper, Gray (Mangrove) Snapper, Queen Triggerfish, Ocean Triggerfish, Yellow Jack, Blue Runner, Crevalle Jack, Bar Jack, Lesser Amberjack, Almaco Jack, Banded Rudderfish, Atlantic Spadefish, Black Margate, Porkfish, Margate, Tomtate, Smallmouth Grunt, French Grunt, Spanish Grunt, Cottonwick, Sailors Choice, Bluestriped Grunt, Hogfish, Puddingwife, Black Snapper, Queen Snapper, Schoolmaster, Blackfin Snapper, Cubera Snapper, Mahogany Snapper, Dog Snapper, Silk Snapper, Blueline Tilefish, Sand Tilefish, Bank Sea Bass, Rock Sea Bass, Rock Hind, Graysby, Coney, Red Hind, Misty Grouper, Yellowmouth Grouper, Tiger Grouper, Yellowfin Grouper, Sheepshead, Grass Porgy, Jolthead Porgy, Saucereye Porgy, Whitebone Porgy, Knobbed Porgy, Longspine Porgy, Scup

Overfishing defined	F _{MSY}	Overfished defined	B _{MSY}	MSST
Overfishing is defined as an F that exceeds MFMT = F_{MSY} where $F_{MSY} = F_{30\%SPR}$.	not estimated	Overfished is defined as a stock size less than MSST, where $MSST = 1-M*B_{MSY}$.	not estimated	not estimated

SOUTH ATLANTIC SNAPPER-GROUPER AND REEF FISH RESOURCES OF THE GULF OF MEXICO

Goliath Grouper				
Overfishing defined	F _{MSY}	Overfished defined	B _{MSY}	MSST

Overfishing is defined as an F in excess of the fishing mortality rate corresponding to a 40% Static SPR in South Atlantic and 50% Static SPR in the Gulf.	Unknown	South Atlantic - Overfished is defined as a stock size less than MSST. Gulf of Mexico - Overfished is undefined.	not estimated	See Overfished Definition
---	---------	--	---------------	------------------------------

Yellowtail Snapper

Overfishing defined	F _{MSY}	Overfished defined	B _{MSY}	MSST
Overfishing is defined as an F that exceeds MFMT = F_{MSY} .	0.33	Overfished is defined as a stock size less than MSST = $(1-c)B_{MSY}$, where c is the lesser of M or 0.5. M = 0.2; the best estimate of MSST for yellowtail snapper is $0.8B_{MSY}$.	4,522 mt	3,618 mt

ATLANTIC COAST RED DRUM

Red Drum

Overfishing defined	F _{MSY}	Overfished defined	B _{MSY}	MSST
Overfishing is defined as an F that exceeds MFMT = FMSY where $F_{MSY} = F_{30\%SPR}$.	0.8	Overfished is defined as a stock size less than MSST, where $MSST = 1-M*B_{MSY}$.	not estimated	not estimated

CORAL, CORAL REEFS, AND LIVE / HARD BOTTOM HABITATS OF THE SOUTH ATLANTIC REGION

Fire Corals, Hydrocorals, Octocorals, Stony Corals, Black Corals

Overfishing defined	F _{MSY}	Overfished defined	B _{MSY}	MSST
---------------------	------------------	--------------------	------------------	------

Overfishing is defined as an annual level of harvest that exceeds optimum yield (OY). OY for coral reef stony corals, hydrocorals, black corals, seafans, and live rock is zero, except as may be authorized for scientific and educational purposes. Harvest of allowable octocorals in the EEZ is specified by the South Atlantic Council each year.	except	In South Atlantic overfished is defined as a stock size less than MSST. MSST = 1-M*B _{MSY} .	not estimated	not estimated
--	--------	--	---------------	---------------

PELAGIC SARGASSUM HABITAT OF THE SOUTH ATLANTIC REGION

Sargassum

Overfishing defined	F _{MSY}	Overfished defined	B _{MSY}	MSST
Overfishing is defined as the rate of harvest which compromises the stock's ability to produce MSY.	*not estimated	A stock is overfished when the stock is reduced below MSST.	50,000 mt	25,000 mt

*Although the MFMT was disapproved, an examination of the rate of harvest (currently zero), relative to the approved MSY level (100,000 mt), indicates that overfishing is not occurring. In addition, no directed fishery for this stock currently exists. This species has the capacity to increase its biomass through vegetative growth by as much as 10 percent per day, thus doubling its biomass every two weeks.

DOLPHIN WAHOO

Wahoo

Overfishing defined	F _{MSY}	Overfished defined	B _{MSY}	MSST
Overfishing is defined as a fishing mortality rate (F) in the excess of F_{MSY} (F30% Static SPR).	Unknown	A stock is overfished if current biomass (Bcurr) is less than MSST and would be recovered when current biomass was equal or greater than the biomass at MSY. MSST is defined (1-M)*B _{MSY} , where 1-M should never be less than 0.5. Using the best estimates of natural mortality (M = 0.68-0.80) in the formula results in a MSST of 50% B _{MSY} .	not estimated	not estimated

DOLPHIN WAHOO AND COASTAL MIGRATORY PELAGICS OF THE GULF OF MEXICO AND SOUTH ATLANTIC

Dolphin

Overfishing defined	F _{MSY}	Overfished defined	B _{MSY}	MSST
Overfishing is defined as a fishing mortality rate (F) in the excess of F_{MSY} (F30% Static SPR).	0.49	A stock is overfished if current biomass (Bcurr) is less than MSST and would be recovered when current biomass was equal or greater than the biomass at MSY. MSST is defined (1-M)*B _{MSY} , where 1-M should never be less than 0.5. Using the best estimates of natural mortality (M = 0.68-0.80) in the formula results in a MSST of 50% B _{MSY} .		B1998/MSST > 1; MSST not estimated

COASTAL MIGRATORY PELAGICS OF THE SOUTH ATLANTIC AND GULF OF MEXICO

King Mackerel - Gulf Group					
Overfishing defined	F _{MSY}	Overfished defined	B _{MSY}	MSST	
Overfishing is defined as an F that exceeds MFMT = F_{MSY} where $F_{MSY} = F_{30\% SPR}$.	0.269	A stock is overfished when the stock size is less than the minimum stock size threshold. For Gulf group King Mackerel, MSST = $(1-M)^*B_{MSY}$ or 80% of B_{MSY} .	6.385 trillion eggs	5.108 trillion eggs	

King Mackerel - Atlantic Group

Overfishing defined	F _{MSY}	Overfished defined	B _{MSY}	MSST
Overfishing is defined as an F that exceeds MFMT = F_{MSY} where $F_{MSY} = F_{30\%SPR}$.	0.26-0.35	A stock is overfished when the stock size is less than the minimum stock size threshold. For Atlantic group King Mackerel, $MSST = (1-M)*B_{MSY}$ or 85% of B_{MSY} .	`	4.0-6.1 (unitless relative fecundity estimate in millions)

Spanish Mackerel - Gulf Group

Overfishing defined F _{MSY}	Overfished defined	B _{MSY}	MSST
--------------------------------------	--------------------	------------------	------

Overfishing is defined as an F that exceeds MFMT = F_{MSY} where $F_{MSY} = F_{30\%SPR}$.	0.629	A stock is overfished when the stock size is less than the minimum stock size threshold. MSST = $(1-M)*B_{MSY}$ or 70% of B_{MSY}	16.486 mp	11.5402 mp
--	-------	---	-----------	------------

Spanish Mackerel - Atlantic Group

Overfishing defined	F _{MSY}	Overfished defined	B _{MSY}	MSST
Overfishing is defined as an F that exceeds MFMT = F_{MSY} where $F_{MSY} = F_{30\% SPR}$.	0.38-0.48	A stock is overfished when the stock size is less than the minimum stock size threshold. $MSST = (1-M)*B_{MSY}$ or 70% of B_{MSY}	12.1-15.9 (unitless relative fecundity estimate in millions)	8.5-11.1 (unitless relative fecundity estimate in millions)

Little Tunny

Overfishing defined	F _{MSY}	Overfished defined	B _{MSY}	MSST
Overfishing occurs when the F is in excess of the F corresponding to a 30% Static SPR.	0.197	Undefined (Gulf); In South Atlantic overfished is defined as a stock size less than MSST. $MSST = 1-M*B_{MSY}$.	3,561,000 mt	1,780,500 to 2,848,800

Cobia

Overfishing defined	F _{MSY}	Overfished defined	B _{MSY}	MSST
Overfishing is defined as an F that exceeds MFMT = F_{MSY} where $F_{MSY} = F_{30\% SPR}$.	0.33	A stock is overfished when the stock size is less than the minimum stock size threshold. $MSST = (1-M)*B_{MSY}$ or 70% of B_{MSY}	960 mt	1,372 mt

Cero Mackerel

Overfishing defined	F _{MSY}	Overfished defined	B _{MSY}	MSST
Overfishing occurs when the F is in excess of the F corresponding to a 30% Static SPR.	not estimated	(Gulf) Overfished is defined as a stock size less than MSST. MSST = $1-M*B_{MSY}$.	not estimated	not estimated

Bluefish - Gulf of Mexico only

Overfishing defined	F _{MSY}	Overfished defined	B _{MSY}	MSST
Overfishing occurs when the F is in excess of the F corresponding to a 30% Static SPR.	0.29	(Gulf) Overfished is defined as a stock size less than MSST. MSST = $1-M*B_{MSY}$.	not estimated	not estimated

SPINY LOBSTER FISHERY OF THE SOUTH ATLANTIC AND GULF OF MEXICO

Spiny Lobster					
Overfishing defined	F _{MSY}	Overfished defined	B _{MSY}	MSST	
Overfishing is defined as an F in excess of the fishing mortality rate corresponding to a 20% SPR where $F_{MSY} = F_{20\% SPR}$.	() 42	(Gulf) Overfished is defined as a stock size less than MSST. MSST = 1-M*B _{MSY} .	not estimated	not estimated	

Slipper Lobster

Overfishing defined	F _{MSY}	Overfished defined	B _{MSY}	MSST
Undefined	Undefined	Undefined	Undefined	Undefined

STONE CRAB FISHERY OF THE GULF OF MEXICO

Stone Crab

Overfishing defined	F _{MSY}	Overfished defined	B _{MSY}	MSST
Overfishing occurs and a stock is overfished when the realized egg production per recruit is reduced below 70% of potential production. This will be avoided when there is a minimum claw length (length of prodopus) that assures survival of the crabs to achieve 70% egg production per recruit potential.	Fmsy is not known	Undefined	Undefined	Undefined

SHRIMP FISHERY OF THE GULF OF MEXICO

Brown Shrimp

Overfishing defined	$\mathbf{F}_{\mathbf{MSY}\mathbf{proxy}}$	Overfished defined	B _{MSY proxy}	Overfished Threshold
---------------------	---	--------------------	------------------------	-------------------------

Overfishing is occurring when the parent stock level are reduced below 125 million shrimpParent stock is defined for brown shrimp as the number of age 7- (months) shrimp during the November through February period.	Parent stock	An overfished condition would result when a parent stock	125 million shrimp	63 million sh r imp
--	--------------	--	-----------------------	--------------------------------

Pink Shrimp

Overfishing defined	F _{MSY proxy}	Overfished defined	B _{MSY proxy}	Overfished Threshold
Overfishing is occurring when parent stock levels are reduced below 100 million shrimp. Parent stock is defined for pink shrimp as the number of 5+ (months) shrimp during the July through June period.	Parent stock	An overfished condition would result when a parent stock number falls below one-half of the overfishing definition.	100 million shrimp	50 million shrimp

White Shrimp

Overfishing defined	F _{MSY proxy}	Overfished defined	B _{MSY proxy}	Overfished Threshold
Overfishing is occurring when parent stock levels are reduced below 330 million shrimp. Parent stock is defined for white shrimp as the number of age 7+ (months) shrimp during the May through August period.	Parent stock =	An overfished condition would result when a parent stock number falls below one-half of the overfishing definition.	330 million shrimp	165 million shrimp

Royal Red Shrimp

Overfishing defined	F _{MSY proxy}	Overfished defined	B _{MSY proxy}	Overfished Threshold	
---------------------	------------------------	--------------------	------------------------	-------------------------	--

The overfishing threshold for royal red shrimp is defined as the fishing mortality rate (F) that results in an annual catch exceeding MSY for 2 consecutive years. Under the current management regime for royal red shrimp, OY is equal to MSY at a range of 392,000 to 650,000 pounds.	650,000 pounds	The royal red shrimp stock would be considered as overfished when its spawning stock biomass (B) is less than 50% of B _{MSY} . B and Bmsy are unknown.	not estimated	not estimated
---	----------------	---	---------------	---------------

Rock Shrimp and Seabob Shrimp

Overfishing defined	F _{MSY}	Overfished defined	B _{MSY}	MSST
Undefined	Undefined	Undefined	Undefined	Undefined

CORAL AND CORAL REEFS OF THE GULF OF MEXICO

Fire Corals, Hydrocorals, Octocorals, Stony Corals, Black Corals

Overfishing defined (pre-SFA)	F _{MSY}	Overfished defined	B _{MSY}	MSST
Overfishing is defined as an annual level of harvest				
that exceeds optimum yield (OY). OY for coral				
reefs, stony corals, hydrocorals, black corals, seafans,	0 for all species			
and live rock is zero, except as may be authorized for	except	Undefined	Undefined	Undefined
scientific and educational purposes. Harvest of	octocorals	Undermed	Undermed	Undermed
allowable octocorals in the EEZ is not to exceed	$(F/F_{MSY} < 1)$			
50,000 colonies per year (Gulf and South Atlantic				
EEZ combined).				

REEF FISH OF THE GULF OF MEXICO

		Red Snapper		
Overfishing defined	F _{MSY}	Overfished defined	B _{MSY}	MSST

Overfishing is occurring when the fishing mortality rate is in excess of MFMT = F_{MSY} .	F26%SPR = 0.18 (Gulfwide)	A stock is overfished when it is below the MSST = $(1-M)*B_{MSY}$ (M = 0.1).	Number of effective spawners at MSY = 14,152,500	Number of effective spawners at MSST = 12,737,250
---	------------------------------	--	---	---

Red Grouper

Overfishing defined	F _{MSY}	Overfished defined	B _{MSY}	MSST
Overfishing is defined as a fishing mortality rate that exceeds MFMT = F_{MSY} .		Overfished is defined as a stock size less than MSST = $(1-c)B_{MSY}$, where c is the lesser of M or 0.5. M = 0.14, MSST = $(1-c) SS_{MSY}$.	591 MT of eggs	508 MT of eggs

Greater Amberjack

Overfishing defined	F _{MSY}	Overfished defined	B _{MSY}	MSST
Overfishing occurs when the fishing mortality rate exceeds that associated with a 30% static SPR.	0.57	Overfished is defined as a stock size less than MSST = $(1-c)B_{MSY}$, where c is the lesser of M or 0.5. M=0.25; the best estimate of MSST = $0.75B_{MSY}$.	8.87 million lbs	6.65 million lbs.

Vermilion Snapper

Overfishing defined	F _{MSY}	Overfished defined	B _{MSY}	MSST
The post SFA definition of overfishing is MFMT = F_{MSY} .	0.81	Overfished is defined as a stock size less than MSST = $(1-M)B_{MSY}$. M=0.25.	69 trillion eggs	51.7 trillion eggs

Nassau Grouper

Overfishing defined	F _{MSY}	Overfished defined	B _{MSY}	MSST
Overfishing occurs when the fishing mortality rates exceeds that associated with a 40% static SPR.	0.18 = M	Undefined	Undefined	Undefined

Gag

Overfishing defined F _{MSY} Overfished defined B _{MSY} MSST

exceeds that associated with a 30% static SPR.	0.201 (Fmax = proxy)	Undefined. The preferred overfished definition in Amendment 30B would define overfished as a stock size less than MSST = (1-c)SSBmax, where c is the lesser of M or 0.5. M = 0.14.	Undefined*	Undefined*
* Based on the overfished definition in Amendment 3	0B and the biom	hass proxy (SSBmax = SSB_{MSY}), SSBmax = 27.3 million pounds and MSS	T = 23.5 million pound	ds.

Gray Triggerfish

Overfishing defined	F _{MSY}	Overfished defined	B _{MSY}	MSST	
Overfishing occurs when the fishing mortality rates exceeds that associated with a 30% static SPR.	$0.27 (F_{30\% SPR} =$	Undefined. The preferred overfished definition in Amendment 30A would define overfished as a stock size less than MSST = $(1-c)BMSY$, where c is the lesser of M or 0.5. M = 0.27.	Undefined**	Undefined**	
** Based on the overfished definition in Amendment 30A and the biomass proxy (Bmsy = B _{30%SPR}), Bmsy = 2.094 trillion eggs and MSST = 1.528 trillion eggs					

Lesser Amberjack, Almaco Jack, Banded Rudderfish, Queen Snapper, Mutton Snapper, Schoolmaster, Blackfin Snapper, Cubera Snapper, Gray (Mangrove) Snapper, Dog Snapper, Mahogany Snapper, Lane Snapper, Silk Snapper, Wenchman, Goldface Tilefish, Blackline Tilefish, Anchor Tilefish, Blueline Tilefish, Tilefish, Rock Hind, Speckled Hind, Yellowedge Grouper, Red Hind, Misty Grouper, Warsaw Grouper, Snowy Grouper, Black Grouper, Yellowmouth Grouper, Scamp, Yellowfin Grouper, Hogfish, Dwarf Sand Perch, Sand Perch

Overfishing defined	F _{MSY}	Overfished defined	B _{MSY}	MSST
Overfishing occurs when the fishing mortality rate exceeds that associated with a 30% static SPR.		Undefined	Undefined	Undefined

GULF OF MEXICO RED DRUM

		Red Drum		
Overfishing defined	F _{MSY}	Overfished defined	B _{MSY}	MSST
Overfishing occurs when the fishing mortality rates exceeds that associated with a 30% static SPR.	F30%SPR = 0.50	Undefined	Undefined	Undefined

SPINY LOBSTER FISHERY OF PUERTO RICO AND THE U.S. VIRGIN ISLANDS

Spiny Lobster

Overfishing defined	F _{MSY}	Overfished defined	B _{MSY}	MSST
Overfishing is defined as a fishing mortality rate that exceeds MFMT = F_{MSY} . When the data needed to determine F_{MSY} are not available, natural mortality (M) is used as a proxy for F_{MSY} .	0.34	Overfished is defined as a stock size less than MSST is set = $B_{MSY}(1-c)$; where c = the natural mortality rate (M) or 0.50, whichever is smaller.	2,217,000 lbs.	1,463,000 lbs.

QUEEN CONCH RESOURCES OF PUERTO RICO AND THE U.S. VIRGIN ISLANDS

Queen Conch

Overfishing defined	F _{MSY}	Overfished defined	B _{MSY}	MSST
Overfishing is defined as a fishing mortality rate that exceeds $MFMT = F_{MSY}$.	0.30	Overfished is defined as a stock size less than MSST is set = $B_{MSY}(1-c)$; where c = the natural mortality rate (M) or 0.50, whichever is smaller.	2,005,000 lbs.	1,404,000 lbs.

Data Collection Purposes only - Atlantic Triton's Trumpet, Cameo Helmet, Green Star Shell, Hawkwing Conch, Milk Conch, Roostertail Conch, West Indian Fighting Conch, and True Tulip.

Overfishing defined	F _{MSY}	Overfished defined	B _{MSY}	MSST
N/A	N/A	N/A	N/A	N/A

CORAL AND REEF ASSOCIATED INVERTEBRATES OF PUERTO RICO AND THE U.S. VIRGIN ISLANDS

Innumerable species for data collection purposes only

Overfishing defined	F _{MSY}	Overfished defined	B _{MSY}	MSST
N/A	N/A	N/A	N/A	N/A

REEF FISH OF PUERTO RICO AND THE U.S. VIRGIN ISLANDS

Snapper Unit 1 (Silk snapper, Blackfin Snapper, Black Snapper, Vermilion Snapper)

Overfishing defined	F _{MSY}	Overfished defined	B _{MSY}	MSST
Overfishing is defined as a fishing mortality rate that exceeds MFMT = F_{MSY} .	0.86	Overfished is defined as a stock size less than MSST is set = $B_{MSY}(1-c)$; where c = the natural mortality rate (M) or 0.50, whichever is smaller.	1,202,000 lbs.	601,000 lbs.

NOTE: A combination of qualitative and quantitative data were used to make the most recent status determination for Snapper Unit 1.

Snapper Unit 2 (Queen Snapper, Wenchman)

Overfishing defined	F _{MSY}	Overfished defined	B _{MSY}	MSST
Overfishing is defined as a fishing mortality rate that exceeds MFMT = F_{MSY} .	0.44	Overfished is defined as a stock size less than MSST is set = $B_{MSY}(1-c)$; where c = the natural mortality rate (M) or 0.50, whichever is smaller.	516,000 lbs.	289,000 lbs.

Snapper Unit 3 (Gray Snapper, Lane Snapper, Mutton Snapper, Dog Snapper, Schoolmaster, Mahogany Snapper)

Overfishing defined	F _{MSY}	Overfished defined	B _{MSY}	MSST
Overfishing is defined as a fishing mortality rate that exceeds MFMT = F_{MSY} .	0.30	Overfished is defined as a stock size less than MSST is set = $B_{MSY}(1-c)$; where c = the natural mortality rate (M) or 0.50, whichever is smaller.	2,403,000 lbs.	1,682,000 lbs.

Snapper Unit 4 (Yellowtail Snapper)

Overfishing defined	F _{MSY}	Overfished defined	B _{MSY}	MSST
Overfishing is defined as a fishing mortality rate that exceeds MFMT = F_{MSY} .		Overfished is defined as a stock size less than MSST is set = $B_{MSY}(1-c)$; where c = the natural mortality rate (M) or 0.50, whichever is smaller.	2,214,000 lbs.	1,771,000 lbs.

Grouper Unit 1 (Nassau Grouper)

Overfishing defined	F _{MSY}	Overfished defined	B _{MSY}	MSST
Overfishing is defined as a fishing mortality rate that exceeds MFMT = F_{MSY} .	0.18	Overfished is defined as a stock size less than MSST is set = $B_{MSY}(1-c)$; where c = the natural mortality rate (M) or 0.50, whichever is smaller.	20,000-190,000 lbs.	18,000-171,000 lbs.

NOTE: A combination of qualitative and quantitative data were used to make the most recent status determination for Grouper Unit 1.

Grouper Unit 2 (Goliath Grouper)

Overfishing defined	F _{MSY}	Overfished defined	B _{MSY}	MSST
Overfishing is defined as a fishing mortality rate that exceeds MFMT = F_{MSY} .	0.13	Overfished is defined as a stock size less than MSST is set = $B_{MSY}(1-c)$; where c = the natural mortality rate (M) or 0.50, whichever is smaller.	40,000-120,000 lbs.	38,000-114,000 lbs.

NOTE: A combination of qualitative and quantitative data were used to make the most recent status determination for Grouper Unit 2.

Grouper Unit 3 (Red Hind, Coney, Rock Hind, Graysby, Creole-fish)

Overfishing defined	F _{MSY}	Overfished defined	B _{MSY}	MSST
Overfishing is defined as a fishing mortality rate that exceeds MFMT = F_{MSY} .		Overfished is defined as a stock size less than MSST is set = $B_{MSY}(1-c)$; where c = the natural mortality rate (M) or 0.50, whichever is smaller.	1,045,000 lbs.	857,000 lbs.

Grouper Unit 4 (Red Grouper, Yellowedge Grouper, Misty Grouper, Tiger Grouper, Yellowfin Grouper)

Overfishing defined	F _{MSY}	Overfished defined	B _{MSY}	MSST
Overfishing is defined as a fishing mortality rate that exceeds MFMT = F_{MSY} .	0.18	Overfished is defined as a stock size less than MSST is set = $B_{MSY}(1-c)$; where c = the natural mortality rate (M) or 0.50, whichever is smaller.	626,000 lbs.	513,000 lbs.

NOTE: A combination of qualitative and quantitative data were used to make the most recent status determinations for Grouper Unit 4.

Grunts (White grunt, Margate, Tomtate, Bluestriped Grunt, French Grunt, Porkfish), Goatfishes (Spotted Goatfish, Yellow Goatfish),

Porgies (Jolthead Porgy, Sea Bream, Sheepshead Porgy, Pluma), Squirrelfishes (Blackbar Soldierfish, Bigeye, Longspine Squirrelfish, Squirrelfish), Tilefishes (Blackline Tilefish, Sand Tilefish), Jacks (Blue Runner, Horse-eye Jack, Black Jack, Almaco Jack, Bar Jack, Greater Amberjack, Yellow Jack), Parrotfishes (Blue Parrotfish, Midnight Parrotfish, Princess Parrotfish, Queen Parrotfish, Rainbow Parrotfish, Redfin Parrotfish, Redtail Parrotfish, Stoplight Parrotfish, Redband Parrotfish, Striped Parrotfish), Surgeonfishes (Blue Tang, Ocean Surgeonfish, Doctorfish), Triggerfishes (Ocean Triggerfish, Queen Triggerfish, Sargassum Triggerfish), Filefishes (Scrawled Filefish, Whitespotted Filefish, Black Durgon), Boxfishes (Honeycomb Cowfish, Scrawled Cowfish, Trunkfish, Spotted Trunkfish, Smooth Trunkfish), Wrasses (Hogfish, Puddingwife, Spanish Hogfish), Angelfishes (Queen Angelfish, Gray Angelfish, French Angelfish)

Overfishing defined	F _{MSY}	Overfished defined	B _{MSY}	MSST	
---------------------	------------------	--------------------	------------------	------	--

Undefined	Undefined	Undefined	Undefined	Undefined
-----------	-----------	-----------	-----------	-----------

COASTAL PELAGIC SPECIES

Overfishing defined	F _{MSY proxy}	Overfished defined	B _{MSY proxy}	Overfished Threshold
Overfishing occurs whenever catch exceeds ABC, which is the annual value of the MSY control rule	0.3	A stock is overfished when the biomass level is low enough to jeopardize the capacity of the stock to produce MSY on a continuing basis	115,000 mt	18,200 mt

Pacific Sardine

Overfishing defined	F _{MSY proxy}	Overfished defined	B _{MSY proxy}	Overfished Threshold
Overfishing occurs whenever catch exceeds ABC, which is the annual value of the MSY control rule	0.05-0.15	A stock is overfished when the biomass level is low enough to jeopardize the capacity of the stock to produce MSY on a continuing basis	1,952,000 mt	50,000 mt

Jack Mackerel

Overfishing defined	F _{MSY proxy}	Overfished defined	B _{MSY proxy}	Overfished Threshold
Overfishing occurs whenever catch exceeds ABC, which, based on the default MSY control rule used for monitored species, is set at 25% of estimated MSY.	0.25	A stock is overfished when the biomass level is low enough to jeopardize the capacity of the stock to produce MSY on a continuing basis	194,000 mt	48,500 mt

Northern Anchovy - Central Subpopulation

Overfishing defined	F _{MSY proxy}	Overfished defined	B _{MSY proxy}	Overfished Threshold
Overfishing occurs whenever catch exceeds ABC, which, based on the default MSY control rule used for monitored species, is set at 25% of estimated MSY.	0.25	A stock is overfished when the biomass level is low enough to jeopardize the capacity of the stock to produce MSY on a continuing basis	733,000 mt	183,250 mt

Market Squid

2007 Status of U.S. Fisheries Report to Congress

Overfishing defined	F _{MSY proxy}	Overfished defined	$\mathbf{B}_{\mathrm{MSYproxy}}$	Overfished Threshold
Overfishing occurs when market squid are harvested at a rate or level that results in egg escapement falling below 30 percent of the potential maximum level.	1.5	A stock is overfished when the ratio of egg escapement compared to the potential maximum level results in a ratio below 30 percent.	not estimated	0.25 -0.60

Northern Anchovy - Northern Subpopulation

Overfishing defined	F _{MSY proxy}	Overfished defined	$\mathbf{B}_{\mathrm{MSYproxy}}$	Overfished Threshold
Overfishing occurs whenever catch exceeds ABC, which, based on the default MSY control rule used for monitored species, is set at 25% of estimated MSY.	0.25	A stock is overfished when the biomass level is low enough to jeopardize the capacity of the stock to produce MSY on a continuing basis	100,000 mt	25,000 mt

WEST COAST HIGHLY MIGRATORY SPECIES

Skipjack Tuna - Eastern Pacific

Overfishing defined	F _{MSY proxy}	Overfished defined	B _{MSY proxy}	Overfished Threshold
Overfishing occurs when F is greater than $F_{MSY} B / c B_{MSY}$ if the stock biomass (B) is less than or equal to c B_{MSY} , or when F is greater than F_{MSY} if the stock biomass (B) is greater than c B_{MSY} , where c is equal to the greater of 1 minus the natural mortality rate (M) and 0.5. (M=1.5)	available	A stock is overfished when stock biomass (B) is less than c B_{MSY} , where c is equal to the greater of 1 minus the natural mortality rate (M) and 0.5. (M=1.5)		not available

Yellowfin Tuna - Eastern Pacific

Overfishing defined	F _{MSY proxy}	Overfished defined	B _{MSY proxy}	Overfished Threshold
---------------------	------------------------	--------------------	------------------------	-------------------------

Overfishing occurs when F is greater than $F_{MSY} B / c$ B_{MSY} if the stock biomass (B) is less than or equal to c B_{MSY} , or when F is greater than F_{MSY} if the stock biomass (B) is greater than c B_{MSY} , where c is equal to the greater of 1 minus the natural mortality rate (M) and 0.5. (M=0.8),	not available	A stock is overfished when stock biomass (B) is less than c B _{MSY} , where c is equal to the greater of 1 minus the natural mortality rate (M) and 0.5. (M=0.8),	420,343 mt	210,172 mt
---	------------------	--	------------	------------

Striped Marlin - Eastern Pacific

Overfishing defined	F _{MSY proxy}	Overfished defined	B _{MSY proxy}	Overfished Threshold
Overfishing occurs when F is greater than $F_{MSY} B / c B_{MSY}$ if the stock biomass (B) is less than or equal to c B_{MSY} , or when F is greater than F_{MSY} if the stock biomass (B) is greater than c B_{MSY} , where c is equal to the greater of 1 minus the natural mortality rate (M) and 0.5.	available	A stock is overfished when stock biomass (B) is less than c B_{MSY} , where c is equal to the greater of 1 minus the natural mortality rate (M) and 0.5.		not available

PELAGIC FISHERIES OF THE WESTERN PACIFIC / WEST COAST HIGHLY MIGRATORY SPECIES

Albacore - North Pacific

Overfishing defined	F _{MSY proxy}	Overfished defined	B _{MSY proxy}	Overfished Threshold
Overfishing occurs when F is greater than $F_{MSY} B / c B_{MSY}$ if the stock biomass (B) is less than or equal to c B_{MSY} , or when F is greater than F_{MSY} if the stock biomass (B) is greater than c B_{MSY} , where c is equal to the greater of 1 minus the natural mortality rate (M) and 0.5.	0.3-0.42	A stock is overfished when stock biomass (B) is less than c B_{MSY} , where c is equal to the greater of 1 minus the natural mortality rate (M) and 0.5.	562 000	393,400- 459,200

Bigeye Tuna - Eastern Pacific

Overfishing defined	F _{MSY proxy}	Overfished defined	B _{MSY proxy}	Overfished Threshold
Overfishing occurs when F is greater than $F_{MSY} B / c B_{MSY}$ if the stock biomass (B) is less than or equal to c B_{MSY} , or when F is greater than F_{MSY} if the stock biomass (B) is greater than c B_{MSY} , where c is equal to the greater of 1 minus the natural mortality rate (M) and 0.5. (M = 0.4)	available	A stock is overfished when stock biomass (B) is less than c B_{MSY} , where c is equal to the greater of 1 minus the natural mortality rate (M) and 0.5. (M = 0.4)		195,792 mt

Bluefin Tuna - Pacific

Overfishing defined	F _{MSY proxy}	Overfished defined	B _{MSY proxy}	Overfished Threshold
Overfishing occurs when F is greater than $F_{MSY} B / c B_{MSY}$ if the stock biomass (B) is less than or equal to c B_{MSY} , or when F is greater than F_{MSY} if the stock biomass (B) is greater than c B_{MSY} , where c is equal to the greater of 1 minus the natural mortality rate (M) and 0.5.	estimated	A stock is overfished when stock biomass (B) is less than c B _{MSY} , where c is equal to the greater of 1 minus the natural mortality rate (M) and 0.5.		not estimated

Common Thresher Shark - North Pacific

Overfishing defined	F _{MSY proxy}	Overfished defined	B _{MSY proxy}	Overfished Threshold
---------------------	------------------------	--------------------	------------------------	-------------------------

Overfishing occurs when F is greater than $F_{MSY} B / c B_{MSY}$ if the stock biomass (B) is less than or equal to c B_{MSY} , or when F is greater than F_{MSY} if the stock biomass (B) is greater than c B_{MSY} , where c is equal to the greater of 1 minus the natural mortality rate (M) and 0.5.	estimated	A stock is overfished when stock biomass (B) is less than c B_{MSY} , where c is equal to the greater of 1 minus the natural mortality rate (M) and 0.5.		not estimated
---	-----------	--	--	---------------

Bigeye Thresher Shark - North Pacific

Overfishing defined	F _{MSY proxy}	Overfished defined	B _{MSY proxy}	Overfished Threshold
Overfishing occurs when F is greater than $F_{MSY} B / c B_{MSY}$ if the stock biomass (B) is less than or equal to c B_{MSY} , or when F is greater than F_{MSY} if the stock biomass (B) is greater than c B_{MSY} , where c is equal to the greater of 1 minus the natural mortality rate (M) and 0.5.	not estimated	A stock is overfished when stock biomass (B) is less than c B _{MSY} , where c is equal to the greater of 1 minus the natural mortality rate (M) and 0.5.		not estimated

Pelagic Thresher Shark - North Pacific

Overfishing defined	F _{MSY proxy}	Overfished defined	B _{MSY proxy}	Overfished Threshold
Overfishing occurs when F is greater than $F_{MSY} B / c B_{MSY}$ if the stock biomass (B) is less than or equal to c B_{MSY} , or when F is greater than F_{MSY} if the stock biomass (B) is greater than c B_{MSY} , where c is equal to the greater of 1 minus the natural mortality rate (M) and 0.5.	estimated	A stock is overfished when stock biomass (B) is less than c B _{MSY} , where c is equal to the greater of 1 minus the natural mortality rate (M) and 0.5.		not estimated

Shortfin Mako Shark - North Pacific

Overfishing defined	F _{MSY proxy}	Overfished defined	B _{MSY proxy}	Overfished Threshold
Overfishing occurs when F is greater than $F_{MSY} B / c B_{MSY}$ if the stock biomass (B) is less than or equal to c B_{MSY} , or when F is greater than F_{MSY} if the stock biomass (B) is greater than c B_{MSY} , where c is equal to the greater of 1 minus the natural mortality rate (M) and 0.5.	not estimated	A stock is overfished when stock biomass (B) is less than c B _{MSY} , where c is equal to the greater of 1 minus the natural mortality rate (M) and 0.5.		not estimated

Stock	Overfishing Definition	2006 ABC (mt) (F _{MSY proxy)}	Overfished Definition	40% SSBO (BMSY Proxy) *2007 unless otherwise noted	25%SSBO (MSST) *2007 unless otherwise noted
Lingcod	Overfishing occurs when the catch exceeds the fishing mortality rate needed to produce the maximum sustainable yield (F_{MSY}) on a continual basis. The default F_{MSY} proxy used for setting acceptable biological catches (ABCs) is $F_{45\%}$ for other groundfish such as sablefish and lingcod.	2716 mt	A stock is overfished if its current biomass is less than 25% of the unfished biomass level or if the current biomass is less than 50% of the biomass that would produce the maximum sustainable yield (MSY).	21140	13213
Pacific Ocean Perch	Overfishing occurs when the catch exceeds the fishing mortality rate needed to produce the maximum sustainable yield (F_{MSY}) on a continual basis. The default F_{MSY} proxy used for setting acceptable biological catches (ABCs) is for $F_{50\%}$ rockfish (including thornyheads).	934 mt	A stock is overfished if its current biomass is less than 25% of the unfished biomass level or if the current biomass is less than 50% of the biomass that would produce the maximum sustainable yield (MSY).	14,793 mt	9,245.75 mt
Bocaccio	Overfishing occurs when the catch exceeds the fishing mortality rate needed to produce the maximum sustainable yield (F_{MSY}) on a continual basis. The default F_{MSY} proxy used for setting acceptable biological catches (ABCs) is for $F_{50\%}$ rockfish (including thornyheads).	549 mt	A stock is overfished if its current biomass is less than 25% of the unfished biomass level or if the current biomass is less than 50% of the biomass that would produce the maximum sustainable yield (MSY).	5428.8 billion eggs	3393 billion eggs

WASHINGTON, OREGON, AND CALIFORNIA GROUNDFISH

Stock	Overfishing Definition	2006 ABC (mt) (F _{MSY proxy)}	Overfished Definition	40% SSBO (BMSY Proxy) *2007 unless otherwise noted	25%SSBO (MSST) *2007 unless otherwise noted
Canary rockfish	Overfishing occurs when the catch exceeds the fishing mortality rate needed to produce the maximum sustainable yield (F_{MSY}) on a continual basis. The default F_{MSY} proxy used for setting acceptable biological catches (ABCs) is for $F_{50\%}$ rockfish (including thornyheads).	270 mt	A stock is overfished if its current biomass is less than 25% of the unfished biomass level or if the current biomass is less than 50% of the biomass that would produce the maximum sustainable yield (MSY).	13,024 mt	8,140 mt
Cowcod	Overfishing occurs when the catch exceeds the fishing mortality rate needed to produce the maximum sustainable yield (FMSY) on a continual basis. The default FMSY proxy used for setting acceptable biological catches (ABCs) is for F50% rockfish (including thornyheads).	24 mt	A stock is overfished if its current biomass is less than 25% of the unfished biomass level or if the current biomass is less than 50% of the biomass that would produce the maximum sustainable yield (MSY).	995 mt	622 mt
Darkblotched rockfish	Overfishing occurs when the catch exceeds the fishing mortality rate needed to produce the maximum sustainable yield (FMSY) on a continual basis. The default FMSY proxy used for setting acceptable biological catches (ABCs) is for F50% rockfish (including thornyheads).	294 mt	A stock is overfished if its current biomass is less than 25% of the unfished biomass level or if the current biomass is less than 50% of the biomass that would produce the maximum sustainable yield (MSY).	12,256 10 ⁸ eggs	7,660 10 ⁸ eggs
Widow rockfish	Overfishing occurs when the catch exceeds the fishing mortality rate needed to produce the maximum sustainable yield (FMSY) on a continual basis. The default FMSY proxy used for setting acceptable biological catches (ABCs) is for F50% rockfish (including thornyheads).	3,059 mt	A stock is overfished if its current biomass is less than 25% of the unfished biomass level or if the current biomass is less than 50% of the biomass that would produce the maximum sustainable yield (MSY).	20,298 million eggs	12,687 million eggs

Stock	Overfishing Definition	2006 ABC (mt) (F _{MSY proxy)}	Overfished Definition	40% SSBO (BMSY Proxy) *2007 unless otherwise noted	25%SSBO (MSST) *2007 unless otherwise noted
Yelloweye rockfish	Overfishing occurs when the catch exceeds the fishing mortality rate needed to produce the maximum sustainable yield (F_{MSY}) on a continual basis. The default F_{MSY} proxy used for setting acceptable biological catches (ABCs) is for $F_{50\%}$ rockfish (including thornyheads).	55 mt	A stock is overfished if its current biomass is less than 25% of the unfished biomass level or if the current biomass is less than 50% of the biomass that would produce the maximum sustainable yield (MSY).	1,225 mt	766 mt
Bank rockfish	Overfishing occurs when the catch exceeds the fishing mortality rate needed to produce the maximum sustainable yield (F_{MSY}) on a continual basis. The default F_{MSY} proxy used for setting acceptable biological catches (ABCs) is for $F_{50\%}$ rockfish (including thornyheads).	350 mt	A stock is overfished if its current biomass is less than 25% of the unfished biomass level or if the current biomass is less than 50% of the biomass that would produce the maximum sustainable yield (MSY).	537,889 - 536,571 eggs	336,181 - 335,357 eggs
Shortspine thornyhead	Overfishing occurs when the catch exceeds the fishing mortality rate needed to produce the maximum sustainable yield (F_{MSY}) on a continual basis. The default F_{MSY} proxy used for setting acceptable biological catches (ABCs) is for $F_{50\%}$ rockfish (including thornyheads).	1,077 mt	A stock is overfished if its current biomass is less than 25% of the unfished biomass level or if the current biomass is less than 50% of the biomass that would produce the maximum sustainable yield (MSY).	52258	32662

Stock	Overfishing Definition	2006 ABC (mt) (F _{MSY proxy)}	Overfished Definition	40% SSBO (BMSY Proxy) *2007 unless otherwise noted	25%SSBO (MSST) *2007 unless otherwise noted
Longspine thornyhead	Overfishing occurs when the catch exceeds the fishing mortality rate needed to produce the maximum sustainable yield (F_{MSY}) on a continual basis. The default F_{MSY} proxy used for setting acceptable biological catches (ABCs) is for $F_{50\%}$ rockfish (including thornyheads).	2,851 mt	A stock is overfished if its current biomass is less than 25% of the unfished biomass level or if the current biomass is less than 50% of the biomass that would produce the maximum sustainable yield (MSY).	42063	26289
Yellowtail rockfish	Overfishing occurs when the catch exceeds the fishing mortality rate needed to produce the maximum sustainable yield (F_{MSY}) on a continual basis. The default F_{MSY} proxy used for setting acceptable biological catches (ABCs) is for $F_{50\%}$ rockfish (including thornyheads).	3,681 mt	A stock is overfished if its current biomass is less than 25% of the unfished biomass level or if the current biomass is less than 50% of the biomass that would produce the maximum sustainable yield (MSY).	12406	7754
Pacific Whiting	Overfishing occurs when the catch exceeds the fishing mortality rate needed to produce the maximum sustainable yield (F_{MSY}) on a continual basis. The default F_{MSY} proxy used for setting acceptable biological catches (ABCs) is $F_{40\%}$ for flatfish and Whiting.	518,294 mt	A stock is overfished if its current biomass is less than 25% of the unfished biomass level or if the current biomass is less than 50% of the biomass that would produce the maximum sustainable yield (MSY).	1.4268- 1.6592 millions mt	0.892-1.037 millions mt
Sablefish	Overfishing occurs when the catch exceeds the fishing mortality rate needed to produce the maximum sustainable yield (F_{MSY}) on a continual basis. The default F_{MSY} proxy used for setting acceptable biological catches (ABCs) is $F_{45\%}$ for other groundfish such as sablefish and lingcod.	8,175 mt	A stock is overfished if its current biomass is less than 25% of the unfished biomass level or if the current biomass is less than 50% of the biomass that would produce the maximum sustainable yield (MSY).	98,086 mt	61,304 mt

Stock	Overfishing Definition	2006 ABC (mt) (F _{MSY proxy)}	Overfished Definition	40% SSBO (BMSY Proxy) *2007 unless otherwise noted	25%SSBO (MSST) *2007 unless otherwise noted
Dover sole	Overfishing occurs when the catch exceeds the fishing mortality rate needed to produce the maximum sustainable yield (F_{MSY}) on a continual basis. The default F_{MSY} proxy used for setting acceptable biological catches (ABCs) is $F_{40\%}$ for flatfish and Whiting.	8,589 mt	A stock is overfished if its current biomass is less than 25% of the unfished biomass level or if the current biomass is less than 50% of the biomass that would produce the maximum sustainable yield (MSY).	119622	74764
English sole	Overfishing occurs when the catch exceeds the fishing mortality rate needed to produce the maximum sustainable yield (F_{MSY}) on a continual basis. The default F_{MSY} proxy used for setting acceptable biological catches (ABCs) is $F_{40\%}$ for flatfish and Whiting.	3,100 mt	A stock is overfished if its current biomass is less than 25% of the unfished biomass level or if the current biomass is less than 50% of the biomass that would produce the maximum sustainable yield (MSY).	14,405 mt	9,003 mt
Petrale sole	Overfishing occurs when the catch exceeds the fishing mortality rate needed to produce the maximum sustainable yield (F_{MSY}) on a continual basis. The default F_{MSY} proxy used for setting acceptable biological catches (ABCs) is $F_{40\%}$ for flatfish and Whiting.	2,762 mt	A stock is overfished if its current biomass is less than 25% of the unfished biomass level or if the current biomass is less than 50% of the biomass that would produce the maximum sustainable yield (MSY).	12147	7592
Chillipepper rockfish	Overfishing occurs when the catch exceeds the fishing mortality rate needed to produce the maximum sustainable yield (F_{MSY}) on a continual basis. The default F_{MSY} proxy used for setting acceptable biological catches (ABCs) is for $F_{50\%}$ rockfish (including thornyheads).	2,700 mt	A stock is overfished if its current biomass is less than 25% of the unfished biomass level or if the current biomass is less than 50% of the biomass that would produce the maximum sustainable yield (MSY).	13,356 mt	8,348 mt

Stock	Overfishing Definition	2006 ABC (mt) (F _{MSY proxy)}	Overfished Definition	40% SSBO (BMSY Proxy) *2007 unless otherwise noted	25%SSBO (MSST) *2007 unless otherwise noted
Shortbelly rockfish	Overfishing occurs when the catch exceeds the fishing mortality rate needed to produce the maximum sustainable yield (F_{MSY}) on a continual basis. The default F_{MSY} proxy used for setting acceptable biological catches (ABCs) is for $F_{50\%}$ rockfish (including thornyheads).	13,900 mt	The overfished determination is presumably based on the 1989 stock assessment where virgin spawning biomass was estimated from an acoustic survey and a potential yield model was used to estimate MSY. Because this assessment was conducted pre-SFA, neither current biomass estimates nor an overfished threshold were identified.	19,800 mt	12,375 mt
Arrowtooth flounder	Overfishing occurs when the catch exceeds the fishing mortality rate needed to produce the maximum sustainable yield (F_{MSY}) on a continual basis. The default F_{MSY} proxy used for setting acceptable biological catches (ABCs) is $F_{40\%}$ for flatfish and Whiting.	5,800 mt	This overfished determination is presumably based on the 1993 assessment which estimated an equilibrium yield per recruit using a dynamic pool model. Because the assessment was conducted pre-SFA, neither the overfished threshold nor current biomass estimate were identified.	32,125 mt	20,078 mt
Black rockfish - North	Overfishing occurs when the catch exceeds the fishing mortality rate needed to produce the maximum sustainable yield (FMSY) on a continual basis. The default FMSY proxy used for setting acceptable biological catches (ABCs) is for F50% rockfish (including thornyheads).	540 mt	A stock is overfished if its current biomass is less than 25% of the unfished biomass level or if the current biomass is less than 50% of the biomass that would produce the maximum sustainable yield (MSY).	928.4 mt	580.25 mt
Black rockfish - South	Overfishing occurs when the catch exceeds the fishing mortality rate needed to produce the maximum sustainable yield (FMSY) on a continual basis. The default FMSY proxy used for setting acceptable biological catches (ABCs) is for F50% rockfish (including thornyheads).	736 mt	A stock is overfished if its current biomass is less than 25% of the unfished biomass level or if the current biomass is less than 50% of the biomass that would produce the maximum sustainable yield (MSY).	1831.4 million larvae	1144 million larvae

Stock	Overfishing Definition	2006 ABC (mt) (F _{MSY proxy)}	Overfished Definition	40% SSBO (BMSY Proxy) *2007 unless otherwise noted	25%SSBO (MSST) *2007 unless otherwise noted
Starry flounder	Overfishing occurs when the catch exceeds the fishing mortality rate needed to produce the maximum sustainable yield (F_{MSY}) on a continual basis. The default F_{MSY} proxy used for setting acceptable biological catches (ABCs) are is F40% for flatfish and whiting.	ΝΑ	A stock is overfished if its current biomass is less than 25% of the unfished biomass level or if the current biomass is less than 50% of the biomass that would produce the maximum sustainable yield (MSY).	2,864	1,790
Cabezon South	Overfishing occurs when the catch exceeds the fishing mortality rate needed to produce the maximum sustainable yield (FMSY) on a continual basis. The default FMSY proxy used for setting acceptable biological catches (ABCs) is F45% for other groundfish such as sablefish and lingcod.	108 mt	A stock is overfished if its current biomass is less than 25% of the unfished biomass level or if the current biomass is less than 50% of the biomass that would produce the maximum sustainable yield (MSY).	544	340
Kelp Greenling Oregon	Overfishing occurs when the catch exceeds the fishing mortality rate needed to produce the maximum sustainable yield (FMSY) on a continual basis. The default FMSY proxy used for setting acceptable biological catches (ABCs) is F45% for other groundfish such as sablefish and lingcod.	NA	A stock is overfished if its current biomass is less than 25% of the unfished biomass level or if the current biomass is less than 50% of the biomass that would produce the maximum sustainable yield (MSY).	128	80
Blackgill Rockfish	Overfishing occurs when the catch exceeds the fishing mortality rate needed to produce the maximum sustainable yield (FMSY) on a continual basis. The default FMSY proxy used for setting acceptable biological catches (ABCs) is for F50% rockfish (including thornyheads).	343 mt	A stock is overfished if its current biomass is less than 25% of the unfished biomass level or if the current biomass is less than 50% of the biomass that would produce the maximum sustainable yield (MSY).	3,799	2,376

Stock	Overfishing Definition	2006 ABC (mt) (F _{MSY proxy)}	Overfished Definition	40% SSBO (BMSY Proxy) *2007 unless otherwise noted	25%SSBO (MSST) *2007 unless otherwise noted
Gopher Rockfish	Overfishing occurs when the catch exceeds the fishing mortality rate needed to produce the maximum sustainable yield (FMSY) on a continual basis. The default FMSY proxy used for setting acceptable biological catches (ABCs) is for F50% rockfish (including thornyheads).	NA	A stock is overfished if its current biomass is less than 25% of the unfished biomass level or if the current biomass is less than 50% of the biomass that would produce the maximum sustainable yield (MSY).	798	499
California Scorpionfish	Overfishing occurs when the catch exceeds the fishing mortality rate needed to produce the maximum sustainable yield (FMSY) on a continual basis. The default FMSY proxy used for setting acceptable biological catches (ABCs) is F45% for other groundfish such as sablefish and lingcod.	NA	A stock is overfished if its current biomass is less than 25% of the unfished biomass level or if the current biomass is less than 50% of the biomass that would produce the maximum sustainable yield (MSY).	409	256
Pacific Cod	Overfishing occurs when the catch exceeds the fishing mortality rate needed to produce the maximum sustainable yield (FMSY) on a continual basis. The default FMSY proxy used for setting acceptable biological catches (ABCs) is F45% for other groundfish.	*See note	A stock is overfished if its current biomass is less than 25% of the unfished biomass level or if the current biomass is less than 50% of the biomass that would produce the maximum sustainable yield (MSY).	Unknown	Unknown
Silvergrey Rockfish	Overfishing occurs when the catch exceeds the fishing mortality rate needed to produce the maximum sustainable yield (FMSY) on a continual basis. The default FMSY proxy used for setting acceptable biological catches (ABCs) is for F50% rockfish (including thornyheads).	38 mt to the Northern	A stock is overfished if its current biomass is less than 25% of the unfished biomass level or if the current biomass is less than 50% of the biomass that would produce the maximum sustainable yield (MSY).	Unknown	Unknown

Stock	Overfishing Definition	2006 ABC (mt) (F _{MSY proxy)}	Overfished Definition	40% SSBO (BMSY Proxy) *2007 unless otherwise noted	25%SSBO (MSST) *2007 unless otherwise noted
Blue Rockfish	Overfishing occurs when the catch exceeds the fishing mortality rate needed to produce the maximum sustainable yield (FMSY) on a continual basis. The default FMSY proxy used for setting acceptable biological catches (ABCs) is for F50% rockfish (including thornyheads).	ΝΛ	A stock is overfished if its current biomass is less than 25% of the unfished biomass level or if the current biomass is less than 50% of the biomass that would produce the maximum sustainable yield (MSY).	830.8 million larvae	519.25 million larave
Longnose Skate	Overfishing occurs when the catch exceeds the fishing mortality rate needed to produce the maximum sustainable yield (FMSY) on a continual basis. The default FMSY proxy used for setting acceptable biological catches (ABCs) is F45% for other groundfish such as sablefish and lingcod.	NA	A stock is overfished if its current biomass is less than 25% of the unfished biomass level or if the current biomass is less than 50% of the biomass that would produce the maximum sustainable yield (MSY).	2,814 mt	1,759 mt
Splitnose rockfish	Overfishing occurs when the catch exceeds the fishing mortality rate needed to produce the maximum sustainable yield (FMSY) on a continual basis. The default FMSY proxy used for setting acceptable biological catches (ABCs) is for F50% rockfish (including thornyheads).	615 mt	A stock is overfished if its current biomass is less than 25% of the unfished biomass level or if the current biomass is less than 50% of the biomass that would produce the maximum sustainable yield (MSY).	Unknown	Unknown

WEST COAST SALMON

With NMFS approval of Amendment 14 to the Pacific Coast Salmon Plan (Salmon FMP) on September 27, 2000, the Pacific Fishery Management Council's (P concern are met if, in three consecutive years, the post-season estimates indicate a natural stock has fallen short of its conservation objective (MSY, maximum s spawner floor as noted for some harvest rate objectives) as listed in Table 3-1 of the Salmon FMP.

California Central Valley Chinook - Sacramento River Fall

Stock	Overfishing Definition	2006 ABC (mt) (F _{MSY proxy)}	Overfished Definition	40% SSBO (BMSY Proxy) *2007 unless otherwise noted25%SSBO 				
Conservation Of	ojective							
122,000 to 180,00	0 adult spawners (hatchery + natural)							
	rnia Coast Chinook all (Klamath and Trinity Rivers)							
Conservation Ob	ojective							
33-34% of the po	tential spawners in each brood year, but not less th	nan 35,000 nati	iral spawners.					
Oregon Coast C Southern Oregon rates)	hinook n (Aggregate of Fall and Spring stocks in all st	reams south o	of Elk River; Rogue River Fall stock is use	d to indicate relative abunda				
Conservation Ob	ojective							
Unspecified portion	on of 150,000 to 200,000 natural spawners (>60 na	atural spawners	/mile of accessible spawning habitat)					
	Oregon Coast Chinook Central and Northern Oregon (Aggregate of Fall and Spring stocks in all streams from the Elk River to just south of the Columbia River)							
Conservation Of	ojective							
Unspecified portion	on of 150,000 to 200,000 natural spawners (>60 na	atural spawners	/mile of accessible spawning habitat)					
Oregon Coastal Natural comprised of Southern, South-Central, North-Central, and Northern Oregon Stocks. (Southern Stock - ESA Threatened 1997)								

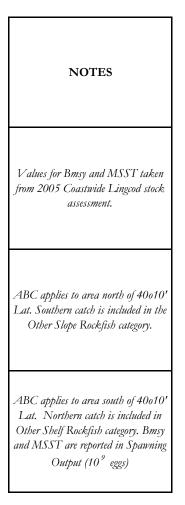
Conservation Objective

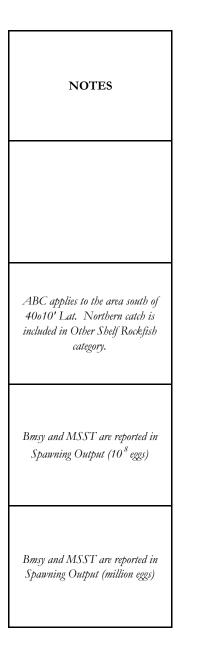
Stock	Overfishing Definition	2006 ABC (mt) (F _{MSY proxy)}	Overfished Definition	40% SSBO (BMSY Proxy) *2007 unless otherwise noted 25%SSBO (MSST) *2007 unless otherwise noted
Total exploitation	rate of no more than 13-35% depending on p	arent escapement and	l survival index	
Washington Coa Grays Harbor	astal Coho			
Conservation Ob	bjective			
>35,400 natural sj	pawners			
Washington Coa Queets	astal Coho			
Conservation Ob	bjective			
>5,800 natural spa	awners			
Washington Coa Hoh	astal Coho			
Conservation Of	bjective			
>2,000 natural spa	awners			
Washington Coa Quillayute Fall	astal Coho			
Conservation Ob	bjective			
>6,300 natural sp:	awners			
Washington Coa Western Strait of	astal Coho f Juan De Fuca (Sekiu, Hoko, Clallam, Pys	ht, East and West, a	and Lyre Rivers and miscellaneous str	eams west of the Elwha River)

Stock	Overfishing Definition	2006 ABC (mt) (F _{MSY proxy)}	Overfished Definition	40% SSBO (BMSY Proxy) *2007 unless otherwise noted	25%SSBO (MSST) *2007 unless otherwise noted
Conservation Ob	ojective				
>11,900 natural sp	pawners				
Puget Sound Co Eastern Strait of	ho Juan De Fuca (streams east of Salt Creek thro	ugh Chimacı	ım Creek)		
Conservation Ob	ojective				
>950 natural spaw	vners				
Puget Sound Co Hood Canal	ho				
Conservation Ob	ojective				
>21,500 natural sp	pawners				
Puget Sound Co Skagit	ho				
Conservation Ob	ojective				
>30,000 natural sp	pawners				
Puget Sound Co Stillaguamish	ho				
Conservation Ob	ojective				
>17,000 natural sp	pawners				

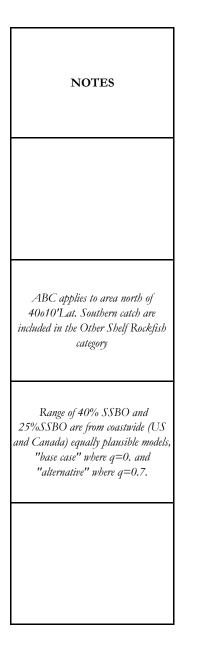
Stock	Overfishing Definition	2006 ABC (mt) (F _{MSY proxy)}	Overfished Definition	(BMSY Proxy) *2007 unless	25%SSBO (MSST) *2007 unless otherwise noted
Puget Sound Coh Snohomish	10				
Conservation Obj	jective				
>70,000 natural sp	awners				
All other salmon s	stocks				
Conservation Obj	jective				
	tocks are exempt from overfishing and overfishe		Imon FMP contains three exceptions to the app		fishing criter


for stocks or stock complexes with conservation objectives in Table 3-1: (1) hatchery stocks, (2) stocks for which PFMC management actions have inconseque under the ESA.





NOTES
40% SSBO and 25%SSBO are taken from coastwide "alternative" base case model where M=0.043
This ABC is based on a 2000 stock assessment for the Monterey and Conception areas. This stock contributes 263 mt towards the minor rockfish OY in the south. Point estimates were not available for 40% and 25% SSBO but the range is included and reported in Spawning Output (eggs). However, the 2000 stock assessment results indicated the stock was between 26-31% of unfished levels.







This assessment is published as a NOAA Technical Memorandum since it was conducted external to the Pacific Fishery Management Council process. It was reviewed by the SSC but not by a STAR panel. Arrowtooth flounder is scheduled to be assessed and reviewed again in 2007. The ABC for the area N of 46016' lat. is 540 mt and S of 46010' is 753 mt. The overfished determination for the northern stock is based on a 2003 assessment. Overfished reference points refer to spawning output in numbers of larvae.	NOTES
assessed and reviewed again in 2007. The ABC for the area N of 46016' lat. is 540 mt and S of 46010' is 753 mt. The overfished determination for the northern stock is based on a 2003 assessment. Overfished reference points refer to spanning output in numbers of	NOAA Technical Memorandum since it was conducted external to the Pacific Fishery Management Council process. It was reviewed by the SSC
lat. is 540 mt and S of 46010' is 753 mt. The overfished determination for the northern stock is based on a 2003 assessment. Overfished reference points refer to spanning output in numbers of	-
	lat. is 540 mt and S of 46010' is 753 mt. The overfished determination for the northern stock is based on a 2003 assessment. Overfished reference points refer to spawning output in numbers of


NOTES
Starry flounder was first assessed in 2005 and was estimated to be above target of 40%SSBO. An individual ABC did not exist for this species in 2005.
ABC applies to south of 420N lat.
Kelp greenling - Oregon stock was first assessed in 2005 and was estimated to be above target of 40%SSB0. An individual ABC did not exist for this stock in 2005.
ABC of 343 mt is the sum of the Conception area ABC of 268 mt based on the stock assessment and the Monterey area ABC of 75 mt. Northern catch is included in the Other Slope Rockfish category.


NOTES
Gopher rockfish was assessed in 2005 and was estimated to be above target of 40%SSB0. An individual ABC did not exist for this species in 2005.
California scorpionfish was first assessed in 2005 and was estimated to be above target of 40%SSBO. An individual ABC did not exist for this species in 2005.
An ABC of 3,200 mt is based on historical landings data and is set at the same level as it was in 2004. An assessment has not been conducted.
Silvergrey is a non-FSSI stock.



'FMC) criteria for an overfishing sustainable production (MSP2), or







NOTES	
ria and subsequent PFMC actions	
ntial impacts, and (3) stocks listed	

PELAGIC FISHERIES OF THE WESTERN PACIFIC REGION

Yellowfin Tuna - Central Western Pacific

Overfishing defined	F _{MSY proxy}	Overfished defined	B _{MSY proxy}	Overfished Threshold
Overfishing occurs when F is greater than $F_{MSY} B / c B_{MSY}$ if the stock biomass (B) is less than or equal to c B_{MSY} , or when F is greater than F_{MSY} if the stock biomass (B) is greater than c B_{MSY} , where c is equal to the greater of 1 minus the natural mortality rate (M) and 0.5. (M = 0.8-1.6)	not	A stock is overfished when stock biomass (B) is less than c B_{MSY} , where c is equal to the greater of 1 minus the natural mortality rate (M) and 0.5. (M = 0.8-1.6)	not available	not available

Skipjack Tuna - Central Western Pacific

Overfishing defined	F _{MSY proxy}	Overfished defined	B _{MSY proxy}	Overfished Threshold
Overfishing occurs when F is greater than $F_{MSY} B / c B_{MSY}$ if the stock biomass (B) is less than or equal to c B_{MSY} , or when F is greater than F_{MSY} if the stock biomass (B) is greater than c B_{MSY} , where c is equal to the greater of 1 minus the natural mortality rate (M) and 0.5. (M > 0.5)	not	A stock is overfished when stock biomass (B) is less than c B_{MSY} , where c is equal to the greater of 1 minus the natural mortality rate (M) and 0.5. (M > 0.5)	not available	not available

Striped Marlin - Central Western Pacific

Overfishing defined	F _{MSY proxy}	Overfished defined	B _{MSY proxy}	Overfished Threshold
Overfishing occurs when F is greater than F_{MSY} B / c B_{MSY} if the stock biomass (B) is less than or equal to c B_{MSY} , or when F is greater than F_{MSY} if the stock biomass (B) is greater than c B_{MSY} , where c is equal to the greater of 1 minus the natural mortality rate (M) and 0.5.	not estimated	A stock is overfished when stock biomass (B) is less than c B_{MSY} , where c is equal to the greater of 1 minus the natural mortality rate (M) and 0.5.	not estimated	not estimated

Albacore - South Pacific					
Overfishing defined	F _{MSY proxy}	Overfished defined	B _{MSY proxy}	Overfished Threshold	
Overfishing occurs when F is greater than $F_{MSY} B / c B_{MSY}$ if the stock biomass (B) is less than or equal to c B_{MSY} , or when F is greater than F_{MSY} if the stock biomass (B) is greater than c B_{MSY} , where c is equal to the greater of 1 minus the natural mortality rate (M) and 0.5. (M = 0.3)	not available	A stock is overfished when stock biomass (B) is less than c B_{MSY} , where c is equal to the greater of 1 minus the natural mortality rate (M) and 0.5. (M = 0.3)	not available	not available	

Indo-Pacific Blue Marlin - Pacific

Overfishing defined	F _{MSY proxy}	Overfished defined	B _{MSY proxy}	Overfished Threshold
Overfishing occurs when F is greater than $F_{MSY} B / c B_{MSY}$ if the stock biomass (B) is less than or equal to c B_{MSY} , or when F is greater than F_{MSY} if the stock biomass (B) is greater than c B_{MSY} , where c is equal to the greater of 1 minus the natural mortality rate (M) and 0.5. (M = 0.2)	available	A stock is overfished when stock biomass (B) is less than c B_{MSY} , where c is equal to the greater of 1 minus the natural mortality rate (M) and 0.5. (M = 0.2)	not available	not available

Shortbill Spearfish - Pacific, Wahoo - Pacific, Kawakawa - Tropical Pacific, Moonfish (Opah) - Pacific, other tuna relatives (Auxis spp., Scomber spp., and Allothunnus spp.) - Tropical Pacific, Scomber spp., Black Marlin - Pacific, Pomfrets - Pacific, Sailfish - Pacific, Oilfish family - Western Pacific, Longfin Mako Shark - North Pacific, Silky Shark - Tropical Pacific, Oceanic Whitetip Shark - Tropical Pacific, Salmon Shark - North Pacific

Overfishing defined	F _{MSY proxy}	Overfished defined	B _{MSY proxy}	Overfished Threshold
Overfishing occurs when F is greater than $F_{MSY} B / c B_{MSY}$ if the stock biomass (B) is less than or equal to $c B_{MSY}$, or when F is greater than F_{MSY} if the stock biomass (B) is greater than c B_{MSY} , where c is equal to the greater of 1 minus the natural mortality rate (M) and 0.5.	not estimated	A stock is overfished when stock biomass (B) is less than c B_{MSY} , where c is equal to the greater of 1 minus the natural mortality rate (M) and 0.5.	not estimated	not estimated

PELAGIC FISHERIES OF THE WESTERN PACIFIC REGION / WEST COAST HIGHLY MIGRATORY SPECIES

Albacore - North Pacific, Dolphinfish (Dorado or Mahimahi) - Pacific, Bluefin Tuna - Pacific, Common Thresher Shark - North Pacific, Bigeye Thresher Shark - North Pacific, Pelagic Thresher Shark - North Pacific, Shortfin Mako Shark - North Pacific

Overfishing defined	F _{MSY proxy}	Overfished defined	B _{MSY proxy}	Overfished Threshold
Overfishing occurs when F is greater than $F_{MSY} B / c B_{MSY}$ if the stock biomass (B) is less than or equal to c B_{MSY} , or when F is greater than F_{MSY} if the stock biomass (B) is greater than c B_{MSY} , where c is equal to the greater of 1 minus the natural mortality rate (M) and 0.5.	estimated	A stock is overfished when stock biomass (B) is less than c B_{MSY} , where c is equal to the greater of 1 minus the natural mortality rate (M) and 0.5.	not estimated	not estimated

Bigeye Tuna - Western Pacific

Overfishing defined	F _{MSY proxy}	Overfished defined	B _{MSY proxy}	Overfished Threshold
Overfishing occurs when F is greater than $F_{MSY} B / c B_{MSY}$ if the stock biomass (B) is less than or equal to c B_{MSY} , or when F is greater than F_{MSY} if the stock biomass (B) is greater than c B_{MSY} , where c is equal to the greater of 1 minus the natural mortality rate (M) and 0.5. (M = 0.4)	not available	A stock is overfished when stock biomass (B) is less than c B_{MSY} , where c is equal to the greater of 1 minus the natural mortality rate (M) and 0.5. (M = 0.4)	not available	not available

Swordfish - North Pacific

Overfishing defined	F _{MSY proxy}	Overfished defined	B _{MSY proxy}	Overfished Threshold
Overfishing occurs when F is greater than $F_{MSY} B / c B_{MSY}$ if the stock biomass (B) is less than or equal to c B_{MSY} , or when F is greater than F_{MSY} if the stock biomass (B) is greater than c B_{MSY} , where c is equal to the greater of 1 minus the natural mortality rate (M) and 0.5. (M = 0.2)	available	A stock is overfished when stock biomass (B) is less than c B_{MSY} , where c is equal to the greater of 1 minus the natural mortality rate (M) and 0.5. (M = 0.2)	not available	not available

Blue Shark - North Pacific						
Overfishing defined	F _{MSY proxy}	Overfished defined	B _{MSY proxy}	Overfished Threshold		
Overfishing occurs when F is greater than $F_{MSY} B / c B_{MSY}$ if the stock biomass (B) is less than or equal to c B_{MSY} , or when F is greater than F_{MSY} if the stock biomass (B) is greater than c B_{MSY} , where c is equal to the greater of 1 minus the natural mortality rate (M) and 0.5.	not available	A stock is overfished when stock biomass (B) is less than c B_{MSY} , where c is equal to the greater of 1 minus the natural mortality rate (M) and 0.5.	not available	not available		

CRUSTACEAN FISHERIES OF THE WESTERN PACIFIC REGION

Lobster complex (Red and Green spiny lobster and Common, Chinese, and Giant slipper lobster) of the Northwestern Hawaiian Islands

Overfishing defined	F _{MSY proxy}	Overfished defined	B _{MSY proxy}	Overfished Threshold
Overfishing occurs when F is greater than $F_{MSY} B / B_{MSY}$ if the stock biomass (B) is less than or equal to B_{MSY} , or when F is greater than F_{MSY} if the stock biomass (B) is greater than B_{MSY}	estimated	A stock is overfished when stock biomass (B) is less than c B_{MSY} , where c is equal to the greater of 1 minus the natural mortality rate (M) and 0.5.	not estimated	not estimated

Lobster complex (Red and Green spiny lobster and Common, Chinese, and Giant slipper lobster) of areas other than the Northwestern Hawaiian

Islands

Overfishing defined	F _{MSY proxy}	Overfished defined	B _{MSY proxy}	Overfished Threshold
Undefined	undefined	Undefined	undefined	undefined

Kona Crab of the Hawaiian Archipelago

Overfishing defined	F _{MSY proxy}	Overfished defined	B _{MSY proxy}	Overfished Threshold
---------------------	------------------------	--------------------	------------------------	-------------------------

Undefined		Undefined	undefined	undefined
-----------	--	-----------	-----------	-----------

PRECIOUS CORAL FISHERIES OF THE WESTERN PACIFIC REGION

Precious Corals Multi-Species Complex - Makapu'u Bed [Pink Corals (Corallium secundum, Corallium regale, Corallium laauense), Gold Corals (Gerardia spp., Callogorgia gilberti, Narella spp., Calyptrophora spp.), Bamboo Corals (Lepidisis olapa, Acanella spp.), Black Corals (Antipathes grandis, Antipathes dichotoma, Antipathes ulex)]

Precious Corals Multi-Species Complex - Conditional Beds [Pink Corals (Corallium secundum, Corallium regale, Corallium laauense), Gold Corals (Gerardia spp., Callogorgia gilberti, Narella spp., Calyptrophora spp.), Bamboo Corals (Lepidisis olapa, Acanella spp.), Black Corals (Antipathes grandis, Antipathes dichotoma, Antipathes ulex)]

Black Coral - Au'Au Bed [Black Corals (Antipathes grandis, Antipathes dichotoma, Antipathes ulex)]

Overfishing defined	F _{MSY proxy}	Overfished defined	B _{MSY proxy}	Overfished Threshold
Overfishing occurs when F is greater than 0.066	0.066	A stock is overfished when the ratio of the total spawning stock biomass for all species combined to the estimated unfished total spawning stock biomass for all species combined (SPR) is less than 0.3, based on cohort analysis of the pink coral, Corallium secundum.	not estimated	not estimated

BOTTOMFISH AND SEAMOUNT GROUNDFISH FISHERIES OF THE WESTERN PACIFIC REGION

Bottomfish Multi-Species Complex - Hawaiian Archipelago [Seabass (hapu upuu), Squirrelfish Snapper (ehu), Red Longtail Snapper (onaga), Silver Jaw Jobfish (lehi), Gray Jobfish (uku), Blueline Snapper (taape), Yellowtail Snapper (yellow tail kalekale), Crimson Jobfish (opakapaka), Yelloweye Snapper (yelloweye opakapaka), Von Siebolds snapper (kalekale), Oblique-banded snapper (gindai), Giant Trevally (white ulua), Black Trevally (black ulua), Thick Lipped Trevally (pig ulua), Amberjack (kahala), Blacktip Grouper, Lunartail Grouper, Ambon Emperor (mafuti), Redgill Emperor (mafuti)]

Bottomfish Multi-Species Complex - American Samoa [Seabass (hapu upuu), Squirrelfish Snapper (ehu), Red Longtail Snapper (onaga), Silver Jaw Jobfish (lehi), Gray Jobfish (uku), Blueline Snapper (taape), Yellowtail Snapper (yellow tail kalekale), Crimson Jobfish (opakapaka), Yelloweye Snapper (yelloweye opakapaka), Von Siebolds snapper (kalekale), Oblique-banded snapper (gindai), Giant Trevally (white ulua), Black Trevally (black ulua), Thick Lipped Trevally (pig ulua), Amberjack (kahala), Blacktip Grouper, Lunartail Grouper, Ambon Emperor (mafuti), Redgill Emperor (mafuti)]

Bottomfish Multi-Species Complex - Northern Mariana Islands [Seabass (hapu upuu), Squirrelfish Snapper (ehu), Red Longtail Snapper (onaga), Silver Jaw Jobfish (lehi), Gray Jobfish (uku), Blueline Snapper (taape), Yellowtail Snapper (yellow tail kalekale), Crimson Jobfish (opakapaka), Yelloweye Snapper (yelloweye opakapaka), Von Siebolds snapper (kalekale), Oblique-banded snapper (gindai), Giant Trevally (white ulua), Black Trevally (black ulua), Thick Lipped Trevally (pig ulua), Amberjack (kahala), Blacktip Grouper, Lunartail Grouper, Ambon Emperor (mafuti), Redgill Emperor (mafuti)] Seamount Groundfish Complex - Hancock Seamount (Pelagic Armorhead, Alfonsin, Raftfish)

Overfishing defined	F _{MSY proxy}	Overfished defined	B _{MSY proxy}	Overfished Threshold
Overfishing occurs when F is greater than $F_{MSY} B / c B_{MSY}$ if the stock biomass (B) is less than or equal to c B_{MSY} , or when F is greater than F_{MSY} if the stock biomass (B) is greater than c B_{MSY} , where c is equal to the greater of 1 minus the natural mortality rate (M) and 0.5. Effort (E) is used as a proxy for F. (M=0.3)	not available	A stock is overfished when stock biomass (B) is less than c B_{MSY} , where c is equal to the greater of 1 minus the natural mortality rate (M) and 0.5. CPUE is used as a proxy for B. (M=0.3)	not available	not available

Bottomfish Multi-Species Complex - Guam [Seabass (hapu upuu), Squirrelfish Snapper (ehu), Red Longtail Snapper (onaga), Silver Jaw Jobfish (lehi), Gray Jobfish (uku), Blueline Snapper (taape), Yellowtail Snapper (yellow tail kalekale), Crimson Jobfish (opakapaka), Yelloweye Snapper (yelloweye opakapaka), Von Siebolds snapper (kalekale), Oblique-banded snapper (gindai), Giant Trevally (white ulua), Black Trevally (black ulua), Thick Lipped Trevally (pig ulua), Amberjack (kahala), Blacktip Grouper, Lunartail Grouper, Ambon Emperor (mafuti), Redgill Emperor (mafuti)]

Overfishing defined	F _{MSY proxy}	Overfished defined	B _{MSY proxy}	Overfished Threshold
Overfishing occurs when F is greater than $F_{MSY} B / c B_{MSY}$ if the stock biomass (B) is less than or equal to c B_{MSY} , or when F is greater than F_{MSY} if the stock biomass (B) is greater than c B_{MSY} , where c is equal to the greater of 1 minus the natural mortality rate (M) and 0.5. Effort (E) is used as a proxy for F. (M=0.3)	not estimated	A stock is overfished when stock biomass (B) is less than c B_{MSY} , where c is equal to the greater of 1 minus the natural mortality rate (M) and 0.5. CPUE is used as a proxy for B. (M=0.3)	not estimated	not estimated

CORAL REEF ECOSYSTEMS OF THE WESTERN PACIFIC REGION

Coral Reef Ecosystem Multi-Species Complex - Hawaiian Archipelago (This complex contains up to 146 "currently harvested coral reef taxa" and innumerable "potentially harvested coral reef taxa."), Bigeye Scad - Hawaiian Archipelago, Mackerel Scad - Hawaiian Archipelago, Coral Reef Ecosystem Multi-Species Complex - American Samoa (This complex contains up to 146 "currently harvested coral reef taxa" and innumerable "potentially harvested coral reef taxa."), Coral Reef Ecosystem Multi-Species Complex - Northern Mariana Islands (This complex contains up to 146 "currently harvested coral reef taxa" and innumerable "potentially harvested coral reef taxa."), Coral Reef Ecosystem Multi-Species Complex - Northern Mariana Islands (This complex contains up to 146 "currently harvested coral reef taxa" and innumerable "potentially harvested coral reef taxa."), Coral Reef Ecosystem Multi-Species Complex - Northern Mariana Islands (This complex - Guam (This complex contains up to 146 "currently and innumerable "potentially harvested coral reef taxa."), Coral Reef Ecosystem Multi-Species Complex - Pacific remote island areas (This complex contains up to 146 "currently harvested coral reef taxa" and innumerable "potentially harvested coral reef taxa")

Overfishing defined	F _{MSY proxy}	Overfished defined	B _{MSY proxy}	Overfished Threshold
---------------------	------------------------	--------------------	------------------------	-------------------------

Overfishing occurs when F is greater than $F_{MSY} B / c B_{MSY}$ if the stock biomass (B) is less than or equal to $c B_{MSY}$, or when F is greater than F_{MSY} if the stock biomass (B) is greater than c B_{MSY} , where c is equal to the greater of 1 minus the natural mortality rate (M) and 0.5. Effort (E) is used as a proxy for F. (M = 0.3)	not estimated	A stock is overfished when stock biomass (B) is less than c B_{MSY} , where c is equal to the greater of 1 minus the natural mortality rate (M) and 0.5. CPUE is used as a proxy for B. (M=0.3)	not estimated	not estimated
---	------------------	---	------------------	---------------

GROUNDFISH OF THE GULF OF ALASKA

Walleye Pollock - Western/Central

Overfishing defined	2007 OFL	Overfished defined	B _{MSY}	¹ / ₂ B _{MSY} *
Overfishing is defined as any rate of fishing in excess of the maximum fishing mortality threshold (MFMT). The catch corresponding to fishing at a rate equal to the MFMT is referred to as the "overfishing level" (OFL).	87 , 220 t	A stock is overfished when it falls below its MSST, defined as whichever of the following is greater: ½ the MSY stock size, or the minimum stock size at which rebuilding to the MSY level would be expected to occur within 10 years if the stock were exploited at the MFMT. *NOTE: ½ BMSY is one of 2 reference points used in defining MSST.	193,375 t	96,688 t

Walleye Pollock - Eastern

Overfishing defined	2007 OFL	Overfished defined	B _{MSY}	¹ ∕₂ B _{MSY}
Overfishing is defined as any rate of fishing in excess of the maximum fishing mortality threshold (MFMT). The catch corresponding to fishing at a rate equal to the MFMT is referred to as the "overfishing level" (OFL).	8,209 t	No B _{MSY} estimate exists. Therefore, no MSST is defined.	undefined	undefined

Pacific Cod

Overfishing defined	2007 OFL	Overfished defined	B _{MSY}	¹ / ₂ B _{MSY} *
Overfishing is defined as any rate of fishing in excess of the maximum fishing mortality threshold (MFMT). The catch corresponding to fishing at a rate equal to the MFMT is referred to as the "overfishing level" (OFL).	97,600 t	A stock is overfished when it falls below its MSST, defined as whichever of the following is greater: ¹ / ₂ the MSY stock size, or the minimum stock size at which rebuilding to the MSY level would be expected to occur within 10 years if the stock were exploited at the MFMT. *NOTE: ¹ / ₂ BMSY is one of 2 reference points used in defining MSST.	90,500 t	45,250 t

Arrowtooth Flounder

Overfishing defined	2007 OFL	Overfished defined	B _{MSY}	¹ / ₂ B _{MSY} *
---------------------	----------	--------------------	------------------	---

Overfishing is defined as any rate of fishing in excess of the maximum fishing mortality threshold (MFMT). The catch corresponding to fishing at a rate equal to the MFMT is referred to as the "overfishing level" (OFL).	214,828 t	A stock is overfished when it falls below its MSST, defined as whichever of the following is greater: ¹ / ₂ the MSY stock size, or the minimum stock size at which rebuilding to the MSY level would be expected to occur within 10 years if the stock were exploited at the MFMT. *NOTE: ¹ / ₂ BMSY is one of 2 reference points used in defining MSST.	428,307 t	214,154 t	
---	-----------	--	-----------	-----------	--

Pacific Ocean Perch (includes Western, Central and Eastern)

Overfishing defined	2007 OFL	Overfished defined	B _{MSY}	¹ / ₂ B _{MSY} *
Overfishing is defined as any rate of fishing in excess of the maximum fishing mortality threshold (MFMT). The catch corresponding to fishing at a rate equal to the MFMT is referred to as the "overfishing level" (OFL).		A stock is overfished when it falls below its MSST, defined as whichever of the following is greater: ¹ / ₂ the MSY stock size, or the minimum stock size at which rebuilding to the MSY level would be expected to occur within 10 years if the stock were exploited at the MFMT. *NOTE: ¹ / ₂ BMSY is one of 2 reference points used in defining MSST.	78,045 t	39,023 t

Northern Rockfish - Western/Central

Overfishing defined	2007 OFL	Overfished defined	B _{MSY}	¹ / ₂ B _{MSY} *
Overfishing is defined as any rate of fishing in excess of the maximum fishing mortality threshold (MFMT). The catch corresponding to fishing at a rate equal to the MFMT is referred to as the "overfishing level" (OFL).	5,890 t	A stock is overfished when it falls below its MSST, defined as whichever of the following is greater: ¹ / ₂ the MSY stock size, or the minimum stock size at which rebuilding to the MSY level would be expected to occur within 10 years if the stock were exploited at the MFMT. *NOTE: ¹ / ₂ BMSY is one of 2 reference points used in defining MSST.	19,513 t	9,756 t

Flathead Sole

	2007 OFL	Overfished defined	B _{MSY}	¹ / ₂ B _{MSY} *
--	----------	--------------------	------------------	---

Overfishing is defined as any rate of fishing in excess of the maximum fishing mortality threshold (MFMT). The catch corresponding to fishing at a rate equal to the MFMT is referred to as the "overfishing level" (OFL).	48,658 t	A stock is overfished when it falls below its MSST, defined as whichever of the following is greater: ¹ / ₂ the MSY stock size, or the minimum stock size at which rebuilding to the MSY level would be expected to occur within 10 years if the stock were exploited at the MFMT. *NOTE: ¹ / ₂ BMSY is one of 2 reference points used in defining MSST.	39,663 t	19,832 t
---	----------	--	----------	----------

Dusky Rockfish (indicator species for Pelagic Shelf Rockfish Complex, which consists of Dark Rockfish, Dusky Rockfish, Widow Rockfish, and Yellowtail Rockfish.)

Overfishing defined	2007 OFL	Overfished defined	B _{MSY}	¹ / ₂ B _{MSY} *
Overfishing is defined as any rate of fishing in excess of the maximum fishing mortality threshold (MFMT). The catch corresponding to fishing at a rate equal to the MFMT is referred to as the "overfishing level" (OFL).	5,723 t	A stock is overfished when it falls below its MSST, defined as whichever of the following is greater: ¹ / ₂ the MSY stock size, or the minimum stock size at which rebuilding to the MSY level would be expected to occur within 10 years if the stock were exploited at the MFMT. *NOTE: ¹ / ₂ BMSY is one of 2 reference points used in defining MSST.	15,511 t	7,756 t

Dover Sole (indicator species for Deepwater Flatfish Complex, which consists of Deepsea Sole, Dover Sole, and Greenland Turbot)

Overfishing defined	2007 OFL	Overfished defined	B _{MSY}	¹ / ₂ B _{MSY} *
Overfishing is defined as any rate of fishing in excess of the maximum fishing mortality threshold (MFMT). The catch corresponding to fishing at a rate equal to the MFMT is referred to as the "overfishing level" (OFL).	10 , 187 t	A stock is overfished when it falls below its MSST, defined as whichever of the following is greater: ¹ / ₂ the MSY stock size, or the minimum stock size at which rebuilding to the MSY level would be expected to occur within 10 years if the stock were exploited at the MFMT. *NOTE: ¹ / ₂ BMSY is one of 2 reference points used in defining MSST.	18,443 t	9,222 t

Rex Sole

Overfishing defined	2007 OFL	Overfished defined	B _{MSY}	¹ / ₂ B _{MSY} *

Atka Mackerel

Overfishing defined	2007 OFL	Overfished defined	B _{MSY}	¹ / ₂ B _{MSY}
Overfishing is defined as any rate of fishing in excess of the maximum fishing mortality threshold (MFMT). The catch corresponding to fishing at a rate equal to the MFMT is referred to as the "overfishing level" (OFL).		No B _{MSY} estimate exists. Therefore, no MSST is defined.	undefined	undefined

Shortspine Thornyhead (indicator species for Thornyhead Rockfish Complex, which consists of Longspine Thornyhead and Shortspine Thornyhead)

Overfishing defined	2007 OFL	Overfished defined	B _{MSY}	$\frac{1}{2}$ B _{MSY}
Overfishing is defined as any rate of fishing in excess of the maximum fishing mortality threshold (MFMT). The catch corresponding to fishing at a rate equal to the MFMT is referred to as the "overfishing level" (OFL).		No B _{MSY} estimate exists. Therefore, no MSST is defined.	undefined	undefined

Yelloweye Rockfish (indicator species for Demersal Shelf Rockfish Complex, which consists of Canary Rockfish, China Rockfish, Copper Rockfish, Quillback Rockfish, Rosethorn Rockfish, Tiger Rockfish, and Yelloweye Rockfish)

Overfishing defined	2007 OFL	Overfished defined	B _{MSY}	¹ / ₂ B _{MSY}
---------------------	----------	--------------------	------------------	--

Overfishing is defined as any rate of fishing in excess of the maximum fishing mortality threshold (MFMT). The catch corresponding to fishing at a rate equal to the MFMT is referred to as the "overfishing level" (OFL).		No B _{MSY} estimate exists. Therefore, no MSST is defined.	undefined	undefined	
---	--	---	-----------	-----------	--

Rougheye Rockfush (indicator species for Rougheye Rockfish Complex, which consists of Rougheye Rockfish and Blackspotted Rockfish)

Overfishing defined	2007 OFL	Overfished defined	B _{MSY}	¹ / ₂ B _{MSY} *
Overfishing is defined as any rate of fishing in excess of the maximum fishing mortality threshold (MFMT). The catch corresponding to fishing at a rate equal to the MFMT is referred to as the "overfishing level" (OFL).	1,148 t	A stock is overfished when it falls below its MSST, defined as whichever of the following is greater: ¹ / ₂ the MSY stock size, or the minimum stock size at which rebuilding to the MSY level would be expected to occur within 10 years if the stock were exploited at the MFMT. *NOTE: ¹ / ₂ BMSY is one of 2 reference points used in defining MSST.	8,693 t	4,347 t

Other Slope Rockfish Complex (consists of Blackgill Rockfish, Bocaccio, Chilipepper, Darkblotched Rockfish, Greenstriped Rockfish, Harlequin Rockfish, Northern Rockfish (Eastern GOA only), Pygmy Rockfish, Redbanded Rockfish, Redstripe Rockfish, Sharpchin Rockfish, Silvergray Rockfish, Splitnose Rockfish, Stripetail Rockfish, Vermilion Rockfish, and Yellowmouth Rockfish)

Overfishing defined	2007 OFL	Overfished defined	B _{MSY}	¹ / ₂ B _{MSY}
Overfishing is defined as any rate of fishing in excess of the maximum fishing mortality threshold (MFMT). The catch corresponding to fishing at a rate equal to the MFMT is referred to as the "overfishing level" (OFL).		No B_{MSY} estimate exists. Therefore, no MSST is defined.	undefined	undefined

Shallow Water Flatfish Complex (consists of Alaska Plaice, Butter Sole, C-O Sole, Curlfin Sole, English Sole, Northern Rock Sole, Pacific Sanddab, Petrale Sole, Sand Sole, Slender Sole, Southern Rock Sole, Speckled Sanddab, Starry Flounder, and Yellowfin Sole)

	Overfishing defined	2007 OFL	Overfished defined	B _{MSY}	¹ / ₂ B _{MSY}
--	---------------------	----------	--------------------	------------------	--

Overfishing is defined as any rate of fishing in excess of the maximum fishing mortality threshold (MFMT). The catch corresponding to fishing at a rate equal to the MFMT is referred to as the "overfishing level" (OFL).		No B _{MSY} estimate exists. Therefore, no MSST is defined.	undefined	undefined
---	--	---	-----------	-----------

Big Skate

Overfishing defined	2007 OFL	Overfished defined	B _{MSY}	¹ / ₂ B _{MSY}
Overfishing is defined as any rate of fishing in excess of the maximum fishing mortality threshold (MFMT). The catch corresponding to fishing at a rate equal to the MFMT is referred to as the "overfishing level" (OFL).		No B _{MSY} estimate exists. Therefore, no MSST is defined.	undefined	undefined

Longnose Skate

Overfishing defined	2007 OFL	Overfished defined	B _{MSY}	¹ / ₂ B _{MSY}
Overfishing is defined as any rate of fishing in excess of the maximum fishing mortality threshold (MFMT). The catch corresponding to fishing at a rate equal to the MFMT is referred to as the "overfishing level" (OFL).	3,860 t	No B_{MSY} estimate exists. Therefore, no MSST is defined.	undefined	undefined

Other Skates Complex (consists of Alaska Skate, Aleutian Skate, Bering Skate, Deepsea Skate, Roughshoulder Skate, Roughshoulder Skate, and White blotched Skate)

Overfishing defined	2007 OFL	Overfished defined	B _{MSY}	¹ / ₂ B _{MSY}
Overfishing is defined as any rate of fishing in excess of the maximum fishing mortality threshold (MFMT). The catch corresponding to fishing at a rate equal to the MFMT is referred to as the "overfishing level" (OFL).		No B_{MSY} estimate exists. Therefore, no MSST is defined.	undefined	undefined

Shortraker Rockfish

Overfishing defined	2007 OFL	Overfished defined	B _{MSY}	¹ / ₂ B _{MSY}
Overfishing is defined as any rate of fishing in excess of the maximum fishing mortality threshold (MFMT). The catch corresponding to fishing at a rate equal to the MFMT is referred to as the "overfishing level" (OFL).		No B_{MSY} estimate exists. Therefore, no MSST is defined.	undefined	undefined

Other Species Complex (consists of Pacific Sleeper Shark, Salmon Shark, Spiny Dogfish, Antlered Sculpin, Armorhead Sculpin, Bigmouth Sculpin, Blackfin Sculpin, Blob Sculpin, Brightbelly Sculpin, Brown Irish Lord, Buffalo Sculpin, Crested Sculpin, Darkfin Sculpin, Dusky Sculpin, Eyeshade Sculpin, Fourhorn Sculpin, Frog Sculpin, Great Sculpin, Great Sculpin, Crested Sculpin, Northern Sculpin, Pacific Staghorn Sculpin, Plain Sculpin, Red Irish Lord, Ribbed Sculpin, Roughspine Sculpin, Roughskin Sculpin, Sailfin Sculpin, Scissortail Sculpin, Silverspotted Sculpin, Slim Sculpin, Smoothcheek Sculpin, Smoothchead Sculpin, Spatulate Sculpin, Spectacled Sculpin, Spinyhead Sculpin, Sponge Sculpin, Spotfin Sculpin, Tadpole Sculpin, Thorny Sculpin, Threaded Sculpin, Warty Sculpin, Yellow Irish Lord, Sculpin Artediellus sp., Sculpin Icelus euryops, Flapjack Devilfish, Giant Pacific Octopus, Pelagic Octopus, Red Octopus, Smoothskin Octopus, Vampire Squid, North Pacific Bigeye Octopus, Squid Berryteuthis anonychus, Squid Gonatus berryi, Squid Gonatus katschaticus, Squid Gonatus madokai, Squid Gonatus onyx, Squid Gonatus pyros, Squid Histioteuthis hoylei, Squid Loligo opalescens, Squid Moroteuthis robusta, Squid Octopoteuthis deletron,

and Squid Onychoteuthis borealijaponicus

Overfishing defined	F _{MSY}	Overfished defined	B _{MSY}	¹ / ₂ B _{MSY}
There is no MFMT defined for this complex.	undefined	No B_{MSY} estimate exists. Therefore, no MSST is defined.	undefined	undefined

GROUNDFISH OF THE BERING SEA AND ALEUTIAN ISLANDS MANAGEMENT AREA

Walleye Pollock - Eastern Bering Sea

Overfishing defined	2007 OFL	Overfished defined	B _{MSY}	¹ / ₂ B _{MSY} *
Overfishing is defined as any rate of fishing in excess of the maximum fishing mortality threshold (MFMT). The catch corresponding to fishing at a rate equal to the MFMT is referred to as the "overfishing level" (OFL).	1,640,000 t	A stock is overfished when it falls below its MSST, defined as whichever of the following is greater: ½ the MSY stock size, or the minimum stock size at which rebuilding to the MSY level would be expected to occur within 10 years if the stock were exploited at the MFMT. *NOTE: ½ BMSY is one of 2 reference points used in defining MSST.	1,880,000 t	940,000 t

Walleye Pollock - Aleutian Islands

Overfishing defined	2007 OFL	Overfished defined	B _{MSY}	¹ / ₂ B _{MSY} *
Overfishing is defined as any rate of fishing in excess of the maximum fishing mortality threshold (MFMT). The catch corresponding to fishing at a rate equal to the MFMT is referred to as the "overfishing level" (OFL).	54,500 t	A stock is overfished when it falls below its MSST, defined as whichever of the following is greater: ¹ / ₂ the MSY stock size, or the minimum stock size at which rebuilding to the MSY level would be expected to occur within 10 years if the stock were exploited at the MFMT. *NOTE: ¹ / ₂ BMSY is one of 2 reference points used in defining MSST.	45,063 t	22,532 t

Pacific Cod

Overfishing defined	2007 OFL	Overfished defined	B _{MSY}	¹ / ₂ B _{MSY} *
Overfishing is defined as any rate of fishing in excess of the maximum fishing mortality threshold (MFMT). The catch corresponding to fishing at a rate equal to the MFMT is referred to as the "overfishing level" (OFL).		A stock is overfished when it falls below its MSST, defined as whichever of the following is greater: ¹ / ₂ the MSY stock size, or the minimum stock size at which rebuilding to the MSY level would be expected to occur within 10 years if the stock were exploited at the MFMT. *NOTE: ¹ / ₂ BMSY is one of 2 reference points used in defining MSST.	280,000 t	140,000 t

Yellowfin Sole

Overfishing defined	2007 OFL	Overfished defined	B _{MSY}	¹ / ₂ B _{MSY} *
Overfishing is defined as any rate of fishing in excess of the maximum fishing mortality threshold (MFMT). The catch corresponding to fishing at a rate equal to the MFMT is referred to as the "overfishing level" (OFL).	240,000 t	A stock is overfished when it falls below its MSST, defined as whichever of the following is greater: ½ the MSY stock size, or the minimum stock size at which rebuilding to the MSY level would be expected to occur within 10 years if the stock were exploited at the MFMT. *NOTE: ½ BMSY is one of 2 reference points used in defining MSST.	303,000 t	151,500 t

Overfishing defined	2007 OFL	Overfished defined	B _{MSY}	¹ / ₂ B _{MSY} *
Overfishing is defined as any rate of fishing in excess of the maximum fishing mortality threshold (MFMT). The catch corresponding to fishing at a rate equal to the MFMT is referred to as the "overfishing level" (OFL).		A stock is overfished when it falls below its MSST, defined as whichever of the following is greater: ¹ / ₂ the MSY stock size, or the minimum stock size at which rebuilding to the MSY level would be expected to occur within 10 years if the stock were exploited at the MFMT. *NOTE: ¹ / ₂ BMSY is one of 2 reference points used in defining MSST.	33,425 t	16,713 t

Arrowtooth Flounder

Overfishing defined	2007 OFL	Overfished defined	B _{MSY}	¹ / ₂ B _{MSY} *
Overfishing is defined as any rate of fishing in excess of the maximum fishing mortality threshold (MFMT). The catch corresponding to fishing at a rate equal to the MFMT is referred to as the "overfishing level" (OFL).	19 3, 000 t	A stock is overfished when it falls below its MSST, defined as whichever of the following is greater: ¹ / ₂ the MSY stock size, or the minimum stock size at which rebuilding to the MSY level would be expected to occur within 10 years if the stock were exploited at the MFMT. *NOTE: ¹ / ₂ BMSY is one of 2 reference points used in defining MSST.	301,875 t	150,938 t

Rock Sole

Overfishing defined	2007 OFL	Overfished defined	B _{MSY}	¹ / ₂ B _{MSY} *
Overfishing is defined as any rate of fishing in excess of the maximum fishing mortality threshold (MFMT). The catch corresponding to fishing at a rate equal to the MFMT is referred to as the "overfishing level" (OFL).		A stock is overfished when it falls below its MSST, defined as whichever of the following is greater: ¹ / ₂ the MSY stock size, or the minimum stock size at which rebuilding to the MSY level would be expected to occur within 10 years if the stock were exploited at the MFMT. *NOTE: ¹ / ₂ BMSY is one of 2 reference points used in defining MSST.	173,320 t	86,660 t

Flathead Sole

Overfishing defined	2007 OFL	Overfished defined	B _{MSY}	¹ / ₂ B _{MSY} *
Overfishing is defined as any rate of fishing in excess of the maximum fishing mortality threshold (MFMT). The catch corresponding to fishing at a rate equal to the MFMT is referred to as the "overfishing level" (OFL).		A stock is overfished when it falls below its MSST, defined as whichever of the following is greater: ¹ / ₂ the MSY stock size, or the minimum stock size at which rebuilding to the MSY level would be expected to occur within 10 years if the stock were exploited at the MFMT. *NOTE: ¹ / ₂ BMSY is one of 2 reference points used in defining MSST.	122,500 t	61,250 t

Pacific Ocean Perch

Overfishing defined	2007 OFL	Overfished defined	B _{MSY}	¹ / ₂ B _{MSY} *
Overfishing is defined as any rate of fishing in excess of the maximum fishing mortality threshold (MFMT). The catch corresponding to fishing at a rate equal to the MFMT is referred to as the "overfishing level" (OFL).		A stock is overfished when it falls below its MSST, defined as whichever of the following is greater: ¹ / ₂ the MSY stock size, or the minimum stock size at which rebuilding to the MSY level would be expected to occur within 10 years if the stock were exploited at the MFMT. *NOTE: ¹ / ₂ BMSY is one of 2 reference points used in defining MSST.	115,905 t	57,952 t

Atka Mackerel

Overfishing defined	2007 OFL	Overfished defined	B _{MSY}	¹ / ₂ B _{MSY} *
Overfishing is defined as any rate of fishing in excess of the maximum fishing mortality threshold (MFMT). The catch corresponding to fishing at a rate equal to the MFMT is referred to as the "overfishing level" (OFL).	86,900 t	A stock is overfished when it falls below its MSST, defined as whichever of the following is greater: ½ the MSY stock size, or the minimum stock size at which rebuilding to the MSY level would be expected to occur within 10 years if the stock were exploited at the MFMT. *NOTE: ½ BMSY is one of 2 reference points used in defining MSST.	82,300 t	41,150 t

Alaska Plaice

Overfishing defined	2007 OFL	Overfished defined	B _{MSY}	¹ / ₂ B _{MSY} *
Overfishing is defined as any rate of fishing in excess of the maximum fishing mortality threshold (MFMT). The catch corresponding to fishing at a rate equal to the MFMT is referred to as the "overfishing level" (OFL).		A stock is overfished when it falls below its MSST, defined as whichever of the following is greater: ¹ / ₂ the MSY stock size, or the minimum stock size at which rebuilding to the MSY level would be expected to occur within 10 years if the stock were exploited at the MFMT. *NOTE: ¹ / ₂ BMSY is one of 2 reference points used in defining MSST.	126,875 t	63,438 t

Northern Rockfish

Overfishing defined	2007 OFL	Overfished defined	B _{MSY}	¹ / ₂ B _{MSY} *
Overfishing is defined as any rate of fishing in excess of the maximum fishing mortality threshold (MFMT). The catch corresponding to fishing at a rate equal to the MFMT is referred to as the "overfishing level" (OFL).	9,750 t	A stock is overfished when it falls below its MSST, defined as whichever of the following is greater: ¹ / ₂ the MSY stock size, or the minimum stock size at which rebuilding to the MSY level would be expected to occur within 10 years if the stock were exploited at the MFMT. *NOTE: ¹ / ₂ BMSY is one of 2 reference points used in defining MSST.	45,458	22,729 t

Rougheye Rockfush (indicator species for Rougheye Rockfish Complex, which consists of Rougheye Rockfish and Blackspotted Rockfish)

Overfishing defined	2007 OFL	Overfished defined	B _{MSY}	¹ / ₂ B _{MSY}
Overfishing is defined as any rate of fishing in excess of the maximum fishing mortality threshold (MFMT). The catch corresponding to fishing at a rate equal to the MFMT is referred to as the "overfishing level" (OFL).	269 t	No B _{MSY} estimate exists. Therefore, no MSST is defined.	undefined	undefined

Walleye Pollock - Bogoslof								
Overfishing defined	2007 OFL	Overfished defined	B _{MSY}	¹ / ₂ B _{MSY}				
Overfishing is defined as any rate of fishing in excess of the maximum fishing mortality threshold (MFMT). The catch corresponding to fishing at a rate equal to the MFMT is referred to as the "overfishing level" (OFL).	48,000 t	No B _{MSY} estimate exists. Therefore, no MSST is defined.	undefined	undefined				

Shortraker Rockfish

Overfishing defined	2007 OFL	Overfished defined	B _{MSY}	¹ / ₂ B _{MSY}
Overfishing is defined as any rate of fishing in excess of the maximum fishing mortality threshold (MFMT). The catch corresponding to fishing at a rate equal to the MFMT is referred to as the "overfishing level" (OFL).	564 t	No B _{MSY} estimate exists. Therefore, no MSST is defined.	undefined	undefined

Other Rockfish Complex

Overfishing defined	2007 OFL	Overfished defined	B _{MSY}	¹ / ₂ B _{MSY}
Overfishing is defined as any rate of fishing in excess of the maximum fishing mortality threshold (MFMT). The catch corresponding to fishing at a rate equal to the MFMT is referred to as the "overfishing level" (OFL).	1,330 t	No B _{MSY} estimate exists. Therefore, no MSST is defined.	undefined	undefined

Other Flatfish Complex

Overfishing defined	2007 OFL	Overfished defined	B _{MSY}	¹ / ₂ B _{MSY}
Overfishing is defined as any rate of fishing in excess of the maximum fishing mortality threshold (MFMT). The catch corresponding to fishing at a rate equal to the MFMT is referred to as the "overfishing level" (OFL).		No B _{MSY} estimate exists. Therefore, no MSST is defined.	undefined	undefined

Squid Complex

Overfishing defined	2007 OFL	Overfished defined	B _{MSY}	¹ / ₂ B _{MSY}
Overfishing is defined as any rate of fishing in excess of the maximum fishing mortality threshold (MFMT). The catch corresponding to fishing at a rate equal to the MFMT is referred to as the "overfishing level" (OFL).		No B_{MSY} estimate exists. Therefore, no MSST is defined.	undefined	undefined

Other Species Complex

Overfishing defined	2007 OFL	Overfished defined	B _{MSY}	¹ / ₂ B _{MSY}
Overfishing is defined as any rate of fishing in excess of the maximum fishing mortality threshold (MFMT). The catch corresponding to fishing at a rate equal to the MFMT is referred to as the "overfishing level" (OFL).		No B_{MSY} estimate exists. Therefore, no MSST is defined.	undefined	undefined

GROUNDFISH OF THE GULF OF ALASKA / GROUNDFISH OF THE BERING SEA AND ALEUTIAN ISLANDS MANAGEMENT AREA

		Sablefish		
Overfishing defined	2007 OFL	Overfished defined	B _{MSY}	¹ / ₂ B _{MSY} *

Overfishing is defined as any rate of fishing in excess of the maximum fishing mortality threshold (MFMT). The catch corresponding to fishing at a rate equal to the MFMT is referred to as the "overfishing level" (OFL).	23,750 t	A stock is overfished when it falls below its MSST, defined as whichever of the following is greater: ¹ / ₂ the MSY stock size, or the minimum stock size at which rebuilding to the MSY level would be expected to occur within 10 years if the stock were exploited at the MFMT. *NOTE: ¹ / ₂ BMSY is one of 2 reference points used in defining MSST.	106,750 t	53,375 t
---	----------	--	-----------	----------

BERING SEA / ALEUTIAN ISLANDS KING AND TANNER CRABS

Blue King Crab - Pribilof Islands

Overfishing defined	SYL	Overfished defined	B _{MSY}	¹ / ₂ B _{MSY}
Overfishing is defined as any rate of fishing mortality in excess of M, where $M = 0.2$ The catch corresponding to fishing at a rate equal to the MFMT is referred to as the "sustainable yield level" (SYL).		A stock is overfished when it falls below MSST, which is equal to ½ the MSY stock size	13.2 million lbs.	6.6 million lbs.

Blue King Crab - Saint Matthews Island

Overfishing defined	SYL	Overfished defined	B _{MSY}	$\frac{1}{2} \mathbf{B}_{MSY}$
Overfishing is defined as any rate of fishing mortality in excess of M, where $M = 0.2$ The catch corresponding to fishing at a rate equal to the MFMT is referred to as the "sustainable yield level" (SYL).		A stock is overfished when it falls below MSST, which is equal to ½ the MSY stock size	22 million lbs.	11 million lbs.

Red King Crab - Bristol Bay

Overfishing defined	SYL	Overfished defined	B _{MSY}	¹ / ₂ B _{MSY}
Overfishing is defined as any rate of fishing mortality in excess of M, where $M = 0.2$ The catch corresponding to fishing at a rate equal to the MFMT is referred to as the "sustainable yield level" (SYL).		A stock is overfished when it falls below MSST, which is equal to ½ the MSY stock size	89.6 million lbs.	44.8 million lbs.

Red King Crab - Pribilof Islands

Overfishing defined	SYL	Overfished defined	B _{MSY}	¹ / ₂ B _{MSY}
Overfishing is defined as any rate of fishing mortality in excess of M, where $M = 0.2$ The catch corresponding to fishing at a rate equal to the MFMT is referred to as the "sustainable yield level" (SYL).		A stock is overfished when it falls below MSST, which is equal to $\frac{1}{2}$ the MSY stock size	6.6 million lbs.	3.3 million lbs.

Snow Crab - Bering Sea

Overfishing defined	SYL	Overfished defined	B _{MSY}	¹ / ₂ B _{MSY}
Overfishing is defined as any rate of fishing mortality in excess of M, where $M = 0.3$. The catch corresponding to fishing at a rate equal to the MFMT is referred to as the "sustainable yield level" (SYL).		A stock is overfished when it falls below MSST, which is equal to $\frac{1}{2}$ the MSY stock size	921.6 million lbs.	460.8 million lbs.

Tanner Crab - Eastern Bering Sea

Overfishing defined	SYL	Overfished defined	B _{MSY}	¹ / ₂ B _{MSY}
Overfishing is defined as any rate of fishing mortality in excess of M, where $M = 0.3$. The catch corresponding to fishing at a rate equal to the MFMT is referred to as the "sustainable yield level" (SYL).		A stock is overfished when it falls below MSST, which is equal to $\frac{1}{2}$ the MSY stock size	189.6 million lbs.	94.8 million lbs.

Blue King Crab - Saint Lawrence Island

Overfishing defined	F _{MSY}	Overfished defined	B _{MSY}	¹ / ₂ B _{MSY}
Overfishing is defined as any rate of fishing mortality in excess of M, where $M = 0.2$	0.2	Overfished is not defined	undefined	undefined

Red King Crab - Aleutian Islands, Dutch Harbor

Overfishing defined	F _{MSY}	Overfished defined	B _{MSY}	¹ ∕₂ B _{MSY}
Overfishing is defined as any rate of fishing mortality in excess of M, where $M = 0.2$	0.2	Overfished is not defined	undefined	undefined

Tanner Crab - Adak (Western Aleutians)

Overfishing defined	F _{MSY}	Overfished defined	B _{MSY}	¹ / ₂ B _{MSY}
Overfishing is defined as any rate of fishing mortality in excess of M, where $M = 0.3$	0.3	Overfished is not defined	undefined	undefined

Tanner Crab - Eastern Aleutian Islands

Overfishing defined	F _{MSY}	Overfished defined	B _{MSY}	¹ ∕₂ B _{MSY}
Overfishing is defined as any rate of fishing mortality in excess of M, where $M = 0.3$	0.3	Overfished is not defined	undefined	undefined

Tanner Crab - Western Aleutian Islands Grooved

Overfishing defined	F _{MSY}	Overfished defined	B _{MSY}	¹ / ₂ B _{MSY}
Overfishing is defined as any rate of fishing mortality in excess of M, where $M = 0.3$	0.3	Overfished is not defined	undefined	undefined

Golden King Crab - Aleutian Islands

P_{MSY} Overfished defined B_{MSY} $\frac{1}{2} B_{MSY}$
--

Overfishing is defined as any rate of fishing mortality in excess of M, where $M = 0.2$	0.2	Overfished is not defined	undefined	undefined
---	-----	---------------------------	-----------	-----------

Red King Crab - Aleutian Islands, Adak

Overfishing defined	F _{MSY}	Overfished defined	B _{MSY}	¹ / ₂ B _{MSY}
Overfishing is defined as any rate of fishing mortality in excess of M, where $M = 0.2$	0.2	Overfished is not defined	undefined	undefined

Red King Crab - Norton Sound

Overfishing defined	F _{MSY}	Overfished defined	B _{MSY}	¹ / ₂ B _{MSY}
Overfishing is defined as any rate of fishing mortality in excess of M, where $M = 0.2$	0.2	Overfished is not defined	undefined	undefined

Golden King Crab - Northern District

Overfishing defined	F _{MSY}	Overfished defined	B _{MSY}	¹ / ₂ B _{MSY}
Overfishing is defined as any rate of fishing mortality in excess of M, where $M = 0.2$	0.2	Overfished is not defined	undefined	undefined

Golden King Crab - Pribilof Islands

Overfishing defined F _{MSY} Overfished defined B _{MSY}	¹ / ₂ B _{MSY}
--	---

Overfishing is defined as any rate of fishing mortality in excess of M, where $M = 0.2$	0.2	Overfished is not defined	undefined	undefined	
---	-----	---------------------------	-----------	-----------	--

Scarlet King Crab - Aleutian Islands

Overfishing defined	F _{MSY}	Overfished defined	B _{MSY}	1/2 B _{MSY}
Overfishing is defined as any rate of fishing mortality in excess of M, where $M = 0.2$	0.2	Overfished is not defined	undefined	undefined

Scarlet King Crab - Eastern Bering Sea

Overfishing defined	F _{MSY}	Overfished defined	B _{MSY}	¹ / ₂ B _{MSY}
Overfishing is defined as any rate of fishing mortality in excess of M, where $M = 0.2$	0.2	Overfished is not defined	undefined	undefined

Tanner Crab - Eastern Aleutian Islands Grooved

Overfishing defined	F _{MSY}	Overfished defined	B _{MSY}	¹ / ₂ B _{MSY}
Overfishing is defined as any rate of fishing mortality in excess of M, where $M = 0.3$	0.3	Overfished is not defined	undefined	undefined

Tanner Crab - Eastern Aleutian Islands Triangle

Overfishing defined	F _{MSY}	Overfished defined	B _{MSY}	¹ / ₂ B _{MSY}
Overfishing is defined as any rate of fishing mortality in excess of M, where $M = 0.3$	0.3	Overfished is not defined	undefined	undefined

Tanner Crab - Eastern Bering Sea Grooved

Overfishing defined	F _{MSY}	Overfished defined	B _{MSY}	¹ / ₂ B _{MSY}
Overfishing is defined as any rate of fishing mortality in excess of M, where $M = 0.3$	0.3	Overfished is not defined	undefined	undefined

Tanner Crab - Eastern Bering Sea Triangle

Overfishing defined	F _{MSY}	Overfished defined	B _{MSY}	¹ / ₂ B _{MSY}
Overfishing is defined as any rate of fishing mortality in excess of M, where $M = 0.3$	0.3	Overfished is not defined	undefined	undefined

SCALLOP FISHERY OFF ALASKA

Alaska Scallops

Overfishing defined	F _{MSY=} Foverfishing	Overfished defined	B _{MSY}	¹ / ₂ B _{MSY}
Overfishing is a level of fishing mortality that jeopardizes the long-term capacity of a stock or stock complex to produce MSY on a continuing basis	0.13	A stock is overfished when it falls below MSST, which is equal to $\frac{1}{2}$ the MSY stock size	9.54 million lbs. of shucked meats	4.77 million lbs. of shucked meats

PACIFIC HALIBUT

Pacific Halibut

Overfishing defined	F _{MSY}	Overfished defined	B _{MSY}	MSBL
Overfishing is defined as a rate of fishing that exceeds the constant exploitation yield	05	A stock is overfished if it falls below the minimum spawning biomass limit equal to 20% of the unfished level.	not available	81,000 t (round weight)

SALMON FISHERIES IN THE EEZ OFF THE COAST OF ALASKA

Salmon Fisheries in the EEZ off the Coast of Alaska - These overfishing definitions separate the salmon stocks caught in the southeast Alaska (SEAK) EEZ into three tiers. Tier 1 stocks are chinook stocks covered by the Pacific Salmon Treaty (PST). The overfishing definition is based on a harvest based on a relationship between a pre-season relative abundance index generated by the Pacific Salmon Commission's Chinook Technical Committee and a harvest control rule specified in the PST. Tier 2 are coho salmon stocks. Tier 3 stocks are coho, pink, chum, and sockeye salmon stocks managed as mixed-species complexes, with coho salmon stocks as indicator stocks.

Chapter 3 of Annex IV of the Pacific Salmon Treaty (PST) as amended June 30, 1999 (also referred to as the US/Canada bilateral agreement for the Southeast Alaska all-gear chinook catch).

Tier 1: Chinook stocks

1) Under the PST, the MSY control rule consists of a segmented linear relationship between catch and relative abundance.

2) The fishing mortality rate for these stocks is expressed as cumulative catch per generation time.

3) The maximum fishing mortality threshold is 1.075 times the fishing mortality rate associated with the MSY control rule.

4) Should the fishing mortality rate exceed the MFMT in any year, it will be determined that the stocks are being subjected to overfishing.

5) The productive capacity of a stock group is measured as the sum of the indicator stocks' escapements from the most recent generation.

6) The minimum stock size threshold for a stock group is equal to one-half the sum of the indicator stocks' MSY escapement goals from the most recent generation,

where each MSY escapement goal is set at the midpoint of the respective escapement goal range established by the Chinook Technical Committee.

7) Should a stock group's productive capacity fall below the MSST in any year, it will be determined that the stock group is overfished.

Tier 2: Coho stocks managed as individual units

1) The MSY control rule is of the "constant escapement" form. Specifically, the catch corresponding to the control rule in any given year is equal to the amount that would result in a post-harvest run size equal to the MSY escapement goal, unless the pre-harvest run size fails to exceed the MSY escapement goal, in which case the catch corresponding to the control rule is zero.

2) The fishing mortality rate for these stocks is expressed as an exploitation rate, and is computed as a weighted average of run-specific exploitation rates observed in the stock from the most recent generation.

3) The maximum fishing mortality threshold for these stocks is computed as a weighted average of run-specific exploitation rates corresponding to the MSY control rule from the most recent generation.

4) Should the fishing mortality rate exceed the MFMT in any year, it will be determined that the stock is being subjected to overfishing.

5) The productive capacity of a stock is measured as the sum of the stock's escapements from the most recent generation.

6) The minimum stock size threshold for a stock is equal to one-half the sum of the stock's MSY escapement goals from the most recent generation.

7) Should a stock's productive capacity fall below the MSST in any year, it will be determined that the stock is overfished.

Tier 3: Coho, sockeye, pink, and chum salmon stocks managed as complexes

The MSY control rule is of the "constant escapement" form. The difference with respect to Tier 2 is not the form of the control rule, but rather the level of aggregation at which it is applied. Using the same definitions and criteria described under Tier 2, a determination that one or more indicator coho stocks is being subjected to overfishing or is overfished will constitute a determination that the respective stock complex is being subjected to overfishing or is overfished, except that overfishing of one or more stocks in a stock complex may be permitted, and will not result in a determination that the entire stock complex is being subjected to overfishing, under the conditions set forth in 50 CFR (600.310(d)(6).

Pink Salmon, Sockeye Salmon, Chum Salmon, Coho Salmon - A stock is overfished if it falls below MSST in any year, which is equal to one-half the sum of the indicator coho stocks' MSY escapement goals from the most recent T coho years.

Chinook Salmon - A stock is overfished if it falls below MSST in any year, which is equal to one-half the sum of the indicator stocks' MSY escapement goals from the 1

CONSOLIDATED ATLANTIC HIGHLY MIGRATORY SPECIES

Blue Marlin - Atlantic

Overfishing defined	F _{MSY}	Overfished defined	B _{MSY}	MSST
Overfishing occurs when the MFMT is exceeded, which is set at $F_{limit} = F_{MSY}$.	not	A stock is overfished when the stock level biomass falls below MSST, which is set at MSST = B_{LIMIT} = (1-M) B_{MSY} when M < 0.5; MSST = B_{LIMIT} = 0.5 B_{MSY} when M > 0.5.		not available

White Marlin - Atlantic

Overfishing defined	F _{MSY}	Overfished defined	B _{MSY}	MSST
Overfishing occurs when the MFMT is exceeded, which is set at $F_{limit} = F_{MSY}$.	not	A stock is overfished when the stock level biomass falls below MSST, which is set at MSST = B_{LIMIT} = (1-M) B_{MSY} when M < 0.5; MSST = B_{LIMIT} = 0.5 B_{MSY} when M > 0.5.		not available

Sailfish - West Atlantic

Overfishing defined	F _{MSY}	Overfished defined	B _{MSY}	MSST
Overfishing occurs when the MFMT is exceeded, which is set at $F_{limit} = F_{MSY}$.	not	A stock is overfished when the stock level biomass falls below MSST, which is set at MSST = $B_{LIMIT} = (1-M)B_{MSY}$ when M < 0.5; MSST = $B_{LIMIT} = 0.5B_{MSY}$ when M > 0.5.	not available	not available

Bigeye Tuna - Atlantic

Overfishing defined	F _{MSY}	Overfished defined	B _{MSY}	MSST
---------------------	------------------	--------------------	------------------	------

Overfishing occurs when the MFMT is exceeded, which is set at $F_{limit} = F_{MSY}$.	not	A stock is overfished when the stock level biomass falls below MSST, which is set at MSST = $B_{LIMIT} = (1-M)B_{MSY}$ when M < 0.5; MSST = $B_{LIMIT} = 0.5B_{MSY}$ when M > 0.5.		not available
---	-----	--	--	---------------

Albacore - North Atlantic

Overfishing defined	F _{MSY}	Overfished defined	B _{MSY}	MSST
Overfishing occurs when the MFMT is exceeded, which is set at $F_{limit} = F_{MSY}$.	not	A stock is overfished when the stock level biomass falls below MSST, which is set at MSST = B_{LIMIT} = (1-M) B_{MSY} when M < 0.5; MSST = B_{LIMIT} = 0.5 B_{MSY} when M > 0.5.		not available

Bluefin Tuna - West Atlantic

Overfishing defined	F _{MSY}	Overfished defined	B _{MSY}	MSST
Overfishing occurs when the MFMT is exceeded, which is set at $F_{limit} = F_{MSY}$.	not	A stock is overfished when the stock level biomass falls below MSST, which is set at MSST = B_{LIMIT} = (1-M) B_{MSY} when M < 0.5; MSST = B_{LIMIT} = 0.5 B_{MSY} when M > 0.5.	not available	not available

Yellowfin Tuna - Atlantic

Overfishing defined	F _{MSY}	Overfished defined	B _{MSY}	MSST
Overfishing occurs when the MFMT is exceeded, which is set at $F_{\text{limit}} = F_{\text{MSY}}$.	not available	A stock is overfished when the stock level biomass falls below MSST, which is set at MSST = $B_{LIMIT} = (1-M)B_{MSY}$ when M < 0.5; MSST = $B_{LIMIT} = 0.5B_{MSY}$ when M > 0.5. For Yellowfin Tuna, MSST = $0.5B_{MSY}$.	not available	not available

Swordfish - North Atlantic

Overfishing defined	overfished defined	B _{MSY} MSST
---------------------	--------------------	-----------------------

Overfishing occurs when the MFMT is exceeded, which is set at $F_{limit} = F_{MSY}$.	not	A stock is overfished when the stock level biomass falls below MSST, which is set at MSST = B_{LIMIT} = (1-M) B_{MSY} when M < 0.5; MSST = B_{LIMIT} = 0.5 B_{MSY} when M > 0.5.		not available	
---	-----	--	--	---------------	--

Sandbar Shark

Overfishing defined	F _{MSY}	Overfished defined	SSF _{MSY}	MSST
Overfishing occurs when the MFMT is exceeded, which is set at $F_{limit} = F_{MSY}$.	0.15	A stock is overfished when the stock level biomass falls below MSST, which is set at MSST = $B_{LIMIT} = (1-M)B_{MSY}$ when M < 0.5; MSST = $B_{LIMIT} = 0.5B_{MSY}$ when M > 0.5. In 2006 stock assessment M ranged from 0.1 to 0.2 depending on age.	5.94 e+5	4.75-5.35e+5

Blacktip Shark - Gulf of Mexico

Overfishing defined	F _{MSY}	Overfished defined	SSF _{MSY}	MSST
Overfishing occurs when the MFMT is exceeded, which is set at $F_{limit} = F_{MSY}$.	0.2	A stock is overfished when the stock level biomass falls below MSST, which is set at MSST = B_{LIMIT} = (1-M) B_{MSY} when M < 0.5; MSST = B_{LIMIT} = 0.5 B_{MSY} when M > 0.5. In 2006 stock assessment M ranged across ages; stock assessment unable to determine which model to use so range across all of them.		0.99-1.07 e+7

Blacktip Shark - Atlantic

Overfishing defined	F _{MSY}	Overfished defined	B _{MSY}	MSST
Overfishing occurs when the MFMT is exceeded, which is set at $F_{limit} = F_{MSY}$.	not estimated	A stock is overfished when the stock level biomass falls below MSST, which is set at MSST = $B_{LIMIT} = (1-M)B_{MSY}$ when M < 0.5; MSST = $B_{LIMIT} = 0.5B_{MSY}$ when M > 0.5. From 2006 stock assessment.		not estimated

Large Coastal Shark Complex (In addition to Sandbar Shark, Gulf of Mexico Blacktip Shark, and Atlantic Blacktip Shark, the Large Coastal Shark Complex also consists of additional stocks including Spinner Shark, Silky Shark, Bull Shark, Tiger Shark, Lemon Shark, Nurse Shark, Scalloped Hammerhead Shark, Great Hammerhead Shark, and Smooth Hammerhead Shark. In addition, several LCS species cannot be retained in commercial or recreational fisheries, including Dusky Shark, Bignose Shark, Galapagos Shark, Night Shark, Caribbean Reef Shark, Narrowtooth Shark, Sand Tiger Shark, Bigeye Sand Tiger Shark, Whale Shark, Basking Shark, White Shark)

Overfishing defined	F _{MSY}	Overfished defined	B _{MSY}	MSST
Overfishing occurs when the MFMT is exceeded, which is set at $F_{\text{limit}} = F_{\text{MSY}}$.	estimated	A stock is overfished when the stock level biomass falls below MSST, which is set at MSST = BLIMIT = $(1-M)BMSY$ when M < 0.5; MSST = BLIMIT = 0.5BMSY when M > 0.5. From 2006 stock assessment.	not estimated	not estimated

Finetooth Shark

Overfishing defined	F _{MSY}	Overfished defined	B _{MSY}	MSST
Overfishing occurs when the MFMT is exceeded, which is set at $F_{limit} = F_{MSY}$.		A stock is overfished when the stock level biomass falls below MSST, which is set at MSST = B_{LIMIT} = (1-M) B_{MSY} when M < 0.5; MSST = B_{LIMIT} = 0.5 B_{MSY} when M > 0.5. From 2002 stock assessment and 2003 Amendment 1.		0.4-1.4

Atlantic Sharpnose Shark

Overfishing defined	F _{MSY}	Overfished defined	B _{MSY}	MSST
Overfishing occurs when the MFMT is exceeded, which is set at $F_{limit} = F_{MSY}$.	0.04-0.42	A stock is overfished when the stock level biomass falls below MSST, which is set at MSST = $B_{LIMIT} = (1-M)B_{MSY}$ when M < 0.5; MSST = $B_{LIMIT} = 0.5B_{MSY}$ when M > 0.5. From 2002 stock assessment and 2003 Amendment 1.	23-43.3	11.5-33.4

Blacknose Shark

Overfishing defined F _{MSY}	Overfished defined	B _{MSY}	MSST
--------------------------------------	--------------------	------------------	------

Overfishing occurs when the MFMT is exceeded, which is set at $F_{limit} = F_{MSY}$.	0.03-0.32	A stock is overfished when the stock level biomass falls below MSST, which is set at MSST = $B_{LIMIT} = (1-M)B_{MSY}$ when M < 0.5; MSST = $B_{LIMIT} = 0.5B_{MSY}$ when M > 0.5. From 2002 stock assessment and 2003 Amendment 1.		1.6-4.5	
---	-----------	--	--	---------	--

Bonnethead Shark

Overfishing defined	F _{MSY}	Overfished defined	B _{MSY}	MSST
Overfishing occurs when the MFMT is exceeded, which is set at $F_{limit} = F_{MSY}$.	0.05-0.53	A stock is overfished when the stock level biomass falls below MSST, which is set at MSST = $B_{LIMIT} = (1-M)B_{MSY}$ when M < 0.5; MSST = $B_{LIMIT} = 0.5B_{MSY}$ when M > 0.5. From 2002 stock assessment and 2003 Amendment 1.		2.3-7.3

Small Coastal Shark Complex (In addition to Finetooth Shark, Atlantic Sharpnose Shark, Blacknose Shark, and Bonnethead Shark, the Small Coastal Shark Complex also consists of: Atlantic Angel Shark, Caribbean Sharpnose Shark, and Smalltail Shark)

Overfishing defined	F _{MSY}	Overfished defined	B _{MSY}	MSST
Overfishing occurs when the MFMT is exceeded, which is set at $F_{limit} = F_{MSY}$.	0.04-0.28	A stock is overfished when the stock level biomass falls below MSST, which is set at MSST = $B_{LIMIT} = (1-M)B_{MSY}$ when M < 0.5; MSST = $B_{LIMIT} = 0.5B_{MSY}$ when M > 0.5. From 2002 stock assessment and 2003 Amendment 1.		16.2-50.2

Shortfin Mako Shark

Overfishing defined	F _{MSY}	Overfished defined	B _{MSY}	MSST
Overfishing occurs when the MFMT is exceeded, which is set at $F_{limit} = F_{MSY}$.	not estimated	A stock is overfished when the stock level biomass falls below MSST, which is set at MSST = $B_{LIMIT} = (1-M)B_{MSY}$ when M < 0.5; MSST = $B_{LIMIT} = 0.5B_{MSY}$ when M > 0.5. From ICCAT stock assessment.		not estimated

Porbeagle Shark

Overfishing defined	F _{MSY}	Overfished defined	SSN _{MSY}	MSST
---------------------	------------------	--------------------	--------------------	------

Overfishing occurs when the MFMT is exceeded, which is set at $F_{\text{limit}} = F_{\text{MSY}}$.	0.033 - 0.065	A stock is overfished when the stock level biomass falls below MSST, which is set at MSST = B_{LIMIT} = (1-M) B_{MSY} when M < 0.5; MSST = B_{LIMIT} = 0.5 B_{MSY} when M > 0.5. From 2005 Canadian stock assessment; Assessment provides only Z, not M.	29382 - 40676	not available	
---	------------------	---	---------------	---------------	--

Blue Shark

Overfishing defined	F _{MSY}	Overfished defined	B _{MSY}	MSST
Overfishing occurs when the MFMT is exceeded, which is set at $F_{\text{limit}} = F_{\text{MSY}}$.	not estimated	A stock is overfished when the stock level biomass falls below MSST, which is set at MSST = $B_{LIMIT} = (1-M)B_{MSY}$ when M < 0.5; MSST = $B_{LIMIT} = 0.5B_{MSY}$ when M > 0.5. From ICCAT stock assessment.		not estimated

Dusky Shark

Overfishing defined	F _{MSY}	Overfished defined	B _{MSY}	MSST
Overfishing occurs when the MFMT is exceeded, which is set at $F_{limit} = F_{MSY}$.	0.0115	A stock is overfished when the stock level biomass falls below MSST, which is set at MSST = B_{LIMIT} = (1-M) B_{MSY} when M < 0.5; MSST = B_{LIMIT} = 0.5 B_{MSY} when M > 0.5. From 2006 Dusky Shark stock assessment; tables do not include M; used state space age structured model.	4409144	not available

Longbill Spearfish - West Atlantic

Overfishing defined	F _{MSY}	Overfished defined	B _{MSY}	MSST
Overfishing occurs when the MFMT is exceeded, which is set at $F_{limit} = F_{MSY}$.	not	A stock is overfished when the stock level biomass falls below MSST, which is set at MSST = B_{LIMIT} = (1-M) B_{MSY} when M < 0.5; MSST = B_{LIMIT} = 0.5 B_{MSY} when M > 0.5.		not estimated

Skipjack Tuna - West Atlantic

Overfishing defined	F _{MSY}	Overfished defined	B _{MSY}	MSST
Overfishing occurs when the MFMT is exceeded, which is set at $F_{limit} = F_{MSY}$.	not	A stock is overfished when the stock level biomass falls below MSST, which is set at MSST = $B_{LIMIT} = (1-M)B_{MSY}$ when M < 0.5; MSST = $B_{LIMIT} = 0.5B_{MSY}$ when M > 0.5.		not estimated

Pelagic Shark Complex (In addition to Shortfin Mako Shark, Blue Shark, and Porbeagle Shark, the Pelagic Shark Complex also consists of: Oceanic Whitetip Shark and Thresher Shark. This complex also consists of stocks that cannot be retained in recreational or commercial fisheries, which include: Bigeye Thresher Shark, Bigeye Sixgill Shark, Longfin Mako Shark, Sevengill Shark, and Sixgill Shark)

Overfishing defined	F _{MSY}	Overfished defined	B _{MSY}	MSST
Overfishing occurs when the MFMT is exceeded, which is set at $F_{limit} = F_{MSY}$.	not	A stock is overfished when the stock level biomass falls below MSST, which is set at MSST = B_{LIMIT} = (1-M) B_{MSY} when M < 0.5; MSST = B_{LIMIT} = 0.5 B_{MSY} when M > 0.5.		not estimated