


Department of the Treasury Internal Revenue Service

www.irs.gov

Note. This booklet does not contain any tax forms.

# **1999**1040

**Including Instructions for Schedules A, B,** C, D, E, F, J, and SE



Tax Return Page ReferenceQuestions about what to put on a line? Help is on the page number in the circle.

<b>1040</b>		rtment of the Treasury—Internal Revenue Service 1999 (99) IRS Use Only—Do no	t write or	staple in this space	
(18)		le year Jan. 1–Dec. 31, 1999, or other tax year beginning ,1999, ending	i write or	OMB No. 1545-00	74
Label	-	Ir first name and initial Last name	Your s	ocial security number	-
(See L					18)
instructions A on page 18.) E		joint return, spouse's first name and initial OR REFERENCE ONIV_DO NOT FILE	Spous	e's social security num	
Use the IRS				: : \	<u>18</u>
label. н Otherwise, E	Hor	ne address (number and street). If you have a P.O. box, see page 18. Apt. no.	_	IMPORTANT!	
please print R	City	, town or post office, state, and ZIP code. If you have a foreign address, see page 18.		'ou <b>must</b> enter our SSN(s) above.	
or type.	0.1		Yes	No Note. Checking	
Presidential		NDo you want \$3 to go to this fund?		"Yes" will not	or
(See page 18.)		Do you want \$3 to go to this fund?		change your tax of reduce your refur	
	1	Single			
Filing Status	2	Married filing joint return (even if only one had income)			
Ţ	3	Married filing separate return. Enter spouse's social security no. above and full name here.	•		
Check only (18	) 4	Head of household (with qualifying person). (See page 18.) If the qualifying person is	a child	but not your depende	ent,
one box.		enter this child's name here. ►			
	5	Qualifying widow(er) with dependent child (year spouse died > 19 ). (See p	<u> </u>	8.)	
Exemptions (18	6a	Yourself. If your parent (or someone else) can claim you as a dependent on his or her return, do not check box 6a	r tax	No. of boxes checked on	
Evenibrions(18	у <u>~</u>	return, <b>do not</b> check box 6a	· ì	6a and 6b	
	c	Dependents: (2) Dependent's (3) Dependent's (4) of f qual	ifying	No. of your children on 6c	
	Ũ	(1) First name Last name Last name relationship to child for child		who:	
			<u>gc 17)</u>	<ul> <li>lived with you</li> <li>did not live with</li> </ul>	
If more than six			(19)	you due to divorce	2
dependents, see page 19.	-(19)*		-0	or separation (see page 19)	ッ
ooo pago 171				Dependents on 6c	
				not entered above	
				Add numbers entered on	
	d	Total number of exemptions claimed	· ·	lines above ►	
Income 50	7	Wages, salaries, tips, etc. Attach Form(s) W-2	7	(20)	
	8a	Taxable interest. Attach Schedule B if required	8a	(20)	
Attach	b	Tax-exempt interest. DO NOT include on line 8a	9	(20)	
Copy B of your Forms W-2 and	9	Ordinary dividends. Attach Schedule B if required	10	(21)	
W-2G here.	10	Taxable refunds, credits, or offsets of state and local income taxes (see page 21) .	11	(21)	
Also attach Form(s) 1099-R	11 12	Alimony received	12	(21)	
if tax was	13	Capital gain or (loss). Attach Schedule D if required. If not required, check here	13	(22)	
withheld. (20)	14	Other gains or (losses). Attach Form 4797	14	(22)	
If you did not		Total IRA distributions 15a 22 b Taxable amount (see page 22)	15b	(22)	
get a W-2,	16a	Total pensions and annuities 16a (22) b Taxable amount (see page 22)	16b	(22)	
see page 20.	17	Rental real estate, royalties, partnerships, S corporations, trusts, etc. Attach Schedule E	17		
Enclose, but do	18	Farm income or (loss). Attach Schedule F	18		
not staple, any payment. Also,	19	Unemployment compensation	19	(24)	
please use 🕥	20a	Social security benefits 20a b Taxable amount (see page 24)	20b	(24)	
Form 1040-V.(49)	21 22	Other income. List type and amount (see page 24)	21 22		
			22		
Adjusted	23 24	IRA deduction (see page 26)       23       20         Student loan interest deduction (see page 26)       24       24			
Gross	24 25	Medical savings account deduction. Attach Form 8853.			
Income	26	Moving expenses. Attach Form 3903			
	27	One-half of self-employment tax. Attach Schedule SE . 27 (28)			
	28	Self-employed health insurance deduction (see page 28) 28 (28)			
	29	Keogh and self-employed SEP and SIMPLE plans			
	30	Penalty on early withdrawal of savings			
	31a	Alimony paid b Recipient's SSN ► 31a (29)		(29)	
	32	Add lines 23 through 31a	32		
	33	Subtract line 32 from line 22. This is your adjusted gross income	33	<b>29)</b> Form <b>1040</b> (19	2002
FOI DISCIOSURE, Pr	ivacy	Act, and Paperwork Reduction Act Notice, see page 54. Cat. No. 11320B		rorm <b>1040</b> (19	177)

For Disclosure, Privacy Act, and Paperwork Reduction Act Notice, see page 54.

Tax Return Page ReferenceQuestions about what to put on a line? Help is on the page number in the circle.

Form 1040 (1999)	)	(29)		Page <b>2</b>
- ·	34	Amount from line 33 (adjusted gress income)	34	
Tax and	35a			
Credits	000	Add the number of boxes checked above and enter the total here		
	b	If you are married filing separately and your spouse itemizes deductions or	5	
Standard	1	you were a dual-status alien, see page 30 and check here . (A-1) ▶ 35b	7	
Deduction	36	Enter your itemized deductions from Schedule A, line 28, OR standard deduction		
for Most People	[	shown on the left. <b>But</b> see page 30 to find your standard deduction if you checked any box on line 35a or 35b <b>or</b> if someone can claim you as a dependent	36	(30)
Single:	37	Subtract line 36 from line 34.	37	
\$4,300	38	If line 34 is \$94,975 or less, multiply \$2,750 by the total number of exemptions claimed on		
Head of	30	line 6d. If line 34 is over \$94,975, see the worksheet on page 31 for the amount to enter.	38	(31)
household: \$6,350	39	<b>Taxable income.</b> Subtract line 38 from line 37. If line 38 is more than line 37, enter -0-	39	(31)
Married filing	40	Tax (see page 31). Check if any tax is from a $\Box$ Form(s) 8814 b $\Box$ Form 4972 .	40	(31)
jointly or	41	Credit for child and dependent care expenses. Attach Form 2441		
Qualifying widow(er):	42	Credit for the elderly or the disabled. Attach Schedule R . 42 (32)	1	
\$7,200	42	Child tax credit (see page 33)		
Married filing	43	Education credits. Attach Form 8863		
separately:	44	Adoption credit. Attach Form 8839	1	
\$3,600		Foreign tax credit. Attach Form 1116 if required		
(31)	46 47	Other. Check if from a $\square$ Form 3800 b $\square$ Form 8396	1	
0	47	c Form 8801 d Form (specify) 47 (35)		
	48	Add lines 41 through 47. These are your total credits	48	
	49	Subtract line 48 from line 40. If line 48 is more than line 40, enter -0-	49	
	50	Self-employment tax. Attach Schedule SE	50	
Other	50	Alternative minimum tax. Attach Form 6251	51	(35)
Taxes	52	Social security and Medicare tax on tip income not reported to employer. Attach Form 4137	52	(36)
	52	Tax on IRAs, other retirement plans, and MSAs. Attach Form 5329 if required	53	(36)
	55 54	Advance earned income credit payments from Form(s) W-2	54	(37)
	55	Household employment taxes. Attach Schedule H.	55	(37)
	56	Add lines 49 through 55. This is your total tax.	56	(37)
Payments	57	Federal income tax withheld from Forms W-2 and 1099 57 (37)		
rujmonto	58	1999 estimated tax payments and amount applied from 1998 return		
	59a	Earned income credit. Attach Sch. EIC if you have a qualifying child		
	b	Nontaxable earned income: amount $ \models 40$		
		and type ▶		
	60	Additional child tax credit. Attach Form 8812		
	61	Amount paid with request for extension to file (see page 48)		
	62	Excess social security and RRTA tax withheld (see page 48) 62 (48)		
	63	Other payments. Check if from a Form 2439 b Form 4136 63 (48)		
	64	Add lines 57, 58, 59a, and 60 through 63. These are your total payments	64	
Refund	65	If line 64 is more than line 56, subtract line 56 from line 64. This is the amount you OVERPAID	65	(48)
	66a	Amount of line 65 you want REFUNDED TO YOU	66a	-
Have it directly				
deposited! I See page 48	► b	Routing number		
and fill in 66b,	► d	Account number		
66c, and 66d.	67	Amount of line 65 you want APPLIED TO YOUR 2000 ESTIMATED TAX ►   67   (49)	-	
Amount	68	If line 56 is more than line 64, subtract line 64 from line 56. This is the <b>AMOUNT YOU OWE</b> .		(49)
You Owe	<b>(</b> 0	For details on how to pay, see page 49.	68	
Ciana	69	Estimated tax penalty. Also include on line 68 69 49 49 69 49 69 69 69 69 69 69 69 69 69 69 69 69 69	d to th	o best of my knowledge and
Sign		they are true, correct, and complete. Declaration of preparer (other than taxpayer) is based on all information of		
Here Joint return?		Your signature   Your occupation	I	Daytime telephone
See page 18.		(50)		number (optional) (50)
Кеер а сору		Spouse's signature. If a joint return, BOTH must sign. Date Spouse's occupation		
for your records.				
-	Prepa	rer's Date Check if	Prep	arer's SSN or PTIN
Paid Proparor/s	signa	ture's 50 Check if self-employed		
Preparer's Use Only		s name (or yours	EIN	
Ose only	addre	SS	ZIP o	code

Form 1040 (1999)

# A Message From the Commissioner

Dear Taxpayer,

As we begin the year 2000 tax filing season, the IRS continues to work to put service first for America's taxpayers. We want to build on the strong foundation we established last year and give you more support and help than ever before. Our goal is to provide the easiest and most efficient ways for you to get the information, service, and assistance you need not only during the tax filing season, but throughout the year.

Last year, we expanded our toll-free telephone hours to times that met your needs and busy schedules. More than 250 IRS offices across the nation also offered Saturday service on 13 weekends at times and locations convenient to you. We are also working to ensure that you receive complete and accurate service as well as correct information on your tax law questions and your account.

We now have a vigorous electronic tax filing program in place. On-line filing last year ran 161 percent ahead of the previous year's pace as more taxpayers discovered the advantages of electronically filing their returns. It is not only fast, safe, and virtually error free, but taxpayers filing by our *e-file* program receive refunds in half the time of paper returns—even faster with direct deposit.

If you used your personal computer to file last year, you may also have the opportunity for totally paperless filing. In addition, Form 1040 e-filers with a balance due can once again pay their taxes with a credit card.

We are also making it easier for taxpayers to get forms and information, whether it is by mail, toll-free telephone, our web site (www.irs.gov), fax machine, or CD-ROMs. In addition, we hope to be able to add even more services as we bring new technology online, and just as importantly, measure your satisfaction with our services.

As we enter the new millennium, the IRS is engaged in its most fundamental reorganization in almost a half century that will require change in almost every aspect of the agency. The modernized IRS will be built around serving taxpayer groups with specific needs such as yours. Through these changes we can succeed in producing an IRS that better serves America's taxpayers—both individually and collectively—but there are no quick fixes. This process will take years to accomplish, but we are convinced of the necessity and value to you of reaching this higher level of performance.

Thank you.

Sincerely,

Charles O. Roscoth.

Charles O. Rossotti

#### The IRS Mission

Provide America's taxpayers top quality service by helping them understand and meet their tax responsibilities and by applying the tax law with integrity and fairness to all.

# **IRS Customer Service Standards**



At the IRS our goal is to continually improve the quality of our services. To achieve that goal, we have developed customer service standards in the following areas:

- Easier filing and payment options
- Access to information
- Accuracy

- Prompt refunds
- Initial contact resolution
- Canceling penalties
- Resolving problems
- Simpler forms

If you would like information about the IRS standards and a report of our accomplishments, see **Pub. 2183.** 

# Help With Unresolved Tax Issues

# Office of the Taxpayer Advocate

# Contacting Your Taxpayer Advocate

If you have attempted to deal with an IRS problem unsuccessfully, you should contact your Taxpayer Advocate.

The Taxpayer Advocate independently represents your interests and concerns within the IRS by protecting your rights and resolving problems that have not been fixed through normal channels.

While Taxpayer Advocates cannot change the tax law or make a technical tax decision, they can clear up problems that resulted from previous contacts and ensure that your case is given a complete and impartial review.

# Handling Your Tax Problems

Your assigned personal advocate will listen to your point of view and will work with you to address your concerns. You can expect the advocate to provide you with:

- A "fresh look" at your problem
- Timely acknowledgment
- The name and phone number of the individual assigned to your case
- Updates on progress
- Timeframes for action
- Speedy resolution
- Courteous service

### Information You Should Be Prepared To Provide

- Your name, address, and social security number (or employer identification number)
- Your telephone number and hours you can be reached
- The type of tax return and year(s) involved
- A detailed description of your problem
- Your previous attempts to solve the problem and the office you contacted, and
- Description of the hardship you are facing (if applicable)

### How To Contact Your Taxpayer Advocate

- Call the Taxpayer Advocate's toll-free number: **1-877-777-4778**
- Call the general IRS toll-free number (1-800-829-1040) and ask for Taxpayer Advocate assistance
- Call, write, or fax the Taxpayer Advocate office in your area (see **Pub. 1546** for addresses and phone numbers)
- TTY/TDD help is available by calling 1-800-829-4059

# Filing Your Taxes Was Never Easier!

# Click into the 21st Century with



# CLICK.ZIP.FAST ROUND TRIP

# Take advantage of the benefits of IRS e-file!

- Get your refund in half the time, even faster with Direct Deposit
- File now and pay later you can pay your balance due with a credit card or Direct Debit up until April 17, 2000
- Reduce your chance of receiving an error notice from the IRS IRS *e-file* is more accurate than a paper return
- File your Federal and state tax returns together
- Get proof within 48 hours that your return has been accepted
- Use free or low-cost alternatives on the IRS Web Site click on "Electronic Services" and then on "IRS *e-file* Partners"
- Privacy and security are assured

# The Fastest, Most Accurate Way To File Your Taxes

Get all the details on page 52 or check out the IRS Web Site at www.irs.gov.

# Quick and Easy Access to Tax Help and Forms

Note. If you live outside the United States, see Pub. 54 to find out how to get help and forms.



# PERSONAL COMPUTER

You can access the IRS's Internet Web Site 24 hours a day, 7 days a week, at **www.irs.gov** to:

- Download Forms, Instructions, and Publications
- See Answers to Frequently Asked Tax Questions
- Search Publications On-Line by Topic or Keyword
- Figure Your Withholding Allowances Using our W-4 Calculator
- Send Us Comments or Request Help by E-Mail
- Sign up to Receive Local and National Tax News by E-Mail

You can also reach us using File Transfer Protocol at ftp.irs.gov



# FAX

You can get over 100 of the most requested forms and instructions 24 hours a day, 7 days a week, by fax. Just call **703-368-9694** from the telephone connected to the fax machine. See pages 8 and 9 for a list of the items available.



# MAIL

You can order forms, instructions, and publications by completing the order blank on page 55. You should receive your order within 10 days after we receive your request.



# PHONE

You can get forms, publications, and automated information 24 hours a day, 7 days a week, by phone.

#### Forms and Publications

Call **1-800-TAX-FORM** (1-800-829-3676) to order current and prior year forms, instructions, and publications. You should receive your order within 10 days.

### **TeleTax Topics**

Call **1-800-829-4477** to listen to pre-recorded messages covering about 150 tax topics. See pages 10 and 11 for a list of the topics.

### **Refund Information**

You can check the status of your 1999 refund using TeleTax's Refund Information service. See page 10.



# WALK-IN

You can pick up some of the most requested forms, instructions, and publications at many IRS offices, post offices, and libraries. Some IRS offices and libraries have an extensive

collection of products available to photocopy or print from a CD-ROM.



### CD-ROM

Order **Pub. 1796**, Federal Tax Products on CD-ROM, and get:

- Current Year Forms, Instructions, and Publications
- Prior Year Forms, Instructions, and Publications
- Popular Tax Forms That May Be Filled in Electronically, Printed out for Submission, and Saved for Recordkeeping
- The Internal Revenue Bulletin

Buy the CD-ROM on the Internet at **www.irs.gov/cdorders** from the National Technical Information Service (NTIS) for \$16 (plus a \$5 handling fee), and save 30% or call **1-877-CDFORMS** (1-877-233-6767) toll free to buy the CD-ROM for \$23 (plus a \$5 handling fee).

You can also get help in other ways—See page 52 for information.

# Forms by Fax

The following forms and instructions are available through our **Tax Fax** service 24 hours a day, 7 days a week. Just call **703-368-9694** from the telephone connected to the fax machine. When you call, you will hear instructions on how to use the service. Select the option for getting forms. Then, enter the **Catalog No.** (Cat. No.) shown below for each item you want. When you hang up the phone, the fax will begin.

Name of Form or Instructions	Title of Form or Instructions	Cat. No.	No. of Pages	Name of Form or Instructions	Title of Form or Instructions	Cat. No.	No. of Pages
Form SS-4	Application for Employer Identification Number	16055	4	Schedule A (Form 990)	Organization Exempt Under Section 501(c)(3)	11285	6
Form SS-8	Determination of Employee Work Status for Purposes of Federal	16106	4	Instr. Sch. A (Form 990)		11294	8
	Employment Taxes and Income Tax Withholding			Form 990-EZ	Short Form Return of Organization Exempt From Income Tax	10642	2
Form W-2c	Corrected Wage and Tax Statement	61437	8	Instr. 990-EZ	Specific Instructions for Form 990-EZ	50003	9
Form W-3c Instr. W-2c	Transmittal of Corrected Wage and Tax Statements	10164 25978	2 4	Form 1040 Instr. 1040 Instr. 1040	U.S. Individual Income Tax Return Line Instructions for Form 1040 General Information for Form 1040	11320 11325 24811	2 33 26
and W-3c		23918	4	Tax Table and	Tax Table and Tax Rate Schedules	24327	13
Form W-4	Employee's Withholding Allowance Certificate	10220	2	Tax Rate Sch. Schedules A&B	(Form 1040) Itemized Deductions & Interest and	11330	2
Form W-4P	Withholding Certificate for Pension or Annuity Payments	10225	4	(Form 1040) Instr. Sch. A&B	Ordinary Dividends	24328	8
Form W-5	Earned Income Credit Advance Payment Certificate	10227	3	Schedule C (Form 1040)	Profit or Loss From Business (Sole Proprietorship)	11334	2
Form W-7	Application for IRS Individual	10229	3	Instr. Sch. C Schedule C-EZ	Net Profit From Business	24329 14374	9 2
Form W-7A	Taxpayer Identification Number Application for Taxpayer	24309	2	(Form 1040)	(Sole Proprietorship)	14374	2
Form w-7A	Identification Number for Pending U.S. Adoptions	24309	2	Schedule D (Form 1040)	Capital Gains and Losses	11338	2
Form W-7P	Application for Preparer Tax Identification Number	26781	1	Instr. Sch. D Schedule D-1	Continuation Sheet for	24331 10424	7 2
Form W-9	Request for Taxpayer Identification	10231	2	(Form 1040)	Schedule D	10.12.	-
Instr. W-9	Number and Certification	20479	2	Schedule E (Form 1040)	Supplemental Income and Loss	11344	2
<b>E W</b> 66				Instr. Sch. E		24332	6
Form W-9S	Request for Student's or Borrower's Taxpayer Identification Number and Certification	25240	2	Schedule EIC (Form 1040A or 1040)	Earned Income Credit	13339	2
Form W-10	Dependent Care Provider's Identification and Certification	10437	1	Schedule F (Form 1040)	Profit or Loss From Farming	11346	2
Form 709	U.S. Gift (and Generation-Skipping	16783	4	Instr. Sch. F		24333	7
Instr. 709	Transfer) Tax Return	16784	8	Schedule H (Form 1040)	Household Employment Taxes	12187	2
Form 709A	U.S. Short Form Gift Tax Return	10171	2	Instr. Sch. H		21451	8
Form 843	Claim for Refund and Request for	10180	1	Schedule J (Form 1040)	Farm Income Averaging	25513	2
Instr. 843	Abatement	11200	2	Instr. Sch. J		25514	4
Form 940	Employer's Annual Federal	11234	2	Schedule R	Credit for the Elderly or the Disabled	11359	2
Instr. 940	Unemployment (FUTA) Tax Return	13660		(Form 1040) Instr. Sch. R		11357	4
Form 940-EZ	Employer's Annual Federal	10983	6 2	Schedule SE	Self-Employment Tax	11358	2
	Unemployment (FUTA) Tax Return			(Form 1040) Instr. Sch. SE		24334	4
Instr. 940-EZ Form 941	Employer's Quarterly Federal Tax	25947 17001	4 3	Form 1040A	U.S. Individual Income Tax Return	11327	2
	Return			Schedule 1	Interest and Ordinary Dividends for	12075	1
Instr. 941		14625	4	(Form 1040A)	Form 1040A Filers		
Form 941c	Supporting Statement To Correct Information	11242	4	Schedule 2 (Form 1040A)	Child and Dependent Care Expenses for Form 1040A Filers	10749	2
Form 990	Return of Organization Exempt From Income Tax	11282	6	Schedule 3 (Form 1040A)	Credit for the Elderly or the Disabled for Form 1040A Filers	12064	2
Instr. 990 & 990-EZ	General Instructions for Forms 990 and 990-EZ	22386	14	Instr. Sch. 3 Form 1040-ES	Estimated Tax for Individuals	12059 11340	4 7
990-EZ Instr. 990	Specific Instructions for Form 990	50002	16	Form 1040-ES Form 1040EZ	Income Tax Return for Single and	11340	2
	Specific instructions for 1 0fill 770	50002	10		Joint Filers With No Dependents		-

Name of Form or Instructions	Title of Form or Instructions	Cat. No.	No. of Pages
Form 1040NR	U.S. Nonresident Alien Income Tax Return	11364	5
Instr. 1040NR		11368	32
Form 1040NR-EZ	U.S. Income Tax Return for Certain Nonresident Aliens With No Dependents	21534	2
Instr. 1040NR-EZ	1	21718	12
Form 1040X	Amended U.S. Individual Income Tax Return	11360	2
Instr. 1040X		11362	6
Form 1116 Instr. 1116	Foreign Tax Credit	11440 11441	2 12
Form 1310	Statement of Person Claiming Refund Due a Deceased Taxpayer	11566	2
Form 2106 Instr. 2106	Employee Business Expenses	11700 64188	2 4
Form 2106-EZ	Unreimbursed Employee Business Expenses	20604	2
Form 2120	Multiple Support Declaration	11712	1
Form 2210	Underpayment of Estimated Tax by Individuals, Estates, and Trusts	11744	3
Instr. 2210		63610	5
Form 2290	Heavy Highway Vehicle Use Tax Return	11250	3
Instr. 2290	Child and Denondant Care Empress	27231	8
Form 2441 Instr. 2441	Child and Dependent Care Expenses	11862 10842	2 3
Form 2553	Election by a Small Business Corporation	18629	2
Instr. 2553	Corporation	49978	2
Form 2555 Instr. 2555	Foreign Earned Income	11900 11901	3 4
Form 2555-EZ Instr. 2555-EZ	Foreign Earned Income Exclusion	13272 14623	2 3
Form 2688	Application for Additional Extension of Time To File U.S. Individual Income Tax Return	11958	2
Form 2848	Power of Attorney and Declaration of Representative	11980	2
Instr. 2848	1	11981	3
Form 3903	Moving Expenses	12490	2
Form 4136	Credit for Federal Tax Paid on Fuels	12625	4
Form 4137	Social Security and Medicare Tax on Unreported Tip Income	12626	2
Form 4506	Request for Copy or Transcript of Tax Form	41721	2
Form 4562 Instr. 4562	Depreciation and Amortization	12906 12907	2 11
Form 4684 Instr. 4684	Casualties and Thefts	12997 12998	2 4
Form 4797 Instr. 4797	Sales of Business Property	13086 13087	2 4
Form 4835	Farm Rental Income and Expenses	13117	2
Form 4868	Application for Automatic Extension of Time To File U.S. Individual Income Tax Return	13141	4
Form 4952	Investment Interest Expense Deduction	13177	2
Form 4972 Instr. 4972	Tax on Lump-Sum Distributions	13187 13188	2 4
Form 5329	Additional Taxes Attributable to IRAs, Other Qualified Retirement Plans, Annuities, Modified	13329	2
Instr. 5329	Endowment Contracts, and MSAs	13330	4

Name of Form or Instructions	Title of Form or Instructions	Cat. No.	No. of Pages
Form 6198 Instr. 6198	At-Risk Limitations	50012 50013	1 7
Form 6251	Alternative Minimum Tax— Individuals	13600	2
Instr. 6251	Individuals	64277	8
Form 6252 Instr. 6252	Installment Sale Income	13601 64262	2 2
Form 6781	Gains and Losses From Section 1256 Contracts and Straddles	13715	3
Form 8271	Investor Reporting of Tax Shelter Registration Number	61924	2
Form 8283 Instr. 8283	Noncash Charitable Contributions	62299 62730	2 4
Form 8300	Report of Cash Payments Over \$10,000 Received in a Trade or Business	62133	4
Form 8332	Release of Claim to Exemption for Child of Divorced or Separated Parents	13910	1
Form 8379	Injured Spouse Claim and Allocation	62474	2
Form 8582 Instr. 8582	Passive Activity Loss Limitations	63704 64294	3 11
Form 8586	Low-Income Housing Credit	63987	2
Form 8606 Instr. 8606	Nondeductible IRAs	63966 25399	2 6
Form 8615	Tay for Children Under Age 14 Who	64113	2
F01111 8013	Tax for Children Under Age 14 Who Have Investment Income of More Than \$1,400	04115	2
Form 8718	User Fee for Exempt Organization Determination Letter Request	64728	1
Form 8801	Credit for Prior Year Minimum Tax—Individuals, Estates, and Trusts	10002	4
Form 8809	Request for Extension of Time To File Information Returns	10322	2
Form 8812	Additional Child Tax Credit	10644	2
Form 8814	Parents' Election To Report Child's Interest and Dividends	10750	2
Form 8815	Exclusion of Interest From Series EE and I U.S. Savings Bonds Issued After 1989	10822	2
Form 8822	Change of Address	12081	2
Form 8824	Like-Kind Exchanges	12311	4
Form 8829	Expenses for Business Use of Your Home	13232	
Instr. 8829		15683	4
Form 8839 Instr. 8839	Qualified Adoption Expenses	22843 23077	2 4
Form 8850	Pre-Screening Notice and Certification Request for the Work Opportunity and Welfare-to-Work Credits	22851	2
Instr. 8850	cicuits	24833	2
Form 8853	Medical Savings Accounts and Long-Term Care Insurance Contracts	24091	2
Instr. 8853	8	24188	8
Form 8857	Request for Innocent Spouse Relief	24647	4
Form 8859	District of Columbia First-Time Homebuyer Credit	24779	2
Form 8862	Information To Claim Earned Income Credit After Disallowance	25145	2
Instr. 8862		25343	2
Form 8863	Education Credits	25379	
Form 9465	Installment Agreement Request	14842	2

# What Is TeleTax?

# How Do You Use Tele-Tax?

### **Refund Information**

Refund information is not available until at least 4 weeks after you file your return (3 weeks if you file electronically), and sometimes is not available for up to 6 weeks. Please wait at least 4 weeks from the date you filed before calling to check the status of your refund. Do not send in a copy of your return unless asked to do so.

# TeleTax Topics—All

topics are available in Spanish

```
Topic
No.
```

#### Subject

#### **IRS Help Available**

- 101 IRS services—Volunteer tax assistance, toll-free telephone, walk-in assistance, and outreach programs
- 102 Tax assistance for individuals with disabilities and the hearing impaired
- 103 Small Business Tax Education Program (STEP)—Tax help for small businesses
- 104 Taxpayer Advocate Service— Help for problem situations
- 105 Public libraries—Tax information tapes and reproducible tax forms

#### **IRS Procedures**

- 151 Your appeal rights
- 152 Refunds—How long they should take
- 153 What to do if you haven't filed your tax return (Nonfilers)
- 154 Form W-2—What to do if not received
- 155 Forms and Publications—How to order
- 156 Copy of your tax return—How to get one
- 157 Change of address—How to notify IRS
- 158 Ensuring proper credit of payments

#### Call TeleTax at 1-800-829-4477 for:

Refund Information. Check the status of your 1999 refund.

**Recorded Tax Information.** There are about 150 topics that answer many Federal tax questions. You can listen to up to three topics on each call you make.

Be sure to have a copy of your 1999 tax return available because you will need to know the first social security number shown on your return, the filing status, and the **exact** whole-dollar amount of your refund. Then, call **1-800-829-4477** and follow the recorded instructions.

TIP The IRS updates refund information every 7 days, over the weekend. Refunds are sent out weekly,

on Fridays. If you call to check the status of your refund and are not given the date it will be issued, please wait until the next week before calling back.

Subject

#### **Recorded Tax Information**

Recorded tax information is available 24 hours a day, 7 days a week. Select the number of the topic you want to hear. Then, call **1-800-829-4477.** Have paper and pencil handy to take notes.

#### Topics by Personal Computer

TeleTax topics are also available using a personal computer and modem (connect to **www.irs.gov**).

#### Collection

Topic

No.

- 201 The collection process
- 202 What to do if you can't pay your tax
- 203 Failure to pay child support and other Federal obligations
- 204 Offers in compromise
- 205 Innocent spouse relief

#### Alternative Filing Methods

- 251 Form 1040PC tax return
- 252 Electronic filing
- 253 Substitute tax forms
- 254 How to choose a tax preparer
- 255 TeleFile

#### **General Information**

- 301 When, where, and how to file
- 302 Highlights of tax changes
- 303 Checklist of common errors when preparing your tax return
- 304 Extensions of time to file your tax return
- 305 Recordkeeping
- 306 Penalty for underpayment of estimated tax
- 307 Backup withholding
- 308 Amended returns
- 309 Roth IRA contributions
- 310 Education IRA contributions
- 311 Power of attorney information

#### Topic No.

# Filing Requirements, Filing Status, and Exemptions

Subject

- 351 Who must file?
- 352 Which form—1040, 1040A, or 1040EZ?
- 353 What is your filing status?
- 354 Dependents
- 355 Estimated tax
- 356 Decedents

#### Types of Income

- 401 Wages and salaries
- 402 Tips
- 403 Interest received
- 404 Dividends
- 405 Refunds of state and local taxes
- 406 Alimony received
- 407 Business income
- 408 Sole proprietorship
- 409 Capital gains and losses
- 410 Pensions and annuities
- 411 Pensions—The general rule and the simplified method
- 412 Lump-sum distributions
- 413 Rollovers from retirement plans
- 414 Rental income and expenses
- 415 Renting vacation property and renting to relatives
- 416 Farming and fishing income
- 417 Earnings for clergy
- 418 Unemployment compensation
- 419 Gambling income and expenses
- 420 Bartering income

# **TeleTax Topics**

. •	iorax ropico
(Cont	inued)
Торі	
No.	Subject
421	
422	
423	
120	railroad retirement benefits
424	401(k) plans
425	Passive activities—Losses and
0	credits
426	Other income
427	Stock options
428	÷
	Adjustments to Income
451	Individual retirement
	arrangements (IRAs)
452	Alimony paid
453	Bad debt deduction
454	Tax shelters
455	Moving expenses
456	Student loan interest deduction
	Itemized Deductions
501	Should I itemize?
502	Medical and dental expenses
503	Deductible taxes
504	Home mortgage points
505	Interest expense
506	Contributions
507	Casualty losses
508	Miscellaneous expenses
509	Business use of home
510	Business use of car
511	Business travel expenses
512	Business entertainment
512	expenses
513	Educational expenses
514	Employee business expenses
515	Disaster area losses
515	
	Tax Computation
551	Standard deduction
552	Tax and credits figured by the IRS
553	Tax on a child's investment income
554	Self-employment tax
555	Five- or ten-year tax options for
	lump-sum distributions
556	Alternative minimum tax
557	Tax on early distributions from
	traditional and Roth IRAs
558	Tax on early distributions from
	retirement plans

#### Topic No.

#### Subject

#### **Tax Credits**

- 601 Earned income credit (EIC)
- 602 Child and dependent care credit
- 603 Credit for the elderly or the disabled
- 604 Advance earned income credit
- Education credits 605
- 606 Child tax credits
- 607 Adoption credit
- Excess social security and RRTA 608 tax withheld

#### **IRS Notices**

- Notices-What to do 651
- 652 Notice of underreported income-CP 2000
- IRS notices and bills, penalty and 653 interest charges

#### Basis of Assets, Depreciation, and Sale of Assets

- Sale of your home after May 6, 701 1997
- Sale of your home before May 7, 702 1997
- 703 Basis of assets
- 704 Depreciation
- 705 Installment sales

#### **Employer Tax Information**

- 751 Social security and Medicare withholding rates
- Form W-2-Where, when, and how 752 to file
- Form W-4-Employee's 753 Withholding Allowance Certificate
- 754 Form W-5—Advance earned income credit
- 755 Employer identification number (EIN)-How to apply
- 756 Employment taxes for household employees
- Form 941—Deposit requirements 757
- Form 941—Employer's Quarterly 758 Federal Tax Return
- Form 940 and 940-EZ-Deposit 759 requirements
- 760 Form 940 and Form 940-EZ-Employer's Annual Federal Unemployment Tax Return
- Tips—Withholding and reporting 761 Independent contractor vs. 762
  - employee

#### Topic No.

Subject

#### Magnetic Media Filers— 1099 Series and Related Information Returns

- 801 Who must file magnetically
- Applications, forms, and 802 information
- 803 Waivers and extensions
- 804 Test files and combined Federal and State filing
- 805 Electronic filing of information returns

#### Tax Information for Aliens and U.S. Citizens Living Abroad

- 851 Resident and nonresident aliens
- 852 Dual-status alien
- Foreign earned income 853 exclusion—General
- Foreign earned income 854 exclusion—Who qualifies? Foreign earned income 855
- exclusion-What qualifies? 856 Foreign tax credit
- Individual Taxpayer 857 Identification Number-Form W-7
- 858 Alien tax clearance

#### Tax Information for Puerto **Rico Residents (in Spanish** only)

- 901 Who must file a U.S. income tax return in Puerto Rico
- 902 Deductions and credits for Puerto Rico filers
- 903 Federal employment taxes in Puerto Rico
- 904 Tax assistance for Puerto Rico residents

#### Topic numbers are effective January 1, 2000.

# Calling the IRS

If you cannot answer your question by using one of the methods listed on page 7, please call us for assistance at **1-800-829-1040**. You will not be charged for the call unless your phone company charges you for local calls. This service is available 24 hours a day, 7 days a week, from January 3, 2000, through April 17, 2000. Beginning April 18, 2000, this service is available Monday through Saturday from 7:00 a.m. until 11:00 p.m. local time. Holiday hours may vary.



If you want to check the status of your **1999 refund**, call **TeleTax** at **1-800-829-4477** (see page 10 for instructions).

# **Before You Call**

IRS representatives care about the quality of the service we provide to you, our customer. You can help us provide accurate, complete answers to your questions by having the following information available.

• The tax form, schedule, or notice to which your question relates.

• The facts about your particular situation. The answer to the same question often varies from one taxpayer to another because of differences in their age, income, whether they can be claimed as a dependent, etc.

• The name of any IRS publication or other source of information that you used to look for the answer.

To maintain your account security, you may be asked for the following information, which you should also have available.

• Your social security number.

• The amount of refund and filing status shown on your tax return.

• The "Caller ID Number" shown at the top of any notice you received.

• Your personal identification number (PIN) if you have one.

• Your date of birth.

- The numbers in your street address.
- Your ZIP code.

If you are asking for an installment agreement to pay your tax, you will be asked for the highest amount you can pay each month and the date on which you can pay it.

**Evaluation of Services Provided.** The IRS uses several methods to evaluate the quality of this telephone service. One method is for a second IRS representative to sometimes listen in on or record telephone calls. Another is to ask some callers to complete a short survey at the end of the call.

# Making the Call

Call **1-800-829-1040** (for TTY/TDD help, call 1-800-829-4059). If you have a pulse or rotary dial phone, stay on the line and one of our assisters will answer.

If you have a touch-tone phone, press 1 to enter our automated system. You can press the number for your topic as soon as you hear it. The system will direct you to the appropriate assistance. You may not need to speak to a representative to get your answer. You can do the following within the system.

• Order tax forms and publications.

• Find out the status of your refund or what you owe.

• Determine if we have adjusted your account or received payments you made.

• Request a transcript of your account.

• Find out where to send your tax return or payment.

• Request more time to pay or set up a monthly installment agreement.

# Before You Hang Up

If you do not fully understand the answer you receive, or you feel our representative may not fully understand your question, our representative needs to know this. He or she will be happy to take additional time to be sure your question is answered fully.

By law, you are responsible for paying your share of Federal income tax. If we should make an error in answering your question, you are still responsible for the payment of the correct tax. Should this occur, however, you will not be charged any penalty.

# Before You Fill In Form 1040



For details on these and other changes, see **Pub. 553** or see **What's Hot** at www.irs.gov.

# What's New for 1999?

#### Capital Gain Distributions— No Schedule D for Many People!

You may not have to file Schedule D just to report your capital gain distributions. See the instructions for line 13 on page 22. If you do not have to file Schedule D, be sure you check the box on line 13.

### **Child Tax Credits**

If you have a child who was under age 17 at the end of 1999, you may be able to claim either or both of these credits:

- The Child Tax Credit.
- The Additional Child Tax Credit.

The total of these credits can be as much as \$500 for each qualifying child. To find out if you have a qualifying child, see the instructions for line 6c, column (4), on page 19. Figure the **child tax credit** first. See the instructions for line 43 on page 33.

If you have three or more qualifying children and you are not able to claim the full \$500 child tax credit for each child, you may be able to claim the **additional child tax credit.** See the instructions for line 60 on page 48. The additional child tax credit is refundable; that is, it may give you a refund even if you do not owe any tax. Use **Form 8812** to figure this credit.

#### Student Loan Interest Deduction

If you paid interest on a qualified student loan, you may be able to deduct up to \$1,500 of the interest on line 24. See the instructions for line 24 on page 26.

#### Self-Employed Health Insurance Deduction

You may be able to deduct up to 60% of your health insurance. See the instructions for line 28 on page 28.

#### See How To Avoid Common Mistakes on page 50.

If you were in the Balkans or the Persian Gulf area (for example, you participated in Operation Joint Forge or Operation Allied Force), see **Pub. 3.** 

# Did You Convert Part or All of an IRA to a Roth IRA in 1998?

If you did and you chose to report the taxable amount over 4 years, you must report the amount that is taxable in 1999 on line 15b. See **1998 Roth IRA Conversions** on page 22.

#### IRA Deduction Allowed to More People Covered by Retirement Plans

You may be able to take an IRA deduction if you were covered by a retirement plan and your modified adjusted gross income is less than the amount shown below that applies to you.

• Single, head of household, or married filing separately and you lived apart from your spouse for all of 1999—\$41,000.

• Married filing jointly or qualifying widow(er)—\$61,000.

See the instructions for line 23 on page 26.

# Tax From Recapture of Education Credits

You may owe this tax if you claimed an education credit on your 1998 tax return and, in 1999, you, your spouse if filing jointly, or your dependent received:

• A refund of qualified tuition and related expenses, or

• Tax-free educational assistance.

See Form 8863 for details.

# Business Standard Mileage Rate

The rate for business use of a vehicle before April 1, 1999, is 32½ cents a mile. The rate for business use of a vehicle after March 31, 1999, is 31 cents a mile.

### Earned Income Credit (EIC)

You may be able to take this credit if you earned less than \$30,580 (less than \$10,200 if you do not have any qualifying children). See the instructions for lines 59a and 59b that begin on page 38.

#### New Look for Child Tax Credit and EIC Instructions

You may notice that those instructions look different from the others in this booklet. We are trying this new approach as a way of simplifying our instructions to serve you better. To help us evaluate the effectiveness of the new instructions, we are interested in hearing your comments. See page 54 for details on how to send us your comments.

# Photographs of Missing Children

The IRS is a proud partner with the National Center for Missing and Exploited Children. Photographs of missing children selected by the Center may appear in this booklet on pages that would otherwise be blank. You can help bring these children home by looking at the photographs and calling **1-800-THE-LOST** (1-800-843-5678) if you recognize a child.

# What To Look for in 2000

# Student Loan Interest Deduction

You may be able to deduct up to \$2,000 of the interest you pay on a qualified student loan.

#### IRA Deduction Allowed to More People Covered by Retirement Plans

You may be able to take an IRA deduction if you are covered by a retirement plan and your 2000 modified adjusted gross income is less than the amount shown below that applies to you.

• Single, head of household, or married filing separately and you lived apart from your spouse for all of 2000—\$42,000.

• Married filing jointly or qualifying widow(er)—\$62,000.

# Filing Requirements

# Do You Have To File?

Use Chart A, B, or C to see if you must file a return. U.S. citizens who lived in or had income from a U.S. possession should see **Pub. 570.** Residents of Puerto Rico can use TeleTax topic 901 (see page 10) to see if they must file.



Even if you do not otherwise have to file a return, you should file one to get a refund of any Federal income tax withheld.

You should also file if you are eligible for the earned income credit or the additional child tax credit.

# Exception for Children Under Age 14

If you are planning to file a return for your child who was under age 14 on January 1, 2000, and certain other conditions apply, you may elect to report your child's income on your return. But you must use **Form 8814** to do so. If you make this election, your child does not have to file a return. For details, use TeleTax topic 553 (see page 10) or see Form 8814.

#### Nonresident Aliens and Dual-Status Aliens

These rules also apply to nonresident aliens and dual-status aliens who were married to U.S. citizens or residents at the end of 1999 and who have elected to be taxed as resident aliens. Other nonresident aliens and dualstatus aliens have different filing requirements. They may have to file **Form 1040NR** or **Form 1040NR-EZ**. Specific rules apply to determine if you are a resident or nonresident alien. See **Pub. 519** for details, including the rules for students and scholars who are aliens.

# When Should You File?

Not later than **April 17, 2000.** If you file after this date, you may have to pay penalties and interest. See page 53.

# What if You Cannot File on Time?

You can get an automatic 4-month extension if, by April 17, 2000 you **either** file **Form 4868** or pay part or all of the tax you expect to owe for 1999 by phone using your credit card (American Express® Card, MasterCard®, or Discover® Card). For details on how to get an extension with your credit card, see Form 4868.



Filing Form 4868 or paying by credit card does not extend the time to pay your income tax. See Form 4868.

If you are a U.S. citizen or resident, you may qualify for an automatic extension of time to file without filing Form 4868 or paying by credit card, if, on the due date of your return, you meet one of the following conditions:

• You live outside the United States and Puerto Rico, AND your main place of business or post of duty is outside the United States and Puerto Rico.

• You are in military or naval service on duty outside the United States and Puerto Rico.

This extension gives you an extra 2 months to file and pay the tax, but interest will be charged from the original due date of the return on any unpaid tax. You must attach a statement to your return showing that you meet the requirements.

# Where Do You File?

See the back cover of this booklet for filing instructions and addresses. For details on using a private delivery service to mail your return or payment, see page 17.

IF your filing status is	AND at the end of 1999 you were*	THEN file a return if your gross income** was at least
Single	under 65 65 or older	\$7,050 8,100
Married filing jointly***	under 65 (both spouses) 65 or older (one spouse) 65 or older (both spouses)	\$12,700 13,550 14,400
Married filing separately	any age	\$2,750
Head of household (see page 18)	under 65 65 or older	\$9,100 10,150
Qualifying widow(er) with dependent child (see page 18)	under 65 65 or older	\$9,950 10,800

#### Chart A—For Most People

\* If you turned 65 on January 1, 2000, you are considered to be age 65 at the end of 1999.

\*\* Gross income means all income you received in the form of money, goods, property, and services that is not exempt from tax including any income from sources outside the United States (even if you may exclude part or all of it). Do not include social security benefits unless you are married filing a separate return and you lived with your spouse at any time in 1999.

<sup>\*\*\*</sup> If you did not live with your spouse at the end of 1999 (or on the date your spouse died) and your gross income was at least \$2,750, you must file a return regardless of your age.

# Chart B—For Children and Other Dependents (See the instructions for line 6c on page 19 to find out if someone can claim you as a dependent.)

If your parent (or someone else) can claim you as a dependent, use this chart to see if you must file a return. In this chart, **unearned income** includes taxable interest, ordinary dividends, and capital gain distributions. **Earned income** includes wages, tips, and taxable scholarship and fellowship grants. **Gross income** is the total of your unearned and earned income.



If your gross income was \$2,750 or more, you usually cannot be claimed as a dependent unless you were under age 19 or a student under age 24. For details, see **Pub. 501.** 

Single dependents. Were you either age 65 or older or blind?

- **No.** You must file a return if **any** of the following apply.
  - Your **unearned income** was over \$700.
  - Your earned income was over \$4,300.
  - Your gross income was more than the larger of—
    - \$700, or
    - Your earned income (up to \$4,050) plus \$250.
- **Yes.** You must file a return if **any** of the following apply.
  - Your unearned income was over \$1,750 (\$2,800 if 65 or older and blind).
  - Your earned income was over \$5,350 (\$6,400 if 65 or older and blind).
  - Your gross income was more than—

The larger of:	PLUS	This amount:
<ul> <li>\$700, or</li> <li>Your earned income (up to \$4,050) plus \$250</li> </ul>	}	\$1,050 (\$2,100 if 65 or older <b>and</b> blind)

Married dependents. Were you either age 65 or older or blind?

- **No.** You must file a return if **any** of the following apply.
  - Your unearned income was over \$700.
  - Your earned income was over \$3,600.
  - Your gross income was at least \$5 and your spouse files a separate return and itemizes deductions.
  - Your gross income was more than the **larger** of—
  - \$700, or
  - Your earned income (up to \$3,350) plus \$250.
- **Yes.** You must file a return if **any** of the following apply.
  - Your unearned income was over \$1,550 (\$2,400 if 65 or older and blind).
  - Your earned income was over \$4,450 (\$5,300 if 65 or older and blind).
  - Your gross income was at least \$5 and your spouse files a separate return and itemizes deductions.
  - Your gross income was more than—

The larger of:	PLUS	This amount:
• \$700, or	l	\$850 (\$1,700 if 65
• Your earned income (up to \$3,350) plus \$250	}	or older and blind)

#### Chart C-Other Situations When You Must File

You must file a return if any of the four conditions below apply for 1999.

1. You owe any special taxes, such as:

- Social security and Medicare tax on tips you did not report to your employer,
- Uncollected social security and Medicare or RRTA tax on tips you reported to your employer or on group-term life insurance,
- Alternative minimum tax,
- Recapture taxes (see the instructions for line 40 on page 31 and line 56 on page 37), or
- Tax on an individual retirement arrangement (IRA), other retirement plan, or on a medical savings account (MSA). But if you are filing a return only because you owe this tax, you can file Form 5329 by itself.
- 2. You received any advance earned income credit (EIC) payments from your employer. These payments are shown in box 9 of your W-2 form.

3. You had net earnings from self-employment of at least \$400.

**4.** You earned wages of \$108.28 or more from a church or qualified church-controlled organization that is exempt from employer social security and Medicare taxes.

# Where To Report Certain Items From 1999 Forms W-2, 1098, and 1099

Report on Form 1040, line 57, any amounts shown on these forms as **Federal income tax withheld.** If you itemize your deductions, report on Schedule A, line 5, any amounts shown on these forms as **state or local income tax withheld**.

Form	Item and Box in Which it Should Appear	Where To Report if Filing Form 1040
W-2	Wages, salaries, tips, etc. (box 1)	Form 1040, line 7
	Allocated tips (box 8)	See Tip income on page 20
	Advance EIC payments (box 9)	Form 1040, line 54
	Dependent care benefits (box 10)	Form 2441, line 10
	Adoption benefits (box 13, code T)	Form 8839, line 22
	Employer contributions to an MSA (box 13, code <b>R</b> )	Form 8853, line 3b
W-2G	Gambling winnings (box 1)	Form 1040, line 21 (Schedule C or C-EZ for professional gamblers)
1098	Mortgage interest (box 1) Points (box 2)	Schedule A, line 10*
	Refund of overpaid interest (box 3)	Form 1040, line 21, but first see the instructions on Form 1098*
1098-E	Student loan interest (box 1)	See the instructions for Form 1040, line 24, on page 26*
1099-A	Acquisition or abandonment of secured property	See Pub. 544
1099-B	Stocks, bonds, etc. (box 2)	Schedule D
	Bartering (box 3)	See Pub. 525
	Futures contracts (box 9)	Form 6781
1099-C	Canceled debt (box 2)	Form 1040, line 21, but first see the instructions on Form 1099-C*
1099-DIV	Ordinary dividends (box 1)	Form 1040, line 9
	Total capital gain distributions (box 2a)	Form 1040, line 13, or, if required, Schedule D, line 13, column (f)
	28% rate gain (box 2b)	Schedule D, line 13, column (g)
	Unrecaptured section 1250 gain (box 2c)	See the worksheet for Schedule D, line 25, on page D-7
	Section 1202 gain (box 2d)	See the instructions for Schedule D
	Nontaxable distributions (box 3)	See the instructions for Form 1040, line 9, on page 20
	Investment expenses (box 5)	Schedule A, line 22
	Foreign tax paid (box 6)	Form 1040, line 46, or Schedule A, line 8
1099-G	Unemployment compensation (box 1)	Form 1040, line 19. But if you repaid any unemployment compensation in 1999, see the instructions for line 19 on page 24
	State or local income tax refund (box 2)	See the instructions for Form 1040, line 10, on page 21*
	Qualified state tuition program earnings (box 5)	Form 1040, line 21
	Taxable grants (box 6)	Form 1040, line 21*
	Agriculture payments (box 7)	See the Schedule F instructions or Pub. 225

\* If the item relates to an activity for which you are required to file Schedule C, C-EZ, E, or F, or Form 4835, report the taxable or deductible amount allocable to the activity on that schedule or form instead.

Form	Item and Box in Which it Should Appear	Where To Report if Filing Form 1040
1099-INT	Interest income (box 1)	Form 1040, line 8a
	Early withdrawal penalty (box 2)	Form 1040, line 30
	Interest on U.S. savings bonds and Treasury obligations (box 3)	See the instructions for Form 1040, line 8a, on page 20
	Investment expenses (box 5)	Schedule A, line 22
	Foreign tax paid (box 6)	Form 1040, line 46, or Schedule A, line 8
1099-LTC	Long-term care and accelerated death benefits	See the instructions for Form 8853
1099-MISC	Rents (box 1)	See the instructions for Schedule E
	Royalties (box 2)	Schedule E, line 4 (timber, coal, iron ore royalties, see Pub. 544)
	Other income (box 3)	Form 1040, line 21*
	Nonemployee compensation (box 7)	Schedule C, C-EZ, or F (Form 1040, line 7, if you were not self-employed)
	Other (boxes 5, 6, 8, 9, and 10)	See the instructions on Form 1099-MISC
1099-MSA	Distributions from medical savings accounts	Form 8853
1099-OID	Original issue discount (box 1) Other periodic interest (box 2)	See the instructions on Form 1099-OID
	Early withdrawal penalty (box 3)	Form 1040, line 30
1099-PATR	Patronage dividends and other distributions from a cooperative (boxes 1, 2, 3, and 5)	Schedule C, C-EZ, or F, or Form 4835, but first see the instructions on Form 1099-PATR
	Credits (boxes 7 and 8)	Form 3468 or Form 5884
	Patron's AMT adjustment (box 9)	Form 6251, line 14j
1099-R	Distributions from IRAs**	See the instructions for Form 1040, lines 15a and 15b, on page 22
	Distributions from pensions, annuities, etc.	See the instructions for Form 1040, lines 16a and 16b, on page 22
	Capital gain (box 3)	See the instructions on Form 1099-R
1099-S	Gross proceeds from real estate transactions (box 2)	Form 4797, Form 6252, or Schedule D. But if the property was your home, see the instructions for Schedule D to find out if you must report the sale or exchange.
	Buyer's part of real estate tax (box 5)	See the instructions for Schedule A, line 6, on page A-2*

\* If the item relates to an activity for which you are required to file Schedule C, C-EZ, E, or F, or Form 4835, report the taxable or deductible amount allocable to the activity on that schedule or form instead.

\*\* This includes distributions from Roth, SEP, SIMPLE, and education IRAs.

#### **Private Delivery Services**

You can use certain private delivery services designated by the IRS to meet the "timely mailing as timely filing/paying" rule for tax returns and payments. The most recent list of designated private delivery services was published by the IRS in August 1999. The list includes only the following:

• Airborne Express (Airborne): Overnight Air Express Service, Next Afternoon Service, and Second Day Service. • DHL Worldwide Express (DHL): DHL "Same Day" Service, and DHL USA Overnight.

• Federal Express (FedEx): FedEx Priority Overnight, FedEx Standard Overnight, and FedEx 2Day.

• United Parcel Service (UPS): UPS Next Day Air, UPS Next Day Air Saver, UPS 2nd Day Air, and UPS 2nd Day Air A.M.

The private delivery service can tell you how to get written proof of the mailing date.



Private delivery services cannot deliver items to P.O. boxes. You must use the U.S. Postal Service to mail any item to an IRS P.O.

box address.

# Line Instructions for Form 1040

# Name and Address

#### Use the Peel-Off Label

Using your peel-off name and address label in this booklet will speed the processing of your return. It also prevents common errors that can delay refunds or result in unnecessary notices. Put the label on your return **after** you have finished it. Cross out any errors and print the correct information. Add any missing items, such as your apartment number.

#### Address Change

If the address on your peel-off label is not your current address, cross out your old address and print your new address. If you plan to move after filing your return, see page 51.

#### Name Change

If you changed your name, be sure to report the change to your local Social Security Administration office **before** filing your return. This prevents delays in processing your return and issuing refunds. It also safeguards your future social security benefits. If you received a peel-off label, cross out your former name and print your new name.

#### What If You Do Not Have a Label?

Print or type the information in the spaces provided. If you are married filing a separate return, enter your husband's or wife's name on line 3 instead of below your name.



If you filed a joint return for 1998 and you are filing a joint return for 1999 with the same spouse, be sure to enter your names and

SSNs in the same order as on your 1998 return.

### P.O. Box

Enter your box number instead of your street address **only** if your post office does not deliver mail to your home.

### **Foreign Address**

Enter the information in the following order: city, province or state, and country. Follow the country's practice for entering the postal code. Please **do not** abbreviate the country name.

#### Death of a Taxpayer

See page 51.

# Social Security Number (SSN)

An incorrect or missing SSN may increase your tax or reduce your refund. **To apply for an SSN,** get **Form SS-5** from your local Social Security Administration (SSA) office or call the SSA at 1-800-772-1213. Fill in Form SS-5 and return it to the SSA. It usually takes about 2 weeks to get an SSN.

Check that your SSN is correct on your Forms W-2 and 1099. See page 51 for more details.

#### IRS Individual Taxpayer Identification Numbers (ITINs) for Aliens

The IRS will issue you an ITIN if you are a nonresident or resident alien and you do not have and are not eligible to get an SSN. **To apply for an ITIN**, file **Form W-7** with the IRS. It usually takes about 30 days to get an ITIN. **Enter your ITIN wherever your SSN is requested on your tax return.** 

**Note.** An ITIN is for tax use only. It does not entitle you to social security benefits or change your employment or immigration status under U.S. law.

#### Nonresident Alien Spouse

If your spouse is a nonresident alien and you file a joint or separate return, your spouse must have either an SSN or an ITIN.

# Presidential Election Campaign Fund

This fund helps pay for Presidential election campaigns. The fund reduces candidates' dependence on large contributions from individuals and groups and places candidates on an equal financial footing in the general election. If you want \$3 to go to this fund, check the "Yes" box. If you are filing a joint return, your spouse may also have \$3 go to the fund. If you check "Yes," your tax or refund will not change.

# Filing Status

Check **only** the filing status that applies to you. The ones that will usually give you the lowest tax are listed last.

- Married filing separately.
- Single.

• Head of household. This status is for unmarried people who paid over half the cost of keeping up a home for a qualifying person, such as a child or parent. Certain married people who lived apart from their spouse for the last 6 months of 1999 may also be able to use this status.

• Married filing jointly or Qualifying widow(er) with dependent child. The **Qualifying widow(er)** status is for certain people whose spouse died in 1997 or 1998 and who had a child living with them whom they can claim as a dependent.

Joint and Several Tax Liability. If you file a joint return, both you and your spouse are generally responsible for the tax and any interest or penalties due on the return. This means that if one spouse does not pay the tax due, the other may have to. However, see **Innocent Spouse Relief** on page 51.



More than one filing status may apply to you. Choose the one that will give you the lowest tax. If you are not sure about your filing

status, use TeleTax topic 353 (see page 10) or see **Pub. 501.** 

# Exemptions

You usually can deduct \$2,750 on line 38 for each exemption you can take.

# Line 6b

#### Spouse

Check the box on line 6b if you file either (1) a joint return, or (2) a separate return and your spouse had no income and is not filing a return. However, **do not** check the

box if your spouse can be claimed as a dependent on another person's return.

### Line 6c

#### **Dependents**

You can take an exemption for each of your dependents. The following is a brief description of the five tests that must be met for a person to qualify as your dependent. If you have more than six dependents, attach a statement to your return with the required information.

Relationship Test. The person must be either your relative or have lived in your home as a family member all year. If the person is not your relative, the relationship must not violate local law.

Joint Return Test. If the person is married, he or she cannot file a joint return. But the person can file a joint return if the return is filed only as a claim for refund and no tax liability would exist for either spouse if they had filed separate returns.

Citizen or Resident Test. The person must be a U.S. citizen or resident alien, or a resident of Canada or Mexico. There is an exception for certain adopted children. To find out who is a resident alien, use TeleTax topic 851 (see page 10) or see **Pub. 519.** 

Income Test. The person's gross income must be less than \$2,750. But your child's gross income can be \$2,750 or more if he or she was either under age 19 at the end of 1999 or under age 24 at the end of 1999 and was a student.

Support Test. You must have provided over half of the person's total support in 1999. But there are two exceptions to this test: one for children of divorced or separated parents and one for persons supported by two or more taxpayers.



For more details about the tests, including any exceptions that apply, see Pub. 501.

#### Line 6c, Column (2)

You must enter each dependent's social security number (SSN). If you do not enter the correct SSN, at the time we process your return, we may disallow the exemption claimed for the dependent and reduce or disallow any other tax benefits (such as the child tax credit and the earned income credit) based on the dependent.



For details on how your dependent can get an SSN, see page 18. If your dependent will not have a number by April 17, 2000, see What if You Cannot File on Time? on page 14.

If your dependent child was born and died in 1999 and you do not have an SSN for the child, you may attach a copy of the child's birth certificate instead and enter "DIED" in column (2).

Adoption Taxpaver Identification Numbers (ATINs). If you have a dependent who was placed with you by an authorized placement agency and you do not know his or her SSN, you must get an ATIN for the dependent from the IRS. See Form W-7A for details.

#### Line 6c, Column (4)

Check the box in this column if your dependent is a qualifying child for the child tax credit (defined below). If you have at least one qualifying child, you may be able to take the child tax credit on line 43.

Qualifying Child for Child Tax Credit. A qualifying child for purposes of the child tax credit is a child who:

• Is claimed as your dependent on line 6c, and

• Was under age 17 at the end of 1999, and

• Is your son, daughter, adopted child, grandchild, stepchild, or foster child, and

• Is a United States citizen or resident alien.

Note. The above requirements are not the same as the requirements to be a qualifying child for the earned income credit.

A child placed with you by an authorized placement agency for legal adoption is an adopted child even if the adoption is not final.

A grandchild is any descendant of your son, daughter, or adopted child and includes your great-grandchild, great-greatgrandchild, etc.

A foster child is any child you cared for as your own child and who lived with you for all of 1999. A child who was born or died in 1999 is considered to have lived with you for all of 1999 if your home was the child's home for the entire time he or she was alive during 1999.

#### Children Who Did Not Live With You Due to Divorce or Separation

If you are claiming a child who did not live with you under the rules in Pub. 501 for children of divorced or separated parents, attach Form 8332 or similar statement to your return. But see Exception below. If your divorce decree or separation agreement went into effect after 1984 and it states you can claim the child as your dependent without regard to any condition, such as payment of support, you may attach a copy of the following pages from the decree or agreement instead.

1. Cover page (put the other parent's SSN on that page),

2. The page that states you can claim the child as your dependent, and

3. Signature page with the other parent's signature and date of agreement.

Note. You must attach the required information even if you filed it in an earlier year.

**Exception.** You do not have to attach Form 8332 or similar statement if your divorce decree or written separation agreement went into effect before 1985 and it states that you can claim the child as your dependent.

#### Other Dependent Children

Include the total number of children who did not live with you for reasons other than divorce or separation on the line labeled "Dependents on 6c not entered above." Include dependent children who lived in Canada or Mexico during 1999.

# Income

#### **Foreign-Source Income**

You must report unearned income, such as interest, dividends, and pensions, from sources outside the United States unless exempt by law or a tax treaty. You must also report earned income, such as wages and tips, from sources outside the United States.

If you worked abroad, you may be able to exclude part or all of your earned income. For details, see Pub. 54 and Form 2555 or 2555-EZ.

#### **Community Property States**

Community property states are Arizona, California, Idaho, Louisiana, Nevada, New Mexico, Texas, Washington, and Wisconsin. If you and your spouse lived in a community property state, you must usually

follow state law to determine what is community income and what is separate income. For details, see **Pub. 555.** 

#### Rounding Off to Whole Dollars

To round off cents to the nearest whole dollar on your forms and schedules, drop amounts under 50 cents and increase amounts from 50 to 99 cents to the next dollar. If you do round off, do so for all amounts. But if you have to add two or more amounts to figure the amount to enter on a line, include cents when adding and only round off the total.

### Line 7

#### Wages, Salaries, Tips, etc.

Enter the total of your wages, salaries, tips, etc. If a joint return, also include your spouse's income. For most people, the amount to enter on this line should be shown in box 1 of their **Form(s) W-2.** But the following types of income must also be included in the total on line 7.

• Wages received as a **household employee** for which you did not receive a W-2 form because your employer paid you less than \$1,100 in 1999. Also, enter "HSH" and the amount not reported on a W-2 form on the dotted line next to line 7.

• **Tip income** you did not report to your employer. Also include **allocated tips** shown on your W-2 form(s) unless you can prove that you received less. Allocated tips should be shown in box 8 of your W-2 form(s). They are not included as income in box 1. See **Pub. 531** for more details.



You may owe social security and Medicare tax on unreported or allocated tips. See the instructions for line 52 on page 36.

• Dependent care benefits, which should be shown in box 10 of your W-2 form(s). But first complete Form 2441 to see if you may exclude part or all of the benefits.

• Employer-provided adoption benefits, which should be shown in box 13 of your W-2 form(s) with code **T**. But first complete Form 8839 to see if you may exclude part or all of the benefits.

• Scholarship and fellowship grants not reported on a W-2 form. Also, enter "SCH" and the amount on the dotted line next to line 7. Exception. If you were a degree candidate, include on line 7 only the amounts you used for expenses other than tuition and course-related expenses. For example, amounts used for room, board, and travel must be reported on line 7.

• Excess salary deferrals. The amount deferred should be shown in box 13 of your W-2 form and the "Deferred compensation" box in box 15 should be checked. If the total amount you (or your spouse if filing jointly) deferred for 1999 under all plans was more than \$10,000, include the excess on line 7. But a different limit may apply if amounts were deferred under a tax-sheltered annuity plan or an eligible plan of a state or local government or tax-exempt organization. See **Pub. 575** for details.



You may **not** deduct the amount deferred. It is not included as income in box 1 of your W-2 form.

• Disability pensions shown on Form 1099-R if you have not reached the minimum retirement age set by your employer. Disability pensions received after you reach that age and other pensions shown on Form 1099-R (other than payments from an IRA\*) are reported on lines 16a and 16b. Payments from an IRA are reported on lines 15a and 15b.

• Corrective distributions shown on Form 1099-R of (1) excess salary deferrals plus earnings and (2) excess contributions plus earnings to a retirement plan. But do not include distributions from an IRA\* on line 7. Instead, report them on lines 15a and 15b.

\*This includes a Roth, SEP, SIMPLE, or education IRA.

#### Were You a Statutory Employee?

If you were, the "Statutory employee" box in box 15 of your W-2 form should be checked. Statutory employees include fulltime life insurance salespeople, certain agent or commission drivers and traveling salespeople, and certain homeworkers. If you have related business expenses to deduct, report the amount shown in box 1 of your W-2 form on **Schedule C** or **C-EZ** along with your expenses.

#### Missing or Incorrect Form W-2?

If you do not get a W-2 form from your employer by January 31, 2000, use TeleTax topic 154 (see page 10) to find out what to do. Even if you do not get a Form W-2, you must still report your earnings on line 7. If you lose your Form W-2 or it is incorrect, ask your employer for a new one.

### Line 8a

#### **Taxable Interest**

Each payer should send you a Form **1099-INT** or Form **1099-OID**. Report all of your taxable interest income on line 8a. But you must fill in and attach Schedule B if the total is over \$400 or any of the other conditions listed at the beginning of the Schedule B instructions (see page B-1) apply to you.

Interest credited in 1999 on deposits that you could not withdraw because of the bankruptcy or insolvency of the financial institution may not have to be included in your 1999 income. For details, see **Pub. 550**.



If you get a 1999 Form 1099-INT for U.S. savings bond interest that includes amounts you reported before 1999, see Pub. 550.

# Line 8b

#### Tax-Exempt Interest

If you received any tax-exempt interest, such as from municipal bonds, report it on line 8b. Include any exempt-interest dividends from a mutual fund or other regulated investment company. **Do not** include interest earned on your IRA.

# Line 9

#### **Ordinary Dividends**

Each payer should send you a **Form 1099-DIV.** Report your total ordinary dividends on line 9. But you must fill in and attach **Schedule B** if your total ordinary dividends are over \$400 or you received, as a nominee, dividends that actually belong to someone else.

#### **Capital Gain Distributions**

If you received any capital gain distributions, see the instructions for line 13 on page 22.

#### Nontaxable Distributions

Some distributions are nontaxable because they are a return of your cost. They will not be taxed until you recover your cost. You must reduce your cost (or other basis) by these distributions. After you get back all of your cost (or other basis), you must report these distributions as capital gains on **Schedule D.** For details, see **Pub. 550.** 



Dividends on insurance policies are a partial return of the premiums you paid. Do not report them as dividends. Include them in income only if they exceed the total of

all net premiums you paid for the contract.

#### Line 10

#### Taxable Refunds, Credits, or Offsets of State and Local **Income Taxes**



None of your refund is taxable if, in the year you paid the tax, you did not itemize deductions.

If you received a refund, credit, or offset of state or local income taxes in 1999, you may receive a Form 1099-G. If you chose to apply part or all of the refund to your 1999 estimated state or local income tax, the amount applied is treated as received in 1999. If the refund was for a tax you paid in 1998 and you itemized deductions for 1998, use the worksheet below to see if any of your refund is taxable.

Exceptions. See Recoveries in Pub. 525 instead of using the worksheet below if any of the following apply.

• You received a refund in 1999 that is for a tax year other than 1998.

• You received a refund other than an income tax refund, such as a real property tax refund, in 1999 of an amount deducted or credit claimed in an earlier year.

• Your 1998 taxable income was less than zero.

• You made your last payment of 1998 estimated state or local income tax in 1999.

• You owed alternative minimum tax in 1998.

• You could not deduct the full amount of credits you were entitled to in 1998 because the total credits exceeded the tax shown on your 1998 Form 1040, line 40.

• You could be claimed as a dependent by someone else in 1998.

Also, see Tax Benefit Rule in Pub. 525 instead of using the worksheet below if all three of the following apply.

1. You had to use the Itemized Deductions Worksheet in the 1998 Schedule A instructions because your 1998 adjusted gross income was over: \$124,500 if single, married filing jointly, head of household, or qualifying widow(er); \$62,250 if married filing separately.

2. You could not deduct all of the amount on line 1 of the 1998 Itemized Deductions Worksheet.

3. The amount on line 8 of that 1998 worksheet would be more than the amount on line 4 of that worksheet if the amount on line 4 were reduced by 80% of the refund you received in 1999.

#### Line 11

#### **Alimony Received**

Enter amounts received as alimony or separate maintenance. You must let the person who made the payments know your social security number. If you do not, you may have to pay a \$50 penalty. For more details, use TeleTax topic 406 (see page 10) or see Pub. 504.

### Line 12

#### Business Income or (Loss)

If you operated a business or practiced your profession as a sole proprietor, report your income and expenses on Schedule C or C-EZ.

Sta	te and Local Income Tax Refund Worksheet—Line 10	Keep for Your Records	
	Enter the income tax refund from <b>Form(s) 1099-G</b> (or similar statement). But <b>do</b> amount on your 1998 Schedule A (Form 1040), line 5	· · · · · · · · · · · 1	
	<b>Note.</b> If the filing status on your 1998 Form 1040 was married filing separately and your spouse itemized deductions in 1998, skip lines 3, 4, and 5, and enter the amount from line 2 on line 6.		
	Enter the amount shown below for the filing status claimed on your <b>1998</b> Form 1040. • Single—\$4,250 • Married filing jointly or qualifying widow(er)—\$7,100 • Married filing separately—\$3,550 • Head of household—\$6,250 Did you fill in line 35a on your 1998 Form 1040?		
	<ul> <li>No. Enter -0</li> <li>Yes. Multiply the number on line 35a of your 1998 Form 1040 by: \$850 if your 1998 filing status was married filing jointly or separately or qualifying widow(er); \$1,050 if your 1998 filing status was single or head of household</li> </ul>		
5.	Add lines 3 and 4	5	
6.	Subtract line 5 from line 2. If zero or less, enter -0		
7.	Taxable part of your refund.       Enter the smaller of line 1 or line 6 her         line 10       .       .       .       .       .       .       .		

Need more information or forms? See page 7.

### Line 13

#### Capital Gain or (Loss)

If you had a capital gain or loss, including any **capital gain distributions** from a mutual fund, you **must** complete and attach **Schedule D.** 

**Exception.** You do not have to file Schedule D if **all three** of the following apply.

1. The only amounts you have to report on Schedule D are capital gain distributions from box 2a of **Forms 1099-DIV** or substitute statements.

**2.** None of the Forms 1099-DIV or substitute statements have an amount in box 2b (28% rate gain), box 2c (unrecaptured section 1250 gain), or box 2d (section 1202 gain).

**3.** If you are filing **Form 4952** (relating to investment interest expense deduction), the amount on line 4e of that form is not more than zero.

If all three of the above apply, enter your capital gain distributions on line 13 and check the box on that line. Also, be sure you use the **Capital Gain Tax Worksheet** on page 32 to figure your tax.

### Line 14

#### Other Gains or (Losses)

If you sold or exchanged assets used in a trade or business, see the Instructions for **Form 4797.** 

### Lines 15a and 15b

#### **IRA Distributions**

**Note.** If you converted part or all of an IRA to a Roth IRA in 1998 and you chose to report the taxable amount over 4 years, see **1998 Roth IRA Conversions** on this page.

You should receive a **Form 1099-R** showing the amount of the distribution from your individual retirement arrangement (IRA). Unless otherwise noted in the line 15a and 15b instructions, an IRA includes a traditional IRA, Roth IRA, education (Ed) IRA, simplified employee pension (SEP) IRA, and a savings incentive match plan for employees (SIMPLE) IRA. Leave line 15a blank and enter the total distribution on line 15b.

**Exception. Do not** enter your total IRA distribution on line 15b if **any** of the following apply.

1. You made nondeductible contributions to any of your traditional or SEP IRAs for 1999 or an earlier year. Instead, use Form 8606 to figure the amount to enter on line 15b; enter the total distribution on line 15a. If you made nondeductible contributions to these IRAs for 1999, also see Pub. 590.

**2.** You converted part or all of a traditional, SEP, or SIMPLE IRA to a Roth IRA in 1999. Instead, use Form 8606 to figure the amount to enter on line 15b; enter the total distribution on line 15a.

**3.** You made an excess contribution in 1999 to your IRA and withdrew it during the period of January 1, 2000, through April 17, 2000. Enter the total distribution on line 15a and the taxable part (the earnings) on line 15b.

**4.** You received a distribution from an Ed or Roth IRA and the total distribution was not rolled over into another IRA of the same type. Instead, use Form 8606 to figure the amount to enter on line 15b; enter the total distribution on line 15a.

**5.** You rolled your IRA distribution over into another IRA of the same type (for example, from one traditional IRA to another traditional IRA). Enter the total distribution on line 15a and put "Rollover" next to line 15b. If the total on line 15a was rolled over, enter zero on line 15b. If the total was not rolled over, enter the part not rolled over on line 15b. But if item **1** above also applies, use Form 8606 to figure the taxable part.

If you rolled over the distribution (**a**) in 2000 or (**b**) from a conduit IRA into a qualified plan, attach a statement explaining what you did.



You may have to pay an additional tax if (1) you received an early distribution from your IRA and the total distribution was not

rolled over, or (2) you were born before July 1, 1928, and received less than the minimum required distribution. See the instructions for line 53 that begin on page 36 for details.

**1998 Roth IRA Conversions.** If you converted an IRA to a Roth IRA in 1998 and you chose to report the taxable amount over 4 years, leave line 15a blank and enter on line 15b the amount from your **1998 Form 8606,** line 17. **But** you may have to enter a different amount on line 15b if **either** of the following applies.

• You received a distribution from a Roth IRA in 1998 or the owner of the Roth IRA died in 1999. See **Pub. 590** to figure the amount to enter on line 15b.

• You received a distribution from a Roth IRA in 1999. Use Form 8606 to figure the amount to enter on line 15b.

**Note.** If you received a distribution from another type of IRA, figure the taxable amount of the distribution and enter the total of the taxable amounts on line 15b.

# Lines 16a and 16b

#### **Pensions and Annuities**

You should receive a **Form 1099-R** showing the amount of your pension and annuity payments. See page 24 for details on rollovers and lump-sum distributions. **Do not** include the following payments on lines 16a and 16b. Instead, report them on line 7.

• Disability pensions received before you reach the minimum retirement age set by your employer.

• Corrective distributions of excess salary deferrals or excess contributions to retirement plans.



Attach Form(s) 1099-R to Form 1040 if any Federal income tax was withheld.

# Fully Taxable Pensions and Annuities

If your pension or annuity is fully taxable, enter it on line 16b; **do not** make an entry on line 16a. Your payments are fully taxable if **either** of the following applies:

• You did not contribute to the cost (see page 24) of your pension or annuity, or

• You got your entire cost back tax free before 1999.

Fully taxable pensions and annuities also include military retirement pay shown on Form 1099-R. For details on military disability pensions, see **Pub. 525.** If you received a **Form RRB-1099-R**, see **Pub. 575** to find out how to report your benefits.

#### Partially Taxable Pensions and Annuities

If your pension or annuity is partially taxable and your Form 1099-R does not show the taxable part, you must use the General Rule to figure the taxable part. The General Rule is explained in **Pub. 939.** However, if your annuity starting date (defined on page 23) was **after** July 1, 1986, you may be able to use the Simplified Method explained on page 23. But if your annuity starting date was **after** November 18, 1996, and items **1**, **2**, and **3** under **Simplified Method** apply,

you **must** use the Simplified Method to figure the taxable part.

You can ask the IRS to figure the taxable part for you for an \$80 fee. For details, see Pub. 939.

If your Form 1099-R shows a taxable amount, you may report that amount on line 16b. But you may be able to report a lower taxable amount by using the General Rule or the Simplified Method.

Once you have figured the taxable part of your pension or annuity, enter that amount on line 16b and the total on line 16a.

Simplified Method Worksheet—Lines 16a and 16b

#### Annuity Starting Date

Your annuity starting date is the later of the first day of the first period for which you received a payment, or the date the plan's obligations became fixed.

#### **Simplified Method**

If your annuity starting date (defined earlier) was **after** July 1, 1986, and **all three** of the following apply, you can use this simpler method. But if your annuity starting date was **after** November 18, 1996, and **all three** of the following apply, you **must** use the Simplified Method.

1. The payments are for (a) your life or (b) your life and that of your beneficiary.

**2.** The payments are from a qualified employee plan, a qualified employee annuity, or a tax-sheltered annuity.

**3.** At the time the pension or annuity payments began, either you were under age 75 or the number of years of guaranteed payments was fewer than 5. See Pub. 575 for the definition of guaranteed payments.

If all three apply, use the worksheet below to figure the taxable part of your pension or annuity. For more details on the Simplified Method, see Pub. 575 or **Pub. 721** for U.S. Civil Service retirement.

(Continued on page 24)

#### Keep for Your Records

	•			1 0		
Er	ote. If you had more than one partially taxable pen nter the total of the taxable parts on Form 1040, line 1999 on Form 1040, line 16a.					
	Enter the total pension or annuity payments rec line 16a					
2.		Enter your cost in the plan at the annuity starting date plus any death benefit exclusion (see page 24)				
3.	Enter the appropriate number from <b>Table 1</b> below was <b>after</b> 1997 <b>and</b> the payments are for your enter the appropriate number from <b>Table 2</b> below	life and that of your beneficiary,	3			
4.	Divide line 2 by the number on line 3		4			
5.	Multiply line 4 by the number of months for which If your annuity starting date was <b>before</b> 1987, s amount on line 8. Otherwise, go to line 6	h this year's payments were made. kip lines 6 and 7 and enter this	5			
6.	Enter the amount, if any, recovered tax free in ye		6			
8.	Enter the <b>smaller</b> of line 5 or line 7			8		
9.	<b>Taxable amount.</b> Subtract line 8 from line 1. Entron Form 1040, line 16b. If your Form 1099-R shof the amount from Form 1099-R					
	TA					
	AND your annuity starting date was—					
				November 18, 1996, on line 3		
	55 or under	300		360		
	56-60	260		310		
	61–65	240		260		
	66–70	170		210		
	71 or older	120		160		
	ТА	BLE 2 FOR LINE 3 ABOVE				
	IF the combined ages at annuity starting date					
	(see page 24) were					
	110 or under 410					
	111–120 360					
	121–130					
	131–140					
	141 or older		210			



If you received U.S. Civil Service retirement benefits and you chose the lump-sum credit option, use the worksheet in Pub.

721. **Do not** use the worksheet on page 23.

# Age (or Combined Ages) at Annuity Starting Date

If you are the retiree, use your age on the annuity starting date. If you are the survivor of a retiree, use the retiree's age on his or her annuity starting date. **But** if your annuity starting date was after 1997 and the payments are for your life and that of your beneficiary, use your combined ages on the annuity starting date.

If you are the beneficiary of an employee who died, see Pub. 575. If there is more than one beneficiary, see Pub. 575 or Pub. 721 to figure each beneficiary's taxable amount.

#### **Changing Methods**

If your annuity starting date was **after** July 1, 1986, and **before** November 19, 1996, you may be able to change from the General Rule to the Simplified Method (or the other way around). For details, see Pub. 575 or Pub. 721.

#### Cost

Your cost is generally your net investment in the plan as of the annuity starting date. It should be shown in box 9b of Form 1099-R for the first year you received payments from the plan.

Death Benefit Exclusion. If you are the beneficiary of a deceased employee or former employee who died before August 21, 1996, amounts paid to you by, or on behalf of, an employer because of the death of the employee may qualify for a death benefit exclusion of up to \$5,000. If you are entitled to this exclusion, add it to the amount you enter on line 2 of the worksheet on page 23. Do this even if the Form 1099-R shows a taxable amount. The payer of the annuity cannot add the death benefit exclusion to your cost when figuring the taxable amount. Special rules apply if you are the survivor under a joint and survivor's annuity. For details, see Pub. 939.

#### Rollovers

A rollover is a tax-free distribution of cash or other assets from one retirement plan that is contributed to another plan. Use lines 16a and 16b to report a rollover, including a direct rollover, from one qualified employer's plan to another or to an IRA or SEP.

Enter on line 16a the total distribution before income tax or other deductions were

withheld. This amount should be shown in box 1 of **Form 1099-R.** From the total on line 16a, subtract any contributions (usually shown in box 5) that were taxable to you when made. From that result, subtract the amount that was rolled over either directly or within 60 days of receiving the distribution. Enter the remaining amount, even if zero, on line 16b. Also, put "Rollover" next to line 16b.

Special rules apply to partial rollovers of property. For more details on rollovers, including distributions under qualified domestic relations orders, see Pub. 575.

#### **Lump-Sum Distributions**

If you received a lump-sum distribution from a profit-sharing or retirement plan, your Form 1099-R should have the "Total distribution" box in box 2b checked. You may owe an additional tax if you received an early distribution from a qualified retirement plan and the total amount was not rolled over. For details, see the instructions for line 53 that begin on page 36.

Enter the total distribution on line 16a and the taxable part on line 16b.



You may be able to pay less tax on the distribution if you were at least age  $59\frac{1}{2}$  on the date of the distribution, you meet certain

other conditions, and you choose to use **Form 4972** to figure the tax on any part of the distribution. You may also be able to use Form 4972 if you are the beneficiary of a deceased employee who was either age  $59\frac{1}{2}$  or older on the date of death or was born before 1936. For details, see Form 4972.

# Line 19

#### Unemployment Compensation

You should receive a **Form 1099-G** showing the total unemployment compensation paid to you in 1999.

If you received an overpayment of unemployment compensation in 1999 and you repaid any of it in 1999, subtract the amount you repaid from the total amount you received. Enter the result on line 19. Also, enter "Repaid" and the amount you repaid on the dotted line next to line 19. If, in 1999, you repaid unemployment compensation that you included in gross income in an earlier year, you may deduct the amount repaid on Schedule A, line 22. But if you repaid more than \$3,000, see **Repayments** in **Pub. 525** for details on how to report the repayment.

#### Lines 20a and 20b

#### **Social Security Benefits**

You should receive a **Form SSA-1099** showing in box 3 the total social security benefits paid to you. Box 4 will show the amount of any benefits you repaid in 1999. If you received railroad retirement benefits treated as social security, you should receive a **Form RRB-1099.** 

Use the worksheet on page 25 to see if any of your benefits are taxable.

**Exceptions. Do not** use the worksheet on page 25 if **any** of the following apply.

• You made contributions to a traditional IRA for 1999 and you were covered by a retirement plan at work or through self-employment. Instead, use the worksheets in **Pub. 590** to see if any of your social security benefits are taxable and to figure your IRA deduction.

• You repaid any benefits in 1999 and your total repayments (box 4) were more than your total benefits for 1999 (box 3). **None** of your benefits are taxable for 1999. In addition, you may be able to take an itemized deduction for part of the excess repayments if they were for benefits you included in gross income in an earlier year. For more details, see **Pub. 915.** 

• You file Form 2555, 2555-EZ, 4563, or 8815, or you exclude employer-provided adoption benefits or income from sources within Puerto Rico. Instead, use the work-sheet in Pub. 915.

### Line 21

#### Other Income

Use this line to report any other income not reported on your return or other schedules. See examples that begin on page 25. List the type and amount of income. If necessary, show the required information on an attached statement. For more details, see **Miscellaneous Taxable Income** in **Pub. 525.** 



**Do not** report any nontaxable income on line 21, such as child support; money or property that was inherited, willed to you, or

received as a gift; or life insurance proceeds received because of a person's death.

**Do not** report on this line any income from **self-employment** or fees received as a notary public. Instead, you **must** use Schedule C, C-EZ, or F, even if you do not have any business expenses.

Examples of **income to report** on line 21 are:

• Prizes and awards.

• Gambling winnings, including lotteries, raffles, etc. For details on gambling losses, see the instructions for Schedule A, line 27, on page A-6.

• Jury duty fees. Also, see the instructions for line 32 on page 29.

• Alaska Permanent Fund dividends.

• Qualified state tuition program earnings.

• Reimbursements or other amounts received for items deducted in an earlier year, such as medical expenses, real estate taxes, or home mortgage interest. See **Recoveries** in Pub. 525 for details on how to figure the amount to report.

(Continued on page 26)

Social Security Benefits Worksheet—Lines 20a and 20b	Keep for Your Records
<ul> <li>Before you begin: √ Complete Form 1040, lines 21, 23, and 25 through 31a, if they apply to √ Figure any amount to be entered on the dotted line next to line 32 (see p √ If you are married filing separately and you lived apart from your spour of 1999, enter "D" to the left of line 20a.</li> <li>✓ Be sure you have read the Exceptions on page 24 to see if you must us publication instead of this worksheet to find out if any of your benefits a</li> </ul>	page 29).
<ol> <li>Enter the total amount from box 5 of all your Forms SSA-1099 and RRB-1099 1.</li> <li>Is the amount on line 1 more than zero?</li> </ol>	
<ul> <li>No. (STOP) None of your social security benefits are taxable.</li> <li>Yes. Enter one-half of line 1</li></ul>	2 3
<ul> <li>4. Enter the amount, if any, from Form 1040, line 8b</li> <li>5. Add lines 2, 3, and 4</li> <li>6. Add the amounts on Form 1040, lines 23, and 25 through 31a, and any amount you entered on the dotted line next to line 32</li> </ul>	4 5 6
<ul> <li>7. Subtract line 6 from line 5</li></ul>	7 8
<ul> <li>9. Is the amount on line 8 less than the amount on line 7?</li> <li>No. STOP None of your social security benefits are taxable. You do not have to enter any amounts on lines 20a or 20b of Form 1040. But if you are married filing separately and you lived apart from your spouse for all of 1999, enter -0- on line 20b. Be sure you entered "D" to the left of line 20a.</li> </ul>	
<ul> <li>Yes. Subtract line 8 from line 7</li></ul>	9
separately and you lived with your spouse at any time in 1999.       .       .       .       . <b>11.</b> Subtract line 10 from line 9. If zero or less, enter -0       .       .       .       .       . <b>12.</b> Enter the smaller of line 9 or line 10       .       .       .       .       .       .	10.
13. Enter one-half of line 12	13.
16. Add lines 14 and 15	16.         17.         18.
<ul> <li>Enter the amount from line 1 above on Form 1040, line 20a.</li> <li>Enter the amount from line 18 above on Form 1040, line 20b.</li> </ul>	

If part of your benefits are taxable for 1999 **and** they include benefits paid in 1999 that were for an earlier year, you may be able to reduce the taxable amount. See Pub. 915 for details.

• Income from the rental of personal property if you engaged in the rental for profit but were not in the business of renting such property. Also, see the instructions for line 32 on page 29.

• Income from an activity not engaged in for profit. See **Pub. 535.** 

• Loss on certain corrective distributions of excess deferrals. See **Pub. 575.** 

# Adjusted Gross Income

### Line 23

#### **IRA** Deduction



If you made any nondeductible contributions to a traditional IRA for 1999, you must report them on **Form 8606.** 

If you made contributions to a traditional individual retirement arrangement (IRA) for 1999, you may be able to take an IRA deduction. But you, or your spouse if filing a joint return, must have had earned income to do so. For IRA purposes, earned income includes certain alimony received. See **Pub. 590** for details. You should receive a statement by May 31, 2000, that shows all contributions to your traditional IRA for 1999.

Use the worksheet on page 27 to figure the amount, if any, of your IRA deduction. **But read the following list before you fill in the worksheet.** 

• If you were age 70<sup>1/2</sup> or older at the end of 1999, you **cannot** deduct any contributions made to your traditional IRA for 1999 or treat them as nondeductible contributions.

• You **cannot** deduct contributions to a Roth IRA or an education IRA.



If you made contributions to both a traditional IRA and a Roth IRA for 1999, **do not** use the work-sheet on page 27. Instead, use the

worksheet in **Pub. 590** to figure the amount, if any, of your IRA deduction.

• You **cannot** deduct contributions to a 401(k) plan, SIMPLE plan, or the Federal Thrift Savings Plan. These amounts are not included as income in box 1 of your W-2 form.

• If you made contributions to your IRA in 1999 that you deducted for 1998, **do not** include them in the worksheet.

• If you received a distribution from a nonqualified deferred compensation plan or section 457 plan that is included in box 1 of your W-2 form, do not include that distribution on line 8 of the worksheet. The distribution should be shown in box 11 of your W-2 form.

• You must file a joint return to deduct contributions to your spouse's IRA. Enter the total IRA deduction for you and your spouse on line 23.

• Do not include rollover contributions in figuring your deduction. Instead, see the instructions for lines 15a and 15b on page 22.

• Do not include trustee's fees that were billed separately and paid by you for your IRA. These fees can be deducted only as an itemized deduction on Schedule A.

• If the total of your IRA deduction on Form 1040 plus any nondeductible contribution to your traditional IRAs shown on Form 8606 is less than your total traditional IRA contributions for 1999, see Pub. 590 for special rules.



By April 1 of the year after the year in which you turn age  $70\frac{1}{2}$ , you must start taking minimum

required distributions from your traditional IRA. If you do not, you may have to pay a 50% additional tax on the amount that should have been distributed. For details, including how to figure the minimum required distribution, see Pub. 590.

# Were You Covered by a Retirement Plan?

If you were covered by a retirement plan (qualified pension, profit-sharing (including 401(k)), annuity, Keogh, SEP, SIMPLE, etc.) at work or through self-employment, your IRA deduction may be reduced or eliminated. But you can still make contributions to an IRA even if you cannot deduct them. In any case, the income earned on your IRA contributions is not taxed until it is paid to you.

The "Pension plan" box in box 15 of your W-2 form should be checked if you were covered by a plan at work even if you were not vested in the plan. You are also covered by a plan if you were self-employed and had a Keogh, SEP, or SIMPLE retirement plan.

If you were covered by a retirement plan and you file **Form 2555, 2555-EZ**, or **8815**, or you exclude employer-provided adoption benefits, see Pub. 590 to figure the amount, if any, of your IRA deduction.

Married Persons Filing Separately. If you were not covered by a retirement plan but your spouse was, you are considered cov-

ered by a plan unless you **lived apart** from your spouse for all of 1999.

#### Line 24

#### Student Loan Interest Deduction

Use the worksheet on page 28 to figure your student loan interest deduction if **all five** of the following apply.

**1.** You paid interest in 1999 on a qualified student loan (see below).

**2.** At least part of the interest paid in 1999 was paid during the first 60 months that interest payments were required to be made. See **Example** below.

**3.** Your filing status is any status **except** married filing separately.

**4.** Your modified adjusted gross income (AGI) is less than: \$55,000 if single, head of household, or qualifying widow(er); \$75,000 if married filing jointly. Most people can use lines 3 through 5 of the worksheet on page 28 to figure their modified AGI.

**5.** You are not claimed as a dependent on someone's (such as your parent's) 1999 tax return.

**Example.** You took out a qualified student loan in 1992 while in college. You had 6 years to repay the loan and your first monthly payment was due July 1994, after you graduated. You made a payment every month as required. If you meet items **3** through **5** listed above, you may use only the interest you paid for January through June 1999 to figure your deduction. June is the end of the 60-month period (July 1994–June 1999).

Qualified Student Loan. This is any loan you took out to pay the qualified higher education expenses for yourself, your spouse, or anyone who was your dependent when the loan was taken out. The person for whom the expenses were paid must have been an eligible student (see page 27). However, a loan is not a qualified student loan if (1) any of the proceeds were used for other purposes or (2) the loan was from either a related person or a person who borrowed the proceeds under a qualified employer plan or a contract purchased under such a plan. To find out who is a related person, see **Pub.** 970.

Qualified higher education expenses generally include tuition, fees, room and board, and related expenses such as books and supplies. The expenses must be for education in a degree, certificate, or similar program at an eligible educational institu-

Keep for Your Records

tion. An eligible educational institution includes most colleges, universities, and certain vocational schools. You must reduce the expenses by the following nontaxable benefits.

• Employer-provided educational assistance benefits that are not included in box 1 of your W-2 form(s).

• Excludable U.S. series EE and I savings bond interest from **Form 8815**.

• Qualified distributions from an education IRA.

• Any scholarship, educational assistance allowance, or other payment (but **not** gifts, inheritances, etc.) excluded from income.

For more details on these expenses, see Pub. 970.

An eligible student is a person who:

• Was enrolled in a degree, certificate, or other program (including a program of study abroad that was approved for credit by the institution at which the student was enrolled) leading to a recognized educational credential at an eligible educational institution, **and** 

Before you begin: √ Complete Form 1040, lines 25 through 31a, if they apply to you. ✓ Figure any amount to be entered on the dotted line next to line 32 (see page 2) ✓ Be sure you have read the list on page 26.		29).	
		Your IRA	Spouse's IRA
1a.	Were you covered by a retirement plan (see page 26)?		
	If married filing jointly, was your spouse covered by a retirement plan?		1b. 🗌 Yes 🗌 No
	<b>Next.</b> If you checked "No" on line 1a, and, if married filing jointly, "No" on line 1b, skip lines 2–6, enter \$2,000 on line 7a (and 7b if applicable), and go to line 8. Otherwise, go to line 2.		
	Enter the amount shown below for your filing status.		
	<ul> <li>Single, head of household, or married filing separately and you lived apart from your spouse for all of 1999, enter \$41,000</li> </ul>		
	• Qualifying widow(er), enter \$61,000		
	• Married filing jointly, enter \$61,000 in both columns. But if you checked "No" on either line 1a or 1b, enter \$160,000 for the person who was not covered by a plan	2a	2b
	• Married filing separately and you lived with your spouse at any time in 1999, enter \$10,000		
3.	Enter the amount from Form 1040, line 22		
	Add amounts on Form 1040, lines 25 through 31a, and any		
	amount you entered on the dotted line next to line 32 4.		
	Subtract line 4 from line 3. Enter the result in both columns	5a	5b
6.	Is the amount on line 5 less than the amount on line 2?		
	<b>No.</b> None of your IRA contributions are deductible. For details on nondeductible IRA contributions, see Form 8606.		
	☐ Yes. Subtract line 5 from line 2 in each column. If the result is \$10,000 or more, enter \$2,000 on line 7 for that column	6a	6b
	Multiply lines 6a and 6b by 20% (.20). If the result is not a multiple of \$10, increase it to the next multiple of \$10 (for example, increase \$490.30 to \$500). If the result $\$$ 200, not an $\$$ 200, increase and an	7-	71-
	is \$200 or more, enter the result. But if it is less than \$200, enter \$200	7a	7b
	Enter your wages, and your spouse's if filing jointly, and other earned income from Form 1040, minus any deductions on Form		
	1040, lines 27 and 29. Do not reduce wages by any loss from self-employment		
	If married filing jointly and line 8 is less than \$4,000, stop here and see <b>Pub. 590</b> to figure your IRA deduction.		
	Enter traditional IRA contributions made, or that will be made by April 17, 2000, for 1999 to your IRA on line 9a and to your spouse's IRA on line 9b	9a	9b
10.	On line 10a, enter the <b>smallest</b> of line 7a, 8, or 9a. On line 10b, enter the <b>smallest</b> of line 7b, 8, or 9b. This is the most you can deduct. Add the amounts on lines 10a	< *** ·	
	and 10b and enter the total on Form 1040, line 23. Or, if you want, you may deduct a smaller amount and treat the rest as a nondeductible contribution (see Form 8606)	10a	10b.

#### **IRA Deduction Worksheet—Line 23**

Need more information or forms? See page 7.

• Carried at least half the normal fulltime workload for the course of study he or she was pursuing.

### Line 25

#### Medical Savings Account Deduction

If you made contributions to a medical savings account for 1999, you may be able to take this deduction. See **Form 8853.** 

# Line 26

#### Moving Expenses

If you moved in connection with your job or business or started a new job, you may be able to take this deduction. But your new workplace must be at least 50 miles farther from your old home than your old home was from your old workplace. If you had no former workplace, your new workplace must be at least 50 miles from your old home. Use TeleTax topic 455 (see page 10) or see **Form 3903.** 

#### Line 27

#### One-Half of Self-Employment Tax

If you were self-employed and owe self-employment tax, fill in **Schedule SE** to figure the amount of your deduction.

### Line 28

#### Self-Employed Health Insurance Deduction

You may be able to deduct part of the amount paid for health insurance for yourself, your spouse, and dependents if **either** of the following applies.

• You were self-employed and had a net profit for the year.

• You received wages in 1999 from an S corporation in which you were a more-than-2% shareholder. Health insurance benefits paid for you may be shown in box 14 of your W-2 form.

The insurance plan must be established under your business. But if you were also eligible to participate in any subsidized health plan maintained by your or your spouse's employer for any month or part of a month in 1999, amounts paid for health insurance coverage for that month cannot be used to figure the deduction. For example, if you were eligible to participate in a subsidized health plan maintained by your spouse's employer from September 30 through December 31, you cannot use amounts paid for health insurance coverage for September through December to figure your deduction. For more details, see Pub. 535.

If you qualify to take the deduction, use the worksheet on page 29 to figure the amount you can deduct.

**Exception.** Use Pub. 535 instead of the worksheet on page 29 to find out how to figure your deduction if **any** of the following apply.

• You had more than one source of income subject to self-employment tax.

• You file Form 2555 or 2555-EZ.

• You are using amounts paid for qualified long-term care insurance to figure the deduction.

#### Student Loan Interest Deduction Worksheet—Line 24

Be	<b>Refore you begin:</b> $$ Complete Form 1040, lines 25 through 31a, if they apply to you.	
	Figure any amount to be entered on the dotted line next to line 32 (see pag	ge 29).
	See the instructions for line 24 that begin on page 26.	. ,
CAU	If you are filing <b>Form 2555, 2555-EZ</b> , or <b>4563</b> , or you are excluding income from sources within H 3 and 4 below and see Pub. 970 to figure your modified AGI to enter on line 5 below.	Puerto Rico, skip lines
1.	Lenter the total interest you paid in 1999 on qualified student loans (defined on page 26). Do not include interest that was required to be paid after the first 60 months	1
2.	2. Enter the smaller of line 1 or \$1,500	2
3.	<b>3.</b> Enter the amount from Form 1040, line 22 <b>3.</b>	
4.	<ul> <li>I. Enter the total of the amounts from Form 1040, line 23, lines 25 through 31a, plus any amount you entered on the dotted line next to line 32 4</li> </ul>	
5.	5. Modified AGI. Subtract line 4 from line 3	
6.	6. Enter the amount shown below for your filing status.	
	• Single, head of household, or qualifying widow(er)—\$40,000	
	• Married filing jointly—\$60,000 6.	
7.	7. Is line 5 more than line 6?	
	$\square$ No. Skip lines 7 and 8, enter -0- on line 9, and go to line 10.	
	<b>Yes.</b> Subtract line 6 from line 5 7.	
8.	<b>3.</b> Divide line 7 by \$15,000. Enter the result as a decimal (rounded to at least three places). Do not enter more than "1.000"	8
9.	<b>0.</b> Multiply line 2 by line 8	9
10.	<b>b. Student loan interest deduction.</b> Subtract line 9 from line 2. Enter the result here and on Form 1040, line 24. <b>Do not</b> include this amount in figuring any other deduction on your return (such as on Schedule A, C, E, etc.)	10

Keep for Your Records

### Line 29

# Keogh and Self-Employed SEP and SIMPLE Plans

If you were self-employed or a partner, you may be able to take this deduction. See **Pub. 560.** 

#### Line 30

#### Penalty on Early Withdrawal of Savings

The **Form 1099-INT** or **Form 1099-OID** you received will show the amount of any penalty you were charged.

### Lines 31a and 31b

#### **Alimony Paid**

If you made payments to or for your spouse or former spouse under a divorce or separation instrument, you may be able to take this deduction. Use TeleTax topic 452 (see page 10) or see **Pub. 504.** 

#### Line 32

Include in the total on line 32 any of the following adjustments. To find out if you can take the deduction, see the form or publication indicated. On the dotted line next to line 32, enter the amount of your deduction and identify it as indicated.

• Performing-arts-related expenses (see **Form 2106** or **2106-EZ**). Identify as "QPA."

• Jury duty pay given to your employer (see **Pub. 525**). Identify as "Jury Pay."

• Deductible expenses related to income reported on line 21 from the rental of personal property engaged in for profit. Identify as "PPR."

• Reforestation amortization (see **Pub. 535**). Identify as "RFST."

• Repayment of supplemental unemployment benefits under the Trade Act of 1974 (see **Pub. 525**). Identify as "Sub-Pay TRA."

• Contributions to section 501(c)(18) pension plans (see **Pub. 575**). Identify as "501(c)(18)."

• Deduction for clean-fuel vehicles (see **Pub. 535**). Identify as "Clean-Fuel."

• Employee business expenses of feebasis state or local government officials (see **Form 2106** or **2106-EZ**). Identify as "FBO."

# Line 33

If line 33 is less than zero, you may have a net operating loss that you can carry to another tax year. See **Pub. 536**.

# Tax and Credits

### Line 35a

If you were age 65 or older or blind, check the appropriate boxes on line 35a. If you were married and checked the box on line 6b of Form 1040 and your spouse was age 65 or older or blind, also check the appropriate boxes for your spouse. Be sure to enter the total number of boxes checked.

#### Age

If you were age 65 or older on January 1, 2000, check the "65 or older" box on your 1999 return.

#### Blindness

If you were partially blind as of December 31, 1999, you must get a statement certified by your eye doctor or registered optometrist that:

• You cannot see better than 20/200 in your better eye with glasses or contact lenses, or

• Your field of vision is 20 degrees or less.

If your eye condition is not likely to improve beyond the conditions listed above, you can get a statement certified by your eye doctor or registered optometrist to this effect instead.

You must keep the statement for your records.

#### Self-Employed Health Insurance Deduction Worksheet—Line 28

Keep for Your Records

<b>Before you begin:</b> $$ Be sure you have read the <b>Exception</b> on page 28 to see if you can use the worksheet instead of Pub. 535 to figure your deduction. Complete Form 1040, line 29, if it applies to you.	his
1. Enter the total amount paid in 1999 for health insurance coverage established under your business for 1999 for you, your spouse, and dependents. But do not include amounts for any month you were eligible to participate in an employer-sponsored health plan	1
<b>2.</b> Multiply line 1 by 60% (.60)	2
<b>3.</b> Enter your net profit and any other earned income* from the business under which the insurance plan is established, minus any deductions you claim on Form 1040, lines 27 and 29	3
<b>4. Self-employed health insurance deduction.</b> Enter the <b>smaller</b> of line 2 or line 3 here and on Form 1040, line 28. <b>Do not</b> include this amount in figuring any medical expense deduction on Schedule A (Form 1040)	4
* Earned income includes net earnings and gains from the sale, transfer, or licensing of property you created. It does not in you were a more-than-2% shareholder in the S corporation under which the insurance plan is established, earned income is you	1 0 0

# Line 35b

If your spouse itemizes deductions on a separate return or if you were a dual-status alien, check the box on line 35b. But if you were a dual-status alien and you file a joint return with your spouse who was a U.S. citizen or resident at the end of 1999 and you and your spouse agree to be taxed on your combined worldwide income, **do not** check the box.

# Line 36

# Itemized Deductions or Standard Deduction

In most cases, your Federal income tax will be less if you take the **larger** of:

- Your itemized deductions, or
- Your standard deduction.



If you checked the box on **line 35b**, your standard deduction is zero.

#### **Itemized Deductions**

To figure your itemized deductions, fill in Schedule A.

#### Standard Deduction Chart for People Age 65 or Older or Blind—Line 36

If someone can claim you (or your spouse if married filing jointly) as a dependent, use the worksheet below instead. Do not use the number of exemptions from Enter the number from the box on line 35a of line 6d. Form 1040 . . . . . . . . . . . . THEN your standard AND the number in the IF your filing status is . . . box above is . . . deduction is . . . 1 \$5,350 Single 2 6,400 1 \$8,050 Married filing jointly 2 8,900 or 3 9,750 Qualifying widow(er) 4 10,600 1 \$4,450 2 5,300 Married filing separately 3 6,150 4 7,000 1 \$7.400 Head of household 2 8,450

#### Standard Deduction Worksheet for Dependents—Line 36

#### Keep for Your Records

l.	Add \$250 to your earned income*. Enter the total	1	
	Minimum standard deduction	2	700.00
	Enter the larger of line 1 or line 2	3	
I.	Enter the amount shown below for your filing status.		
	• Single—\$4,300		
	• Married filing separately—\$3,600		
	<ul> <li>Married filing separately—\$3,600</li> <li>Married filing jointly or qualifying widow(er)—\$7,200</li> <li>Head of household \$6,250</li> </ul>	4	
	• Head of household—\$6,350		
•	Standard deduction.		
a.	Enter the <b>smaller</b> of line 3 or line 4. If under 65 and not blind, <b>stop here</b> and enter this amount on Form 1040, line 36. <b>Otherwise</b> , go to line 5b	5a	
b.	If 65 or older or blind, multiply the number on Form 1040, line 35a, by: \$1,050 if single or head of household; \$850 if married filing jointly or separately or qualifying widow(er)	5b	
c	Add lines 5a and 5b. Enter the total here and on Form 1040, line 36	5c	

total of the amount(s) you reported on Form 1040, lines 7, 12, and 18, minus the amount, if any, on line 27.

#### **Standard Deduction**

Most people can find their standard deduction by looking at the instructions to the left of line 36 of Form 1040. But if you checked **any** box on **line 35a OR** you (or your spouse if filing jointly) can be claimed as a dependent, use the chart or worksheet on page 30 that applies to you to figure your standard deduction. Also, if you checked the box on **line 35b**, your standard deduction is zero, even if you were age 65 or older or blind.

# Electing To Itemize for State Tax or Other Purposes

If you itemize even though your itemized deductions are less than your standard deduction, enter "IE" next to line 36.

#### Line 39

**Taxable Income** 

#### If You Want, the IRS Will Figure Your Tax and Some of Your Credits

**Tax.** If you have paid too much, we will send you a refund. If you did not pay enough, we will send you a bill. For details, including who is eligible and what to do, see **Pub. 967.** 

**Credit for the Elderly or the Disabled.** If you can take this credit and you want us to figure it for you, see the Instructions for **Schedule R.** 

**Earned Income Credit (EIC).** Follow the steps that begin on page 38 to see if you can take this credit and, if you can, what to do if you want us to figure it for you.

#### Line 40

#### Тах

Use one of the following methods to figure your tax. Also include in the total on line 40 any of the following taxes.

• Tax from **Forms 4972** and **8814**. Be sure to check the appropriate box(es).

• Tax from recapture of an education credit (see page 13). Enter the amount and "ECR" on the dotted line next to line 40.

#### Tax Table or Tax Rate Schedules

You must use the Tax Table or Tax Rate Schedules to figure your tax unless:

• You are required to use Form 8615, Schedule D, or the Capital Gain Tax Worksheet on page 32, or

• You use **Schedule J** (for farm income).

If your taxable income is less than \$100,000, you **must** use the Tax Table, which starts on page 57. Be sure you use the correct column. If your taxable income is \$100,000 or more, use the Tax Rate Schedules on page 69.

(Continued on page 32)

#### Deduction for Exemptions Worksheet—Line 38 Keep for Your Records 1. Is the amount on Form 1040, line 34, more than the amount shown on line 4 below for your filing status? No. Multiply \$2,750 by the total number of exemptions claimed on Form 1040, line 6d, and enter the result on line 38. Yes. Continue 3.\_\_\_\_\_ 4. Enter the amount shown below for your filing status. • Single—\$126,600 • Married filing jointly or qualifying widow(er)—\$189,950 • Married filing separately—\$94,975 • Head of household—\$158,300 5. Note. If line 5 is more than: \$122,500 if single, married filing jointly, head of household, or qualifying widow(er); \$61,250 if married filing separately, stop here. You cannot take a deduction for exemptions. Enter -0- on Form 1040, line 38. 6. Divide line 5 by: \$2,500 if single, married filing jointly, head of household, or qualifying widow(er); \$1,250 if married filing separately. If the result is not a whole number, increase it to the next higher whole number (for example, increase 6. \_\_\_\_ 7. Multiply line 6 by 2% (.02) and enter the result as a decimal amount 8. \_\_\_\_ 9. Deduction for exemptions. Subtract line 8 from line 2. Enter the result here and on Form 1040, line 38 9. \_

Need more information or forms? See page 7.

#### Form 8615

Form 8615 must generally be used to figure the tax for any child who was under age 14 on January 1, 2000, and who had more than \$1,400 of investment income, such as taxable interest or dividends. But if neither of the child's parents was alive on December 31, 1999, do not use Form 8615 to figure the child's tax.

#### Schedule D

If you had a net capital gain on Schedule D (both lines 16 and 17 of Schedule D are gains) and the amount on Form 1040, line 39, is more than zero, use Part IV of Schedule D to figure your tax.

#### **Capital Gain Tax Worksheet**

If you received capital gain distributions but you are not required to file Schedule D, use the worksheet below to figure your tax.

#### Capital Gain Tax Worksheet—Line 40

Schedule J

If you had income from farming, your tax may be less if you choose to figure it using income averaging on Schedule J.

# Line 41

# Credit for Child and Dependent Care Expenses

You may be able to take this credit if you paid someone to care for your child **under age 13** or your dependent or spouse who could not care for himself or herself. For details, use TeleTax topic 602 (see page 10) or see Form 2441.

### Line 42

# Credit for the Elderly or the Disabled

You may be able to take this credit if by the end of 1999 (1) you were age 65 or older, or (2) you retired on **permanent and total disability** and you had taxable disability income. But you usually **cannot** take the credit if the amount on Form 1040, line 34, is \$17,500 or more (\$20,000 if married filing jointly and only one spouse is eligible for the credit; \$25,000 if married filing jointly and both spouses are eligible; \$12,500 if married filing separately). See **Schedule R.** 

#### Keep for Your Records

Be	<ul> <li>fore you begin: √ Be sure you do not have to file Schedule D (see the instructions for Form line 13, on page 22).</li> <li>√ Be sure you checked the box on line 13 of Form 1040.</li> </ul>	n 1040,	
1.	Enter the amount from Form 1040, line 39		
2.	Enter the amount from Form 1040, line 13		
3.	Subtract line 2 from line 1. If zero or less, enter -0		
4.	Figure the tax on the amount on line 3. Use the Tax Table or Tax Rate Schedules, whichever applies	4	
5.	Enter the <b>smaller</b> of:		
	• The amount on line 1, or		
	• \$25,750 if single; \$43,050 if married filing jointly or qualifying widow(er); \$21,525 if married filing separately; or \$34,550 if head of household.		
6.	Is the amount on line 3 equal to or more than the amount on line 5?		
	<b>Yes.</b> Leave lines 6 through 8 blank; go to line 9.		
	□ <b>No.</b> Enter the amount from line 3 6		
7.	Subtract line 6 from line 5		
8.	Multiply line 7 by 10% (.10)	8	
9.	Are the amounts on lines 2 and 7 the same?		
	<b>Yes.</b> Leave lines 9 through 12 blank; go to line 13.		
	□ No. Enter the smaller of line 1 or line 2		
10.	Enter the amount, if any, from line 7		
11.	Subtract line 10 from line 9. If zero or less, enter -0		
12.	Multiply line 11 by 20% (.20)	12	
13.	Add lines 4, 8, and 12	13	
14.	Figure the tax on the amount on line 1. Use the Tax Table or Tax Rate Schedules, whichever applies	14	
15.	Tax on all taxable income (including capital gain distributions). Enter the smaller of line 13 or line 14 here and on Form 1040, line 40	15	

# Line 43—Child Tax Credit

Legislation affecting this credit was pending at the time of printing. To find out if you can use these instructions to figure your credit, visit our Web Site (www.irs.gov) or call us 24 hours a day, 7 days a week, at 1-800-829-3676.

#### What Is the Child Tax Credit?

This credit is for people who have a qualifying child as defined in the instructions for line 6c, column (4), on page 19. It is in addition to the credit for child and dependent care expenses on Form 1040, line 41, and the earned income credit on Form 1040, line 59a.



If you only have one or two qualifying children and the amount on Form 1040, line 40, is zero, you cannot take this credit. You also cannot take the additional child tax credit on Form 1040, line 60.

#### Four Steps To Take the Child Tax Credit!

- **Step 1.** Make sure you have a qualifying child for the child tax credit. See the instructions for line 6c, column (4), on page 19.
- **Step 2.** Make sure you checked the box in column (4) of line 6c on Form 1040 for each qualifying child.
- **Step 3.** If you are claiming an education credit (see the instructions for Form 1040, line 44, on page 35), complete Form 8863 and enter that credit on line 44.
- **Step 4.** Answer the questions on this page to see if you may use the worksheet on page 34 to figure your credit or if you must use Pub. 972, Child Tax Credit. If you need Pub. 972, see page 7.

You Will Need:



#### Questions

🗌 No. Contin



**1.** Are you excluding income from Puerto Rico OR are you filing any of the following forms?

Who Must Use Pub. 972

- Form 2555 or 2555-EZ (relating to foreign earned income)
- Form 4563 (exclusion of income for residents of American Samoa)

ue 🖌	🗌 Yes. (STOP)
	You must use Pub. 972 to
	figure your credit instead
	of the worksheet on
	page 34.

- **2.** Is the amount on Form 1040, line 34, more than the amount shown below for your filing status?
  - Married filing jointly \$110,000
  - Single, head of household, or qualifying widow(er) \$75,000
  - Married filing separately \$55,000

 □ No. Continue Yes. Stop You must use Pub. 972 to figure your credit instead of the worksheet on page 34.

**3.** Do you have three or more qualifying children for the child tax credit?

STOP **Yes**. Continue No. Use the worksheet on page 34 to figure your credit.

- 4. Are you claiming any of the following credits?
  - Adoption credit, Form 8839 (see the instructions for Form 1040, line 45, on page 35)
  - Mortgage interest credit, Form 8396 (see the instructions for Form 1040, line 47, on page 35)
  - District of Columbia first-time homebuyer credit, Form 8859

No. Use the
worksheet on
page 34 to figure
your child tax credit.

☐ Yes. You must use Pub. 972 to figure your child tax credit instead of the worksheet on page 34. You will also need the form(s) listed above for any credit(s) you are claiming.

# Child Tax Credit Worksheet—Line 43



**Do not** use this worksheet if you answered "Yes" to question 1, 2, or 4 on page 33. Instead, use Pub. 972.



**Before you begin:**  $\sqrt{}$  If you are claiming an education credit, be sure you have completed Form 8863.

		· · · · · · · · · · · · · · · · · · ·
1.	Number of qualifying children: $\times$ \$500. Enter the result.	1
2.	Enter the amount from Form 1040, line 40.	
3.	Add the amounts from Form 1040:	
	Line 41 Line 42 + Line 44	
	Line 44 + Enter the total. 3	
4.	Are the amounts on lines 2 and 3 the same? Yes. (STOP) You cannot take this credit because there is no tax to reduce. However, see the <b>TIP</b> below before completing the rest of your Form 1040.	
	$\Box$ No. Subtract line 3 from line 2.	4
5.	Is the amount on line 1 more than the amount on line 4?	
	<ul> <li>Yes. Enter the amount from line 4. See the TIP below.</li> <li>No. Enter the amount from line 1.</li> </ul>	5 Enter this amount on Form 1040, line 43.
		1040
	You may be able to take the <b>additional child tax credit</b> on Form 1040, line 60, only if you answered "Yes" on line 4 <b>or</b> line 5 above <b>AND</b> the amount on line 1 is \$1,500 or more.	
	• First, complete your Form 1040 through line 59b.	
	<ul> <li>Then, use Form 8812 to figure any additional child tax credit.</li> </ul>	

### Line 44

#### **Education Credits**

If you (or your dependent) paid expenses in 1999 for yourself, your spouse, or your dependent to enroll in or attend the first 2 years of post-secondary education, you may be able to take the Hope credit. For qualified expenses paid in 1999, you may be able to take the lifetime learning credit. See **Form 8863** for details. However, you **cannot** take either credit if:

• Your filing status is married filing separately, or

• You are claimed as a dependent on someone's (such as your parent's) 1999 tax return.

# Line 45

#### **Adoption Credit**

You may be able to take this credit if you paid expenses after 1996 to adopt a child. See **Form 8839** for details.

# Line 46

#### Foreign Tax Credit

If you paid income tax to a foreign country, you may be able to take this credit. But you must complete and attach **Form 1116** to do so.

**Exception.** You do not have to file Form 1116 to take this credit if **all five** of the following apply.

1. All of your gross foreign-source income is from interest and dividends and all of that income and the foreign tax paid on it is reported to you on Form 1099-INT or Form 1099-DIV (or substitute statement).

**2.** If you have dividend income from shares of stock, you held those shares for at least 16 days.

**3.** You are not filing **Form 4563** or excluding income from sources within Puerto Rico.

**4.** The total of your foreign taxes is not more than \$300 (not more than \$600 if married filing jointly).

5. All of your foreign taxes were:

• Legally owed and not eligible for a refund, and

• Paid to countries that are recognized by the United States and do not support terrorism.

If you meet all five requirements, enter your total foreign tax on line 46. If you do not, see Form 1116 to find out if you can take the credit and, if you can, if you have to file Form 1116. If you need more information about these requirements, see the Instructions for Form 1116.

# Line 47

#### **Other Credits**

Include in the total on line 47 any of the following credits and check the appropriate boxes. If box  $\mathbf{d}$  is checked, also enter the form number. To find out if you can take the credit, see the form or publication indicated.

• Mortgage interest credit. If a state or local government gave you a mortgage credit certificate, see Form 8396.

• Credit for prior year minimum tax. If you paid alternative minimum tax in a prior year, see **Form 8801.** 

• Qualified electric vehicle credit. If you placed a new electric vehicle in service in 1999, see Form 8834.

• General business credit. This credit consists of a number of credits that usually apply only to individuals who are partners, shareholders in an S corporation, selfemployed, or who have rental property. See **Form 3800** or **Pub. 334.** 

• Empowerment zone employment credit. See Form 8844.

• District of Columbia first-time homebuyer credit. See Form 8859.

# Line 48

If you sold fuel produced from a nonconventional source, see Internal Revenue Code section 29 to find out if you can take the **nonconventional source fuel credit.** If you can, attach a schedule showing how you figured the credit. Include the credit in the total on line 48. Enter the amount and "FNS" on the dotted line next to line 48.

# **Other Taxes**

# Line 51

#### **Alternative Minimum Tax**

Use the worksheet on page 36 to see if you should fill in **Form 6251.** 

**Exception.** Fill in Form 6251 instead of using the worksheet on page 36 if you claimed or received any of the following items.

1. Accelerated depreciation.

2. Income from incentive stock options.

**3.** Tax-exempt interest from private activity bonds.

**4.** Intangible drilling, circulation, research, experimental, or mining costs.

**5.** Amortization of pollution-control facilities or depletion.

**6.** Income or (loss) from tax-shelter farm activities or passive activities.

7. Percentage-of-completion income from long-term contracts.

**8.** Interest paid on a home mortgage **not** used to buy, build, or substantially improve your home.

9. Investment interest expense reported on Form 4952.

10. Net operating loss deduction.

**11.** Alternative minimum tax adjustments from an estate, trust, electing large partnership, or a cooperative.

12. Section 1202 exclusion.



Form 6251 should be filled in for a child under age 14 if the child's adjusted gross income from Form 1040, line 34, exceeds the

child's earned income by more than \$5,100.

# Line 52

#### Social Security and Medicare Tax on Tip Income Not Reported to Employer

If you received tips of \$20 or more in any month and you did not report the full amount to your employer, you must pay the social security and Medicare or railroad retirement (RRTA) tax on the unreported tips. You must also pay this tax if your W-2 form(s) shows allocated tips that you are including in your income on Form 1040, line 7.

To figure the tax, use Form 4137. To pay the RRTA tax, contact your employer. Your employer will figure and collect the tax.



You may be charged a penalty equal to 50% of the social security and Medicare tax due on tips you received but did not report to your employer.

### Line 53

#### Tax on IRAs, Other **Retirement Plans, and MSAs**

If any of the following apply, see Form 5329 and its instructions to find out if you owe this tax and if you must file Form 5329.

**1.** You received any early distributions from (a) an IRA or other qualified retirement plan, (b) an annuity, or (c) a modified endowment contract entered into after June 20, 1988.

2. You made excess contributions to your IRA or MSA.

#### Worksheet To See if You Should Fill in Form 6251-Line 51

Keep for Your Records

<b>Before you begin:</b> $$ Be sure you have read the <b>Exception</b> on page 35 to see if you must fill if Form 6251 instead of using this worksheet.	in
<ul> <li>1. Enter the amount from Form 1040, line 37</li></ul>	1
<ul> <li><b>No.</b> Enter your standard deduction from Form 1040, line 36, and go to line 5.</li> <li><b>3.</b> Enter the smaller of the amount on Schedule A, line 4, or 2.5% (.025) of the amount on Form 1040,</li> </ul>	2
<ul> <li>4. Add lines 9 and 26 of Schedule A and enter the total.</li> </ul>	3
<ul> <li>5. Add lines 1 through 4 above.</li> <li>6. Enter the amount shown below for your filing status.</li> </ul>	5
<ul> <li>Married filing jointly or qualifying widow(er)—\$45,000</li> <li>Married filing separately—\$22,500</li> <li>Single or head of household—\$33,750</li> </ul>	6
7. Is the amount on line 5 more than the amount on line 6? $\square$ No. Stop You do not need to fill in Form 6251.	
<ul> <li>Yes. Subtract line 6 from line 5</li> <li>8. Enter the amount shown below for your filing status.</li> <li>Married filing jointly or qualifying widow(er)—\$150,000</li> </ul>	7
<ul> <li>Married filing separately—\$75,000</li> <li>Single or head of household—\$112,500</li> <li>9. Is the amount on line 5 more than the amount on line 8?</li> </ul>	8
$\Box \text{ No. Enter -0- here and on line 10 and go to line 11.} \\ \Box \text{ Yes. Subtract line 8 from line 5.} $	9
10. Multiply line 9 by 25% (.25) and enter the result but do not enter more than line 6 above       .         11. Add lines 7 and 10       .	10.         11.
<ul> <li>12. Is the amount on line 11 more than the amount shown below for your filing status?</li> <li>Single, married filing jointly, head of household, or qualifying widow(er)—\$175,000</li> <li>Married filing separately—\$87,500</li> </ul>	
□ Yes. $^{\text{STOP}}$ Fill in Form 6251 to see if you owe the alternative minimum tax. □ No. Multiply line 11 by 26% (.26)	12
<b>13.</b> Enter the amount from Form 1040, line 40, minus the total of any tax from Form 4972 and any amount on Form 1040, line 46.	13
<ul> <li>Next. Is the amount on line 12 more than the amount on line 13?</li> <li>Yes. Fill in Form 6251 to see if you owe the alternative minimum tax.</li> <li>No. Do not fill in Form 6251.</li> </ul>	

**3.** You were born before July 1, 1928, and did not take the minimum required distribution from your IRA or other qualified retirement plan.

**Exception.** If **only** item **1** applies to you **and** distribution code 1 is shown in box 7 of your **Form 1099-R**, you do not have to file Form 5329. Instead, multiply the taxable amount of the distribution by 10% (.10) and enter the result on line 53. The taxable amount of the distribution is the part of the distribution you reported on line 15b or line 16b of Form 1040 or on Form 4972. Also, put "No" next to line 53 to indicate that you do not have to file Form 5329. **But** if distribution code 1 is incorrectly shown in box 7, you must file Form 5329.

### Line 54

# Advance Earned Income Credit Payments

Enter the total amount of advance earned income credit (EIC) payments you received. These payments are shown in box 9 of your W-2 form(s).

### Line 55

### Household Employment Taxes

If **any** of the following apply, see **Schedule H** and its instructions to find out if you owe these taxes.

**1.** You paid **any one** household employee (defined below) cash wages of \$1,100 or more in 1999. Cash wages include wages paid by checks, money orders, etc.

**2.** You withheld Federal income tax during 1999 at the request of any household employee.

**3.** You paid **total** cash wages of \$1,000 or more in **any** calendar **quarter** of 1998 or 1999 to household employees.



For item **1**, do not count amounts paid to an employee who was under age 18 at any time in 1999 and was a student.

Household Employee. Any person who does household work is a household employee if you can control what will be done and how it will be done. Household work includes work done in or around your home by babysitters, nannies, health aides, maids, yard workers, and similar domestic workers.

### Line 56

### **Total Tax**

Include in the total on line 56 any of the following taxes. To find out if you owe the tax, see the form or publication indicated. On the dotted line next to line 56, enter the amount of the tax and identify it as indicated.

### **Recapture of the Following Credits.**

• Investment credit (see Form 4255). Identify as "ICR."

• Low-income housing credit (see **Form 8611**). Identify as "LIHCR."

• Qualified electric vehicle credit (see **Pub. 535**). Identify as "QEVCR."

• Indian employment credit. Identify as "IECR."

**Recapture of Federal Mortgage Subsidy.** If you sold your home in 1999 and it was financed (in whole or in part) from the proceeds of any tax-exempt qualified mortgage bond or you claimed the mortgage interest credit, see **Form 8828.** Identify as "FMSR."

Section 72(m)(5) Excess Benefits Tax (see Pub. 560). Identify as "Sec. 72(m)(5)."

Uncollected Social Security and Medicare or RRTA Tax on Tips or Group-Term Life Insurance. This tax should be shown in box 13 of your Form W-2 with codes A and B or M and N. Identify as "UT."

**Golden Parachute Payments.** If you received an excess parachute payment (EPP), you must pay a 20% tax on it. This tax should be shown in box 13 of your W-2 form with code **K.** If you received a **Form 1099-MISC**, the tax is 20% of the EPP shown in box 13. Identify as "EPP."

Tax on Accumulation Distribution of Trusts. Enter the amount from Form 4970 and identify as "ADT."

## **Payments**

### Line 57

# Federal Income Tax Withheld

Add the amounts shown as Federal income tax withheld on your **Forms W-2**, **W-2G**, and **1099-R**. Enter the total on line 57. The amount withheld should be shown in box 2 of Form W-2 or W-2G, and in box 4 of Form

1099-R. If line 57 includes amounts withheld as shown on Form 1099-R, attach the Form 1099-R to the front of your return.

If you received a 1999 Form 1099 showing Federal income tax withheld on dividends, interest income, unemployment compensation, social security benefits, or other income you received, include the amount withheld in the total on line 57. This should be shown in box 4 of the 1099 form or box 6 of Form 1099-SSA.

### Line 58

# 1999 Estimated Tax Payments

Enter any payments you made on your estimated Federal income tax (Form 1040-ES) for 1999. Include any overpayment from your 1998 return that you applied to your 1999 estimated tax.

If you and your spouse paid joint estimated tax but are now filing separate income tax returns, either of you can claim all of the amount paid. Or you can each claim part of it. See **Pub. 505** for details on how to report your payments. Be sure to show both social security numbers (SSNs) in the space provided on the separate returns. If you or your spouse paid separate estimated tax but you are now filing a joint return, add the amounts you each paid. Follow these instructions even if your spouse died in 1999 or in 2000 before filing a 1999 return.

### **Divorced Taxpayers**

If you got divorced in 1999 and you made joint estimated tax payments with your former spouse, put your former spouse's SSN in the space provided on the front of Form 1040. If you were divorced and remarried in 1999, put your present spouse's SSN in the space provided on the front of Form 1040. Also, under the heading "Payments" to the left of line 58, put your former spouse's SSN, followed by "DIV."

### Name Change

If you changed your name because of marriage, divorce, etc., and you made estimated tax payments using your former name, attach a statement to the front of Form 1040. On the statement, explain all the payments you and your spouse made in 1999 and the name(s) and SSN(s) under which you made them.

### Lines 59a and 59b— Earned Income Credit (EIC)

### What Is the EIC?

The EIC is a credit for certain people who work. The credit may give you a refund even if you do not owe any tax.

### To Take the EIC:

- Follow the steps below.
- Complete the worksheet that applies to you OR let the IRS figure the credit for you.
- If you have a qualifying child, complete and attach ٠ Schedule EIC.

### You Will Need:





If you take the EIC even though you are not eligible and it is determined that your error is due to reckless or intentional disregard of the EIC rules, you will not be allowed to take the credit for 2 years even if you

are otherwise eligible to do so. If you fraudulently take the EIC, you will not be allowed to take the credit for 10 years. You may also have to pay penalties.

#### All Filers Step 1

🗌 Yes. Continue

1. Is the amount on Form 1040, line 34, less than \$30,580 (or \$10,200 if a child did not live with you in 1999)?

STOP

You cannot take the credit.

right of line 59a.

No. Continue

No.

You cannot take the credit. 2. Do you, and your spouse if filing a joint return, have a social security number that allows you to work (see page 41)? STOP

No. **Yes**. Continue Put "No" directly to the

**3.** Is your filing status married filing separately?

STOP Yes. You cannot take the credit.

4. Are you filing Form 2555 or 2555-EZ (relating to foreign earned income)?

☐ No.	Continue
	☐ No.

5. Were you a nonresident alien for any part of 1999?

**Yes.** See Nonresident **No.** Go to Step 2. Aliens on page 41.

`	Step 2 Investmer	it income
1.	Add the amounts from	Line 8a
	Form 1040:	Line 8b +
		Line 9 +
		Line 13 +
	Investmer	t Income =
2.	Is your investment incom	e more than \$2,350?
	☐ Yes. Continue ✔	<b>No.</b> Skip the next question; go to Step 3.
3.	Are you filing Form 4797 property)?	7 (relating to sales of business
	<b>Yes.</b> See Form 479 Filers on page 41.	$\begin{array}{c} \begin{array}{c} \begin{array}{c} & \\ \end{array} \\ \end{array} \\ \begin{array}{c} \end{array} \\ \begin{array}{c} \\ \end{array} \\ \end{array} \\ \begin{array}{c} \\ \end{array} \\ \end{array} \\ \begin{array}{c} \\ \end{array} \\ \begin{array}{c} \\ \end{array} \\ \end{array} \\ \end{array} \\ \begin{array}{c} \end{array} \\ \end{array} \\ \end{array} \\ \end{array} \\ \begin{array}{c} \end{array} \\ \end{array} \\ \end{array} \\ \end{array} \\ \begin{array}{c} \end{array} \\ \end{array} $
2	Step 3 Who Must	t Use Pub. 596
	they can take the credit an ust use Pub. 596, answer th	d how to figure it. To see if you the following questions.
1.	Are you filing Schedule I	
1.	Are you filing Schedule I	
		$\frac{\Box \text{ Yes.}}{\Box}$
	□ No. Continue → Are you claiming a loss of	E? $\square$ Yes. $\rightarrow$ pr 18? $\square$ Yes. $\rightarrow$ Use Pub. 59
2.	No. Continue Are you claiming a loss of Form 1040, line 12, 13, of	E? Dr Yes. → Dr 18? Yes. → e or a loss al property siness? STOP You m use Pub. 59 to see if yor can take the credit and how to figu
2.	<ul> <li>□ No. Continue </li> <li>Are you claiming a loss of Form 1040, line 12, 13, of □</li> <li>□ No. Continue </li> <li>Are you reporting income from the rental of person</li> </ul>	E? Dr 18? Yes. → e or a loss al property • Yes. → • Vou muse Pub. 59 to see if you can take the credit and
2.	<ul> <li>□ No. Continue</li> <li>Are you claiming a loss of Form 1040, line 12, 13, of</li> <li>□ No. Continue</li> <li>Are you reporting income from the rental of person not used in a trade or bus</li> </ul>	E? Dn or 18? □ Yes. → if filing a tribution E? Yes. → I Yes. → I Yes. → I Yes. → I Yes. → I Yes. →
2.	□ No. Continue         Are you claiming a loss of         Form 1040, line 12, 13, of         □ No. Continue         ▲         Are you reporting income         from the rental of personnot used in a trade or bus         □ No. Continue         ▲         Did you, or your spouse         joint return, receive a dis         from a pension, annuity,	E? Dr 18? □ Yes. → e or a loss al property siness? □ Yes. → if filing a tribution or IRA that
<ol> <li>3.</li> <li>4.</li> </ol>	□ No. Continue         Are you claiming a loss of         Form 1040, line 12, 13, of         □ No. Continue         ▲         Are you reporting income         from the rental of personnot used in a trade or bus         □ No. Continue         ▲         Did you, or your spouse         joint return, receive a dis         from a pension, annuity,         is not fully taxable?	E? $\Box$ Yes. $\rightarrow$ The or a loss al property siness? $\Box$ Yes. $\rightarrow$ if filing a tribution or IRA that $\Box$ Yes. $\rightarrow$ other than $\Box$ Yes. $\rightarrow$ $\Box$ Yes. $\Box$ Y
<ol> <li>3.</li> <li>4.</li> </ol>	□ No. Continue         Are you claiming a loss of         Form 1040, line 12, 13, of         □ No. Continue         ▲         Are you reporting income         from the rental of person         not used in a trade or bus         □ No. Continue         ▶         Did you, or your spouse         joint return, receive a dis         from a pension, annuity,         is not fully taxable?         □ No. Continue         ▶         Did you enter an amount	E? $\Box$ Yes. $\rightarrow$ The or a loss al property siness? $\Box$ Yes. $\rightarrow$ if filing a tribution or IRA that $\Box$ Yes. $\rightarrow$ other than $\Box$ Yes. $\rightarrow$ $\Box$ Yes. $\Box$ Y
<ol> <li>2.</li> <li>3.</li> <li>4.</li> <li>5.</li> </ol>	□ No. Continue         Are you claiming a loss of         Form 1040, line 12, 13, of         □ No. Continue         ▲         Are you reporting income         from the rental of person         not used in a trade or bus         □ No. Continue         □ No. Continue         ▶         Did you, or your spouse         joint return, receive a dis         from a pension, annuity,         is not fully taxable?         □ No. Continue         ▶         Did you enter an amount         zero on Form 1040, line	E? $\Box$ Yes. $\rightarrow$ on or 18? $\Box$ Yes. $\rightarrow$ if filing a tribution or IRA that $\Box$ Yes. $\rightarrow$ other than 51? $\Box$ Yes. $\rightarrow$ $\Box$ Yes. $\rightarrow$ $\Box$ Yes. $\rightarrow$

(Continued on page 39)

### Continued from page 38

### Step 4 Qualifying Child

### A qualifying child is a child who is your...

Grandchild

Stepchild

Son

Daughter

Adopted child Foster child (see page 41)

If the child was married, see page 41.



### was at the end of 1999...

Under age 19

### OR

Under age 24 and a student (see page 41)

### OR

Any age and permanently and totally disabled (see page 41)



who...

Lived with you in the United States for more than half of 1999 or, if a foster child, for all of 1999. If the child did not live with you for the required time, see Exception to "Time Lived With You" Condition on page 41.

**1.** Look at the qualifying child conditions above. Could you, or your spouse if filing a joint return, be a qualifying child of another person in 1999?

□ Yes. (STOP)You cannot take the credit. *Put "No" directly to the right of line 59a.* □ No. *Continue* 

**2.** Do you have at least one child who meets the above conditions to be your qualifying child?

**Yes.** Continue  $\bigvee$  **No.** Skip the next question; go to Step 5, question 2.

born and died in 1999. Skip Step 5; go to Step 6.

- **3.** Does the child meet the conditions to be a qualifying child of any other person (other than your spouse if filing a joint return) for 1999?
  - ☐ Yes. See Qualifying Child of More Than One Person on page 41.
     No. This child is your qualifying child. The child must have a social security number as defined on page 41 unless the child was

Step 5 Filers Without a Qualifying Child 1. Look at the qualifying child conditions in Step 4. Could you, or your spouse if filing a joint return, be a qualifying child of another person in 1999? 🗌 No. Continue 🗅 You cannot take the credit. Put "No" directly to the right of line 59a. 2. Can you, or your spouse if filing a joint return, be claimed as a dependent on someone else's 1999 tax return? □ Yes. (STOP **No**. *Continue* You cannot take the credit. 3. Were you, or your spouse if filing a joint return, at least age 25 but under age 65 at the end of 1999? STOP 🗌 Yes. Continue No. You cannot take the credit. Put "No" directly to the right of line 59a. 4. Was your home, and your spouse's if filing a joint return, in the United States for more than half of 1999? Members of the military stationed outside the United States, see page 41 before you answer. STOP Yes. Go to Step 6. No. You cannot take the credit. Put "No" directly to the right of line 59a. Step 6 Modified Adjusted Gross Income 1. Add the amounts from Line 8b Form 1040: Line 34 Modified Adjusted **Gross Income** 2. If you have: 2 or more qualifying children, is Box A less than \$30,580? 1 qualifying child, is Box A less than \$26,928? No qualifying children, is Box A less than \$10,200? STOP **Yes.** Go to Step 7 No. You cannot take the credit. on page 40.

(Continued on page 40)

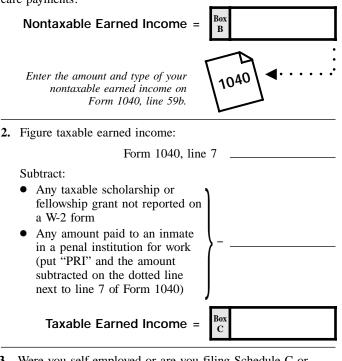
### Continued from page 39

### Step 7

# Nontaxable and Taxable Earned Income

- 1. Add all your nontaxable earned income, including your spouse's if filing a joint return. This includes anything of value (money, goods, or services) that is not taxable that you received from your employer for your work. Types of nontaxable earned income are listed below.
- Salary deferrals, such as a 401(k) plan or the Federal Thrift Savings Plan, shown in box 13 of your W-2 form. See page 41.
- Salary reductions, such as under a cafeteria plan, unless they are included in box 1 of your W-2 form. See page 41.
- Mandatory contributions to a state or local retirement plan.
- Military employee basic housing, subsistence, and combat zone compensation. These amounts are shown in box 13 of your W-2 form with code Q.
- Meals and lodging provided for the convenience of your employer.
- Housing allowances or rental value of a parsonage for clergy members. If filing Schedule SE, see Clergy on this page.
- Excludable dependent care benefits from Form 2441, line 18, employer-provided adoption benefits from Form 8839, line 30, and educational assistance benefits (these benefits may be shown in box 14 of your W-2 form).
- Certain amounts received by Native Americans. See Pub. 596.

**Note.** Nontaxable earned income does not include welfare benefits or workfare payments (see page 41), or qualified foster care payments.



**3.** Were you self-employed or are you filing Schedule C or C-EZ as a statutory employee?

 Yes. Skip Steps 8 and □ No. Go to Step 8.
 9; go to Worksheet B on page 43.

### Step 8 Total Earned Income

**1.** Nontaxable Earned Income (Step 7, Box B)

Taxable Earned Income (Step 7, Box C) +

Total Earned Income =

- 2. If you have:
  - 2 or more qualifying children, is Box D less than \$30,580?

Box

- 1 qualifying child, is Box D less than \$26,928?
- No qualifying children, is Box D less than \$10,200?

 $\Box$  Yes. Go to Step 9.

No. (STOP) You cannot take the credit. Put "No" directly to the right of line 59a.

### Step 9 How To Figure the Credit

1. Do you want the IRS to figure the credit for you?

Yes. See Credit Figured by the IRS below. **No.** Go to Worksheet A on page 42.

### **Definitions and Special Rules**

(listed in alphabetical order)

Adopted Child. Any child placed with you by an authorized placement agency for legal adoption. The adoption does not have to be final.

**Clergy.** If you are filing Schedule SE and the amount on line 2 of that schedule includes an amount that was also reported on Form 1040, line 7:

- 1. Put "Clergy" directly to the right of line 59a of Form 1040.
- 2. Do not include any housing allowance or rental value of the parsonage as nontaxable earned income in Box B if it is required to be included on Schedule SE, line 2.
- 3. Determine how much of the amount on Form 1040, line 7, was also reported on Schedule SE, line 2.
- 4. Subtract that amount from the amount on Form 1040, line 7. Enter the result in the first space of Step 7, line 2.
- 5. Be sure to answer "Yes" on line 3 of Step 7.

**Credit Figured by the IRS**. To have the IRS figure the credit for you:

- 1. Put "EIC" directly to the right of line 59a of Form 1040.
- 2. Be sure you entered the amount and the type of any nontaxable earned income (Step 7, Box B, on this page) on Form 1040, line 59b.
- 3. If you have a qualifying child, complete and attach Schedule EIC. If your 1997 or 1998 EIC was reduced or disallowed, see Form 8862, Who Must File, on page 41.

(Continued on page 41)

### Continued from page 40

**Exception to "Time Lived With You" Condition.** A child is considered to have lived with you for all of 1999 if the child was born or died in 1999 and your home was this child's home for the entire time he or she was alive in 1999. Temporary absences, such as for school, vacation, or medical care, count as time lived at home. If you were in the military stationed outside the United States, see Members of the Military below.

**Form 4797 Filers.** If the amount on Form 1040, line 13, includes an amount from Form 4797, you must use Pub. 596 to see if you can take the EIC and how to figure it. To get Pub. 596, see page 7. Otherwise, stop; you cannot take the EIC.

**Form 8862, Who Must File.** You must file Form 8862 if your 1997 or 1998 EIC was reduced or disallowed for any reason other than a math or clerical error. But do not file Form 8862 if, after your EIC was reduced or disallowed in an earlier year, you filed Form 8862 (or other documents) and your EIC was then allowed. Also do not file Form 8862 or take the credit if it was determined that your error was due to reckless or intentional disregard of the EIC rules or fraud.

**Foster Child.** Any child you cared for as your own child. For example, if you acted as the parent of your niece or nephew, this child is considered your foster child.

**Grandchild**. Any descendant of your son, daughter, or adopted child. For example, a grandchild includes your great-grandchild, great-great-grandchild, etc.

**Married Child.** A child who was married at the end of 1999 is a qualifying child only if (1) you can claim him or her as your dependent on Form 1040, line 6c, or (2) this child's other parent claims him or her as a dependent under the rules in Pub. 501 for children of divorced or separated parents.

**Members of the Military.** If you were on extended active duty outside the United States, your home is considered to be in the United States during that duty period. Extended active duty is military duty ordered for an indefinite period or for a period of more than 90 days. Once you begin serving extended active duty, you are considered to be on extended active duty even if you serve fewer than 90 days.

**Nonresident Aliens.** If your filing status is married filing jointly, go to Step 2 on page 38. Otherwise, stop; you cannot take the EIC.

**Permanently and Totally Disabled Child.** A child who cannot engage in any substantial gainful activity because of a physical or mental condition and a doctor has determined that this condition:

- Has lasted or can be expected to last continuously for at least a year, or
- Can lead to death.

**Qualifying Child of More Than One Person**. If the child meets the conditions to be a qualifying child of more than one person, only the person who had the **highest** modified AGI (adjusted gross income) for 1999 may treat that child as a qualifying child. The other person(s) cannot take the EIC for people who do not have a qualifying child. If the other person is your spouse and you are filing a joint return, this rule does not apply. If you have the highest modified AGI, this child is your qualifying child. The child must have a social security number as defined on this page unless the child was born and died in 1999. Skip Step 5; go to Step 6 on page 39. If you do not have the highest modified AGI, stop; you cannot take the EIC. Put "No" directly to the right of line 59a.

**Modified AGI** is the total of the amounts on Form 1040, lines 8b and 34, increased by:

• Any loss claimed on Form 1040, line 13,

- Any loss from the rental of personal property not used in a trade or business,
- 75% of any losses on Form 1040, lines 12 and 18,
- Certain nontaxable distributions from a pension, annuity, or IRA (see Pub. 596), and
- Certain amounts reported on Schedule E (see Pub. 596).

**Example.** You and your 5-year-old daughter moved in with your mother in April 1999. You are not a qualifying child of your mother. Your daughter meets the conditions to be a qualifying child for both you and your mother. Your modified AGI for 1999 was \$8,000 and your mother's was \$14,000. Because your mother's modified AGI was higher, your daughter is your mother's qualifying child. You **cannot** take any EIC, even if your mother does not claim the credit. You would put "No" directly to the right of line 59a.

**Salary Deferrals.** Contributions from your pay to certain retirement plans, such as a 401(k) plan or the Federal Thrift Savings Plan, shown in box 13 of your W-2 form. The "Deferred compensation" box in box 15 of your W-2 form should be checked.

**Salary Reductions.** Amounts you could have been paid but chose instead to have your employer contribute to certain benefit plans, such as a cafeteria plan. A cafeteria plan is a plan that allows you to choose to receive either cash or certain benefits that are not taxed (such as accident and health insurance).

**Social Security Number (SSN).** For purposes of taking the EIC, an SSN is a number issued by the Social Security Administration to a U.S. citizen or to a person who has permission from the Immigration and Naturalization Service to work in the United States. It does not include an SSN issued only to allow a person to apply for or receive Federally funded benefits. If your social security card, or your spouse's if filing a joint return, says "Not valid for employment," you cannot take the EIC.

To find out how to get an SSN, see page 18. If you will not have an SSN by April 17, 2000, see What if You Cannot File on Time? on page 14.

Student. A child who during any 5 months of 1999:

- Was enrolled as a full-time student at a school, or
- Took a full-time, on-farm training course given by a school or a state, county, or local government agency.

A **school** includes technical, trade, and mechanical schools. It does not include on-the-job training courses, correspondence schools, or night schools.

Welfare Benefits, Effect of Credit on. Any refund you receive as a result of taking the EIC will not be used to determine if you are eligible for the following programs, or how much you can receive from them.

- Temporary Assistance for Needy Families (TANF).
- Medicaid and supplemental security income (SSI).
- Food stamps and low-income housing.

**Workfare Payments.** Cash payments certain people receive from a state or local agency that administers public assistance programs funded under the Federal Temporary Assistance for Needy Families (TANF) program in return for certain work activities such as:

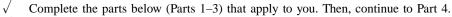
- Work experience activities (including work associated with remodeling or repairing publicly assisted housing) if sufficient private sector employment is not available, or
- Community service program activities.

Worksheet <b>A</b> _	Earned Income Credit (EIC)—Lines 59a and 59b	Keep for Your Records
Before you begin:	Be sure you are using the correct worksheet. <b>Do not</b> use this worksheet if y were self-employed or you are filing Schedule C or C-EZ as a statutory employee. Instead, use Worksheet B on page 43.	/ou
Part 1 All Filers Using Worksheet A	<ol> <li>Enter your total earned income from Step 8, Box D, on page 40.</li> <li>Look up the amount on line 1 above in the EIC Table on pages 45–47 to find the credit. Enter the credit here. If line 2 is zero, You cannot take the credit. <i>Put "No" directly to the right of line 59a</i>.</li> <li>Enter your modified adjusted gross income from Step 6, Box A, on page 39.</li> <li>Are the amounts on lines 3 and 1 the same?</li> <li>Yes. Skip line 5; enter the amount from line 2 on line 6.</li> <li>No. Go to line 5.</li> </ol>	2
Part 2 Filers Who Answered "No" on Line 4	<ul> <li>5. Is the amount on line 3 less than:</li> <li>\$5,700 if you do not have a qualifying child, OR</li> <li>\$12,500 if you have one or more qualifying children?</li> <li>Yes. Leave line 5 blank; enter the amount from line 2 on line 6.</li> <li>No. Look up the amount on line 3 in the EIC Table on pages 45–47 to find the credit. Enter the credit here. Look at the amounts on lines 5 and 2. Then, enter the SMALLER amount on line 6.</li> </ul>	5
Part 3 Your Earned Income Credit	<ul> <li>6. This is your earned income credit.</li> <li><i>Reminder</i>—</li> <li>✓ Be sure you entered the amount and the type of any nontaxable earned income (Step 7, Box B, on page 40) on Form 1040, line 59b.</li> <li>✓ If you have a qualifying child, complete and attach Schedule EIC.</li> <li>If your have a qualifying child, complete and attach Schedule EIC.</li> <li>If your 1997 or 1998 EIC was reduced or disallowed, see to find out if you must file Form 8862 to take the credit for</li> </ul>	

Keep for Your Records

# Worksheet **B**—Earned Income Credit (EIC)—Lines 59a and 59b

# Use this worksheet if you were self-employed or you are filing Schedule C or C-EZ as a statutory employee.



 $\sqrt{}$  If you are married filing a joint return, include your spouse's amounts, if any, with yours to figure the amounts to enter in Parts 1 through 3.

Part 1	<b>1a.</b> Enter the amount from Schedule SE, Section A, line 3, or         Section B, line 3, whichever applies.		1a	
Self-Employed	<b>b.</b> Enter the amount from Schedule SE, Section B, line 4b, if any.	+	1b	
Filing Schedule SE	c. Add lines 1a and 1b.	=	1c	
	<b>d.</b> Enter the amount from Schedule SE, Section A, line 6, or Section B, line 13, whichever applies.	_	1d	
	e. Subtract line 1d from 1c.	=	1e	
Part 2	2. Do not include on these lines any statutory employee income or any amount self-employment tax as the result of the filing and approval of Form 4029 or			
Self-Employed NOT Filing	<b>a.</b> Enter any net farm profit from Schedule F, line 36, and from farm partnerships, Schedule K-1 (Form 1065), line 15a.		2a	
Schedule SE For example, your	<b>b.</b> Enter any net profit from Schedule C, line 31; Schedule C-EZ, line 3; Schedule K-1 (Form 1065), line 15a (other than farming); and Schedule K-1 (Form 1065-B), box 9.	+	2b	
net earnings from self-employment were less than \$400.	c. Add lines 2a and 2b.	=	2c	
Part 3 Statutory Employees Filing Schedule C or C-EZ	<b>3.</b> Enter the amount from Schedule C, line 1, or Schedule C-EZ, line 1, that you are filing as a statutory employee.		3	
Part 4	<b>4a.</b> Add lines 1e, 2c, and 3.		4a	
All	<b>b.</b> Enter your nontaxable earned income from Step 7, Box B, on page 40.	+	4b	
Self-Employed and Statutory	c. Enter your taxable earned income from Step 7, Box C, on page 40.	+	4c	
Employees	d. Add lines 4a, 4b, and 4c. This is your total earned income.	=	4d	
Note. If line 4d includes income on which you should have paid self-employment tax but did not, we may reduce your credit by the amount of self-employment tax not paid.	<ul> <li>5. If you have:</li> <li>2 or more qualifying children, is line 4d less than \$30,580?</li> <li>1 qualifying child, is line 4d less than \$26,928?</li> <li>No qualifying children, is line 4d less than \$10,200?</li> <li>Yes. If you want the IRS to figure your credit, see page 40. <i>If you want figure the credit yourself, enter the amount from line 4d on line 6 (page 4)</i></li> <li>No. Stop You cannot take the credit. <i>Put "No" directly to the right of line 59a.</i></li> </ul>			ntinued on page 44)



Need more information or forms? See page 7.

# Worksheet **B**\_Continued from page 43

Part 5 All Filers Using Worksheet B	<ul> <li>6. Enter your total earned income from Part 4, line 4d, on page 43.</li> <li>7. Look up the amount on line 6 above in the EIC Table on pages 45–47 to find the credit. Enter the credit here.</li> <li>7</li> <li>7</li></ul>
Part 6	11. This is your earned income credit.   11
Your Earned Income Credit	Reminder—       Enter this amount on Form 1040, line 59a.         ✓       Be sure you entered the amount and the type of any nontaxable earned income (Step 7, Box B, on page 40) on Form 1040, line 59b.         ✓       If you have a qualifying child, complete and attach Schedule EIC.         Image: the sure you have a qualifying child, complete and attach Schedule EIC.         Image: the your 1997 or 1998 EIC was reduced or disallowed, see page 41 to find out if you must file Form 8862 to take the credit for 1999.

# 1999 Earned Income Credit (EIC) Table



## This is **not** a tax table.

**1.** To find your credit, read down the "At least – But less than" columns and find the line that includes the amount you were told to look up from your EIC Worksheet.

**2.** Then, read across to the column that includes the number of qualifying children you have. Enter the credit from that column on your EIC Worksheet.

**Example.** If you have one qualifying child and the amount you are looking up from your EIC Worksheet is \$4,875, you would enter \$1,658.

If the amount you are looking	And you have—
up from the worksheet is—	No One Two children child children
At But less least than	Your credit is—
4,800 4,850 4,850 4,900 4,900 4,950 4,950 5,000	347 <u>1,641</u> 1,930 347 <u>1,658</u> 1,950 347 <u>1,675</u> 1,970 <del>347</del> 1,692 1,990

If the ar you are up from workshe	looking the	And No children	<b>you ha</b> v One child	<b>ve—</b> Two children	If the ar you are up from worksh	looking the	And No children	you ha One child	Two	If the a you are up from worksh	looking the	And you No One children	e Two	If the an you are up from worksh	looking the	And No childrer	you ha	ve— Two children
At least	But less than	Your	credit i	s—	At least	But less than	Your	r credit	is—	At least	But less than	Your cred	it is—	At least	But less than	You	r credit	is—
\$1 50 100 150	\$50 100 150 200	\$2 6 10 13	\$9 26 43 60	\$10 30 50 70	2,200 2,250 2,300 2,350	2,250 2,300 2,350 2,400	170 174 178 182	757 774 791 808	890 910 930 950	4,400 4,450 4,500 4,550	4,450 4,500 4,550 4,600	339 1,509 342 1,522 347 1,539 347 1,556	2 1,790 9 1,810	6,600 6,650 6,700 6,750	6,650 6,700 6,750 6,800	270 266	2,253 2,270 2,287 2,304	2,670 2,690
200 250 300 350	250 300 350 400	17 21 25 29	77 94 111 128	90 110 130 150	2,400 2,450 2,500 2,550	2,450 2,500 2,550 2,600	186 189 193 197		970 990 1,010 1,030	4,600 4,650 4,700 4,750	4,650 4,700 4,750 4,800	347 1,573 347 1,590 347 1,600 347 1,624	) 1,870 7 1,890	6,800 6,850 6,900 6,950	6,850 6,900 6,950 7,000	254 251	2,312 2,312 2,312 2,312 2,312	2,750 2,770
400 450 500 550	450 500 550 600	33 36 40 44	145 162 179 196	170 190 210 230	2,600 2,650 2,700 2,750	2,650 2,700 2,750 2,800	201 205 208 212	910 927	1,050 1,070 1,090 1,110	4,800 4,850 4,900 4,950	4,850 4,900 4,950 5,000	347 1,64 347 1,658 347 1,679 347 1,692	3 1,950 5 1,970	7,000 7,050 7,100 7,150	7,050 7,100 7,150 7,200	239 235	2,312 2,312 2,312 2,312 2,312	2,830 2,850
600 650 700 750	650 700 750 800	48 52 55 59	213 230 247 264	250 270 290 310	2,800 2,850 2,900 2,950	2,850 2,900 2,950 3,000	216 220 224 228	978 995	1,130 1,150 1,170 1,190	5,000 5,050 5,100 5,150	5,050 5,100 5,150 5,200	347 1,709 347 1,720 347 1,743 347 1,760	5 2,030 3 2,050	7,200 7,250 7,300 7,350	7,250 7,300 7,350 7,400	224 220	2,312 2,312 2,312 2,312 2,312	2,910 2,930
800 850 900 950	850 900 950 1,000	63 67 71 75	281 298 315 332	330 350 370 390	3,000 3,050 3,100 3,150	3,050 3,100 3,150 3,200	235 239	1,046 1,063	1,210 1,230 1,250 1,270	5,200 5,250 5,300 5,350	5,250 5,300 5,350 5,400	347 1,777 347 1,794 347 1,81 347 1,828	4 2,110 1 2,130	7,400 7,450 7,500 7,550	7,450 7,500 7,550 7,600	208 205	2,312 2,312 2,312 2,312 2,312	2,990 3,010
1,000 1,050 1,100 1,150	1,050 1,100 1,150 1,200	78 82 86 90	349 366 383 400	410 430 450 470	3,200 3,250 3,300 3,350	3,250 3,300 3,350 3,400	251 254	1,114 1,131	1,290 1,310 1,330 1,350	5,400 5,450 5,500 5,550	5,450 5,500 5,550 5,600	347 1,849 347 1,862 347 1,879 347 1,890	2 2,190 7 2,210	7,600 7,650 7,700 7,750	7,650 7,700 7,750 7,800	193 189	2,312 2,312 2,312 2,312 2,312	3,070 3,090
1,200 1,250 1,300 1,350	1,250 1,300 1,350 1,400	94 98 101 105	417 434 451 468	490 510 530 550	3,400 3,450 3,500 3,550	3,450 3,500 3,550 3,600	266 270	1,182 1,199	1,370 1,390 1,410 1,430	5,600 5,650 5,700 5,750	5,650 5,700 5,750 5,800	347 1,913 347 1,930 342 1,94 339 1,964	2,270 7 2,290	7,800 7,850 7,900 7,950	7,850 7,900 7,950 8,000	178 174	2,312 2,312 2,312 2,312 2,312	3,150 3,170
1,400 1,450 1,500 1,550	1,450 1,500 1,550 1,600	109 113 117 120	485 502 519 536	570 590 610 630	3,600 3,650 3,700 3,750	3,650 3,700 3,750 3,800	281 285	1,250 1,267	1,450 1,470 1,490 1,510	5,800 5,850 5,900 5,950	5,850 5,900 5,950 6,000	335 1,98 331 1,998 327 2,019 323 2,032	3 2,350 5 2,370	8,000 8,050 8,100 8,150	8,050 8,100 8,150 8,200	163 159	2,312 2,312 2,312 2,312 2,312	3,230 3,250
1,600 1,650 1,700 1,750	1,650 1,700 1,750 1,800	124 128 132 136	553 570 587 604	650 670 690 710	3,800 3,850 3,900 3,950	3,850 3,900 3,950 4,000	296 300	1,318 1,335	1,530 1,550 1,570 1,590	6,000 6,050 6,100 6,150	6,050 6,100 6,150 6,200	319 2,049 316 2,060 312 2,083 308 2,100	5 2,430 3 2,450	8,200 8,250 8,300 8,350	8,250 8,300 8,350 8,400	147 143	2,312 2,312 2,312 2,312 2,312	3,310 3,330
1,800 1,850 1,900 1,950	1,850 1,900 1,950 2,000	140 143 147 151	621 638 655 672	730 750 770 790	4,000 4,050 4,100 4,150	4,050 4,100 4,150 4,200	312 316	1,386 1,403	1,610 1,630 1,650 1,670	6,200 6,250 6,300 6,350	6,250 6,300 6,350 6,400	304 2,11 300 2,134 296 2,15 293 2,168	4 2,510 1 2,530	8,400 8,450 8,500 8,550	8,450 8,500 8,550 8,600	132 128	2,312 2,312 2,312 2,312 2,312	3,390 3,410
2,000 2,050 2,100 2,150	2,050 2,100 2,150 2,200	155 159 163 166	689 706 723 740	810 830 850 870	4,200 4,250 4,300 4,350	4,250 4,300 4,350 4,400	327 331	1,454 1,471	1,690 1,710 1,730 1,750	6,400 6,450 6,500 6,550	6,450 6,500 6,550 6,600	289 2,18 285 2,20 281 2,21 277 2,23	2 2,590 9 2,610	8,600 8,650 8,700 8,750	8,650 8,700 8,750 8,800	117 113	2,312 2,312 2,312 2,312 2,312	3,470 3,490

(Continued)

Need more information or forms? See page 7.

1999 E	Earnec	Income Credit	(EIC) Table	Continued (	Caution: This	s is <b>not</b> a tax tab	ole.)	
If the an you are up from workshe	looking the	And you have— No One Two children child children	If the amount you are looking up from the worksheet is—	And you have— No One Two children child children	If the amount you are looking up from the worksheet is—	And you have— No One Two children child children	If the amount you are looking up from the worksheet is—	And you have— No One Two children child children
At least	But less than	Your credit is—	At But less least than	Your credit is—	At But less least than	Your credit is—	At But less least than	Your credit is—
8,800 8,850 8,900 8,950	8,850 8,900 8,950 9,000	1052,3123,5301012,3123,550982,3123,570942,3123,590	13,850 13,900 13,900 13,950 13,950 14,000 14,000 14,050	0 2,086 3,518 0 2,078 3,507 0 2,070 3,497 0 2,062 3,486	16,650 16,700 16,700 16,750 16,750 16,800 16,800 16,850	0 1,638 2,928 0 1,630 2,918 0 1,622 2,907 0 1,614 2,897	19,450 19,500 19,500 19,550 19,550 19,600 19,600 19,650	0 1,191 2,339 0 1,183 2,328 0 1,175 2,318 0 1,167 2,307
9,000 9,050 9,100 9,150	9,050 9,100 9,150 9,200	902,3123,610862,3123,630822,3123,650782,3123,670	14,050 14,100 14,100 14,150 14,150 14,200 14,200 14,250	$\begin{array}{ccccc} 0 & 2,054 & 3,476 \\ 0 & 2,046 & 3,465 \\ 0 & 2,038 & 3,455 \\ 0 & 2,030 & 3,444 \end{array}$	16,850 16,900 16,900 16,950 16,950 17,000 17,000 17,050	0 1,606 2,886 0 1,598 2,876 0 1,591 2,865 0 1,583 2,855	19,650 19,700 19,700 19,750 19,750 19,800 19,800 19,850	0 1,159 2,297 0 1,151 2,286 0 1,143 2,275 0 1,135 2,265
9,200 9,250 9,300 9,350	9,250 9,300 9,350 9,400	75 2,312 3,690 71 2,312 3,710 67 2,312 3,730 63 2,312 3,750	14,250 14,300 14,300 14,350 14,350 14,400 14,400 14,450	0 2,022 3,434 0 2,014 3,423 0 2,006 3,413 0 1,998 3,402	17,050 17,100 17,100 17,150 17,150 17,200 17,200 17,250	0 1,575 2,844 0 1,567 2,834 0 1,559 2,823 0 1,551 2,812	19,85019,90019,90019,95019,95020,00020,00020,050	0 1,127 2,254 0 1,119 2,244 0 1,111 2,233 0 1,103 2,223
9,400 9,450 9,500 9,550	9,450 9,500 9,550 9,600	592,3123,770552,3123,790522,3123,816482,3123,816	14,450 14,500 14,500 14,550 14,550 14,600 14,600 14,650	0 1,990 3,392 0 1,982 3,381 0 1,974 3,371 0 1,966 3,360	17,250 17,300 17,300 17,350 17,350 17,400 17,400 17,450	0 1,543 2,802 0 1,535 2,791 0 1,527 2,781 0 1,519 2,770	20,050 20,100 20,100 20,150 20,150 20,200 20,200 20,250	0 1,095 2,212 0 1,087 2,202 0 1,079 2,191 0 1,071 2,181
9,600 9,650 9,700 9,750	9,650 9,700 9,750 9,800	44 2,312 3,816 40 2,312 3,816 36 2,312 3,816 33 2,312 3,816	14,650 14,700 14,700 14,750 14,750 14,800 14,800 14,850	0 1,958 3,350 0 1,950 3,339 0 1,942 3,328 0 1,934 3,318	17,450 17,500 17,500 17,550 17,550 17,600 17,600 17,650	0 1,511 2,760 0 1,503 2,749 0 1,495 2,739 0 1,487 2,728	20,250 20,300 20,300 20,350 20,350 20,400 20,400 20,450	0 1,063 2,170 0 1,055 2,160 0 1,047 2,149 0 1,039 2,139
9,800 9,850 9,900 9,950	9,850 9,900 9,950 10,000	29 2,312 3,816 25 2,312 3,816 21 2,312 3,816 17 2,312 3,816	14,850 14,900 14,900 14,950 14,950 15,000 15,000 15,050	0 1,926 3,307 0 1,918 3,297 0 1,910 3,286 0 1,902 3,276	17,650 17,700 17,700 17,750 17,750 17,800 17,800 17,850	0 1,479 2,718 0 1,471 2,707 0 1,463 2,697 0 1,455 2,686	20,45020,50020,50020,55020,55020,60020,60020,650	0 1,031 2,128 0 1,023 2,118 0 1,015 2,107 0 1,007 2,096
10,000 10,050 10,100 10,150	10,050 10,100 10,150 10,200	13 2,312 3,816 10 2,312 3,816 6 2,312 3,816 2 2,312 3,816	15,050 15,100 15,100 15,150 15,150 15,200 15,200 15,250	0 1,894 3,265 0 1,886 3,255 0 1,878 3,244 0 1,870 3,234	17,850 17,900 17,900 17,950 17,950 18,000 18,000 18,050	0 1,447 2,676 0 1,439 2,665 0 1,431 2,655 0 1,423 2,644	20,65020,70020,70020,75020,75020,80020,80020,850	0 999 2,086 0 991 2,075 0 983 2,065 0 975 2,054
12,500	12,500 12,550 12,600 12,650	0 2,312 3,816 0 2,302 3,802 0 2,294 3,792 0 2,286 3,781	15,250 15,300 15,300 15,350 15,350 15,400 15,400 15,450	0 1,862 3,223 0 1,854 3,213 0 1,846 3,202 0 1,838 3,192	18,050 18,100 18,100 18,150 18,150 18,200 18,200 18,250	0 1,415 2,633 0 1,407 2,623 0 1,399 2,612 0 1,391 2,602	20,850 20,900 20,900 20,950 20,950 21,000 21,000 21,050	0 967 2,044 0 959 2,033 0 951 2,023 0 943 2,012
12,650 12,700 12,750 12,800	12,750 12,800	0 2,278 3,771 0 2,270 3,760 0 2,262 3,750 0 2,254 3,739	15,450 15,500 15,500 15,550 15,550 15,600 15,600 15,650	0 1,830 3,181 0 1,822 3,171 0 1,814 3,160 0 1,806 3,149		0 1,383 2,591 0 1,375 2,581 0 1,367 2,570 0 1,359 2,560	21,050 21,100 21,100 21,150 21,150 21,200 21,200 21,250	0 935 2,002 0 927 1,991 0 919 1,981 0 911 1,970
12,850 12,900 12,950 13,000	12,950 13,000	0 2,246 3,729 0 2,238 3,718 0 2,230 3,708 0 2,222 3,697	15,650 15,700 15,700 15,750 15,750 15,800 15,800 15,850	0 1,798 3,139 0 1,790 3,128 0 1,782 3,118 0 1,774 3,107	18,450 18,500 18,500 18,550 18,550 18,600 18,600 18,650	0 1,351 2,549 0 1,343 2,539 0 1,335 2,528 0 1,327 2,518	21,250 21,300 21,300 21,350 21,350 21,400 21,400 21,450	0 903 1,960 0 895 1,949 0 887 1,939 0 879 1,928
13,050 13,100 13,150 13,200	13,150 13,200	0 2,214 3,686 0 2,206 3,676 0 2,198 3,665 0 2,190 3,655	15,850 15,900 15,900 15,950 15,950 16,000 16,000 16,050	0 1,766 3,097 0 1,758 3,086 0 1,750 3,076 0 1,742 3,065	18,650 18,700 18,700 18,750 18,750 18,800 18,800 18,850	0 1,319 2,507 0 1,311 2,497 0 1,303 2,486 0 1,295 2,476	21,450 21,500 21,500 21,550 21,550 21,600 21,600 21,650	0 871 1,917 0 863 1,907 0 855 1,896 0 847 1,886
13,250 13,300 13,350 13,400	13,350 13,400	0 2,182 3,644 0 2,174 3,634 0 2,166 3,623 0 2,158 3,613	16,050 16,100 16,100 16,150 16,150 16,200 16,200 16,250	0 1,734 3,055 0 1,726 3,044 0 1,718 3,034 0 1,710 3,023	18,850 18,900 18,900 18,950 18,950 19,000 19,000 19,050	0 1,287 2,465 0 1,279 2,454 0 1,271 2,444 0 1,263 2,433	21,650 21,700 21,700 21,750 21,750 21,800 21,800 21,850	0 839 1,875 0 831 1,865 0 823 1,854 0 815 1,844
13,450 13,500 13,550 13,600	13,550 13,600	0 2,150 3,602 0 2,142 3,592 0 2,134 3,581 0 2,126 3,571	16,250 16,300 16,300 16,350 16,350 16,400 16,400 16,450	0 1,702 3,013 0 1,694 3,002 0 1,686 2,992 0 1,678 2,981		0 1,255 2,423 0 1,247 2,412 0 1,239 2,402 0 1,231 2,391	21,850 21,900 21,900 21,950 21,950 22,000 22,000 22,050	0 807 1,833 0 799 1,823 0 792 1,812 0 784 1,802
13,650 13,700 13,750 13,800	13,750 13,800	0 2,118 3,560 0 2,110 3,550 0 2,102 3,539 0 2,094 3,529	16,450 16,500 16,500 16,550 16,550 16,600 16,600 16,650	0 1,670 2,970 0 1,662 2,960 0 1,654 2,949 0 1,646 2,939	19,350 19,400	0 1,223 2,381 0 1,215 2,370 0 1,207 2,360 0 1,199 2,349	22,050 22,100 22,100 22,150 22,150 22,200 22,200 22,250	0 776 1,791 0 768 1,781 0 760 1,770 0 752 1,759

(Continued)

1999 E	Earned	l Inco	me (	Credit	(EIC)	Table	Contin	ued	(	Cautio	<b>n</b> : This	is <b>no</b>	t a ta	ix tab	ole.)				
If the an you are		And	you ha	ave—	If the an	nount looking	And	/ou ha\	/e—	If the an you are		And	you ha	/e—	If the ar		And	you hav	/e—
up from workshe	the	No children	One child	Two children	up from worksh	the	No children	One child	Two children	up from workshe	the	No children	One child	Two children	up from workshe	the	No children	One child	Two children
At least	But less than	Your	credit	is—	At least	But less than	Your	credit	is—	At least	But less than	Your	credit i	s—	At least	But less than	Your	credit	is—
22,250 22,300		0		1,749	24,450	24,500 24,550	0 0		1,286		26,700	0	40 32	822		28,900 28,950	0 0	0 0	359 348
22,350	22,400	0 0	728	1,738 1,728	24,550	24,600	0	376	1,275 1,265	26,750	•	0 0	32 24	812 801	28,950	29,000	0	0	338
22,400	22,450	0	720	1,717	24,600	24,650	0	368	1,254	26,800	26,850	0	16	791	29,000	29,050	0	0	327
22,450 22,500		0 0		1,707		24,700	0 0		1,244		26,900	0 0	8	780 770		29,100 29,150	0 0	0 0	317 306
22,500		0		1,696 1,686	24,700 24,750	•	0	352 344	1,233 1,222	26,900 26,950	26,950 27,000	0	0	759		29,150 29,200	0	0	300 296
22,600	22,650	0	688	1,675	24,800	24,850	0	336	1,212	27,000	27,050	0	0	749	29,200	29,250	0	0	285
22,650		0		1,665	24,850	•	0 0		1,201		27,100	0 0	0 0	738	29,250		0 0	0 0	275 264
22,700 22,750		0 0		1,654 1,644	24,900 24,950		0		1,191 1,180	27,150		0	0	728 717	29,300 29,350		0	0	204 254
22,800		0	656	1,633	25,000	25,050	0	304	1,170	27,200	27,250	0	0	706	29,400	29,450	0	0	243
22,850		0		1,623	25,050		0		1,159		27,300	0	0	696		29,500	0	0	233
22,900 22,950		0 0		1,612 1,602	25,100 25,150		0 0		1,149 1,138	27,300	27,350 27,400	0 0	0 0	685 675	29,500	29,550 29,600	0 0	0 0	222 212
23,000	•	0		1,591		25,250	0	272	1,128	27,400	27,450	0	0	664	29,600	29,650	0	0	201
23,050		0		1,580		25,300	0		1,117	27,450		0	0	654		29,700	0	0	191
23,100 23,150		0 0		1,570 1,559	25,300 25,350		0 0		1,107 1,096	27,500	27,550 27,600	0 0	0 0	643 633	29,700	29,750 29,800	0 0	0 0	180 169
23,200		Ő		1,549	25,400		0	240	1,086	27,600	27,650	0	0	622	29,800	29,850	0	0	159
23,250		0		1,538	25,450		0		1,075		27,700	0	0	612	29,850		0	0	148
23,300 23,350		0 0		1,528 1,517	25,500 25,550		0 0		1,065 1,054	27,750	27,750 27,800	0 0	0 0	601 591	29,900 29,950		0 0	0 0	138 127
23,400		Ő		1,507		25,650	0		1,043	27,800	27,850	0	0	580	30,000	30,050	0	0	117
23,450		0	552	1,496		25,700	0		1,033		27,900	0	0	570	30,050		0	0	106
23,500 23,550		0 0		1,486 1,475	25,700 25,750		0 0	192	1,022 1,012	27,900	27,950 28,000	0 0	0 0	559 549	30,100 30,150		0 0	0 0	96 85
23,600		0		1,475		25,850	0		1,001	28,000	•	0	0	538	30,200	30,250	0	0	75
23,650	23,700	0	520	1,454	25,850	•	0	168	991	28,050		0	0	527	30,250		0	0	64
23,700 23,750		0 0		1,444 1,433	25,900 25,950		0 0	160 152	980 970	28,100 28,150	•	0 0	0 0	517 506	30,300 30,350		0 0	0	54 43
23,800		0		1,423		•	Ő	144	959	28,200	•	0	0	496	30,400		0	0	33
23,850		0		1,412		26,100	0	136	949		28,300	0	0	485		30,500	0	0	22
23,900 23,950		0 0		1,401 1,391	26,100	26,150 26,200	0 0	128 120	938 928		28,350 28,400	0 0	0 0	475 464		30,550 30,580	0 0	0 0	12 3
24,000		0		1,380		26,250	0	112	917		28,450	Ő	0	454	30,580	or more	0	0	0
24,050		0		1,370		26,300	0	104	907		28,500	0	0	443					
24,100 24,150		0 0		1,359 1,349	26,300	26,350 26,400	0 0	96 88	896 886		28,550 28,600	0 0	0 0	433 422					
24,130		0		1,338		26,450	0	80	875		28,650	0	0	412					
24,250		0		1,328	26,450		0	72	864		28,700	0	0	401					
24,300 24,350		0 0		1,317 1,307		26,550 26,600	0 0	64 56	854 843		28,750 28,800	0 0	0 0	391 380					
24,330		0		1,296		26,650	0	48	833		28,850	0	0	370					
					•					•					•				

\*If the amount you are looking up from the worksheet is at least \$26,900 but less than \$26,928, your credit is \$2. Otherwise, you cannot take the credit.

### Line 60

### Additional Child Tax Credit

# What Is the Additional Child Tax Credit?

This credit is for certain people who have three or more qualifying children as defined in the instructions for line 6c, column (4), on page 19. The additional child tax credit may give you a refund even if you do not owe any tax.

### Two Steps To Take the Additional Child Tax Credit!

**Step 1.** Be sure you figured the amount, if any, of your child tax credit. See the instructions for Form 1040, line 43, that begin on page 33.

**Step 2.** Read the **TIP** at the end of your Child Tax Credit Worksheet. Use Form 8812 to see if you can take the additional child tax credit only if you meet the two conditions given in that TIP.

### Line 61

# Amount Paid With Request for Extension To File

If you either filed **Form 4868** or used your credit card to get an automatic extension of time to file Form 1040, enter any amount you paid with that form or credit card. If you paid by credit card, do not include on line 61 the convenience fee you were charged. Also, include any amounts paid with **Form 2688** or **2350**.

### Line 62

# Excess Social Security and RRTA Tax Withheld

If you, or your spouse if filing a joint return, had more than one employer for 1999 and total wages of more than \$72,600, too much social security tax may have been withheld. You can take a credit on this line for the amount withheld in excess of \$4,501.20. But if any one employer withheld more than \$4,501.20, you must ask that employer to refund the excess to you. You cannot claim it on your return. Figure this amount separately for you and your spouse. If you had more than one railroad employer for 1999 and your total compensation was over \$53,700, too much railroad retirement (RRTA) tax may have been withheld.

For more details, see Pub. 505.

### Line 63

### **Other Payments**

Check the box(es) on line 63 to report any credit from **Form 2439** or **4136**.

# Refund

### Line 65

### **Amount Overpaid**

If line 65 is under \$1, we will send a refund only on written request. If you want to check the status of your refund, please wait at least 4 weeks from the date you filed your return to do so. See page 10 for details.



If the amount you overpaid is large, you may want to decrease the amount of income tax withheld from your pay. See **Income** 

Tax Withholding and Estimated Tax Payments for 2000 on page 51.

### **Refund Offset**

If you owe past-due Federal tax, state income tax, child support, spousal support, or certain Federal nontax debts, such as student loans, all or part of the overpayment on line 65 may be used (offset) to pay the past-due amount. Offsets for Federal taxes are made by the IRS. All other offsets are made by the Treasury Department's Financial Management Service (FMS). You will receive a notice from FMS showing the amount of the offset and the agency receiving it. To find out if you may have an offset or if you have any questions about it, contact the agency(ies) you owe the debt to.

### **Injured Spouse Claim**

If you file a joint return and your spouse has not paid past-due Federal tax, state income tax, child support, spousal support, or a Federal nontax debt, such as a student loan, part or all of the overpayment on line 65 may be used (offset) to pay the past-due amount. But **your** part of the overpayment may be refunded to you after the offset occurs if certain conditions apply and you complete **Form 8379.** For details, use TeleTax topic 203 (see page 10) or see Form 8379.

### Lines 66b Through 66d

### Direct Deposit of Refund

Complete lines 66b through 66d if you want us to directly deposit the amount shown on line 66a into your account at a bank or other financial institution (such as a mutual fund, brokerage firm, or credit union) instead of sending you a check.

### Why Use Direct Deposit?

• You get your refund fast—even faster if you *e-file*!

• Payment is more secure—there is no check to get lost.

• More convenient. No trip to the bank to deposit your check.

• Saves tax dollars. A refund by direct deposit costs less than a check.



You can check with your financial institution to make sure your deposit will be accepted and to get the correct routing and acbare

count numbers.

### Line 66b

The routing number **must** be **nine** digits. The first two digits must be 01 through 12 or 21 through 32. Otherwise, the direct deposit will be rejected and a check sent instead. On the sample check on page 49, the routing number is 250250025.

Your check may state that it is payable through a bank different from the financial institution at which you have your checking account. If so, do not use the routing number on that check. Instead, contact your financial institution for the correct routing number to enter on this line.

### Line 66d

The account number can be up to 17 characters (both numbers and letters). Include hyphens but omit spaces and special symbols. Enter the number from left to right and leave any unused boxes blank. On the sample check below, the account number is 20202086. Be sure **not** to include the check number.



Some financial institutions will not allow a joint refund to be deposited into an individual ac-

count. The IRS is not responsible if a financial institution refuses a direct deposit.

### Line 67

# Applied to 2000 Estimated Tax

Enter on line 67 the amount, if any, of the overpayment on line 65 you want applied to your 2000 estimated tax. We will apply this amount to your account unless you attach a statement requesting us to apply it to your spouse's account. Include your spouse's social security number. This election to apply part or all of the amount overpaid to your 2000 estimated tax cannot be changed later.

## Amount You Owe

### Line 68

### Amount You Owe



You do not have to pay if line 68 is under \$1.

Include any estimated tax penalty from line 69 in the amount you enter on line 68.

You can pay by check, money order, or credit card (American Express® Card, MasterCard®, or Discover® Card).

To pay by check or money order, make it payable to the "United States Treasury" for the full amount due. **Do not** send cash. Write "1999 Form 1040" and your name, address, daytime telephone number, and social security number (SSN) on your payment. If you are filing a joint return, enter the SSN shown first on your tax return.

To help us process your payment, enter the amount on the right side of the check like this: \$ XXX.XX. Do not use dashes or lines (for example, do not enter "\$ XXX-" or "\$ XXX  $\frac{XX}{100}$ ").

Then, please complete **Form 1040-V** following the instructions on that form and enclose it in the envelope with your payment.

To pay by credit card, call 1-888-2PAY-TAX (1-888-272-9829) tollfree and follow the instructions. A convenience fee will be charged by the credit card processor based on the amount you are paying. You will be told what the fee is when you call and you will have the option to either continue or cancel the call. You can also find out what the fee will be on the Internet at www.8882paytax.com. If you paid by credit card, enter the confirmation number you were given at the end of the call on page 1 of Form 1040 in the upper left corner.

**Do not** include any estimated tax payment in your check, money order, or amount you charge. Instead, make the estimated tax payment separately.



You may need to (a) increase the amount of income tax withheld from your pay or (b) make estimated tax payments for 2000.

See Income Tax Withholding and Estimated Tax Payments for 2000 on page 51.

### What if You Cannot Pay?

If you cannot pay the full amount shown on line 68 when you file, you may ask to make monthly installment payments. You may have up to 60 months to pay. However, you will be charged interest and may be charged a late payment penalty on the tax not paid by April 17, 2000, even if your request to pay in installments is granted. You must also pay a fee. To limit the interest and penalty charges, pay as much of the tax as possible when you file. But before requesting an installment agreement, you should consider other less costly alternatives, such as a bank loan.

To ask for an installment agreement, use **Form 9465.** You should receive a response to your request for installments within 30 days. But if you file your return after March 31, it may take us longer to reply.

### Line 69

### Estimated Tax Penalty

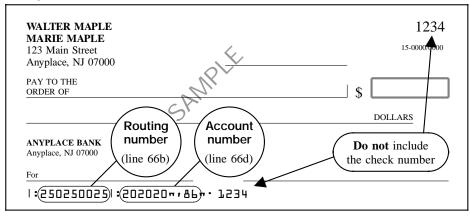


You must include household employment taxes reported on line 55 to see if you owe the penalty if line 57 is more than zero

**or** you would owe the penalty even if you did not include those taxes. But if you entered an amount on Schedule H, line 7, include the total of that amount plus the amount on Form 1040, line 55.

(Continued on page 50)

### Sample Check



Note. The routing and account numbers may be in different places on your check.

You may owe this penalty if:

• Line 68 is at least \$1,000 and it is more than 10% of the tax shown on your return, or

• You did not pay enough estimated tax by any of the due dates. This is true even if you are due a refund.

For most people, the "tax shown on your return" is the amount on line 56 minus the total of any amounts shown on lines 59a and 60 and Forms 8828, 4137, 4136, and 5329 (Parts III, IV, V, VI, and VII only).

**Exceptions.** You will not owe the penalty if your 1998 tax return was for a tax year of 12 full months AND **either** of the following applies.

**1.** You had no tax liability for 1998 and you were a U.S. citizen or resident for all of 1998, **or** 

**2.** The total of lines 57, 58, and 62 on your 1999 return is at least as much as the tax liability shown on your 1998 return. Your estimated tax payments for 1999 must have been made on time and for the required amount.



If your 1998 adjusted gross income was over \$150,000 (over \$75,000 if your 1999 filing status is married filing separately), item

**2** above applies only if the total of lines 57, 58, and 62 on your 1999 return is at least 105% of the tax liability shown on your 1998 return. This rule does not apply to farmers and fishermen.

### Figuring the Penalty

If the **Exceptions** above do not apply and you choose to figure the penalty yourself, see Form 2210 (or 2210-F for farmers and fishermen) to find out if you owe the penalty. If so, you can use the form to figure the amount. In certain situations, you may be able to lower your penalty. For details, see the Instructions for Form 2210 (or 2210-F). Enter the penalty on Form 1040, line 69. Add the penalty to any tax due and enter the total on line 68. If you are due a refund, subtract the penalty from the overpayment you show on line 65. Do not file Form 2210 with your return unless Form 2210 indicates that you must do so. Instead, keep it for your records.



Because Form 2210 is complicated, if you want to, you can leave line 69 blank and the IRS will figure the penalty and send you

a bill. We will not charge you interest on the penalty if you pay by the date specified on the bill.

## Sign Your Return

Form 1040 is not considered a valid return unless you sign it. If you are filing a joint return, your spouse must also sign. If you have someone prepare your return, you are still responsible for the correctness of the return. If you are filing a joint return as a surviving spouse, see **Death of a Taxpayer** on page 51.

### Child's Return

If your child cannot sign the return, either parent may sign the child's name in the space provided. Then, add "By (your signature), parent for minor child."

### **Daytime Telephone Number**

Although providing your daytime telephone number is optional, doing so may help speed the processing of your return. We may have questions about items on your return, such as the earned income credit, credit for child and dependent care expenses, etc. By answering our questions over the telephone, we may be able to continue processing your return without mailing you a letter. If you are filing a joint return, you may enter either your or your spouse's daytime telephone number.

# Paid Preparer Must Sign Your Return

Generally, anyone you pay to prepare your return must sign it by hand in the space provided. Signature stamps or labels cannot be used. The preparer must give you a copy of the return for your records. Someone who prepares your return but does not charge you should not sign your return.

## Assemble Your Return

Assemble any schedules and forms behind Form 1040 in order of the "Attachment Sequence No." shown in the upper right corner of the schedule or form. If you have supporting statements, arrange them in the same order as the schedules or forms they support and attach them last. **Do not** attach correspondence or other items unless required to do so. Attach the first copy or Copy B of Forms W-2, W-2G, and 2439 to the front of Form 1040. Also attach Form(s) 1099-R if tax was withheld.

## How To Avoid Common Mistakes

Mistakes may delay your refund or result in notices being sent to you.

**1.** Be sure to enter your social security number (SSN) in the space provided on page 1 of Form 1040. If you are married filing a joint or separate return, also enter your spouse's SSN. Be sure to enter your SSN in the space next to your name.

**2.** Make sure you entered the correct name and SSN for each dependent you claim on line 6c. Also, make sure you check the box in column (4) of line 6c for each dependent who is also a qualifying child for the child tax credit.

**3.** Check your math, especially for the child tax credit, earned income credit, taxable social security benefits, total income, itemized deductions or standard deduction, deduction for exemptions, taxable income, total tax, Federal income tax withheld, and refund or amount you owe.

**4.** Be sure you use the correct method to figure your tax. See the instructions for line 40 that begin on page 31.

**5.** Make sure your name and address are correct on the peel-off label. If not, enter the correct information.

**6.** If you are taking the standard deduction and you checked any box on line 35a or you (or your spouse if filing jointly) can be claimed as a dependent on someone's return, see page 30 to be sure you entered the correct amount on line 36.

**7.** If you are married filing jointly and did not get a peel-off label, enter your and your spouse's name in the same order as shown on your last return.

**8.** If you received capital gain distributions but were not required to file Schedule D, make sure you check the box on line 13.

**9.** Remember to **sign** and date Form 1040 and enter your occupation.

**10.** Attach your W-2 form(s) and other required forms and schedules. Put all forms and schedules in the proper order. See **Assemble Your Return** on this page.

**11.** If you owe tax and are paying by check or money order, be sure to include all the required information on your payment. See the instructions for line 68 on page 49 for details.

# **General Information**

## What Are Your Rights as a Taxpayer?

You have the right to be treated fairly, professionally, promptly, and courteously by IRS employees. Our goal at the IRS is to protect your rights so that you will have the highest confidence in the integrity, efficiency, and fairness of our tax system. To ensure that you always receive such treatment, you should know about the many rights you have at each step of the tax process. For details, see **Pub. 1.** 

## Innocent Spouse Relief

You may qualify for relief from liability for tax on a joint return if (1) there is an understatement of tax because your spouse omitted income or claimed false deductions or credits, (2) you are divorced, separated, or no longer living with your spouse, or (3) given all the facts and circumstances, it would be unfair to hold you liable for the tax. See Form 8857 or Pub. 971 for more details.

### Income Tax Withholding and Estimated Tax Payments for 2000

If the amount you owe or the amount you overpaid is large, you may want to file a new Form W-4 with your employer to change the amount of income tax withheld from your 2000 pay. In general, you do not have to make estimated tax payments if you expect that your 2000 Form 1040 will show a tax refund or a tax balance due the IRS of less than \$1,000. If your total estimated tax (including any household employment taxes or alternative minimum tax) for 2000 is \$1,000 or more, see Form 1040-ES. It has a worksheet you can use to see if you have to make estimated tax payments. For more details, see Pub. 505.

## Do Both the Name and SSN on Your Tax Forms Agree With Your Social Security Card?

If not, your refund may be delayed or you may not receive credit for your social security earnings. If your Form W-2, Form 1099, or other tax document shows an incorrect SSN or name, notify your employer or the form-issuing agent as soon as possible to make sure your earnings are credited to your social security record. If the name or SSN on your social security card is incorrect, call the Social Security Administration at 1-800-772-1213.

## How Do You Make a Gift To Reduce the Public Debt?

If you wish to do so, make a check payable to "Bureau of the Public Debt." You can send it to: Bureau of the Public Debt, Department G, P.O. Box 2188, Parkersburg, WV 26106-2188. Or, you can enclose the check with your income tax return when you file. Do not add your gift to any tax you may owe. See page 49 for details on how to pay any tax you owe.



If you itemize your deductions for 2000, you may be able to deduct this gift.

# Address Change

If you move after you file, always notify in writing the Internal Revenue Service Center where you filed your last return, or the Chief, Customer Service Division, at your local IRS district office. You can use **Form 8822** to notify us of your new address.

## How Long Should Records Be Kept?

Keep a copy of your tax return, worksheets you used, and records of all items appearing on it (such as W-2 and 1099 forms) until the statute of limitations runs out for that return. Usually, this is 3 years from the date the return was due or filed, or 2 years from the date the tax was paid, whichever is later. You should keep some records longer. For example, keep property records (including those on your home) as long as they are needed to figure the basis of the original or replacement property. For more details, see **Pub. 552.** 

## **Amended Return**

File **Form 1040X** to change a return you already filed. Generally, Form 1040X must be filed within 3 years after the date the original return was filed, or within 2 years after the date the tax was paid, whichever is later. But you may have more time to file Form 1040X if you are physically or mentally unable to manage your financial affairs. See **Pub. 556** for details.

# Need a Copy of Your Tax Return?

If you need a copy of your tax return, use **Form 4506.** If you have questions about your account, call or write your local IRS office. If you want a printed copy of your account, it will be mailed to you free of charge.

# Death of a Taxpayer

If a taxpayer died before filing a return for 1999, the taxpayer's spouse or personal representative may have to file and sign a return for that taxpayer. A personal representative can be an executor, administrator, or anyone who is in charge of the deceased taxpayer's property. If the deceased taxpayer did not have to file a return but had tax withheld, a return must be filed to get a refund. The person who files the return should enter **"DECEASED,"** the deceased taxpayer's name, and the date of death across the top of the return. If your spouse died in 1999 and you did not remarry in 1999, you can file a joint return. You can also file a joint return if your spouse died in 2000 before filing a 1999 return. A joint return should show your spouse's 1999 income before death and your income for all of 1999. Enter "Filing as surviving spouse" in the area where you sign the return. If someone else is the personal representative, he or she must also sign.

The surviving spouse or personal representative should promptly notify all payers of income, including financial institutions, of the taxpayer's death. This will ensure the proper reporting of income earned by the taxpayer's estate or heirs. A deceased taxpayer's social security number should not be used for tax years after the year of death, except for estate tax return purposes.

# Claiming a Refund for a Deceased Taxpayer

If you are filing a joint return as a surviving spouse, you only need to file the tax return to claim the refund. If you are a court-appointed representative, file the return **and** attach a copy of the certificate that shows your appointment. All other filers requesting the deceased taxpayer's refund must file the return and attach **Form 1310.** 

For more details, use TeleTax topic 356 (see page 10) or see **Pub. 559.** 



CLICK. ZIP. FAST ROUND TRIP

# Explore IRS *e-file!*Fast Accurate

• Secure

Millions of people just like you file their tax returns electronically using an IRS *e-file* option because of the many advantages:

• A fast refund in half the time—even faster with Direct Deposit

• File now, pay later—with a credit card or Direct Debit you can wait to pay up until April 17, 2000

• Less chance of receiving an error notice from the IRS because IRS *e-file* is more accurate than a paper return

• File your Federal and state tax returns together

• An acknowledgement of IRS receipt within 48 hours

• Free and low-cost alternatives available

• Privacy and security are assured

• Chance of an audit is not greater than a paper return

### Here's How You Can Participate With IRS *e-file*

# Use an Authorized IRS *e-file* Provider



Many tax professionals file tax returns electronically for their clients. You can prepare your own return and have a professional electronically trans-

mit it to the IRS or you can have your return prepared and transmitted by the tax professional. Depending on the tax professional and the specific services requested, a fee may be charged. Look for the "Authorized IRS *e-file* Provider" sign.

# IRS *e-file* Through Your Personal Computer

You can file your tax return in a fast, convenient way through your personal computer right from home. Tax preparation software is available at your local computer retailer or through various web sites over the Internet. For a list of participating software companies, go to www.irs.gov, click on "Electronic Services" and then click on "On-Line Filing Companies." You can also find a list of IRS partners that provide free or low-cost IRS e-file options by clicking on "Electronic Services" and then on "IRS e-file Partners." Depending on which software program you use to file your taxes, you will need a modem and/or Internet access. You can file 24 hours a day, 7 days a week.

### IRS e-file Using a Telephone



For millions of eligible taxpayers, TeleFile is the easiest way to file. Tele-File allows you to file your simple Federal tax return

using a touch-tone phone. Only taxpayers who receive the TeleFile Tax Package in the mail are eligible to use this IRS *e-file* option. Just fill in the tax record in the booklet, pick up a phone, and call the toll-free number any time day or night. TeleFile is completely paperless—there are no forms to mail. It usually takes about 10 minutes and is absolutely free. **Parents! If your children receive a TeleFile Tax Package, please encourage them to use TeleFile!** 

# IRS *e-file* Through Employers and Financial Institutions

Some businesses offer free e-filing to their employees. Others offer it for a fee to customers. Ask your employer or financial institution if they offer IRS *e-file* to employees, members, or customers.

### Visit a VITA or TCE Site

Volunteer Income Tax Assistance (VITA) and Tax Counseling for the Elderly (TCE) sites are open to low-income individuals, others who need help with their tax returns, and the elderly. Both programs are free and can be found in community locations such as libraries, colleges, universities, shopping malls, and retirement and senior centers. Ask for IRS *e-file* at these sites.

### **Electronic Payment Options**

If you have a balance due, you can make your payment electronically. To pay by credit card, call **1-888-2PAY-TAX** (1-888-272-9829). You can also pay by authorizing a Direct Debit from your checking or savings account on the date you choose any time up to April 17, 2000.

# Other Ways To Get Help

# Send Your Written Questions to the IRS

You may send your written tax questions to your IRS District Director. You should get an answer in about 30 days. If you do not have the address, call us. See page 12. Do not send questions with your return.

### Assistance With Your Return

IRS offices can help you prepare your return. An assister will explain a Form 1040EZ, 1040A, or 1040 with Schedules A and B to you and other taxpayers in a group setting. You may also be able to file your return electronically by computer free of charge at some IRS offices. To find the IRS office nearest you, look in the phone book under "United States Government, Internal Revenue Service" or call us. See page 12 for the number.

### VITA and TCE

These programs help older, disabled, lowincome, and non-English-speaking people fill in their returns. For details, call us. See page 12 for the number. If you received a Federal income tax package in the mail, take it with you when you go for help. Also take a copy of your 1998 tax return if you have it. **Or** to find the nearest AARP Tax-Aide site, visit AARP's Internet Web Site at www.aarp.org/taxaide or call **1-877-227-7844.** 

### **On-Line Services**

If you subscribe to an on-line service, ask about on-line filing or tax information.

# Large-Print Forms and Instructions

**Pub. 1614** has large-print copies of Form 1040, Schedules A, B, D, E, EIC, and R, and Form 1040-V, and their instructions. You can use the large-print forms and schedules as worksheets to figure your tax, but you cannot file on them. You can get Pub. 1614 by phone or mail. See pages 7 and 55.

# Help for People With Disabilities

Telephone help is available using TTY/TDD equipment. See page 12 for the number. Braille materials are available at libraries that have special services for people with disabilities.

# Interest and Penalties



You do not have to figure the amount of any interest or penalties you may owe. Because figuring these amounts can be

complicated, we will do it for you if you want. We will send you a bill for any amount due.

If you include interest or penalties (other than the estimated tax penalty) with your payment, identify and enter the amount in the bottom margin of Form 1040, page 2. Please **do not** include interest or penalties (other than the estimated tax penalty) in the **amount you owe** on line 68.

### Interest

We will charge you interest on taxes not paid by their due date, even if an extension of time to file is granted. We will also charge you interest on penalties imposed for failure to file, negligence, fraud, substantial valuation misstatements, and substantial understatements of tax. Interest is charged on the penalty from the due date of the return (including extensions).

### Penalties

### Late Filing

If you do not file your return by the due date (including extensions), the penalty is usually 5% of the amount due for each month or part of a month your return is late, unless you have a reasonable explanation. If you do, attach it to your return. The penalty cannot usually be more than 25% of the tax due. If your return is more than 60 days late, the minimum penalty will be \$100 or the amount of any tax you owe, whichever is smaller.

### Late Payment of Tax

If you pay your taxes late, the penalty is usually  $\frac{1}{2}$  of 1% of the unpaid amount for each month or part of a month the tax is not paid. The penalty cannot be more than 25% of the unpaid amount. It applies to any unpaid tax on the return. This penalty is in addition to interest charges on late payments.

### **Frivolous Return**

In addition to any other penalties, the law imposes a penalty of \$500 for filing a frivolous return. A frivolous return is one that does not contain information needed to figure the correct tax or shows a substantially incorrect tax because you take a frivolous position or desire to delay or interfere with the tax laws. This includes altering or striking out the preprinted language above the space where you sign.

### Other

Other penalties can be imposed for negligence, substantial understatement of tax, and fraud. Criminal penalties may be imposed for willful failure to file, tax evasion, or making a false statement. See **Pub. 17** for details on some of these penalties.

### Disclosure, Privacy Act, and Paperwork Reduction Act Notice

The IRS Restructuring and Reform Act of 1998, the Privacy Act of 1974, and Paperwork Reduction Act of 1980 require that when we ask you for information we must first tell you our legal right to ask for the information, why we are asking for it, and how it will be used. We must also tell you what could happen if we do not receive it and whether your response is voluntary, required to obtain a benefit, or mandatory under the law.

This notice applies to all papers you file with us, including this tax return. It also applies to any questions we need to ask you so we can complete, correct, or process your return; figure your tax; and collect tax, interest, or penalties.

Our legal right to ask for information is Internal Revenue Code sections 6001, 6011, and 6012(a) and their regulations. They say that you must file a return or statement with us for any tax you are liable for. Your response is mandatory under these sections. Code section 6109 requires that you provide your social security number or individual taxpayer identification number on what you file. This is so we know who you are, and can process your return and other papers. You must fill in all parts of the tax form that apply to you. But you do not have to check the boxes for the Presidential Election Campaign Fund or provide your daytime telephone number.

You are not required to provide the information requested on a form that is subject to the Paperwork Reduction Act unless the form displays a valid OMB control number. Books or records relating to a form or its instructions must be retained as long as their contents may become material in the administration of any Internal Revenue law. We ask for tax return information to carry out the tax laws of the United States. We need it to figure and collect the right amount of tax.

If you do not file a return, do not provide the information we ask for, or provide fraudulent information, you may be charged penalties and be subject to criminal prosecution. We may also have to disallow the exemptions, exclusions, credits, deductions, or adjustments shown on the tax return. This could make the tax higher or delay any refund. Interest may also be charged.

Generally, tax returns and return information are confidential, as stated in Code section 6103. However, Code section 6103 allows or requires the Internal Revenue Service to disclose or give the information shown on your tax return to others as described in the Code. For example, we may disclose your tax information to the Department of Justice, to enforce the tax laws, both civil and criminal, and to cities, states, the District of Columbia, U.S. commonwealths or possessions, and certain foreign governments to carry out their tax laws. We may disclose your tax information to the Department of Treasury and contractors for tax administration purposes; and to other persons as necessary to obtain information which we cannot get in any other way in order to determine the amount of or to collect the tax you owe. We may disclose your tax information to the Comptroller General of the United States to permit the Comptroller General to review the Internal Revenue Service. We may also disclose your tax information to Committees of Congress; Federal, state, and local child support agencies; and to other Federal agencies for the purposes of determining entitlement for benefits or the eligibility for and the repayment of loans.

Please keep this notice with your records. It may help you if we ask you for other information. If you have questions about the rules for filing and giving information, please call or visit any Internal Revenue Service office.

### The Time It Takes To Prepare Your Return

We try to create forms and instructions that can be easily understood. Often this is difficult to do because our tax laws are very complex. For some people with income mostly from wages, filling in the forms is easy. For others who have businesses, pensions, stocks, rental income, or other investments, it is more difficult.

### We Welcome Comments on Forms

If you have comments concerning the accuracy of the time estimates shown below or suggestions for making these forms simpler, we would be happy to hear from you. You can e-mail us your suggestions and comments through the IRS Internet Home Page (www.irs.gov/help/email.html) or write to the Tax Forms Committee, Western Area Distribution Center, Rancho Cordova, CA 95743-0001. **DO NOT** send your return to this address. Instead, see the back cover.

### **Estimated Preparation Time**

The time needed to complete and file Form 1040, its schedules, and accompanying worksheets will vary depending on individual circumstances. The estimated average times are:

Form	Recordkeeping	Learning about the law or the form	Preparing the form	Copying, assembling, and sending the form to the IRS	Totals
Form 1040	3 hr., 15 min.	2 hr., 39 min.	6 hr., 22 min.	35 min.	12 hr., 51 min.
Sch. A	3 hr., 5 min.	40 min.	1 hr., 34 min.	20 min.	5 hr., 39 min.
Sch. B	33 min.	8 min.	24 min.	20 min.	1 hr., 25 min.
Sch. C	6 hr., 26 min.	1 hr., 11 min.	2 hr., 7 min.	35 min.	10 hr., 19 min.
Sch. C-EZ	46 min.	4 min.	34 min.	20 min.	1 hr., 44 min.
Sch. D	1 hr., 4 min.	2 hr., 16 min.	1 hr., 39 min.	35 min.	5 hr., 34 min.
Sch. D-1	13 min.	1 min.	11 min.	35 min.	1 hr.
Sch. E	2 hr., 52 min.	1 hr., 7 min.	1 hr., 16 min.	35 min.	5 hr., 50 min.
Sch. EIC		2 min.	14 min.	20 min.	36 min.
Sch. F:					
Cash Method	4 hr., 2 min.	36 min.	1 hr., 14 min.	20 min.	6 hr., 12 min.
Accrual Method	4 hr., 22 min.	25 min.	1 hr., 19 min.	20 min.	6 hr., 26 min.
Sch. H	46 min.	30 min.	52 min.	35 min.	2 hr., 43 min.
Sch. J	20 min.	7 min.	50 min.	20 min.	1 hr., 37 min.
Sch. R	20 min.	15 min.	29 min.	35 min.	1 hr., 39 min.
Sch. SE:					
Short	20 min.	14 min.	13 min.	14 min.	1 hr., 1 min.
Long	13 min.	20 min.	34 min.	20 min.	1 hr., 27 min.

# Order Blank for Forms and Publications

The most frequently ordered forms and publications are listed on the order blank below. See pages 8 and 9 for the titles of the forms. We will mail you two copies of each form and one copy of each publication you order. To help reduce waste, please order only the items you need to prepare your return.



For faster ways of getting the items you need, such as by computer or fax, see page 7.

# How To Use the Order Blank

Circle the items you need on the order blank below. Use the blank spaces to order items not listed. If you need more space, attach a separate sheet of paper. Print or type your name and address accurately in the space provided below. An accurate address is necessary to ensure delivery of your order. Cut the order blank on the dotted line. Enclose the order blank in your own envelope and send it to the IRS address shown on this page that applies to you. You should receive your order within 10 days after we receive your request.

**Do not** send your tax return to any of the addresses listed on this page. Instead, see the back cover.

Apt./Suite/Room

International postal code

ZIP code

Where To Mail Your Order Blank for Free Forms and Publications
--

IF you live in the	THEN mail to	AT this address
Western United States	Western Area Distribution Center	Rancho Cordova, CA 95743-0001
Central United States	Central Area Distribution Center	P.O. Box 8903 Bloomington, IL 61702-8903
Eastern United States or a foreign country	Eastern Area Distribution Center	P.O. Box 85074 Richmond, VA 23261-5074

Detach at this line

### **Order Blank**

Fill in your name and address.

Number and street

Name

City

State

Foreign country

Daytime telephone number (optional)

The items in **bold** may be picked up at many IRS offices, post offices, and libraries. You may also download all these items from the Internet at www.irs.gov or place an electronic order for them.

1040	Schedule F (1040)	Schedule 3 (1040A)	2441	8812	Pub. 463	Pub. 527	Pub. 910
Schedules A&B (1040)	Schedule H (1040)	1040EZ	3903	8822	Pub. 501	Pub. 529	Pub. 926
Schedule C (1040)	Schedule J (1040)	1040-ES (2000)	4562	8829	Pub. 502	Pub. 535	Pub. 929
Schedule C-EZ (1040)	Schedule R (1040)	1040-V	4868	8863	Pub. 505	Pub. 550	Pub. 936
Schedule D (1040)	Schedule SE (1040)	1040X	5329	9465	Pub. 508	Pub. 554	Pub. 970
Schedule D-1 (1040)	1040A	2106	8283	Pub. 1	Pub. 521	Pub. 575	Pub. 972
Schedule E (1040)	Schedule 1 (1040A)	2106-EZ	8582	Pub. 17	Pub. 523	Pub. 590	
Schedule EIC (1040A or 1040)	Schedule 2 (1040A)	2210	8606	Pub. 334	Pub. 525	Pub. 596	

Circle the forms and publications you need. The instructions for any form you order will be included. 1999 Tax Table

## Use if your taxable income is less than \$100,000. If \$100,000 or more, use the Tax Rate Schedules.

**Example.** Mr. and Mrs. Brown are filing a joint return. Their taxable income on line 39 of Form 1040 is \$25,300. First, they find the \$25,300–25,350 income line. Next, they find the column for married filing jointly and read down the column. The amount shown where the income line and filing status column meet is \$3,799. This is the tax amount they should enter on line 40 of their Form 1040.

### Sample Table

At least	But less than	Single	Married filing jointly	Married filing sepa- rately	Head of a house- hold
25,250 25,300	) 25,250 ) 25,300 ) 25,350 ) 25,400	3,784 3,791 3,799 3,806	Your ta 3,784 3,791 (3,799) 3,806		3,784 3,791 3,799 3,806

If line (taxab incom	le		And yo	ou are—		If line 39 (taxable income) is—			And yo	u are—		If line (taxabl incom	e		And yo	u are—	
At least	But less than	Single	Married filing jointly *	Married filing sepa- rately ax is—	Head of a house- hold	least I	But ess han	Single	Married filing jointly * Your ta	Married filing sepa- rately	Head of a house- hold	At least	But less than	Single	Married filing jointly *	Married filing sepa- rately	Head of a house- hold
!	) 5 5 15	0 2	0 2	0 2	02	1,300 1,325 1,350	1,325 1,350 1,375	197 201 204	197 201 204	197 201 204	197 201 204	2,700 2,725 2,750	2,725 2,750 2,775	407 411 414	407 411	407 411 414	407 411 414
1 2 5 7	5 50 D 75	3 6 9 13	6 9	3 6 9 13	3 6 9 13	1,375 1,400 1,425	1,400 1,425 1,450	208 212 216	208 212 216	208 212 216	208 212 216	2,775 2,800 2,825	2,800 2,825 2,850	418 422 426	418 422	418 422 426	418 422 426
10 12 15	) 125 5 150 0 175	17 21 24	17 21 24	17 21 24	17 21 24	1,450 1,475 1,500	1,475 1,500 1,525	219 223 227	219 223 227	219 223 227	219 223 227	2,850 2,875 2,900	2,875 2,900 2,925	429 433 437	433 437	429 433 437	429 433 437
17 20 22	) 225 5 250	28 32 36	32 36	28 32 36	28 32 36	1,525 1,550 1,575 1,600	1,550 1,575 1,600 1,625	231 234 238 242	231 234 238 242	231 234 238 242	231 234 238 242	2,925 2,950 2,975	2,950 2,975 3,000	441 444 448		441 444 448	441 444 448
25 27		39 43		39 43	39 43	1,625 1,650	1,650 1,675	246 249	246 249	246 249	246 249	3,0	00	1			
30 32 35 37	5 350 D 375	47 51 54 58		47 51 54 58	47 51 54 58	1,650 1,675 1,700 1,725 1,750	1,700 1,725 1,750 1,750 1,775	249 253 257 261 264	249 253 257 261 264	249 253 257 261 264	249 253 257 261 264	3,000 3,050 3,100 3,150	3,050 3,100 3,150 3,200	454 461 469 476		454 461 469 476	454 461 469 476
40 42 45 47	5 450 0 475	62 66 69 73	66 69	62 66 69 73	62 66 69 73	1,775 1,775 1,800 1,825 1,850	1,800 1,825 1,850 1,875	264 268 272 276 279	264 268 272 276 279	264 268 272 276 279	264 268 272 276 279	3,200 3,250 3,300 3,350	3,250 3,300 3,350 3,400	484 491 499 506		484 491 499 506	484 491 499 506
50 52 55 57	) 525 5 550 0 575	77 81 84 88	77 81 84 88	77 81 84 88	77 81 84 88	1,830 1,875 1,900 1,925 1,950	1,900 1,925 1,950 1,975	279 283 287 291 294	273 283 287 291 294	279 283 287 291 294	273 283 287 291 294	3,400 3,450 3,500 3,550	3,450 3,500 3,550 3,600	514 521 529 536	521 529	514 521 529 536	514 521 529 536
60	0 625	92	92	92	92	1,975	2,000	298	298	298	298	3,600 3,650	3,650 3,700	544 551	544 551	544 551	544 551
62 65 67	) 675	96 99 103	99	96 99 103	96 99 103	2,00						3,700 3,750	3,750 3,800	559 566	559	559 566	559 566
70 72 75 75	5 750 0 775	107 111 114 118	107 111 114 118	107 111 114 118	107 111 114 118	2,000 2,025 2,050 2,075	2,025 2,050 2,075 2,100	302 306 309 313	302 306 309 313	302 306 309 313	302 306 309 313	3,800 3,850 3,900 3,950	3,850 3,900 3,950 4,000	574 581 589 596		574 581 589 596	574 581 589 596
80 82		122 126	122 126	122 126	122 126	2,100 2,125	2,125 2,150	317 321	317 321	317 321	317 321	4,0	00				
85 87	0 875 5 900	129 133	129 133	129 133	129 133	2,150 2,175 2,200	2,175 2,200 2,225	324 328 332	324 328 332	324 328 332	324 328 332	4,000 4,050	4,050 4,100	604 611	611	604 611	604 611
90 92 95	5 950 0 975	137 141 144	137 141 144	137 141 144	137 141 144	2,225 2,250 2,275	2,250 2,275 2,300	336 339 343	336 339 343	336 339 343	336 339 343	4,100 4,150 4,200	4,150 4,200 4,250	619 626 634		619 626 634	619 626 634
97 1,	5 1,000	148	148	148	148	2,300 2,325 2,350	2,325 2,350 2,375	347 351 354	347 351 354	347 351 354	347 351 354	4,250 4,300 4,350	4,300 4,350 4,400	641 649 656		641 649 656	641 649 656
1.00	1 025	152	152	152	152	2,375	2,400	358	358	358	358	4,400 4,450	4,450 4,500	664 671	664 671	664 671	664 671
1,00 1,02 1,05 1,07	0 1,025 5 1,050 0 1,075 5 1,100	152 156 159 163	156 159	152 156 159 163	152 156 159 163	2,400 2,425 2,450 2,475	2,425 2,450 2,475	362 366 369	362 366 369	362 366 369	362 366 369	4,500 4,550	4,550 4,600	679 686	679 686	679 686	679 686
1,10 1,12	0 1,125 5 1,150	167 171	167 171	167 171	167 171	2,500 2,525	2,500 2,525 2,550	373 377 381	373 377 381	373 377 381	373 377 381	4,600 4,650 4,700 4,750	4,650 4,700 4,750 4,800	694 701 709 716	701 709	694 701 709 716	694 701 709 716
1,15 1,17	0 1,175 5 1,200	174 178		174 178	174 178	2,550 2,575	2,575 2,600	384 388	384 388	384 388	384 388	4,750 4,800 4,850	4,850	716 724 731		716 724 731	716 724 731
1,20 1,22 1,25	0 1,225 5 1,250 0 1,275	182 186 189	186 189	182 186 189	182 186 189	2,600 2,625 2,650	2,625 2,650 2,675	392 396 399	392 396 399	392 396 399	392 396 399	4,850 4,900 4,950	4,900 4,950 5,000	739 746	739 746	739 746	739 746
1,27	5 1,300	193	193	193	193	2,675	2,700	403	403	403	403				Contin	ued on	next page

\* This column must also be used by a qualifying widow(er).

If line 39 (taxable income)			And yo	ou are—		If line (taxab incom	le		And yo	ou are—		If line (taxab incom			And yo	ou are—	
At least	But less than	Single	Married filing jointly * Your t	Married filing sepa- rately ax is—	Head of a house- hold	At least	But less than	Single	Married filing jointly * Your t	Married filing sepa- rately ax is—	Head of a house- hold	At least	But less than	Single	Married filing jointly * Your	Married filing sepa- rately tax is—	Head of a house hold
5,00	00					8,0	00					11,	000				
5,000 5,050 5,100 5,150 5,200 5,250 5,300	5,050 5,100 5,150 5,200 5,250 5,300 5,350	754 761 769 776 784 791 799	754 761 769 776 784 791 799	754 761 769 776 784 791 799	754 761 769 776 784 791 799	8,000 8,050 8,100 8,150 8,200 8,250 8,300	8,050 8,100 8,150 8,200 8,250 8,300 8,350	1,204 1,211 1,219 1,226 1,234 1,241 1,249	1,204 1,211 1,219 1,226 1,234 1,241 1,249	1,204 1,211 1,219 1,226 1,234 1,241 1,249	1,204 1,211 1,219 1,226 1,234 1,241 1,249	11,000 11,050 11,100 11,150 11,200 11,250 11,300	11,050 11,100 11,150 11,200 11,250 11,300 11,350	1,654 1,661 1,669 1,676 1,684 1,691 1,699	1,654 1,661 1,669 1,676 1,684 1,691 1,699	1,654 1,661 1,669 1,676 1,684 1,691 1,699	1,654 1,661 1,669 1,676 1,684 1,691 1,699
5,350 5,400 5,450 5,500 5,550 5,600 5,650 5,700 5,750	5,400 5,450 5,500 5,550 5,600 5,650 5,700 5,750 5,800	806 814 821 829 836 844 851 859 866	806 814 821 829 836 844 851 859 866	806 814 821 829 836 844 851 859 866	806 814 821 829 836 844 851 859 866	8,350 8,400 8,450 8,550 8,550 8,600 8,650 8,700 8,750	8,400 8,450 8,500 8,550 8,600 8,650 8,700 8,750 8,800	1,256 1,264 1,271 1,279 1,286 1,294 1,301 1,309 1,316	1,256 1,264 1,271 1,279 1,286 1,294 1,301 1,309 1,316	1,256 1,264 1,271 1,279 1,286 1,294 1,301 1,309 1,316	1,256 1,264 1,271 1,279 1,286 1,294 1,301 1,309 1,316	11,350 11,400 11,450 11,500 11,550 11,600 11,650 11,700 11,750	11,400 11,450 11,500 11,550 11,600 11,650 11,700 11,750 11,800	1,706 1,714 1,721 1,729 1,736 1,744 1,751 1,759 1,766	1,706 1,714 1,721 1,729 1,736 1,744 1,751 1,759 1,766	1,706 1,714 1,721 1,729 1,736 1,744 1,751 1,759 1,766	1,706 1,714 1,721 1,729 1,736 1,744 1,751 1,759 1,766
5,800 5,850 5,900 5,950	5,850 5,900 5,950 6,000	874 881 889 896	874 881 889 896	874 881 889 896	874 881 889 896	8,800 8,850 8,900 8,950	8,850 8,900 8,950 9,000	1,324 1,331 1,339 1,346	1,324 1,331 1,339 1,346	1,324 1,331 1,339 1,346	1,324 1,331 1,339 1,346	11,800 11,850 11,900 11,950	11,850 11,900 11,950 12,000	1,774 1,781 1,789 1,796	1,774 1,781 1,789 1,796	1,774 1,781 1,789 1,796	1,774 1,781 1,789 1,796
6,00	00					9,0						12,	000				
6,000 6,050 6,100 6,200 6,250 6,300 6,350 6,400 6,450 6,500 6,500 6,650 6,650 6,750 6,800 6,850 6,800 6,850 6,900 6,950	6,050 6,100 6,150 6,200 6,250 6,250 6,350 6,400 6,450 6,550 6,550 6,600 6,550 6,600 6,750 6,800 6,850 6,800 6,850 6,900 6,950 7,000	904 911 919 926 934 941 949 956 964 971 979 986 994 1,001 1,001 1,016 1,024 1,031 1,039 1,046	904 911 919 926 934 941 949 956 964 971 979 986 994 1,001 1,009 1,016 1,024 1,031 1,039 1,046	904 911 919 926 934 941 949 956 964 971 979 986 994 1,001 1,009 1,016 1,024 1,031 1,039 1,046	904 911 919 926 934 949 956 964 971 979 986 994 1,001 1,009 1,016 1,024 1,031 1,039 1,046	9,000 9,050 9,100 9,250 9,200 9,350 9,350 9,400 9,450 9,550 9,600 9,550 9,600 9,750 9,700 9,750 9,800 9,850 9,850 9,900 9,950	9,050 9,100 9,200 9,250 9,250 9,350 9,400 9,450 9,550 9,600 9,550 9,600 9,750 9,650 9,750 9,800 9,850 9,800 9,850 9,900 9,950 10,000	1,354 1,361 1,369 1,376 1,384 1,399 1,406 1,414 1,421 1,429 1,436 1,444 1,451 1,451 1,459 1,466 1,474 1,481 1,489 1,496	1,354 1,361 1,369 1,376 1,384 1,391 1,406 1,414 1,421 1,429 1,436 1,444 1,459 1,466 1,474 1,481 1,489 1,496	1,354 1,361 1,369 1,376 1,384 1,399 1,406 1,414 1,421 1,429 1,436 1,444 1,459 1,466 1,474 1,481 1,489 1,496	1,354 1,361 1,369 1,376 1,384 1,399 1,406 1,414 1,421 1,429 1,436 1,444 1,459 1,466 1,474 1,481 1,489 1,496	12,050 12,100 12,150 12,200 12,250 12,300 12,350 12,450 12,550 12,650 12,550 12,650 12,750 12,750 12,750 12,800 12,800 12,800 12,800	12,050 12,100 12,150 12,200 12,250 12,350 12,400 12,450 12,550 12,600 12,650 12,600 12,750 12,800 12,850 12,800 12,950 12,950 13,000	1,804 1,811 1,819 1,826 1,834 1,849 1,856 1,864 1,871 1,879 1,886 1,894 1,901 1,909 1,916 1,924 1,931 1,939 1,946	1,804 1,811 1,819 1,826 1,834 1,841 1,849 1,856 1,864 1,871 1,879 1,886 1,894 1,909 1,916 1,924 1,931 1,939 1,946	1,804 1,811 1,819 1,826 1,834 1,849 1,856 1,864 1,871 1,879 1,886 1,894 1,909 1,916 1,924 1,931 1,939 1,946	1,804 1,811 1,819 1,826 1,834 1,856 1,864 1,871 1,879 1,886 1,894 1,901 1,906 1,916 1,924 1,931 1,939 1,946
7,00	00					10,	000					13,	000				
7,000 7,050 7,100 7,250 7,200 7,250 7,300 7,350 7,400 7,450 7,400 7,550 7,600 7,650 7,600 7,650 7,600 7,750 7,800 7,850 7,800 7,950	7,050 7,100 7,150 7,200 7,250 7,300 7,350 7,400 7,450 7,500 7,650 7,650 7,650 7,700 7,750 7,800 7,850 7,850 7,950 8,000	$\begin{array}{c} 1,054\\ 1,061\\ 1,069\\ 1,076\\ 1,076\\ 1,084\\ 1,091\\ 1,099\\ 1,106\\ 1,114\\ 1,121\\ 1,129\\ 1,136\\ 1,144\\ 1,151\\ 1,159\\ 1,166\\ 1,174\\ 1,181\\ 1,189\\ 1,196\\ \end{array}$	1,054 1,061 1,069 1,076 1,091 1,099 1,106 1,114 1,129 1,136 1,144 1,151 1,159 1,166 1,174 1,174 1,189 1,196	1,054 1,061 1,069 1,076 1,084 1,099 1,106 1,114 1,121 1,129 1,136 1,144 1,151 1,159 1,166 1,174 1,174 1,189 1,196	1,054 1,061 1,069 1,076 1,084 1,099 1,106 1,114 1,121 1,129 1,136 1,144 1,151 1,159 1,166 1,174 1,189 1,189 1,196	10,000 10,050 10,100 10,150 10,200 10,250 10,350 10,400 10,450 10,450 10,500 10,650 10,600 10,650 10,700 10,750 10,800 10,850 10,900	10,050 10,100 10,250 10,250 10,350 10,400 10,450 10,500 10,500 10,650 10,700 10,750 10,800 10,850 10,850 10,950 10,950	$\begin{array}{c} 1,504\\ 1,511\\ 1,519\\ 1,526\\ 1,534\\ 1,541\\ 1,549\\ 1,556\\ 1,564\\ 1,571\\ 1,579\\ 1,586\\ 1,579\\ 1,586\\ 1,601\\ 1,609\\ 1,616\\ 1,624\\ 1,631\\ 1,639\\ 1,646\end{array}$	1,504 1,511 1,519 1,526 1,534 1,541 1,579 1,564 1,571 1,579 1,584 1,594 1,601 1,609 1,616 1,624 1,631 1,639 1,646	1,504 1,511 1,519 1,526 1,534 1,541 1,549 1,556 1,564 1,571 1,579 1,586 1,594 1,601 1,609 1,616 1,624 1,639 1,646	1,504 1,511 1,519 1,526 1,534 1,549 1,556 1,564 1,571 1,576 1,571 1,579 1,586 1,594 1,601 1,609 1,616 1,624 1,639 1,639	13,050 13,100 13,150 13,250 13,250 13,300 13,350 13,450 13,550 13,600 13,650 13,700 13,750 13,800 13,850 13,800 13,800	13,050 13,100 13,150 13,200 13,250 13,350 13,400 13,450 13,550 13,600 13,750 13,700 13,750 13,800 13,850 13,800 13,990 13,990	1,954 1,969 1,976 1,976 1,976 2,006 2,014 2,029 2,036 2,044 2,051 2,059 2,066 2,074 2,081 2,081 2,081	1,954 1,961 1,969 1,976 1,994 1,999 2,006 2,014 2,021 2,029 2,036 2,044 2,051 2,059 2,066 2,074 2,081 2,089 2,096	1,954 1,961 1,969 1,976 1,984 1,991 1,999 2,006 2,014 2,021 2,029 2,026 2,044 2,051 2,059 2,066 2,074 2,081 2,081 2,081	1,954 1,961 1,969 1,976 1,984 1,999 2,006 2,014 2,021 2,029 2,036 2,044 2,051 2,059 2,066 2,074 2,081 2,081 2,096
1,300	0,000	1,170	1,170	1,170	1,170	10,900	11,000	1,040	1,040	1,040	1,040	13,750	14,000	2,070	2,070	2,070	2,090

1777	ax lac		minue	u													
If line 3 (taxable income)	2		And yo	ou are—	-	If line (taxab incom			And ye	ou are—	-	If line (taxab incom			And yo	u are—	
At least	But less than	Single	Married filing jointly * Your t	Married filing sepa- rately ax is—	Head of a house- hold	At least	But less than	Single	Married filing jointly * Your t	Married filing sepa- rately cax is—	Head of a house- hold	At least	But less than	Single	Married filing jointly * Your	Married filing sepa- rately tax is—	Head of a house- hold
14	000					17.	000					20.	000				
	14,050	2,104	2,104	2,104	2,104		17,050	2,554	2,554	2,554	2,554		20,050	3,004	3,004	3,004	3,004
14,050 14,100 14,150	14,100 14,150 14,200	2,111 2,119 2,126	2,111 2,119 2,126	2,111 2,119 2,126	2,111 2,119 2,126	17,050 17,100 17,150	17,100 17,150 17,200	2,561 2,569 2,576	2,561 2,569 2,576	2,561 2,569 2,576	2,561 2,569 2,576	20,050 20,100 20,150	20,100 20,150 20,200	3,011 3,019 3,026	3,011 3,019 3,026	3,011 3,019 3,026	3,011 3,019 3,026
14,200 14,250 14,300	14,250 14,300 14,350	2,134 2,141 2,149	2,134 2,141 2,149	2,134 2,141 2,149	2,134 2,141 2,149	17,200 17,250 17,300	17,250 17,300 17,350	2,584 2,591 2,599	2,584 2,591 2,599	2,584 2,591 2,599	2,584 2,591 2,599	20,200 20,250 20,300	20,250 20,300 20,350	3,034 3,041 3,049	3,034 3,041 3,049	3,034 3,041 3,049	3,034 3,041 3,049
14,350 14,400	14,400 14,450	2,156 2,164	2,156 2,164	2,156 2,164	2,156 2,164	17,350 17,400	17,400 17,450	2,606 2,614	2,606 2,614	2,606 2,614	2,606 2,614	20,350 20,400	20,400 20,450	3,056 3,064	3,056 3,064	3,056 3,064	3,056 3,064
14,450 14,500	14,500 14,550	2,171 2,179	2,171 2,179	2,171 2,179	2,171 2,179	17,450	17,500 17,550	2,621 2,629	2,621 2,629	2,621 2,629	2,621 2,629	20,450 20,500	20,500 20,550	3,071 3,079	3,071 3,079	3,071 3,079	3,071 3,079
14,550 14,600	14,600 14,650	2,186 2,194	2,186 2,194	2,186 2,194	2,186 2,194	17,550 17,600	17,600 17,650	2,636 2,644	2,636 2,644	2,636 2,644	2,636 2,644	20,550 20,600	20,600 20,650	3,086 3,094	3,086 3,094	3,086 3,094	3,086 3,094
14,650 14,700	14,700 14,750	2,201 2,209	2,201 2,209	2,201 2,209	2,201 2,209	17,650 17,700	17,700 17,750	2,651 2,659	2,651 2,659	2,651 2,659	2,651 2,659	20,650 20,700	20,700 20,750	3,101 3,109	3,101 3,109	3,101 3,109	3,101 3,109
14,750 14,800	14,850	2,216 2,224	2,216 2,224	2,216 2,224	2,216 2,224	17,750 17,800	17,800 17,850	2,666 2,674	2,666 2,674	2,666 2,674	2,666 2,674	20,750 20,800	20,800 20,850	3,116 3,124	3,116 3,124	3,116 3,124	3,116 3,124
14,850 14,900 14,950	14,900 14,950 15,000	2,231 2,239 2,246	2,231 2,239 2,246	2,231 2,239 2,246	2,231 2,239 2,246	17,850 17,900 17,950	17,900 17,950 18,000	2,681 2,689 2,696	2,681 2,689 2,696	2,681 2,689 2,696	2,681 2,689 2,696	20,850 20,900 20,950	20,900 20,950 21,000	3,131 3,139 3,146	3,131 3,139 3,146	3,131 3,139 3,146	3,131 3,139 3,146
15,	000					18,	000					21,	000				
15,050 15,100	15,150	2,254 2,261 2,269	2,254 2,261 2,269	2,254 2,261 2,269	2,254 2,261 2,269	18,050 18,100	18,050 18,100 18,150	2,704 2,711 2,719	2,704 2,711 2,719	2,704 2,711 2,719	2,704 2,711 2,719	21,050 21,100	21,050 21,100 21,150	3,154 3,161 3,169	3,154 3,161 3,169	3,154 3,161 3,169	3,154 3,161 3,169
15,150 15,200	15,200 15,250	2,276 2,284	2,276 2,284	2,276 2,284	2,276 2,284	18,150 18,200	18,200 18,250	2,726 2,734	2,726 2,734	2,726 2,734	2,726 2,734	21,150 21,200	21,200 21,250	3,176 3,184	3,176 3,184	3,176 3,184	3,176 3,184
15,250 15,300	15,300 15,350	2,291 2,299	2,291 2,299	2,291 2,299	2,291 2,299	18,250 18,300	18,300 18,350	2,741 2,749	2,741 2,749	2,741 2,749	2,741 2,749	21,250 21,300	21,300 21,350	3,191 3,199	3,191 3,199	3,191 3,199	3,191 3,199
15,350 15,400	15,400 15,450	2,306 2,314	2,306 2,314	2,306 2,314	2,306 2,314	18,350 18,400	18,400 18,450	2,756 2,764	2,756 2,764	2,756 2,764	2,756 2,764	21,350 21,400	21,400 21,450	3,206 3,214	3,206 3,214	3,206 3,214	3,206 3,214
15,450 15,500		2,321 2,329	2,321 2,329	2,321 2,329	2,321 2,329	18,450	18,500 18,550	2,771 2,779	2,771 2,779	2,771 2,779	2,771 2,779	21,450	21,500 21,550	3,221 3,229	3,221 3,229	3,221 3,229	3,221 3,229
15,550 15,600	15,600 15,650	2,336 2,344	2,336 2,344	2,336 2,344	2,336 2,344	18,550 18,600	18,600 18,650	2,786 2,794	2,786 2,794	2,786 2,794	2,786 2,794	21,550	21,600 21,650	3,236 3,244	3,236 3,244	3,243 3,257	3,236 3,244
15,650 15,700	15,700 15,750	2,351 2,359	2,351 2,359	2,351 2,359	2,351 2,359	18,650	18,700 18,750	2,801 2,809	2,801 2,809	2,801 2,809	2,801 2,809	21,650	21,700 21,750	3,251 3,259	3,251 3,259	3,271 3,285	3,251 3,259
15,800	15,800 15,850	2,366 2,374	2,366 2,374	2,366 2,374	2,366 2,374	18,800	18,850	2,816 2,824	2,816 2,824	2,816 2,824	2,816 2,824	21,800	21,800 21,850	3,266 3,274	3,266 3,274	3,299 3,313	3,266 3,274
15,900	15,900 15,950 16,000	2,381 2,389 2,396	2,381 2,389 2,396	2,381 2,389 2,396	2,381 2,389 2,396	18,850 18,900 18,950	18,900 18,950 19,000	2,831 2,839 2,846	2,831 2,839 2,846	2,831 2,839 2,846	2,831 2,839 2,846	21,850 21,900 21,950		3,281 3,289 3,296	3,281 3,289 3,296	3,327 3,341 3,355	3,281 3,289 3,296
16,	000					19,	000					22,	000				
16,050 16,100	16,050 16,100 16,150	2,404 2,411 2,419	2,404 2,411 2,419	2,404 2,411 2,419	2,404 2,411 2,419	19,050 19,100	19,050 19,100 19,150	2,854 2,861 2,869	2,854 2,861 2,869	2,854 2,861 2,869	2,854 2,861 2,869	22,050 22,100	22,050 22,100 22,150	3,304 3,311 3,319	3,304 3,311 3,319	3,369 3,383 3,397	3,304 3,311 3,319
16,150 16,200	16,250	2,426 2,434	2,426 2,434	2,426 2,434	2,426 2,434	19,150 19,200	19,200 19,250	2,876 2,884	2,876 2,884	2,876 2,884	2,876 2,884	22,150	22,200 22,250	3,326 3,334	3,326 3,334	3,411 3,425	3,326 3,334
16,300 16,350		2,441 2,449 2,456	2,441 2,449 2,456	2,441 2,449 2,456	2,441 2,449 2,456	19,250 19,300 19,350	19,300 19,350 19,400	2,891 2,899 2,906	2,891 2,899 2,906	2,891 2,899 2,906	2,891 2,899 2,906	22,250 22,300 22,350	22,400	3,341 3,349 3,356	3,341 3,349 3,356	3,439 3,453 3,467	3,341 3,349 3,356
16,400 16,450 16,500 16,550	16,500	2,464 2,471 2,479 2,486	2,464 2,471 2,479 2,486	2,464 2,471 2,479 2,486	2,464 2,471 2,479 2,486	19,400 19,450 19,500 19,550	19,450 19,500 19,550 19,600	2,914 2,921 2,929 2,936	2,914 2,921 2,929 2,936	2,914 2,921 2,929 2,936	2,914 2,921 2,929 2,936	22,400 22,450 22,500 22,550	22,450 22,500 22,550 22,600	3,364 3,371 3,379 3,386	3,364 3,371 3,379 3,386	3,481 3,495 3,509 3,523	3,364 3,371 3,379 3,386
16,600 16,650	16,650	2,400 2,494 2,501	2,400 2,494 2,501	2,400 2,494 2,501	2,400 2,494 2,501	19,600	19,650 19,700	2,930 2,944 2,951	2,930 2,944 2,951	2,930 2,944 2,951	2,930 2,944 2,951	22,600 22,650	22,650 22,700	3,394	3,394 3,401	3,523 3,537 3,551	3,394 3,401
16,700		2,501 2,509 2,516	2,501 2,509 2,516	2,501 2,509 2,516	2,501 2,509 2,516	19,650 19,700 19,750	19,700 19,750 19,800	2,951 2,959 2,966	2,951 2,959 2,966	2,951 2,959 2,966	2,951 2,959 2,966	22,050 22,700 22,750	22,750	3,401 3,409 3,416	3,401 3,409 3,416	3,551 3,565 3,579	3,401 3,409 3,416
16,800	16,850	2,524	2,524	2,524	2,524	19,800	19,850	2,974	2,974	2,974	2,974	22,800	22,850	3,424	3,424	3,593	3,424
	16,900 16,950 17,000	2,531 2,539 2,546	2,531 2,539 2,546	2,531 2,539 2,546	2,531 2,539 2,546	19,850 19,900 19,950	19,900 19,950 20,000	2,981 2,989 2,996	2,981 2,989 2,996	2,981 2,989 2,996	2,981 2,989 2,996	22,850 22,900 22,950		3,431 3,439 3,446	3,431 3,439 3,446	3,607 3,621 3,635	3,431 3,439 3,446
* This co	olumn m	ust also	be used	l by a qu	ualifying	widow(e	r).								Contin	ued on n	ext page

If line 39 (taxable income)				ou are—		If line (taxab incom	le		And yo	ou are—		If line (taxab incom			And yo	u are—	
At least	But less than	Single	Married filing jointly * Your t	Married filing sepa- rately <b>ax is—</b>	Head of a house- hold	At least	But less than	Single	Married filing jointly * Your t	Married filing sepa- rately ax is—	Head of a house- hold	At least	But less than	Single	Married filing jointly * Your 1	Married filing sepa- rately cax is—	Head of a house- hold
23,	000					26,	000					29,	000				
23,000 23,050 23,100 23,150	23,050 23,100 23,150 23,200	3,454 3,461 3,469 3,476	3,454 3,461 3,469 3,476	3,649 3,663 3,677 3,691	3,454 3,461 3,469 3,476	26,000 26,050 26,100 26,150	26,050 26,100 26,150 26,200	3,940 3,954 3,968 3,982	3,904 3,911 3,919 3,926	4,489 4,503 4,517 4,531	3,904 3,911 3,919 3,926	29,000 29,050 29,100 29,150	29,050 29,100 29,150 29,200	4,780 4,794 4,808 4,822	4,354 4,361 4,369 4,376	5,329 5,343 5,357 5,371	4,354 4,361 4,369 4,376
23,200 23,250 23,300 23,350	23,250 23,300 23,350 23,400 23,450	3,484 3,491 3,499 3,506 3,514	3,484 3,491 3,499 3,506 3,514	3,705 3,719 3,733 3,747 3,761	3,484 3,491 3,499 3,506 3,514	26,200 26,250 26,300 26,350	26,250 26,300 26,350 26,400 26,450	3,996 4,010 4,024 4,038 4,052	3,934 3,941 3,949 3,956 3,964	4,545 4,559 4,573 4,587 4,601	3,934 3,941 3,949 3,956 3,964	29,200 29,250 29,300 29,350 29,400	29,250 29,300 29,350 29,400 29,450	4,836 4,850 4,864 4,878 4,892	4,384 4,391 4,399 4,406 4,414	5,385 5,399 5,413 5,427 5,441	4,384 4,391 4,399 4,406
23,400 23,450 23,500 23,550 23,600	23,450 23,500 23,550 23,600 23,650	3,514 3,521 3,529 3,536 3,544	3,514 3,521 3,529 3,536 3,544	3,781 3,775 3,789 3,803 3,817	3,514 3,521 3,529 3,536 3,544	26,400 26,450 26,500 26,550 26,600	26,450 26,500 26,550 26,600 26,650	4,052 4,066 4,080 4,094 4,108	3,964 3,971 3,979 3,986 3,994	4,601 4,615 4,629 4,643 4,657	3,964 3,971 3,979 3,986 3,994	29,400 29,450 29,500 29,550 29,600	29,450 29,500 29,550 29,600 29,650	4,892 4,906 4,920 4,934 4,948	4,414 4,421 4,429 4,436 4,444	5,441 5,455 5,469 5,483 5,497	4,414 4,421 4,429 4,436 4,444
23,650 23,700 23,750 23,800	23,700 23,750 23,800 23,850	3,551 3,559 3,566 3,574	3,551 3,559 3,566 3,574	3,831 3,845 3,859 3,873	3,551 3,559 3,566 3,574	26,650 26,700 26,750 26,800	26,700 26,750 26,800 26,850	4,122 4,136 4,150 4,164	4,001 4,009 4,016 4,024	4,671 4,685 4,699 4,713	4,001 4,009 4,016 4,024	29,650 29,700 29,750 29,800	29,700 29,750 29,800 29,850	4,962 4,976 4,990 5,004	4,451 4,459 4,466 4,474	5,511 5,525 5,539 5,553	4,451 4,459 4,466 4,474
	23,900 23,950 24,000 000	3,581 3,589 3,596	3,581 3,589 3,596	3,887 3,901 3,915	3,581 3,589 3,596		26,900 26,950 27,000	4,178 4,192 4,206	4,031 4,039 4,046	4,727 4,741 4,755	4,031 4,039 4,046	29,850 29,900 29,950	29,900 29,950 30,000 000	5,018 5,032 5,046	4,481 4,489 4,496	5,567 5,581 5,595	4,481 4,489 4,496
24,000		3,604	2 404	2 0 2 0	2 404			4,220	4,054	4 740	4,054			5,060	4 504	5,609	4,504
24,050 24,100 24,150	24,050 24,100 24,150 24,200	3,611 3,619 3,626	3,604 3,611 3,619 3,626	3,929 3,943 3,957 3,971	3,604 3,611 3,619 3,626	27,050 27,100 27,150	27,050 27,100 27,150 27,200	4,234 4,248 4,262	4,061 4,069 4,076	4,769 4,783 4,797 4,811	4,061 4,069 4,076	30,050 30,100 30,150	30,050 30,100 30,150 30,200	5,074 5,088 5,102	4,504 4,511 4,519 4,526	5,623 5,637 5,651	4,511 4,519 4,526
24,200 24,250 24,300 24,350	24,250 24,300 24,350 24,400	3,634 3,641 3,649 3,656	3,634 3,641 3,649 3,656	3,985 3,999 4,013 4,027	3,634 3,641 3,649 3,656	27,200 27,250 27,300 27,350	27,250 27,300 27,350 27,400	4,276 4,290 4,304 4,318	4,084 4,091 4,099 4,106	4,825 4,839 4,853 4,867	4,084 4,091 4,099 4,106	30,200 30,250 30,300 30,350	30,250 30,300 30,350 30,400 30,450	5,116 5,130 5,144 5,158	4,534 4,541 4,549 4,556	5,665 5,679 5,693 5,707	4,534 4,541 4,549 4,556
24,400 24,450 24,500 24,550 24,600	24,450 24,500 24,550 24,600 24,650	3,664 3,671 3,679 3,686 3,694	3,664 3,671 3,679 3,686 3,694	4,041 4,055 4,069 4,083 4,097	3,664 3,671 3,679 3,686 3,694	27,400 27,450 27,500 27,550 27,600	27,450 27,500 27,550 27,600 27,650	4,332 4,346 4,360 4,374 4,388	4,114 4,121 4,129 4,136 4,144	4,881 4,895 4,909 4,923 4,937	4,114 4,121 4,129 4,136 4,144	30,400 30,450 30,500 30,550 30,600	30,450 30,500 30,550 30,600 30,650	5,172 5,186 5,200 5,214 5,228	4,564 4,571 4,579 4,586 4,594	5,721 5,735 5,749 5,763 5,777	4,564 4,571 4,579 4,586 4,594
24,600 24,650 24,700 24,750 24,800	24,700 24,750 24,800	3,701 3,709 3,716	3,701 3,709 3,716	4,111 4,125 4,139	3,701 3,709 3,716	27,650 27,700	27,700 27,750 27,800	4,388 4,402 4,416 4,430 4,444	4,144 4,151 4,159 4,166 4,174	4,951 4,965 4,979	4,144 4,151 4,159 4,166 4,174	30,650 30,700 30,750	30,700 30,750 30,800	5,242 5,256 5,270	4,601 4,609 4,616 4,624	5,771 5,805 5,819 5,833	4,601 4,609 4,616 4,624
24,850 24,900 24,950	24,950 25,000	3,724 3,731 3,739 3,746	3,724 3,731 3,739 3,746	4,153 4,167 4,181 4,195	3,724 3,731 3,739 3,746	27,850 27,900	27,850 27,900 27,950 28,000	4,444 4,458 4,472 4,486	4,174 4,181 4,189 4,196	4,993 5,007 5,021 5,035	4,174 4,181 4,189 4,196	30,800 30,850 30,900 30,950	30,850 30,900 30,950 31,000	5,284 5,298 5,312 5,326	4,624 4,631 4,639 4,646	5,833 5,847 5,861 5,875	4,624 4,631 4,639 4,646
25,	000					28,	000					31,	000				
25,000 25,050 25,100 25,150 25,200 25,250	25,100 25,150 25,200 25,250	3,754 3,761 3,769 3,776 3,784 3,791	3,754 3,761 3,769 3,776 3,784 3,791	4,209 4,223 4,237 4,251 4,265 4,279	3,754 3,761 3,769 3,776 3,784 3,791	28,000 28,050 28,100 28,150 28,200 28,250	28,050 28,100 28,150 28,200 28,250 28,300	4,500 4,514 4,528 4,542 4,556 4,570	4,204 4,211 4,219 4,226 4,234 4,241	5,049 5,063 5,077 5,091 5,105 5,119	4,204 4,211 4,219 4,226 4,234 4,241		31,050 31,100 31,150 31,200 31,250 31,300	5,340 5,354 5,368 5,382 5,396 5,410	4,654 4,661 4,669 4,676 4,684 4,691	5,889 5,903 5,917 5,931 5,945 5,959	4,654 4,661 4,669 4,676 4,684 4,684
25,300 25,350 25,400 25,450	25,350 25,400 25,450 25,500	3,799 3,806 3,814 3,821	3,799 3,806 3,814 3,821	4,293 4,307 4,321 4,335	3,799 3,806 3,814 3,821	28,300 28,350 28,400 28,450	28,350 28,400 28,450 28,500	4,584 4,598 4,612 4,626	4,249 4,256 4,264 4,271	5,133 5,147 5,161 5,175	4,249 4,256 4,264 4,271	31,300 31,350 31,400 31,450	31,350 31,400 31,450 31,500	5,424 5,438 5,452 5,466	4,699 4,706 4,714 4,721	5,973 5,987 6,001 6,015	4,699 4,706 4,714 4,721
25,500 25,550 25,600 25,650	25,600 25,650 25,700	3,829 3,836 3,844 3,851	3,829 3,836 3,844 3,851	4,349 4,363 4,377 4,391	3,829 3,836 3,844 3,851	28,500 28,550 28,600 28,650	28,550 28,600 28,650 28,700	4,640 4,654 4,668 4,682	4,279 4,286 4,294 4,301	5,189 5,203 5,217 5,231	4,279 4,286 4,294 4,301	31,500 31,550 31,600 31,650	31,550 31,600 31,650 31,700	5,480 5,494 5,508 5,522	4,729 4,736 4,744 4,751	6,029 6,043 6,057 6,071	4,729 4,736 4,744 4,751
25,700 25,750 25,800 25,850 25,900 25,950	25,800 25,850 25,900	3,859 3,870 3,884 3,898 3,912 3,926	3,859 3,866 3,874 3,881 3,889 3,896	4,405 4,419 4,433 4,447 4,461 4,475	3,859 3,866 3,874 3,881 3,889 3,896	28,700 28,750 28,800 28,850 28,900 28,950	28,750 28,800 28,850 28,900 28,950 29,000	4,696 4,710 4,724 4,738 4,752 4,766	4,309 4,316 4,324 4,331 4,339 4,346	5,245 5,259 5,273 5,287 5,301 5,315	4,309 4,316 4,324 4,331 4,339 4,346	31,700 31,750 31,800 31,850 31,900 31,950	31,750 31,800 31,850 31,900 31,950 32,000	5,536 5,550 5,564 5,578 5,592 5,606	4,759 4,766 4,774 4,781 4,789 4,796	6,085 6,099 6,113 6,127 6,141 6,155	4,759 4,766 4,774 4,781 4,789 4,796
						widow(e							-			ied on ne	

If line 3 (taxable income	e			ou are—	-	If line (taxab incom	le		And yo	ou are—		lf line (taxab incom			And yo	u are—	
At least	But less than	Single	Married filing jointly * Your t	Married filing sepa- rately ax is—	Head of a house- hold	At least	But less than	Single	Married filing jointly * Your t	Married filing sepa- rately <b>ax is—</b>	Head of a house- hold	At least	But less than	Single	Married filing jointly * Your 1	Married filing sepa- rately tax is—	Head of a house- hold
32,	000					35,	000					38,	000				
32,000 32,050 32,100 32,150	32,050 32,100 32,150 32,200	5,620 5,634 5,648 5,662	4,804 4,811 4,819 4,826	6,169 6,183 6,197 6,211	4,804 4,811 4,819 4,826	35,000 35,050 35,100 35,150	35,050 35,100 35,150 35,200	6,460 6,474 6,488 6,502	5,254 5,261 5,269 5,276	7,009 7,023 7,037 7,051	5,316 5,330 5,344 5,358	38,000 38,050 38,100 38,150	38,050 38,100 38,150 38,200	7,300 7,314 7,328 7,342	5,704 5,711 5,719 5,726	7,849 7,863 7,877 7,891	6,156 6,170 6,184 6,198
32,200 32,250 32,300 32,350 32,400	32,250 32,300 32,350 32,400 32,450	5,676 5,690 5,704 5,718 5,732	4,834 4,841 4,849 4,856 4,864	6,225 6,239 6,253 6,267 6,281	4,834 4,841 4,849 4,856 4,864	35,200 35,250 35,300 35,350 35,400	35,250 35,300 35,350 35,400 35,450	6,516 6,530 6,544 6,558 6,572	5,284 5,291 5,299 5,306 5,314	7,065 7,079 7,093 7,107 7,121	5,372 5,386 5,400 5,414 5,428	38,200 38,250 38,300 38,350 38,400	38,250 38,300 38,350 38,400 38,450	7,356 7,370 7,384 7,398 7,412	5,734 5,741 5,749 5,756 5,764	7,905 7,919 7,933 7,947 7,961	6,212 6,226 6,240 6,254 6,268
32,400 32,450 32,500 32,550 32,600	32,450 32,500 32,550 32,600 32,650	5,732 5,746 5,760 5,774 5,788	4,804 4,871 4,879 4,886 4,894	6,295 6,309 6,323 6,337	4,804 4,871 4,879 4,886 4,894	35,400 35,450 35,500 35,550 35,600	35,430 35,500 35,550 35,600 35,650	6,572 6,586 6,600 6,614 6,628	5,314 5,321 5,329 5,336 5,344	7,121 7,135 7,149 7,163 7,177	5,428 5,442 5,456 5,470 5,484	38,400 38,450 38,500 38,550 38,600	38,450 38,500 38,550 38,600 38,650	7,412 7,426 7,440 7,454 7,468	5,704 5,771 5,779 5,786 5,794	7,901 7,975 7,989 8,003 8,017	6,282 6,296 6,310 6,324
32,650 32,700 32,750 32,800	32,700 32,750 32,800 32,850	5,802 5,816 5,830 5,844	4,901 4,909 4,916 4,924	6,351 6,365 6,379 6,393	4,901 4,909 4,916 4,924	35,650 35,700 35,750 35,800	35,700 35,750 35,800 35,850	6,642 6,656 6,670 6,684	5,351 5,359 5,366 5,374	7,191 7,205 7,219 7,233	5,498 5,512 5,526 5,540	38,650 38,700 38,750 38,800	38,700 38,750 38,800 38,850	7,482 7,496 7,510 7,524	5,801 5,809 5,816 5,824	8,031 8,045 8,059 8,073	6,338 6,352 6,366 6,380
32,850 32,900 32,950	32,900 32,950 33,000	5,858 5,872 5,886	4,931 4,939 4,946	6,407 6,421 6,435	4,931 4,939 4,946	35,850 35,900 35,950	35,900 35,950 36,000	6,698 6,712 6,726	5,381 5,389 5,396	7,247 7,261 7,275	5,554 5,568 5,582	38,850 38,900 38,950	38,900 38,950 39,000	7,538 7,552 7,566	5,831 5,839 5,846	8,087 8,101 8,115	6,394 6,408 6,422
	000 22.0F0	E 000	4.05.4	6 4 4 0	4.05.4	-	000 24 050	6 7 4 0	E 404	7 200	E E04		20.050	7 5 0 0	E OE A	0 1 2 0	6 426
33,000 33,050 33,100 33,150	33,050 33,100 33,150 33,200	5,900 5,914 5,928 5,942	4,954 4,961 4,969 4,976	6,449 6,463 6,477 6,491	4,954 4,961 4,969 4,976	36,000 36,050 36,100 36,150	36,050 36,100 36,150 36,200	6,740 6,754 6,768 6,782	5,404 5,411 5,419 5,426	7,289 7,303 7,317 7,331	5,596 5,610 5,624 5,638	39,000 39,050 39,100 39,150	39,050 39,100 39,150 39,200	7,580 7,594 7,608 7,622	5,854 5,861 5,869 5,876	8,129 8,143 8,157 8,171	6,436 6,450 6,464 6,478
33,200 33,250 33,300 33,350	33,250 33,300 33,350 33,400	5,956 5,970 5,984 5,998	4,984 4,991 4,999 5,006	6,505 6,519 6,533 6,547	4,984 4,991 4,999 5,006	36,200 36,250 36,300 36,350	36,250 36,300 36,350 36,400	6,796 6,810 6,824 6,838	5,434 5,441 5,449 5,456	7,345 7,359 7,373 7,387	5,652 5,666 5,680 5,694	39,200 39,250 39,300 39,350	39,250 39,300 39,350 39,400	7,636 7,650 7,664 7,678	5,884 5,891 5,899 5,906	8,185 8,199 8,213 8,227	6,492 6,506 6,520 6,534
33,400 33,450 33,500 33,550 22,600	33,450 33,500 33,550 33,600 33,650	6,012 6,026 6,040 6,054	5,014 5,021 5,029 5,036 5,044	6,561 6,575 6,589 6,603	5,014 5,021 5,029 5,036 5,044	36,400 36,450 36,500 36,550 36,600	36,450 36,500 36,550 36,600 36,650	6,852 6,866 6,880 6,894 6,908	5,464 5,471 5,479 5,486	7,401 7,415 7,429 7,443 7,457	5,708 5,722 5,736 5,750	39,400 39,450 39,500 39,550 39,600	39,450 39,500 39,550 39,600 39,650	7,692 7,706 7,720 7,734 7,748	5,914 5,921 5,929 5,936 5,944	8,241 8,255 8,269 8,283	6,548 6,562 6,576 6,590 6,604
	33,700 33,750 33,800	6,068 6,082 6,096 6,110	5,051 5,059 5,066	6,617 6,631 6,645 6,659	5,051 5,059 5,066	36,650 36,700 36,750	36,700 36,750 36,800	6,922 6,936 6,950	5,494 5,501 5,509 5,516	7,471 7,485 7,499	5,764 5,778 5,792 5,806	39,650 39,700 39,750	39,700 39,750 39,800	7,762 7,776 7,790	5,951 5,959 5,966	8,297 8,311 8,325 8,339	6,618 6,632 6,646
33,800 33,850 33,900 33,950	33,850 33,900 33,950 34,000	6,124 6,138 6,152 6,166	5,074 5,081 5,089 5,096	6,673 6,687 6,701 6,715	5,074 5,081 5,089 5,096	36,800 36,850 36,900 36,950	36,850 36,900 36,950 37,000	6,964 6,978 6,992 7,006	5,524 5,531 5,539 5,546	7,513 7,527 7,541 7,555	5,820 5,834 5,848 5,862	39,800 39,850 39,900 39,950	39,850 39,900 39,950 40,000	7,804 7,818 7,832 7,846	5,974 5,981 5,989 5,996	8,353 8,367 8,381 8,395	6,660 6,674 6,688 6,702
34,	000					37,	000					40,	000				
34,050 34,100 34,150	34,150 34,200	6,180 6,194 6,208 6,222	5,104 5,111 5,119 5,126	6,729 6,743 6,757 6,771	5,104 5,111 5,119 5,126	37,050 37,100 37,150	37,050 37,100 37,150 37,200	7,020 7,034 7,048 7,062	5,554 5,561 5,569 5,576	7,569 7,583 7,597 7,611	5,876 5,890 5,904 5,918	40,050 40,100 40,150	40,050 40,100 40,150 40,200	7,860 7,874 7,888 7,902	6,004 6,011 6,019 6,026	8,409 8,423 8,437 8,451	6,716 6,730 6,744 6,758
34,200 34,250 34,300 34,350	34,250 34,300 34,350 34,400	6,236 6,250 6,264 6,278	5,134 5,141 5,149 5,156	6,785 6,799 6,813 6,827	5,134 5,141 5,149 5,156	37,200 37,250 37,300 37,350	37,250 37,300 37,350 37,400	7,076 7,090 7,104 7,118	5,584 5,591 5,599 5,606	7,625 7,639 7,653 7,667	5,932 5,946 5,960 5,974	40,200 40,250 40,300 40,350	40,250 40,300 40,350 40,400	7,916 7,930 7,944 7,958	6,034 6,041 6,049 6,056	8,465 8,479 8,493 8,507	6,772 6,786 6,800 6,814
34,400 34,450 34,500 34,550		6,292 6,306 6,320 6,334	5,164 5,171 5,179 5,186	6,841 6,855 6,869 6,883	5,164 5,171 5,179 5,190	37,400 37,450 37,500 37,550	37,450 37,500 37,550 37,600	7,132 7,146 7,160 7,174	5,614 5,621 5,629 5,636	7,681 7,695 7,709 7,723	5,988 6,002 6,016 6,030	40,400 40,450 40,500 40,550	40,450 40,500 40,550 40,600	7,972 7,986 8,000 8,014	6,064 6,071 6,079 6,086	8,521 8,535 8,549 8,563	6,828 6,842 6,856 6,870
34,600 34,650 34,700 34,750 24,800		6,348 6,362 6,376 6,390	5,194 5,201 5,209 5,216	6,897 6,911 6,925 6,939	5,204 5,218 5,232 5,246	37,600 37,650 37,700 37,750	37,650 37,700 37,750 37,800	7,188 7,202 7,216 7,230	5,644 5,651 5,659 5,666	7,737 7,751 7,765 7,779	6,044 6,058 6,072 6,086	40,600 40,650 40,700 40,750	40,650 40,700 40,750 40,800	8,028 8,042 8,056 8,070	6,094 6,101 6,109 6,116	8,577 8,591 8,605 8,619	6,884 6,898 6,912 6,926
34,800 34,850 34,900 34,950	34,850 34,900 34,950 35,000	6,404 6,418 6,432 6,446	5,224 5,231 5,239 5,246	6,953 6,967 6,981 6,995	5,260 5,274 5,288 5,302	37,800 37,850 37,900 37,950	37,850 37,900 37,950 38,000	7,244 7,258 7,272 7,286	5,674 5,681 5,689 5,696	7,793 7,807 7,821 7,835	6,100 6,114 6,128 6,142	40,800 40,850 40,900 40,950	40,850 40,900 40,950 41,000	8,084 8,098 8,112 8,126	6,124 6,131 6,139 6,146	8,633 8,647 8,661 8,675	6,940 6,954 6,968 6,982
* This co	olumn m	ust also	be used	d by a q	ualifying	widow(e	r).								Continu	ued on ne	ext page

1999 Tax Table—Continued

	ax lab		Jinnue	eu		If line	20					If line	20				
If line 39 (taxable income)	÷		And yo	ou are—		If line (taxab incom	le		And yo	ou are—		If line (taxab incom			And yo	ou are—	
At least	But less than	Single	Married filing jointly	Married filing sepa- rately	Head of a house- hold	At least	But less than	Single	Married filing jointly	Married filing sepa- rately	Head of a house- hold	At least	But less than	Single	Married filing jointly	Married filing sepa- rately	Head of a house- hold
			Your t	ax is—	111010				Your t	ax is—	1 11010				Your	tax is—	
41,0	000					44,	000					47,	000				
	41,100 41,150	8,140 8,154 8,168 8,182	6,154 6,161 6,169 6,176	8,689 8,703 8,717 8,731	6,996 7,010 7,024 7,038	44,000 44,050 44,100 44,150	44,050 44,100 44,150 44,200	8,980 8,994 9,008 9,022	6,731 6,745 6,759 6,773	9,529 9,543 9,557 9,571	7,836 7,850 7,864 7,878	47,000 47,050 47,100 47,150	47,050 47,100 47,150 47,200	9,820 9,834 9,848 9,862	7,571 7,585 7,599 7,613	10,369 10,383 10,397 10,411	8,676 8,690 8,704 8,718
41,200 41,250 41,300 41,350	41,300 41,350	8,196 8,210 8,224 8,238	6,184 6,191 6,199 6,206	8,745 8,759 8,773 8,787	7,052 7,066 7,080 7,094	44,200 44,250 44,300 44,350	44,250 44,300 44,350 44,400	9,036 9,050 9,064 9,078	6,787 6,801 6,815 6,829	9,585 9,599 9,613 9,627	7,892 7,906 7,920 7,934	47,200 47,250 47,300 47,350	47,250 47,300 47,350 47,400	9,876 9,890 9,904 9,918	7,627 7,641 7,655 7,669	10,425 10,439 10,453 10,467	8,732 8,746 8,760 8,774
	41,450 41,500 41,550 41,600	8,252 8,266 8,280 8,294	6,214 6,221 6,229 6,236	8,801 8,815 8,829 8,843	7,108 7,122 7,136 7,150	44,400 44,450 44,500 44,550	44,450 44,500 44,550 44,600	9,092 9,106 9,120 9,134	6,843 6,857 6,871 6,885	9,641 9,655 9,669 9,683	7,948 7,962 7,976 7,990	47,400 47,450 47,500 47,550	47,450 47,500 47,550 47,600	9,932 9,946 9,960 9,974	7,683 7,697 7,711 7,725	10,481 10,495 10,509 10,523	8,788 8,802 8,816 8,830
41,700	41,650 41,700 41,750 41,800	8,308 8,322 8,336 8,350	6,244 6,251 6,259 6,266	8,857 8,871 8,885 8,899	7,164 7,178 7,192 7,206	44,600 44,650 44,700 44,750	44,650 44,700 44,750 44,800	9,148 9,162 9,176 9,190	6,899 6,913 6,927 6,941	9,697 9,711 9,725 9,739	8,004 8,018 8,032 8,046	47,600 47,650 47,700 47,750	47,650 47,700 47,750 47,800	9,988 10,002 10,016 10,030	7,739 7,753 7,767 7,781	10,537 10,551 10,565 10,579	8,844 8,858 8,872 8,886
41,850	41,850 41,900 41,950 42,000	8,364 8,378 8,392 8,406	6,274 6,281 6,289 6,296	8,913 8,927 8,941 8,955	7,220 7,234 7,248 7,262	44,800 44,850 44,900 44,950	44,850 44,900 44,950 45,000	9,204 9,218 9,232 9,246	6,955 6,969 6,983 6,997	9,753 9,767 9,781 9,795	8,060 8,074 8,088 8,102	47,800 47,850 47,900 47,950	47,850 47,900 47,950 48,000	10,044 10,058 10,072 10,086	7,795 7,809 7,823 7,837	10,593 10,607 10,621 10,635	8,900 8,914 8,928 8,942
42,0	000					45,	000					48,	000				
		8,420 8,434 8,448 8,462	6,304 6,311 6,319 6,326	8,969 8,983 8,997 9,011	7,276 7,290 7,304 7,318	45,000 45,050 45,100 45,150	45,050 45,100 45,150 45,200	9,260 9,274 9,288 9,302	7,011 7,025 7,039 7,053	9,809 9,823 9,837 9,851	8,116 8,130 8,144 8,158	48,000 48,050 48,100 48,150	48,050 48,100 48,150 48,200	10,100 10,114 10,128 10,142	7,851 7,865 7,879 7,893	10,649 10,663 10,677 10,691	8,956 8,970 8,984 8,998
42,200 42,250	42,250 42,300 42,350 42,400	8,476 8,490 8,504 8,518	6,334 6,341 6,349 6,356	9,025 9,039 9,053 9,067	7,332 7,346 7,360 7,374	45,200 45,250 45,300 45,350	45,250 45,300 45,350 45,400	9,316 9,330 9,344 9,358	7,067 7,081 7,095 7,109	9,865 9,879 9,893 9,907	8,172 8,186 8,200 8,214	48,200 48,250 48,300 48,350	48,250 48,300 48,350 48,400	10,156 10,170 10,184 10,198	7,907 7,921 7,935 7,949	10,705 10,719 10,733 10,747	9,012 9,026 9,040 9,054
42,400 42,450 42,500 42,550	42,450 42,500 42,550 42,600	8,532 8,546 8,560 8,574	6,364 6,371 6,379 6,386	9,081 9,095 9,109 9,123	7,388 7,402 7,416 7,430	45,400 45,450 45,500 45,550	45,450 45,500 45,550 45,600	9,372 9,386 9,400 9,414	7,123 7,137 7,151 7,165	9,921 9,935 9,949 9,963	8,228 8,242 8,256 8,270	48,400 48,450 48,500 48,550	48,450 48,500 48,550 48,600	10,212 10,226 10,240 10,254	7,963 7,977 7,991 8,005	10,761 10,775 10,789 10,803	9,068 9,082 9,096 9,110
42,600 42,650 42,700 42,750		8,588 8,602 8,616 8,630	6,394 6,401 6,409 6,416	9,137 9,151 9,165 9,179	7,444 7,458 7,472 7,486	45,600 45,650 45,700 45,750		9,428 9,442 9,456 9,470	7,179 7,193 7,207 7,221	9,977 9,991 10,005 10,019	8,284 8,298 8,312 8,326	48,600 48,650 48,700 48,750	48,650 48,700 48,750 48,800	10,268 10,282 10,296 10,310		10,817 10,831 10,845 10,859	9,124 9,138 9,152 9,166
42,800 42,850 42,900 42,950	42,950	8,644 8,658 8,672 8,686	6,424 6,431 6,439 6,446	9,193 9,207 9,221 9,235	7,500 7,514 7,528 7,542	45,800 45,850 45,900 45,950	45,850 45,900 45,950 46,000	9,484 9,498 9,512 9,526	7,263	10,033 10,047 10,061 10,075	8,340 8,354 8,368 8,382	48,800 48,850 48,900 48,950	48,850 48,900 48,950 49,000	10,324 10,338 10,352 10,366		10,873 10,887 10,901 10,915	9,180 9,194 9,208 9,222
43,0	000					46,	000					49,	000				
43,000 43,050 43,100 43,150 43,200 43,250 43,300 43,350	43,100 43,150 43,200 43,250 43,300 43,350	8,700 8,714 8,728 8,742 8,756 8,770 8,784 8,798	6,454 6,465 6,479 6,493 6,507 6,521 6,535 6,549	9,249 9,263 9,277 9,291 9,305 9,319 9,333 9,347	7,556 7,570 7,584 7,598 7,612 7,626 7,640 7,654	46,000 46,050 46,100 46,150 46,200 46,250 46,300 46,350	46,050 46,100 46,150 46,200 46,250 46,300 46,350 46,400	9,540 9,554 9,568 9,582 9,596 9,610 9,624 9,638	7,305 7,319 7,333 7,347 7,361 7,375	10,089 10,103 10,117 10,131 10,145 10,159 10,173 10,187	8,396 8,410 8,424 8,438 8,452 8,466 8,480 8,494	49,000 49,050 49,100 49,150 49,200 49,250 49,300 49,350	49,050 49,100 49,150 49,200 49,250 49,300 49,350 49,400	10,380 10,394 10,408 10,422 10,436 10,450 10,464 10,478	8,131 8,145 8,159 8,173 8,187 8,201 8,215 8,229	10,929 10,943 10,957 10,971 10,985 10,999 11,013 11,027	9,236 9,250 9,264 9,278 9,292 9,306 9,320 9,334
43,400 43,450 43,500 43,550	43,450 43,500 43,550	8,812 8,826 8,840 8,854	6,563 6,577 6,591 6,605	9,361 9,375 9,389 9,403	7,668 7,682 7,696 7,710	46,400 46,450 46,500 46,550	46,450 46,500 46,550 46,600	9,652 9,666 9,680 9,694	7,403 7,417 7,431		8,508 8,522 8,536 8,550	49,400 49,450 49,500 49,550	49,450 49,500 49,550 49,600	10,492 10,506 10,520 10,534	8,243 8,257 8,271 8,285	11,041 11,055 11,069 11,083	9,348 9,362 9,376 9,390
43,600 43,650 43,700 43,750	43,700 43,750 43,800	8,868 8,882 8,896 8,910	6,619 6,633 6,647 6,661	9,417 9,431 9,445 9,459	7,724 7,738 7,752 7,766	46,600 46,650 46,700 46,750	46,650 46,700 46,750 46,800	9,708 9,722 9,736 9,750	7,473 7,487 7,501	10,257 10,271 10,285 10,299	8,564 8,578 8,592 8,606	49,600 49,650 49,700 49,750	49,650 49,700 49,750 49,800	10,548 10,562 10,576 10,590	8,313 8,327 8,341	11,097 11,111 11,125 11,139	9,404 9,418 9,432 9,446
43,800 43,850 43,900 43,950	43,900 43,950	8,924 8,938 8,952 8,966	6,675 6,689 6,703 6,717	9,473 9,487 9,501 9,515	7,780 7,794 7,808 7,822	46,800 46,850 46,900 46,950	46,850 46,900 46,950 47,000	9,764 9,778 9,792 9,806	7,529 7,543	10,313 10,327 10,341 10,355	8,620 8,634 8,648 8,662	49,800 49,850 49,900 49,950	49,850 49,900 49,950 50,000	10,604 10,618 10,632 10,646		11,153 11,167 11,181 11,195	9,460 9,474 9,488 9,502
* This co	olumn mi	ust also	be usec	l by a qu	ualifying	widow(e	r).								Continu	ued on ne	ext page

**1999 Tax Table**—*Continued* 

<u>1999 I</u> If line 3	ax lab		JIIIIIU	eu		If line	20					If line	20				
(taxable income	e		And y	ou are–	-	(taxab incom	le		And y	ou are—	-	(taxab			And yo	ou are—	
At least	But less than	Single	Married filing jointly * Your	I Married filing sepa- rately tax is—	d Head of a house- hold	At least	But less than	Single	Married filing jointly * Your 1	Married filing sepa- rately ax is—	l Head of a house- hold	At least	But less than	Single	Married filing jointly * Your	Married filing sepa- rately tax is—	Head of a house- hold
50,	000	I				53,	000	1				56,	000				
50,050 50,100 50,150	50,150 50,200	10,660 10,674 10,688 10,702	8,425 8,439 8,453	11,209 11,223 11,237 11,251	9,516 9,530 9,544 9,558	53,050 53,100 53,150	53,050 53,100 53,150 53,200	11,500 11,514 11,528 11,542	9,265 9,279 9,293	12,079 12,094 12,110 12,125	10,370 10,384 10,398	56,000 56,050 56,100 56,150	56,050 56,100 56,150 56,200	12,354 12,368 12,382	10,105 10,119 10,133	13,009 13,024 13,040 13,055	11,210 11,224 11,238
50,250		10,716 10,730 10,744 10,758 10,772	8,481 8,495 8,509	11,279 11,293 11,307	9,572 9,586 9,600 9,614 9,628	53,200 53,250 53,300 53,350 53,400	53,250 53,300 53,350 53,400 53,450	11,556 11,570 11,584 11,598 11,612	9,321 9,335 9,349	12,141 12,156 12,172 12,187 12,203	10,426 10,440 10,454	56,200 56,250 56,300 56,350 56,400	56,250 56,300 56,350 56,400 56,450	12,410 12,424 12,438	10,161 10,175 10,189	13,071 13,086 13,102 13,117 13,133	11,266 11,280 11,294
50,400 50,450 50,500 50,550 50,600	50,500 50,550 50,600	10,772 10,786 10,800 10,814 10,828	8,537 8,551		9,628 9,642 9,656 9,670 9,684	53,400 53,450 53,500 53,550 53,600	53,430 53,500 53,550 53,600 53,650	11,612 11,626 11,640 11,654 11,668	9,377 9,391 9,405	12,203 12,218 12,234 12,249 12,265	10,482 10,496 10,510	56,400 56,450 56,500 56,550 56,600	56,450 56,500 56,550 56,600 56,650	12,466 12,480 12,494	10,217 10,231 10,245	13,133 13,148 13,164 13,179 13,195	11,322 11,336 11,350
50,600 50,650 50,700 50,750 50,800	50,700 50,750 50,800	10,820 10,842 10,856 10,870 10,884	8,593	11,391 11,405 11,419 11,433	9,698 9,712 9,726 9,740	53,650 53,650 53,700 53,750 53,800	53,000 53,700 53,750 53,800 53,850	11,682 11,696 11,710 11,724	9,433 9,447 9,461	12,203 12,280 12,296 12,311 12,327	10,538 10,552 10,566	56,650 56,700 56,750 56,800	56,700 56,750 56,800 56,850	12,522 12,536 12,550	10,273 10,287 10,301	13,210 13,226	11,378 11,392 11,406
50,850 50,900 50,950	50,900 50,950 51,000	10,898 10,912 10,926	8,649 8,663		9,754 9,768 9,782	53,850 53,900 53,950	53,900 53,950 54,000	11,738 11,752 11,766	9,489 9,503	12,342 12,358 12,373	10,594 10,608	56,850 56,900 56,950	56,900 56,950 57,000	12,578 12,592	10,329 10,343	13,272	11,434 11,448
	000						000						000				
51,050 51,100 51,150	51,050 51,100 51,150 51,200	10,940 10,954 10,968 10,982		11,503 11,517 11,531	9,796 9,810 9,824 9,838	54,050 54,100 54,150	54,050 54,100 54,150 54,200	11,780 11,794 11,808 11,822	9,545 9,559 9,573	12,389 12,404 12,420 12,435	10,650 10,664 10,678	57,000 57,050 57,100 57,150	57,100 57,150 57,200	12,634 12,648 12,662	10,385 10,399 10,413	13,319 13,334 13,350 13,365	11,490 11,504 11,518
51,250 51,300 51,350	51,250 51,300 51,350 51,400	10,996 11,010 11,024 11,038	8,761 8,775 8,789	11,545 11,559 11,573 11,587	9,852 9,866 9,880 9,894	54,200 54,250 54,300 54,350	54,250 54,300 54,350 54,400	11,836 11,850 11,864 11,878	9,601 9,615 9,629	12,451 12,466 12,482 12,497	10,706 10,720 10,734	57,200 57,250 57,300 57,350	57,250 57,300 57,350 57,400	12,690 12,704 12,718	10,441 10,455 10,469	13,381 13,396 13,412 13,427	11,546 11,560 11,574
51,450 51,500 51,550	51,450 51,500 51,550 51,600	11,052 11,066 11,080 11,094	8,845	11,615 11,629 11,643	9,908 9,922 9,936 9,950	54,400 54,450 54,500 54,550	54,450 54,500 54,550 54,600	11,892 11,906 11,920 11,934	9,657 9,671 9,685	12,513 12,528 12,544 12,559	10,762 10,776 10,790	57,400 57,450 57,500 57,550	57,450 57,500 57,550 57,600	12,746 12,760 12,774	10,497 10,511 10,525	13,474 13,489	11,602 11,616 11,630
51,700 51,750	51,700 51,750 51,800	11,108 11,122 11,136 11,150	8,901	11,685 11,699		54,600 54,650 54,700 54,750	54,650 54,700 54,750 54,800	11,948 11,962 11,976 11,990	9,713 9,727 9,741	12,575 12,590 12,606 12,621	10,818 10,832 10,846	57,600 57,650 57,700 57,750	57,650 57,700 57,750 57,800	12,802 12,816 12,830	10,553 10,567 10,581	13,520 13,536 13,551	11,686
51,850 51,900	51,850 51,900 51,950 52,000	11,164 11,178 11,192 11,206	8,943	11,713 11,727 11,741 11,755	10,034 10,048	54,900	54,850 54,900 54,950 55,000	12,004 12,018 12,032 12,046	9,783	12,637 12,652 12,668 12,683	10,874 10,888	57,900	57,850 57,900 57,950 58,000	12,858 12,872	10,609 10,623	13,567 13,582 13,598 13,613	11,714 11,728
52,	000					55,	000					58,	000				
52,050 52,100 52,150 52,200 52,250	52,050 52,100 52,150 52,200 52,250 52,300 52,350	11,220 11,234 11,248 11,262 11,276 11,270 11,304	8,985 8,999 9,013 9,027 9,041	11,769 11,784 11,800 11,815 11,831 11,846 11,862	10,090 10,104 10,118 10,132 10,146	55,050	55,050 55,100 55,150 55,200 55,250 55,300 55,350	12,060 12,074 12,088 12,102 12,116 12,130 12,144	9,825 9,839 9,853 9,867 9,881	12,699 12,714 12,730 12,745 12,761 12,776 12,792	10,930 10,944 10,958 10,972 10,986	58,000 58,050 58,100 58,150 58,200 58,250 58,300	58,050 58,100 58,150 58,200 58,250 58,300 58,350	12,914 12,928 12,942 12,956 12,970	10,665 10,679 10,693 10,707	13,629 13,644 13,660 13,675 13,691 13,706 13,722	11,770 11,784 11,798 11,812 11,826
52,350 52,400 52,450 52,500	52,400 52,450 52,500 52,550 52,600	11,318 11,332 11,346 11,360 11,374	9,069 9,083 9,097 9,111	11,877 11,893 11,908 11,924 11,939	10,174 10,188 10,202 10,216	55,350 55,400 55,450 55,500 55,550	55,400 55,450 55,500 55,550 55,600	12,158 12,172 12,186 12,200 12,214	9,909 9,923 9,937 9,951	12,807 12,823 12,838 12,854 12,869	11,014 11,028 11,042 11,056	58,350 58,400 58,450 58,500 58,550	58,400 58,450 58,500 58,550 58,600	12,998 13,012 13,026 13,040	10,749 10,763 10,777 10,791	13,737 13,753 13,768 13,784 13,799	11,854 11,868 11,882 11,896
52,650 52,700 52,750	52,650 52,700 52,750 52,800	11,388 11,402 11,416 11,430	9,153 9,167 9,181	11,955 11,970 11,986 12,001	10,258 10,272 10,286	55,700 55,750	55,650 55,700 55,750 55,800	12,256 12,270	9,993 10,007 10,021	12,885 12,900 12,916 12,931	11,098 11,112 11,126	58,600 58,650 58,700 58,750	58,650 58,700 58,750 58,800	13,082 13,096 13,110	10,833 10,847 10,861	13,815 13,830 13,846 13,861	11,938 11,952 11,966
52,850 52,900	52,850 52,900 52,950 53,000	11,444 11,458 11,472 11,486	9,209 9,223	12,017 12,032 12,048 12,063	10,314 10,328		55,850 55,900 55,950 56,000	12,298 12,312	10,049 10,063	12,947 12,962 12,978 12,993	11,154 11,168	58,800 58,850 58,900 58,950	58,850 58,900 58,950 59,000	13,138 13,152	10,889 10,903	13,877 13,892 13,908 13,923	11,994 12,008
* This co	olumn m	ust also	be used	d by a q	ualifying	widow(e	r).								Continu	ued on ne	ext page

1777 1		le—Con	unue	u								<u> </u>					
If line 3 (taxable income	e	A	And yo	ou are—	-	If line (taxab incom	le		And yo	ou are—	-	If line (taxab incom			And yo	u are—	,
At least	But less than	fili jo	larried ling pintly * <b>/our t</b> a	Married filing sepa- rately ax is—	Head of a house- hold	At least	But less than	Single	Married filing jointly * Your t	Married filing sepa- rately ax is—	l Head of a house- hold	At least	But less than	Single	Married filing jointly * Your	Married filing sepa- rately tax is—	Head of a house- hold
<b>59</b> ,	000					62,	000					65,	000				
59,050 59,100	59,050 59,100 59,150 59,200	13,180 10 13,194 10 13,208 10 13,222 10	),945 ),959	13,954 13,970	12,050 12,064	62,050 62,100	62,050 62,100 62,150 62,200	14,034 14,048	11,785 11,799	14,869 14,884 14,900 14,915	12,890 12,904	65,000 65,050 65,100 65,150	65,050 65,100 65,150 65,200	14,952 14,968	12,625 12,639	15,799 15,814 15,830 15,845	13,730 13,744
59,250 59,300 59,350	59,250 59,300 59,350 59,400	13,236 10 13,250 11 13,264 11 13,278 11	,001 ,015 ,029	14,016 14,032 14,047	12,106 12,120 12,134	62,250 62,300 62,350	62,250 62,300 62,350 62,400	14,090 14,104 14,118	11,841 11,855 11,869	14,931 14,946 14,962 14,977	12,946 12,960 12,974	65,200 65,250 65,300 65,350	65,250 65,300 65,350 65,400	15,014 15,030 15,045	12,681 12,695 12,709	15,861 15,876 15,892 15,907	13,786 13,800 13,814
59,450 59,500	59,550 59,600	13,292 11 13,306 11 13,320 11 13,334 11 13,348 11	,057 ,071 ,085	14,078 14,094 14,109	12,162 12,176 12,190	62,450 62,500	62,450 62,500 62,550 62,600	14,146 14,162 14,177	11,897 11,911 11,925	14,993 15,008 15,024 15,039 15,055	13,002 13,016 13,030	65,400 65,450 65,500 65,550 65,600	65,450 65,500 65,550 65,600 65,650	15,076 15,092 15,107	12,737 12,751 12,765	15,923 15,938 15,954 15,969 15,985	13,842 13,856 13,870
59,650 59,700 59,750		13,346 11 13,362 11 13,376 11 13,390 11 13,404 11	1,113 1,127 1,141	14,140 14,156 14,171	12,218 12,232 12,246	62,650 62,700 62,750	62,050 62,700 62,750 62,800 62,850	14,208 14,224 14,239	11,953 11,967 11,981	15,035 15,070 15,086 15,101 15,117	13,058 13,072 13,086	65,650 65,700 65,750 65,800	65,700 65,750 65,800 65,850	15,138 15,154 15,169	12,793 12,807 12,821	16,000 16,016 16,031 16,047	13,898 13,912 13,926
59,850 59,900 59,950	59,900 59,950 60,000	13,418 11 13,432 11 13,446 11	1,169 1,183	14,202 14,218	12,274 12,288	62,850 62,900 62,950	62,900 62,950 63,000	14,270 14,286	12,009 12,023	15,132 15,148 15,163	13,114 13,128	65,850 65,900 65,950	65,900 65,950 66,000	15,200 15,216	12,849 12,863	16,062 16,078 16,093	13,954 13,968
60,	000					63,	000					66,	000				
60,050 60,100 60,150	-	13,460 11 13,474 11 13,488 11 13,502 11	,225 ,239 ,253	14,264 14,280 14,295	12,330 12,344 12,358	63,050 63,100 63,150	63,050 63,100 63,150 63,200	14,332 14,348 14,363	12,065 12,079 12,093	15,179 15,194 15,210 15,225	13,170 13,184 13,198	66,000 66,050 66,100 66,150	66,050 66,100 66,150 66,200	15,262 15,278 15,293	12,905 12,919 12,933	16,109 16,124 16,140 16,155	14,010
60,250 60,300 60,350		13,516 11 13,530 11 13,544 11 13,558 11	,281 ,295 ,309	14,326 14,342 14,357	12,386 12,400 12,414	63,300 63,350	63,300 63,350 63,400	14,394 14,410 14,425	12,121 12,135 12,149	15,241 15,256 15,272 15,287	13,226 13,240 13,254	66,200 66,250 66,300 66,350	66,250 66,300 66,350 66,400	15,340 15,355	12,961 12,975 12,989	16,171 16,186 16,202 16,217	14,066 14,080 14,094
60,450 60,500 60,550		13,572 11 13,586 11 13,600 11 13,614 11	,337 ,351 ,365	14,388 14,404 14,419	12,442 12,456 12,470	63,500 63,550	63,500 63,550 63,600	14,456 14,472 14,487	12,177 12,191 12,205	15,303 15,318 15,334 15,349	13,282 13,296 13,310	66,400 66,450 66,500 66,550	66,450 66,500 66,550 66,600	15,386 15,402 15,417	13,017 13,031 13,045	16,233 16,248 16,264 16,279	14,122 14,136 14,150
60,750		13,628 11 13,642 11 13,656 11 13,670 11 13,684 11	,393 ,407 ,421	14,450 14,466 14,481	12,498 12,512 12,526	63,650 63,700 63,750	63,650 63,700 63,750 63,800 63,850	14,518 14,534 14,549	12,233 12,247 12,261	15,365 15,380 15,396 15,411 15,427	13,338 13,352 13,366	66,600 66,650 66,700 66,750 66,800	66,650 66,700 66,750 66,800 66,850	15,448 15,464 15,479	13,073 13,087 13,101	16,295 16,310 16,326 16,341 16,357	14,178 14,192 14,206
60,850 60,900 60,950	60,900 60,950 61,000	13,698 11 13,712 11 13,726 11	l,449 I,463	14,512 14,528	12,554 12,568	63,850 63,900 63,950	63,900 63,950 64,000	14,580 14,596	12,289 12,303	15,427 15,442 15,458 15,473	13,394 13,408	66,850 66,900 66,950	66,900 66,950 67,000	15,510 15,526	13,129 13,143	16,337 16,372 16,388 16,403	14,234 14,248
61,	000					64,	000					67,	000				
61,050 61,100 61,150 61,200 61,250 61,300	61,050 61,100 61,150 61,200 61,250 61,300 61,350 61,400	13,740 11 13,754 11 13,768 11 13,782 11 13,796 11 13,810 11 13,824 11 13,838 11	I,505 I,519 I,533 I,547 I,561 I,575	14,574 14,590 14,605 14,621 14,636 14,652	12,610 12,624 12,638 12,652 12,666 12,680	64,050 64,100 64,150 64,200 64,250 64,300	64,050 64,100 64,150 64,200 64,250 64,300 64,350 64,400	14,642 14,658 14,673 14,689 14,704 14,720	12,345 12,359 12,373 12,387 12,401 12,415	15,489 15,504 15,520 15,535 15,551 15,566 15,582 15,597	13,450 13,464 13,478 13,492 13,506 13,520	67,050 67,100 67,150	67,050 67,100 67,150 67,200 67,250 67,300 67,350 67,400	15,572 15,588 15,603 15,619	13,185 13,199 13,213 13,227 13,241 13,255	16,419 16,434 16,450 16,465 16,481 16,496 16,512 16,527	14,290 14,304 14,318 14,332 14,346 14,360
61,400 61,450 61,500 61,550	61,450 61,500 61,550 61,600	13,852 11 13,866 11 13,880 11 13,894 11	,603  ,617  ,631  ,645	14,683 14,698 14,714 14,729	12,708 12,722 12,736 12,750	64,400 64,450 64,500 64,550	64,450 64,500 64,550 64,600	14,751 14,766 14,782 14,797	12,443 12,457 12,471 12,485	15,613 15,628 15,644 15,659	13,548 13,562 13,576 13,590	67,400 67,450 67,500 67,550	67,450 67,500 67,550 67,600	15,681 15,696 15,712 15,727	13,283 13,297 13,311 13,325	16,543 16,558 16,574 16,589	14,388 14,402 14,416 14,430
61,650 61,700 61,750	61,650 61,700 61,750 61,800	13,908 11 13,922 11 13,936 11 13,950 11	,673 ,687 ,701	14,760 14,776 14,791	12,778 12,792 12,806	64,650 64,700 64,750	64,650 64,700 64,750 64,800	14,828 14,844 14,859	12,513 12,527 12,541	15,675 15,690 15,706 15,721	13,618 13,632 13,646	67,600 67,650 67,700 67,750	67,650 67,700 67,750 67,800	15,758 15,774 15,789	13,353 13,367 13,381	16,605 16,620 16,636 16,651	14,458 14,472 14,486
61,850 61,900	61,850 61,900 61,950 62,000	13,964 11 13,978 11 13,992 11 14,006 11	,729 ,743	14,822 14,838	12,834 12,848	64,850 64,900	64,850 64,900 64,950 65,000	14,890 14,906	12,569 12,583	15,737 15,752 15,768 15,783	13,674 13,688	67,800 67,850 67,900 67,950	67,850 67,900 67,950 68,000	15,820 15,836	13,409 13,423	16,667 16,682 16,698 16,713	14,514 14,528
* This co	olumn m	ust also be	e used	by a q	ualifying	widow(e	r).								Continu	ied on ne	ext page

If line 3 (taxable	9	le—Col		ou are-		If line (taxab			And w	ou are-		If line (taxab			And vo	ou are—	
income			And yo	Ju ale—	-	incom			And y	Ju ale—	-		ie) is—		And yo	u are—	
At least	But less than	j	Married filing jointly * Your t	Married filing sepa- rately	l Head of a house- hold	At least	But less than	Single	Married filing jointly * Your 1	Married filing sepa- rately ax is—	Head of a house- hold	At least	But less than	Single	filing jointly *	Married filing sepa- rately tax is—	Head of a house- hold
68,	000					71,	000					74,	000				
68,050 68,100	68,050 68,100 68,150 68,200	15,867 1 15,882 1 15,898 1 15,913 1	3,465 3,479	16,744 16,760	14,570 14,584	71,050 71,100	71,050 71,100 71,150 71,200	16,812 16,828	14,305 14,319	17,674 17,690	15,410 15,424	74,000 74,050 74,100 74,150	74,050 74,100 74,150 74,200	17,742 17,758	15,145 15,159	18,589 18,604 18,620 18,635	16,250 16,264
68,250 68,300 68,350	68,350	15,929 1 15,944 1 15,960 1 15,975 1 15,991 1	13,521 13,535 13,549	16,806 16,822 16,837	14,626 14,640 14,654		71,300 71,350 71,400	16,874 16,890 16,905	14,361 14,375 14,389	17,721 17,736 17,752 17,767 17,783	15,466 15,480 15,494	74,200 74,250 74,300 74,350 74,400	74,250 74,300 74,350 74,400 74,450	17,804 17,820 17,835	15,201 15,215 15,229	18,651 18,666 18,682 18,697 18,713	16,306 16,320 16,334
68,400 68,450 68,500 68,550 68,600	68,500 68,550 68,600	16,006 1 16,022 1 16,037 1 16,053 1	13,577 13,591 13,605	16,868 16,884 16,899	14,682 14,696 14,710	71,450 71,500	71,500 71,550	16,936 16,952 16,967	14,417 14,431 14,445	17,798 17,814 17,829 17,845	15,522 15,536 15,550	74,400 74,450 74,500 74,550 74,600	74,430 74,500 74,550 74,600 74,650	17,866 17,882 17,897	15,257 15,271 15,285	18,713 18,728 18,744 18,759 18,775	16,362 16,376 16,390
68,650 68,700 68,750 68,800	68,700 68,750 68,800 68,850	16,068 1 16,084 1 16,099 1 16,115 1	13,633 13,647 13,661 13,675	16,930 16,946 16,961 16,977	14,738 14,752 14,766 14,780	71,650 71,700 71,750 71,800	71,700 71,750 71,800 71,850	16,998 17,014 17,029 17,045	14,473 14,487 14,501 14,515	17,860 17,876 17,891 17,907	15,578 15,592 15,606 15,620	74,650 74,700 74,750 74,800	74,700 74,750 74,800 74,850	17,928 17,944 17,959 17,975	15,313 15,327 15,341 15,355	18,790 18,806 18,821 18,837	16,418 16,432 16,446 16,460
68,900 68,950	68,900 68,950 69,000	16,130 1 16,146 1 16,161 1	3,703	17,008	14,808	71,950	71,950 72,000	17,076	14,543	17,922 17,938 17,953	15,648		74,900 74,950 75,000	18,006	15,383	18,852 18,868 18,883	16,488
	000			47.000			000			17.0/0		-	000	10.007			
69,050 69,100 69,150	-	16,177 1 16,192 1 16,208 1 16,223 1	13,745 13,759 13,773	17,054 17,070 17,085	14,850 14,864 14,878	72,050 72,100 72,150	72,150 72,200	17,122 17,138 17,153	14,585 14,599 14,613	17,969 17,984 18,000 18,015	15,690 15,704 15,718	75,050 75,100 75,150	75,050 75,100 75,150 75,200	18,052 18,068 18,083	15,425 15,439 15,453	18,899 18,914 18,930 18,945	16,530 16,544 16,558
69,250 69,300 69,350		16,239 1 16,254 1 16,270 1 16,285 1	3,801  3,815  3,829	17,116 17,132 17,147	14,906 14,920 14,934	72,250 72,300 72,350		17,184 17,200 17,215	14,641 14,655 14,669	18,031 18,046 18,062 18,077	15,746 15,760 15,774	75,200 75,250 75,300 75,350	75,250 75,300 75,350 75,400	18,114 18,130 18,145	15,481 15,495 15,509	18,961 18,976 18,992 19,007	16,586 16,600 16,614
69,550	69,500 69,550 69,600	16,301 1 16,316 1 16,332 1 16,347 1 16,363 1	13,857 13,871 13,885	17,178 17,194 17,209	14,962 14,976 14,990	72,450 72,500 72,550	72,450 72,500 72,550 72,600 72,650	17,246 17,262 17,277	14,697 14,711 14,725	18,093 18,108 18,124 18,139 18,155	15,802 15,816 15,830	75,400 75,450 75,500 75,550 75,600	75,450 75,500 75,550 75,600 75,650	18,176 18,192 18,207	15,537 15,551 15,565	19,023 19,038 19,054 19,069 19,085	16,642 16,656 16,670
69,650 69,700	69,700 69,750 69,800	16,303 1 16,378 1 16,394 1 16,409 1 16,425 1	13,913 13,927 13,941	17,240 17,256 17,271	15,018 15,032 15,046	72,650 72,650 72,700 72,750 72,800	72,700 72,750	17,308 17,324 17,339	14,753 14,767 14,781	18,133 18,170 18,186 18,201 18,217	15,858 15,872 15,886	75,650 75,700	75,700 75,750 75,800 75,850	18,238 18,254 18,269	15,593 15,607 15,621	19,100 19,116 19,131 19,147	16,698 16,712 16,726
69,850 69,900 69,950	69,900 69,950 70,000	16,440 1 16,456 1 16,471 1	3,969  3,983	17,302 17,318	15,074 15,088	72,850 72,900 72,950	72,900 72,950 73,000	17,370 17,386	14,809 14,823	18,232 18,248 18,263	15,914 15,928	75,850 75,900 75,950	75,900 75,950 76,000	18,300 18,316	15,649 15,663	19,162 19,178 19,193	16,754 16,768
/0,	000					73,	000						000				
70,050 70,100 70,150 70,200 70,250 70,300	70,050 70,100 70,150 70,200 70,250 70,300 70,350 70,400	16,487 1 16,502 1 16,518 1 16,533 1 16,549 1 16,564 1 16,580 1 16,580 1 16,595 1	14,025 14,039 14,053 14,067 14,081 14,095	17,364 17,380 17,395 17,411 17,426 17,442	15,130 15,144 15,158 15,172 15,186 15,200	73,050	73,150 73,200 73,250 73,300 73,350	17,432 17,448 17,463 17,479 17,494 17,510	14,865 14,879 14,893 14,907 14,921 14,935	18,279 18,294 18,310 18,325 18,341 18,356 18,372 18,387	15,970 15,984 15,998 16,012 16,026 16,040		76,050 76,100 76,150 76,200 76,250 76,300 76,350 76,400	18,362 18,378 18,393 18,409 18,424 18,440	15,705 15,719 15,733 15,747 15,761 15,775	19,209 19,224 19,240 19,255 19,271 19,286 19,302 19,317	16,810 16,824 16,838 16,852 16,866 16,880
70,400 70,450 70,500	70,450 70,500 70,550 70,600	16,611 1 16,626 1 16,642 1 16,657 1	14,123 14,137 14,151 14,165	17,473 17,488 17,504 17,519	15,228 15,242 15,256 15,270		73,450 73,500 73,550	17,541 17,556 17,572	14,963 14,977 14,991	18,403 18,418 18,434 18,449	16,068 16,082 16,096	76,400 76,450 76,500 76,550	76,450 76,500 76,550 76,600	18,471 18,486 18,502 18,517	15,803 15,817 15,831 15,845	19,333 19,348 19,364 19,379	16,908 16,922 16,936 16,950
70,650 70,700 70,750	70,650 70,700 70,750 70,800	16,673 1 16,688 1 16,704 1 16,719 1	4,193 4,207 4,221	17,550 17,566 17,581	15,298 15,312 15,326	73,650 73,700 73,750	73,750 73,800	17,618 17,634 17,649	15,033 15,047 15,061	18,465 18,480 18,496 18,511	16,138 16,152 16,166	76,600 76,650 76,700 76,750	76,650 76,700 76,750 76,800	18,548 18,564 18,579	15,873 15,887 15,901	19,395 19,410 19,426 19,441	16,978 16,992 17,006
70,850 70,900	70,850 70,900 70,950 71,000	16,735 1 16,750 1 16,766 1 16,781 1	4,249 4,263	17,612 17,628	15,354 15,368	73,850 73,900		17,680 17,696	15,089 15,103	18,527 18,542 18,558 18,573	16,194 16,208	76,800 76,850 76,900 76,950	76,850 76,900 76,950 77,000	18,610 18,626	15,929 15,943	19,457 19,472 19,488 19,503	17,034 17,048
* This co	olumn m	ust also b	e usec	d by a q	ualifying	widow(e	r).								Contin	ued on ne	ext page

1999 1	ax lab		JIIIIIU	ea		r											
If line 3 (taxable income	e		And y	ou are–	-	If line (taxab incom	le		And y	ou are—	-	If line (taxab incom			And yo	ou are—	
At least	But less than	Single	Married filing jointly * Your	I Married filing sepa- rately tax is—	d Head of a house- hold	At least	But less than	Single	Married filing jointly * Your 1	Married filing sepa- rately	l Head of a house- hold	At least	But less than	Single	Married filing jointly * Your	Married filing sepa- rately tax is—	Head of a house- hold
77,	000					80,	000					83,	000				
77,050 77,100 77,150	77,150 77,200	18,672 18,688 18,703	15,985 15,999 16,013	19,519 19,534 19,550 19,565	17,090 17,104 17,118	80,050 80,100 80,150	80,050 80,100 80,150 80,200	19,602 19,618 19,633	16,825 16,839 16,853	20,486 20,504 20,522 20,540	17,930 17,944 17,958	83,050 83,100 83,150	83,050 83,100 83,150 83,200	20,532 20,548 20,563	17,665 17,679 17,693	21,566 21,584 21,602 21,620	18,770 18,784 18,798
77,200 77,250 77,300 77,350 77,400	77,250 77,300 77,350 77,400 77,450	18,734 18,750 18,765	16,041 16,055 16,069	19,581 19,596 19,612 19,627 19,643	17,146 17,160 17,174	80,200 80,250 80,300 80,350 80,400	80,250 80,300 80,350 80,400 80,450	19,664 19,680 19,695	16,881 16,895 16,909	20,558 20,576 20,594 20,612 20,630	17,986 18,000 18,014	83,200 83,250 83,300 83,350 83,400	83,250 83,300 83,350 83,400 83,450	20,594 20,610 20,625	17,721 17,735 17,749	21,638 21,656 21,674 21,692 21,710	18,826 18,840 18,854
77,400 77,450 77,500 77,550 77,600	77,500 77,550	18,796 18,812 18,827	16,097 16,111 16,125	19,643 19,658 19,674 19,689 19,705	17,202 17,216 17,230	80,400 80,450 80,500 80,550 80,600	80,430 80,500 80,550 80,600 80,650	19,726 19,742 19,757	16,937 16,951 16,965	20,630 20,648 20,666 20,684 20,702	18,042 18,056 18,070	83,400 83,450 83,500 83,550 83,600	83,500 83,550 83,600 83,650	20,656 20,672 20,687	17,777 17,791 17,805	21,710 21,728 21,746 21,764 21,782	18,882 18,896 18,910
77,650 77,700 77,750 77,800	77,700 77,750 77,800 77,850	18,858 18,874 18,889 18,905	16,153 16,167 16,181 16,195	19,720 19,736 19,751 19,767	17,258 17,272 17,286 17,300	80,650 80,700 80,750 80,800	80,700 80,750 80,800 80,850	19,788 19,804 19,819 19,835	16,993 17,007 17,021 17,035	20,720 20,738 20,756 20,774	18,098 18,112 18,126 18,140	83,650 83,700 83,750 83,800	83,700 83,750 83,800 83,850	20,718 20,734 20,749 20,765	17,833 17,847 17,861 17,875	21,800 21,818 21,836 21,854	18,938 18,952 18,966 18,980
	77,950 78,000	18,936	16,223	19,782 19,798 19,813	17,328	80,900 80,950	80,900 80,950 81,000	19,866	17,063	20,792 20,810 20,828	18,168	83,950	83,900 83,950 84,000	20,796		21,872 21,890 21,908	19,008
	000					-	000						000				
78,050 78,100 78,150	78,050 78,100 78,150 78,200	18,982 18,998 19,013	16,265 16,279 16,293	19,829 19,844 19,860 19,875	17,370 17,384 17,398	81,050 81,100 81,150	81,050 81,100 81,150 81,200	19,912 19,928 19,943	17,105 17,119 17,133	20,846 20,864 20,882 20,900	18,210 18,224 18,238	84,050 84,100 84,150	84,050 84,100 84,150 84,200	20,842 20,858 20,873	17,945 17,959 17,973	21,926 21,944 21,962 21,980	19,050 19,064 19,078
78,300 78,350	78,350 78,400	19,044 19,060 19,075	16,321 16,335 16,349	19,937	17,426 17,440 17,454	81,250 81,300 81,350	81,250 81,300 81,350 81,400	19,974 19,990 20,005	17,161 17,175 17,189	20,918 20,936 20,954 20,972	18,266 18,280 18,294	84,200 84,250 84,300 84,350	84,250 84,300 84,350 84,400	20,904 20,920 20,935	18,001 18,015 18,029	22,016 22,034 22,052	19,106 19,120 19,134
78,400 78,450 78,500 78,550 78,600	78,450 78,500 78,550 78,600 78,650	19,106 19,122 19,137	16,377	19,984 19,999	17,482 17,496 17,510	81,400 81,450 81,500 81,550 81,600	81,450 81,500 81,550 81,600 81,650	20,036 20,052 20,067	17,217 17,231 17,245	20,990 21,008 21,026 21,044 21,062	18,322 18,336 18,350	84,400 84,450 84,500 84,550 84,600	84,450 84,500 84,550 84,600 84,650	20,966 20,982 20,997	18,085	22,070 22,088 22,106 22,124 22,142	19,162 19,176 19,190
78,650 78,700	78,700	19,168 19,184 19,199	16,433 16,447 16,461		17,538 17,552 17,566	81,650 81,700	81,700 81,750 81,800	20,098 20,114 20,129	17,273 17,287 17,301	21,080 21,098 21,116 21,134	18,378 18,392 18,406	84,650 84,700 84,750	84,700 84,750 84,800 84,850	21,028 21,044 21,059	18,113 18,127 18,141		19,218 19,232 19,246
78,850 78,900 78,950	78,900 78,950 79,000	19,230 19,246	16,489 16,503	20,092 20,108 20,123	17,594 17,608	81,850 81,900 81,950	81,900 81,950 82,000	20,160 20,176	17,329 17,343	21,152 21,170 21,188	18,434 18,448	84,850 84,900 84,950	84,900 84,950 85,000	21,090 21,106	18,169 18,183	22,232 22,250 22,268	19,274 19,288
	000					82,	000					85,	000				
79,050 79,100 79,150	79,050 79,100 79,150 79,200	19,292 19,308 19,323	16,559 16,573	20,154 20,170 20,185	17,650 17,664 17,678	82,050 82,100 82,150	82,050 82,100 82,150 82,200	20,222 20,238 20,253	17,385 17,399 17,413	21,206 21,224 21,242 21,260	18,490 18,504 18,518	85,050 85,100 85,150	85,050 85,100 85,150 85,200	21,152 21,168 21,183	18,225 18,239 18,253	22,286 22,304 22,322 22,340	19,330 19,344 19,358
79,300	79,300 79,350 79,400	19,354 19,370 19,385	16,601 16,615 16,629	20,201 20,216 20,234 20,252 20,270	17,706 17,720 17,734	82,250 82,300 82,350	82,250 82,300 82,350 82,400 82,450	20,284 20,300 20,315	17,441 17,455 17,469	21,278 21,296 21,314 21,332 21,350	18,546 18,560 18,574	85,200 85,250 85,300 85,350 85,400	85,250 85,300 85,350 85,400 85,450	21,214 21,230 21,245	18,281 18,295 18,309	22,358 22,376 22,394 22,412 22,430	19,386 19,400 19,414
79,450 79,500 79,550	79,430 79,500 79,550 79,600 79,650	19,416 19,432 19,447	16,657 16,671 16,685	20,288	17,762 17,776 17,790	82,450 82,500 82,550	82,430 82,500 82,550 82,600 82,650	20,346 20,362 20,377	17,497 17,511 17,525	21,350 21,368 21,386 21,404 21,422	18,602 18,616 18,630	85,400 85,450 85,500 85,550 85,600	85,500 85,550 85,600 85,650	21,276 21,292 21,307	18,337 18,351 18,365		19,442 19,456 19,470
79,650 79,700	79,700 79,750 79,800	19,478 19,494 19,509	16,713 16,727 16,741	20,342 20,360 20,378 20,396 20,414	17,818 17,832 17,846	82,650 82,700 82,750	82,030 82,700 82,750 82,800 82,850	20,408 20,424 20,439	17,553 17,567 17,581	21,422 21,440 21,458 21,476 21,494	18,658 18,672 18,686	85,600 85,650 85,700 85,750 85,800	85,700 85,750 85,800 85,850	21,338 21,354 21,369	18,393 18,407 18,421	22,502 22,520 22,538 22,556 22,574	19,498 19,512 19,526
79,850 79,900	79,900 79,950 80,000	19,540 19,556	16,769 16,783	20,432 20,450 20,468	17,874 17,888	82,850 82,900	82,900 82,950 83,000	20,470 20,486	17,609 17,623	21,512 21,530 21,548	18,714 18,728	85,850 85,900	85,900 85,950 86,000	21,400 21,416	18,449 18,463 18,477	22,592 22,610 22,628	19,554 19,568 19,582
* This co	olumn m	ust also	be used	d by a q	ualifying	widow(e	r).								Continu	ued on ne	ext page

**1999 Tax Table**—*Continued* 

1999 1	1999 Tax Table—Continued																
If line 39 (taxable And income) is—		And y	ou are–	-	If line 39 (taxable income) is—			And yo	ou are—	-	If line 39 (taxable income) is—		And you are—				
At least	But less than	Single	Married filing jointly * Your	I Marriec filing sepa- rately tax is—	d Head of a house- hold	At least	But less than	Single	Married filing jointly * Your t	Married filing sepa- rately ax is—	Head of a house- hold	At least	But less than	Single	Married filing jointly * Your	Married filing sepa- rately tax is—	Head of a house- hold
86,	000					89,	000					92,	000				
86,050 86,100	86,050 86,100 86,150 86,200	21,462 21,478	18,505 18,519	22,646 22,664 22,682 22,700	19,610 19,624	89,000 89,050 89,100 89,150	89,050 89,100 89,150 89,200	22,392 22,408	19,345 19,359	23,726 23,744 23,762 23,780	20,450 20,464	92,050 92,100	92,050 92,100 92,150 92,200	23,322 23,338	20,185 20,199	24,806 24,824 24,842 24,860	21,377 21,393
86,250 86,300 86,350	86,250 86,300 86,350 86,400	21,524 21,540 21,555	18,561 18,575 18,589	22,718 22,736 22,754 22,772	19,666 19,680 19,694	89,200 89,250 89,300 89,350	89,250 89,300 89,350 89,400	22,454 22,470 22,485	19,401 19,415 19,429	23,798 23,816 23,834 23,852	20,509 20,525 20,540	92,250 92,300 92,350	92,250 92,300 92,350 92,400	23,384 23,400 23,415	20,241 20,255 20,269	24,878 24,896 24,914 24,932	21,439 21,455 21,470
86,400 86,450 86,500 86,550		21,586 21,602 21,617	18,617 18,631 18,645	22,790 22,808 22,826 22,844	19,722 19,736 19,750	89,400 89,450 89,500 89,550	89,450 89,500 89,550 89,600 89,650	22,516 22,532 22,547	19,457 19,471 19,485	23,870 23,888 23,906 23,924	20,571 20,587 20,602	92,450 92,500 92,550	92,450 92,500 92,550 92,600	23,446 23,462 23,477	20,297 20,311 20,325	25,004	21,501 21,517 21,532
86,600 86,650 86,700 86,750 86,800	86,650 86,700 86,750 86,800 86,850	21,648 21,664 21,679	18,673 18,687 18,701	22,862 22,880 22,898 22,916 22,934	19,778 19,792 19,806	89,600 89,650 89,700 89,750 89,800	89,650 89,700 89,750 89,800 89,850	22,578 22,594 22,609	19,513 19,527 19,541	23,942 23,960 23,978 23,996 24,014	20,633 20,649 20,664	92,650 92,700 92,750	92,650 92,700 92,750 92,800 92,850	23,508 23,524 23,539	20,367 20,381	25,022 25,040 25,058 25,076 25,094	21,563 21,579 21,594
86,850 86,900 86,950	86,900 86,950 87,000	21,710 21,726	18,729 18,743	22,934 22,952 22,970 22,988	19,834 19,848	89,850 89,900 89,950	89,900 89,950 90,000	22,640 22,656	19,569 19,583	24,014 24,032 24,050 24,068	20,695 20,711	92,850 92,900 92,950	92,900 92,950 93,000	23,570 23,586	20,409 20,423	25,094 25,112 25,130 25,148	21,625 21,641
87,	000					90,	000					93,	000				
87,050 87,100	87,050 87,100 87,150 87,200	21,772 21,788	18,785 18,799	23,006 23,024 23,042 23,060	19,890 19,904		90,050 90,100 90,150 90,200	22,702 22,718	19,625 19,639	24,086 24,104 24,122 24,140	20,757 20,773	93,050 93,100	93,050 93,100 93,150 93,200	23,632 23,648	20,465 20,479	25,166 25,184 25,202 25,220	21,687 21,703
87,250	87,250 87,300 87,350 87,400	21,834 21,850 21,865	18,841 18,855 18,869	23,132	19,946 19,960 19,974	90,200 90,250 90,300 90,350	90,250 90,300 90,350 90,400	22,764 22,780 22,795	19,681 19,695 19,709	24,158 24,176 24,194 24,212	20,819 20,835 20,850	93,250 93,300 93,350	93,250 93,300 93,350 93,400	23,694 23,710 23,725	20,521 20,535 20,549	25,256 25,274 25,292	21,765 21,780
87,500 87,550	87,550 87,600	21,896 21,912 21,927	18,897 18,911 18,925	23,150 23,168 23,186 23,204	20,002 20,016 20,030	90,400 90,450 90,500 90,550	90,450 90,500 90,550 90,600	22,826 22,842 22,857	19,737 19,751 19,765	24,230 24,248 24,266 24,284	20,881 20,897 20,912	93,450 93,500 93,550	93,450 93,500 93,550 93,600	23,756 23,772 23,787	20,577 20,591 20,605	25,310 25,328 25,346 25,364	21,811 21,827 21,842
87,750	87,650 87,700 87,750 87,800	21,958 21,974 21,989	18,953 18,967 18,981	23,258 23,276	20,058 20,072 20,086		90,650 90,700 90,750 90,800	22,888 22,904 22,919	19,793 19,807 19,821	24,302 24,320 24,338 24,356	20,943 20,959 20,974	93,700 93,750	93,650 93,700 93,750 93,800	23,818 23,834 23,849	20,633 20,647 20,661	25,382 25,400 25,418 25,436	21,873 21,889 21,904
87,900	87,850 87,900 87,950 88,000	22,020 22,036	19,023	23,294 23,312 23,330 23,348	20,114 20,128	90,900	90,850 90,900 90,950 91,000	22,950 22,966	19,849 19,863	24,374 24,392 24,410 24,428	21,005 21,021	93,850 93,900	93,850 93,900 93,950 94,000	23,880 23,896	20,689 20,703	25,454 25,472 25,490 25,508	21,935 21,951
88,	000					91,	000					94,	000				
88,050 88,100 88,150 88,200 88,250 88,300	88,050 88,100 88,150 88,200 88,250 88,300 88,350 88,400	22,082 22,098 22,113 22,129 22,144 22,160	19,065 19,079 19,093 19,107 19,121 19,135	23,366 23,384 23,402 23,420 23,438 23,456 23,474 23,492	20,170 20,184 20,198 20,212 20,226 20,240	91,050 91,100 91,150 91,200 91,250 91,300	91,050 91,100 91,150 91,200 91,250 91,300 91,350 91,400	23,012 23,028 23,043 23,059 23,074 23,090	19,905 19,919 19,933 19,947 19,961 19,975	24,446 24,464 24,482 24,500 24,518 24,536 24,554 24,554 24,572	21,067 21,083 21,098 21,114 21,129 21,145	94,050 94,100 94,150 94,200 94,250 94,300	94,050 94,100 94,150 94,200 94,250 94,300 94,350 94,400	23,942 23,958 23,973 23,989 24,004 24,020	20,745 20,759 20,773 20,787 20,801 20,815	25,526 25,544 25,562 25,580 25,598 25,616 25,634 25,652	21,997 22,013 22,028 22,044 22,059 22,075
88,500 88,550	88,500 88,550 88,600	22,206 22,222 22,237	19,177 19,191 19,205	23,510 23,528 23,546 23,564	20,282 20,296 20,310	91,500 91,550	91,450 91,500 91,550 91,600	23,136 23,152 23,167	20,017 20,031 20,045	24,590 24,608 24,626 24,644	21,191 21,207 21,222	94,450 94,500 94,550	94,450 94,500 94,550 94,600	24,066 24,082 24,097	20,857 20,871 20,885	25,670 25,688 25,706 25,724	22,121 22,137 22,152
88,700 88,750	88,700 88,750 88,800	22,268 22,284 22,299	19,233 19,247 19,261	23,582 23,600 23,618 23,636	20,338 20,352 20,366	91,650 91,700 91,750	91,650 91,700 91,750 91,800	23,198 23,214 23,229	20,073 20,087 20,101	24,662 24,680 24,698 24,716	21,253 21,269 21,284	94,650 94,700 94,750	94,650 94,700 94,750 94,800	24,128 24,144 24,159	20,913 20,927 20,941	25,742 25,760 25,778 25,796	22,183 22,199 22,214
88,900	88,850 88,900 88,950 89,000	22,330 22,346	19,289 19,303	23,654 23,672 23,690 23,708	20,394 20,408		91,850 91,900 91,950 92,000	23,260 23,276	20,129 20,143	24,734 24,752 24,770 24,788	21,315 21,331	94,850 94,900	94,850 94,900 94,950 95,000	24,190 24,206	20,969 20,983	25,814 25,832 25,850 25,868	22,245 22,261
* This co	* This column must also be used by a qualifying widow(er). Continued on next page																

If line 39 (taxable income) is—		And you are—			If line 39 (taxable income) is—		And you are—				
At least	But less than	Single	Married filing jointly * Your t	Married filing sepa- rately <b>ax is—</b>	Head of a house- hold	At least	But less than	Single	Married filing jointly * Your 1	Married filing sepa- rately tax is—	l Head of a house- hold
95,	000					98,000					
95,000 95,050 95,100 95,150	95,050 95,100 95,150 95,200	24,268	21,011 21,025 21,039 21,053	25,886 25,904 25,922 25,940	22,307 22,323	98,000 98,050 98,100 98,150	98,050 98,100 98,150 98,200	25,182 25,198	21,851 21,865 21,879 21,893	26,984 27,002	23,222 23,237 23,253 23,268
95,200 95,250 95,300 95,350	95,250 95,300 95,350 95,400	24,314 24,330	21,067 21,081 21,095 21,109	25,958 25,976 25,994 26,012	22,369 22,385	98,200 98,250 98,300 98,350	98,250 98,300 98,350 98,400	25,244 25,260	21,907 21,921 21,935 21,949	27,056 27,074	23,284 23,299 23,315 23,330
95,400 95,450 95,500 95,550	95,450 95,500 95,550 95,600	24,376 24,392 24,407	21,165	26,030 26,048 26,066 26,084	22,431 22,447 22,462	98,400 98,450 98,500 98,550	98,450 98,500 98,550 98,600	25,306 25,322 25,337	21,963 21,977 21,991 22,005	27,128 27,146 27,164	23,346 23,361 23,377 23,392
95,600 95,650 95,700 95,750	95,650 95,700 95,750 95,800	24,438 24,454 24,469		26,102 26,120 26,138 26,156	22,493 22,509 22,524	98,600 98,650 98,700 98,750	98,650 98,700 98,750 98,800	25,368 25,384 25,399	22,019 22,033 22,047 22,061	27,200 27,218 27,236	23,408 23,423 23,439 23,454
95,800 95,850 95,900 95,950	95,850 95,900 95,950 96,000	24,500 24,516	21,235 21,249 21,263 21,277	26,174 26,192 26,210 26,228	22,555 22,571	98,800 98,850 98,900 98,950	98,850 98,900 98,950 99,000	25,430 25,446	22,075 22,089 22,103 22,117	27,272	23,470 23,485 23,501 23,516
96,	000					99,	000				
96,000 96,050 96,100 96,150	96,050 96,100 96,150 96,200	24,578	21,291 21,305 21,319 21,333	26,246 26,264 26,282 26,300	22,617 22,633	99,000 99,050 99,100 99,150	99,050 99,100 99,150 99,200	25,492 25,508	22,131 22,145 22,159 22,173	27,344 27,362	23,532 23,547 23,563 23,578
96,200 96,250 96,300 96,350	96,250 96,300 96,350 96,400	24,624 24,640	21,347 21,361 21,375 21,389	26,318 26,336 26,354 26,372	22,679 22,695	99,200 99,250 99,300 99,350	99,250 99,300 99,350 99,400	25,554 25,570	22,187 22,201 22,215 22,229	27,416 27,434	23,594 23,609 23,625 23,640
96,400 96,450 96,500 96,550	96,450 96,500 96,550 96,600	24,686 24,702 24,717	21,445	26,390 26,408 26,426 26,444	22,741 22,757 22,772	99,400 99,450 99,500 99,550	99,450 99,500 99,550 99,600	25,616 25,632 25,647	22,243 22,257 22,271 22,285	27,488 27,506 27,524	23,656 23,671 23,687 23,702
96,600 96,650 96,700 96,750	96,650 96,700 96,750 96,800	24,748 24,764 24,779	21,487 21,501	26,462 26,480 26,498 26,516	22,803 22,819 22,834	99,600 99,650 99,700 99,750	99,650 99,700 99,750 99,800	25,678 25,694 25,709		27,560 27,578 27,596	
96,800 96,850 96,900 96,950	96,850 96,900 96,950 97,000	24,810 24,826	21,543	26,534 26,552 26,570 26,588	22,865 22,881	99,850 99,900	99,850 99,900 99,950 100,000	25,740 25,756	22,369 22,383	27,614 27,632 27,650 27,668	23,795 23,811
97,	000										
97,000 97,050 97,100 97,150 97,200 97,250 97,300 97,350	97,050 97,100 97,150 97,200 97,250 97,300 97,350 97,400	24,888 24,903 24,919 24,934 24,950	21,585 21,599 21,613 21,627	26,606 26,624 26,642 26,660 26,678 26,696 26,714 26,732	22,927 22,943 22,958 22,974 22,989 23,005			or ov			
97,400 97,450 97,500 97,550	97,450 97,500 97,550 97,600	24,996 25,012 25,027	21,725	26,750 26,768 26,786 26,804	23,051 23,067 23,082			Tax Sche	the Rate dules		
97,600 97,650 97,700 97,750 97,800	97,650 97,700 97,750 97,800 97,850	25,058 25,074 25,089 25,105	21,795	26,822 26,840 26,858 26,876 26,894	23,113 23,129 23,144 23,160		(	on pa	ige 69	/	
97,850 97,900 97,950	97,900 97,950 98,000	25,136 25,151		26,912 26,930 26,948	23,191 23,206	widowi	r)				
I DIS CO	* This column must also be used by a qualifying widow(er).										

1999 Tax Table—Continued

# 1999 Tax Rate Schedules



Use **only** if your taxable income (Form 1040, line 39) is \$100,000 or more. If less, use the **Tax Table.** Even though you cannot use the Tax Rate Schedules below if your taxable income is less than \$100,000, all levels of taxable income are shown so taxpayers can see the tax rate that applies to each level.

### Schedule X—Use if your filing status is Single

If the amount on Form 1040, line 39, is: <i>Over</i> -	But not over-	Enter on Form 1040, line 40	of the amount over-
\$0	\$25,750	15%	\$0
25,750	62,450	\$3,862.50 + 28%	25,750
62,450	130,250	14,138.50 + 31%	62,450
130,250	283,150	35,156.50 + 36%	130,250
283,150		90,200.50 + 39.6%	283,150

### Schedule Y-1-Use if your filing status is Married filing jointly or Qualifying widow(er)

If the amount on Form 1040, line 39, is: Over-	But not over-	Enter on Form 1040, line 40	of the amount over-
\$0	\$43,050	15%	\$0
43,050	104,050	\$6,457.50 + 28%	43,050
104,050	158,550	23,537.50 + 31%	104,050
158,550	283,150	40,432.50 + 36%	158,550
283,150		85,288.50 + 39.6%	283,150

### Schedule Y-2-Use if your filing status is Married filing separately

If the amount on Form 1040, line 39, is: <i>Over</i> -	But not over-	Enter on Form 1040, line 40	of the amount over-
\$0	\$21,525	15%	\$0
21,525	52,025	\$3,228.75 + 28%	21,525
52,025	79,275	11,768.75 + 31%	52,025
79,275	141,575	20,216.25 + 36%	79,275
141,575		42,644.25 + 39.6%	141,575

### Schedule Z—Use if your filing status is Head of household

If the amount on Form 1040, line 39, is: Over-	But not over-	Enter on Form 1040, line 40	of the amount over-
\$0	\$34,550	15%	\$0
34,550	89,150	\$5,182.50 + 28%	34,550
89,150	144,400	20,470.50 + 31%	89,150
144,400	283,150	37,598.00 + 36%	144,400
283,150		87,548.00 + 39.6%	283,150

# Instructions for Schedules to Form 1040

# 1999 Instructions for Schedule A, Itemized **Deductions**

# A Change To Note

Expenses To Stop Smoking. Medical expenses include unreimbursed amounts you paid to participate in a program to stop smoking or for prescription medicines to alleviate nicotine withdrawal. Nonprescription medicines, such as nicotine gum and certain nicotine patches, are not deductible.

## Medical and Dental **Expenses**

You may deduct only the part of your medical and dental expenses that exceeds 7.5% of the amount on Form 1040, line 34.

Pub. 502 discusses the types of expenses that may and may not be deducted. It also explains when you may deduct capital expenses and special care expenses for disabled persons.



If you received a distribution from your medical savings account in 1999, see Pub. 969 to figure your deduction.

### **Examples of Medical and Dental Payments You May Deduct**

To the extent you were **not reimbursed**, you may deduct what you paid for:

• Insurance premiums for medical and dental care, including premiums for qualified long-term care contracts as defined in Pub. 502. But see Limit on Long-Term Care Premiums You May Deduct on this page. Reduce the insurance premiums by any self-employed health insurance deduction you claimed on Form 1040, line 28.

• Prescription medicines or insulin.

• Medical doctors, osteopathic doctors, dentists, eye doctors, podiatrists, chiropractors, psychiatrists, psychologists, physical therapists, occupational therapists, acupuncUse Schedule A (Form 1040) to figure your itemized deductions. In most cases, your Federal income tax will be less if you take the **larger** of your itemized deductions or your standard deduction.

If you itemize, you may deduct a part of your medical and dental expenses and unreimbursed employee business expenses, and amounts you paid for certain taxes, interest, contributions, and miscellaneous expenses. You may also deduct certain casualty and theft losses.



Do not include on Schedule A items deducted elsewhere, such as on Schedule C, C-EZ, E, or F.

turists, and psychoanalysts (medical care only).

• Medical examinations, X-ray and laboratory services, insulin treatment, and whirlpool baths your doctor ordered.

• Nursing help (including your share of the employment taxes paid). If you paid someone to do both nursing and housework, you may deduct only the cost of the nursing help.

• Hospital care (including meals and lodging), clinic costs, and lab fees.

• Qualified long-term care services (see Pub. 502).

• The supplemental part of Medicare insurance (Medicare B).

• Medical treatment at a center for drug or alcohol addiction.

• Medical aids such as eyeglasses, contact lenses, hearing aids, braces, crutches, wheelchairs, and guide dogs, including the cost of maintaining them.

• Lodging expenses (but not meals) while away from home to receive medical care in a hospital or a medical care facility related to a hospital. Do not include more than \$50 a night for each eligible person.

• Ambulance service and other travel costs to get medical care. If you used your own car, you may claim what you spent for gas and oil to go to and from the place you received the care; or you may claim 10 cents a mile. Add parking and tolls to the amount you claim under either method.

Note. Certain medical expenses paid out of a deceased taxpayer's estate may be claimed on the deceased taxpayer's final return. See Pub. 502 for details.

Limit on Long-Term Care Premiums You May Deduct. The amount you may deduct for qualified long-term care contracts (as defined in Pub. 502) depends on the age, at the end of 1999, of the person for whom the premiums were paid.

IF the person was, at the end of 1999, age	THEN the most you may deduct is
40 or under	\$ 210
41-50	\$ 400
51-60	\$ 800
61–70	\$ 2,120
71 or older	\$ 2,660

### Examples of Medical and Dental Payments You May Not Deduct

• The basic cost of Medicare insurance (Medicare A).



If you were 65 or older but not entitled to social security benefits, you may deduct premiums you voluntarily paid for Medicare A coverage.

• Cosmetic surgery unless it was necessary to improve a deformity related to a congenital abnormality, an injury from an accident or trauma, or a disfiguring disease.

• Life insurance or income protection policies.

• The Medicare tax on your wages and tips or the Medicare tax paid as part of the self-employment tax or household employment taxes.

• Nursing care for a healthy baby. But you may be able to take a credit for the amount you paid. See the instructions for Form 1040, line 41.

- Illegal operations or drugs.
- Nonprescription medicines.

• Travel your doctor told you to take for rest or a change.

• Funeral, burial, or cremation costs.

### A-1

### Line 1

### Medical and Dental Expenses

Enter the total of your medical and dental expenses, after you reduce these expenses by any payments received from insurance or other sources. See **Reimbursements** below.



Do not forget to include insurance premiums you paid for medical and dental care. But if you claimed the self-employed health

insurance deduction on Form 1040, line 28, reduce the premiums by the amount on line 28.

Whose Medical and Dental Expenses Can You Include? You may include medical and dental bills you paid for:

• Yourself and your spouse.

• All dependents you claim on your return.

• Your child whom you do not claim as a dependent because of the rules explained in **Pub. 501** for children of divorced or separated parents.

• Any person you could have claimed as a dependent on your return if that person had not received \$2,750 or more of gross income or had not filed a joint return.

**Example.** You provided over half of your mother's support but may not claim her as a dependent because she received wages of \$2,750 in 1999. You may include on line 1 any medical and dental expenses you paid in 1999 for your mother.

Reimbursements. If your insurance company paid the provider directly for part of your expenses, and you paid only the amount that remained, include on line 1 ONLY the amount you paid. If you received a reimbursement in 1999 for medical or dental expenses you paid in 1999, reduce your 1999 expenses by this amount. If you received a reimbursement in 1999 for prior year medical or dental expenses, do not reduce your 1999 expenses by this amount. But if you deducted the expenses in the earlier year and the deduction reduced your tax, you must include the reimbursement in income on Form 1040, line 21. See Pub. 502 for details on how to figure the amount to include.

**Cafeteria Plans.** Do not include on line 1 insurance premiums paid by an employersponsored health insurance plan (cafeteria plan) unless the premiums are included in box 1 of your W-2 form(s). Also, do not include any other medical and dental expenses paid by the plan unless the amount paid is included in box 1 of your W-2 form(s).

## **Taxes You Paid**

### Taxes You May Not Deduct

• Federal income and excise taxes.

• Social security, Medicare, Federal unemployment (FUTA), and railroad retirement (RRTA) taxes.

• Customs duties.

• Federal estate and gift taxes. But see the instructions for line 27 on page A-6.

• Certain state and local taxes, including: general sales tax, tax on gasoline, car inspection fees, assessments for sidewalks or other improvements to your property, tax you paid for someone else, and license fees (marriage, driver's, dog, etc.).

### Line 5

#### State and Local Income Taxes

Include on this line the state and local income taxes listed below.

• State and local income taxes withheld from your salary during 1999. Your W-2 form(s) will show these amounts. Forms W-2G, 1099-G, 1099-R, and 1099-MISC may also show state and local income taxes withheld.

• State and local income taxes paid in 1999 for a prior year, such as taxes paid with your 1998 state or local income tax return. **Do not** include penalties or interest.

• State and local estimated tax payments made during 1999, including any part of a prior year refund that you chose to have credited to your 1999 state or local income taxes.

• Mandatory contributions you made to the California, New Jersey, or New York Nonoccupational Disability Benefit Fund, Rhode Island Temporary Disability Benefit Fund, or Washington State Supplemental Workmen's Compensation Fund.

Do not reduce your deduction by:

• Any state or local income tax refund or credit you expect to receive for 1999, or

• Any refund of, or credit for, prior year state and local income taxes you actually received in 1999. Instead, see the instructions for Form 1040, line 10.

### Line 6

### **Real Estate Taxes**

Include taxes (state, local, or foreign) you paid on real estate you own that was not used for business, but only if the taxes are based on the assessed value of the property. Also, the assessment must be made uniformly on property throughout the community, and the proceeds must be used for general community or governmental purposes. **Pub. 530** explains the deductions homeowners may take.

**Do not** include the following amounts on line 6.

• Itemized charges for services to specific property or persons (for example, a \$20 monthly charge per house for trash collection, a \$5 charge for every 1,000 gallons of water consumed, or a flat charge for mowing a lawn that had grown higher than permitted under a local ordinance).

• Charges for improvements that tend to increase the value of your property (for example, an assessment to build a new sidewalk). The cost of a property improvement is added to the basis of the property. However, a charge is deductible if it is used only to maintain an existing public facility in service (for example, a charge to repair an existing sidewalk, and any interest included in that charge).

If your mortgage payments include your real estate taxes, you may deduct only the amount the mortgage company actually paid to the taxing authority in 1999.

If you sold your home in 1999, any real estate tax charged to the buyer should be shown in box 5 of **Form 1099-S.** This amount is considered a refund of real estate taxes. See **Refunds and Rebates** next. Any real estate taxes you paid at closing should be shown on your settlement statement.

**Refunds and Rebates.** If you received a refund or rebate in 1999 of real estate taxes you paid in 1999, reduce your deduction by the amount of the refund or rebate. If you received a refund or rebate in 1999 of real estate taxes you paid in an earlier year, do not reduce your deduction by this amount. Instead, you must include the refund or rebate in income on Form 1040, line 21, if you deducted the real estate taxes in the earlier year and the deduction reduced your tax. **Pub. 525** tells you how to figure the amount to include in income.

### Line 7

### **Personal Property Taxes**

Enter personal property tax you paid, but only if it is based on value alone.

**Example.** You paid a fee for the registration of your car. Part of the fee was based on the car's value and part was based on its weight. You may deduct only the part of the fee that is based on the car's value.

### Line 8

### **Other Taxes**

If you had any deductible tax not listed on line 5, 6, or 7, list the type and amount of tax. Enter only one total on line 8. Include on this line income tax you paid to a foreign country or U.S. possession.



You may want to take a credit for the foreign tax instead of a deduction. See the instructions for Form 1040, line 46, for

details.

## Interest You Paid

Whether your interest expense is treated as investment interest, personal interest, or business interest depends on how and when you used the loan proceeds. See **Pub. 535** for details.

In general, if you paid interest in 1999 that applies to any period after 1999, you may deduct only amounts that apply for 1999.

### Lines 10 and 11

### Home Mortgage Interest

A **home mortgage** is any loan that is secured by your main home or second home. It includes first and second mortgages, home equity loans, and refinanced mortgages.

A **home** may be a house, condominium, cooperative, mobile home, boat, or similar property. It must provide basic living accommodations including sleeping space, toilet, and cooking facilities.

Limit on Home Mortgage Interest. If you took out any mortgages after October 13, 1987, your deduction may be limited. Any additional amounts borrowed after October 13, 1987, on a line-of-credit mortgage you had on that date are treated as a mortgage taken out after October 13, 1987. If you refinanced a mortgage you had on October 13, 1987, treat the new mortgage as taken out on or before October 13, 1987. But if you refinanced for more than the balance of the old mortgage, treat the excess as a mortgage taken out after October 13, 1987.

See Pub. 936 to figure your deduction if either 1 or 2 next applies. If you had more than one home at the same time, the dollar amounts in 1 and 2 apply to the total mortgages on both homes.

**1.** You took out any mortgages after October 13, 1987, and used the proceeds for purposes other than to buy, build, or improve your home, and all of these mortgages totaled over \$100,000 at any time during

1999. The limit is \$50,000 if married filing separately. An example of this type of mort-gage is a home equity loan used to pay off credit card bills, buy a car, or pay tuition.

2. You took out any mortgages after October 13, 1987, and used the proceeds to buy, build, or improve your home, and these mortgages plus any mortgages you took out on or before October 13, 1987, totaled over \$1 million at any time during 1999. The limit is \$500,000 if married filing separately.



If the total amount of all mortgages is more than the fair market value of the home, additional limits apply. See Pub. 936.

### Line 10

Enter on line 10 mortgage interest and points reported to you on **Form 1098.** If this form shows any refund of overpaid interest, do not reduce your deduction by the refund. Instead, see the instructions for Form 1040, line 21.

If you paid more interest to the recipient than is shown on Form 1098, see Pub. 936 to find out if you can deduct the additional interest. If you can, attach a statement explaining the difference and enter "See attached" next to line 10.

**Note.** If you are claiming the **mortgage interest credit** (see the instructions for Form 1040, line 47), subtract the amount shown on line 3 of **Form 8396** from the total deductible interest you paid on your home mortgage. Enter the result on line 10.

### Line 11

If you did not receive a Form 1098 from the recipient, report your deductible mortgage interest on line 11.

If you bought your home from the recipient, be sure to show that recipient's name, identifying no., and address on the dotted lines next to line 11. If the recipient is an individual, the identifying no. is his or her social security number (SSN). Otherwise, it is the employer identification number. You must also let the recipient know your SSN. If you do not show the required information about the recipient or let the recipient know your SSN, you may have to pay a \$50 penalty.

If you and at least one other person (other than your spouse if filing a joint return) were liable for and paid interest on the mortgage, and the other person received the Form 1098, attach a statement to your return showing the name and address of that person. Next to line 11, enter "See attached."

### Line 12

### Points Not Reported on Form 1098

Points are shown on your settlement statement. Points you paid **only** to borrow money are generally deductible over the life of the loan. See **Pub. 936** to figure the amount you may deduct. Points paid for other purposes, such as for a lender's services, are not deductible.

**Refinancing.** Generally, you must deduct points you paid to refinance a mortgage over the life of the loan. This is true even if the new mortgage is secured by your main home.

If you used part of the proceeds to **improve your main home,** you may be able to deduct the part of the points related to the improvement in the year paid. See Pub. 936 for details.



If you paid off a mortgage early, deduct any remaining points in the year you paid off the mortgage.

### Line 13

### **Investment Interest**

Investment interest is interest paid on money you borrowed that is allocable to property held for investment. It does not include any interest allocable to passive activities or to securities that generate tax-exempt income.

Complete and attach **Form 4952** to figure your deduction.

**Exception.** You do not have to file Form 4952 if **all three** of the following apply.

**1.** Your investment interest expense is not more than your investment income from interest and ordinary dividends.

**2.** You have no other deductible expenses connected with the production of the interest or dividends.

**3.** You have no disallowed investment interest expense from 1998.

**Note.** Alaska Permanent Fund dividends, including those reported on **Form 8814**, are not investment income.

For more details, see Pub. 550.

### Gifts to Charity

You may deduct contributions or gifts you gave to organizations that are religious, charitable, educational, scientific, or literary in purpose. You may also deduct what you gave to organizations that work to prevent cruelty to children or animals. Examples of these organizations are:

• Churches, temples, synagogues, mosques, Salvation Army, Red Cross, CARE, Goodwill Industries, United Way, Boy Scouts, Girl Scouts, Boys and Girls Clubs of America, etc.

• Fraternal orders, if the gifts will be used for the purposes listed above.

• Veterans' and certain cultural groups.

• Nonprofit schools, hospitals, and organizations whose purpose is to find a cure for, or help people who have, arthritis, asthma, birth defects, cancer, cerebral palsy, cystic fibrosis, diabetes, heart disease, hemophilia, mental illness or retardation, multiple sclerosis, muscular dystrophy, tuberculosis, etc.

• Federal, state, and local governments if the gifts are solely for public purposes.



If you do not know whether you may deduct what you gave to an organization, check with that organization or with the IRS.

#### Contributions You May Deduct

Contributions may be in cash (keep canceled checks, receipts, or other reliable written records showing the name of the organization and the date and amount given), property, or out-of-pocket expenses you paid to do volunteer work for the kinds of organizations described earlier. If you drove to and from the volunteer work, you may take **14 cents a mile** or the actual cost of gas and oil. Add parking and tolls to the amount you claim under either method. But do not deduct any amounts that were repaid to you.

**Gifts From Which You Benefit.** If you made a gift and received a benefit in return, such as food, entertainment, or merchandise, you may generally only deduct the amount that is more than the value of the benefit. But this rule does not apply to certain membership benefits provided in return for an annual payment of \$75 or less. For details, see **Pub. 526.** 

**Example.** You paid \$70 to a charitable organization to attend a fund-raising dinner and the value of the dinner was \$40. You may deduct only \$30.

**Gifts of \$250 or More.** You may deduct a gift of \$250 or more only if you have a statement from the charitable organization showing the information in 1 and 2 below.

In figuring whether a gift is \$250 or more, do not combine separate donations. For example, if you gave your church \$25 each week for a total of \$1,300, treat each \$25 payment as a separate gift. If you made donations through payroll deductions, treat each deduction from each paycheck as a separate gift. See Pub. 526 if you made a separate gift of \$250 or more through payroll deduction.

**1.** The amount of any money contributed and a description (but not value) of any property donated.

2. Whether the organization did or did not give you any goods or services in return for your contribution. If you did receive any goods or services, a description and estimate of the value must be included. If you received only intangible religious benefits (such as admission to a religious ceremony), the organization must state this, but it does not have to describe or value the benefit.



You must get the statement by the date you file your return or the due date (including extensions) for filing your return,

whichever is earlier. Do not attach the statement to your return. Instead, keep it for your records.

Limit on the Amount You May Deduct. See Pub. 526 to figure the amount of your deduction if **any** of the following apply.

• Your cash contributions or contributions of ordinary income property are more than 30% of the amount on Form 1040, line 34.

• Your gifts of capital gain property are more than 20% of the amount on Form 1040, line 34.

• You gave gifts of property that increased in value or gave gifts of the use of property.

#### You May Not Deduct as Contributions

• Travel expenses (including meals and lodging) while away from home unless there was no significant element of personal pleasure, recreation, or vacation in the travel.

• Political contributions.

• Dues, fees, or bills paid to country clubs, lodges, fraternal orders, or similar groups.

• Cost of raffle, bingo, or lottery tickets.

- Cost of tuition.
- Value of your time or services.
- Value of blood given to a blood bank.

• The transfer of a future interest in tangible personal property (generally, until the entire interest has been transferred).

• Gifts to individuals and groups that are run for personal profit.

• Gifts to foreign organizations. But you may be able to deduct gifts to certain U.S. organizations that transfer funds to foreign charities and certain Canadian and Mexican charities. See Pub. 526 for details.

• Gifts to organizations engaged in certain political activities that are of direct financial interest to your trade or business. See Internal Revenue Code section 170(f)(9).

• Gifts to groups whose purpose is to lobby for changes in the laws.

• Gifts to civic leagues, social and sports clubs, labor unions, and chambers of commerce.

• Value of benefits received in connection with a contribution to a charitable organization. See Pub. 526 for exceptions.

#### Line 15

#### Gifts by Cash or Check

Enter the total contributions you made in cash or by check (including out-of-pocket expenses).

#### Line 16

#### Other Than by Cash or Check

Enter your contributions of property. If you gave used items, such as clothing or furniture, deduct their fair market value at the time you gave them. Fair market value is what a willing buyer would pay a willing seller when neither has to buy or sell and both are aware of the conditions of the sale.

If the amount of your deduction is more than \$500, you must complete and attach **Form 8283.** For this purpose, the "amount of your deduction" means your deduction BEFORE applying any income limits that could result in a carryover of contributions. If your total deduction is over \$5,000, you may also have to get appraisals of the values of the donated property. See Form 8283 and its instructions for details.

**Recordkeeping.** If you gave property, you should keep a receipt or written statement from the organization you gave the property to, or a reliable written record, that shows the organization's name and address, the date and location of the gift, and a description of the property. For each gift of property, you should also keep reliable written records that include:

• How you figured the property's value at the time you gave it. If the value was determined by an appraisal, keep a signed copy of the appraisal.

• The cost or other basis of the property if you must reduce it by any ordinary income or capital gain that would have resulted if the property had been sold at its fair market value.

• How you figured your deduction if you chose to reduce your deduction for gifts of capital gain property.

• Any conditions attached to the gift.

Note. If your total deduction for gifts of property is over \$500, you gave less than your entire interest in the property, or you made a "qualified conservation contribution," your records should contain additional information. See Pub. 526 for details.

#### Line 17

#### **Carryover From Prior Year**

Enter any carryover of contributions that you could not deduct in an earlier year because they exceeded your adjusted gross income limit. See Pub. 526 for details.

### Casualty and Theft Losses

#### Line 19

Complete and attach Form 4684 to figure the amount of your loss to enter on line 19.

You may be able to deduct part or all of each loss caused by theft, vandalism, fire, storm, or similar causes, and car, boat, and other accidents. You may also be able to deduct money you had in a financial institution but lost because of the insolvency or bankruptcy of the institution.

You may deduct nonbusiness casualty or theft losses only to the extent that-

1. The amount of each separate casualty or theft loss is more than \$100, and

2. The total amount of all losses during the year is more than 10% of the amount on Form 1040, line 34.

Special rules apply if you had both gains and losses from nonbusiness casualties or thefts. See Form 4684 for details.

Use line 22 of Schedule A to deduct the costs of proving that you had a property loss. Examples of these costs are appraisal fees and photographs used to establish the amount of your loss.

For information on Federal disaster area losses, see Pub. 547.

### Job Expenses and Most Other **Miscellaneous Deductions**

**Pub. 529** discusses the types of expenses that may and may not be deducted.

Examples of expenses you may not deduct are:

• Political contributions.

• Personal legal expenses.

• Lost or misplaced cash or property.

• Expenses for meals during regular or extra work hours.

• The cost of entertaining friends.

• Expenses of going to or from your regular workplace.

 Travel expenses for employment away from home if that period of employment exceeds 1 year. See Pub. 529 for an exception for certain Federal employees.

• Travel as a form of education.

• Expenses of attending a seminar, convention, or similar meeting unless it is related to your employment.

• Club dues. See Pub. 529 for exceptions.

• Expenses of adopting a child. But you may be able to take a credit for your expenses. See Form 8839 for details.

Fines and penalties.

• Expenses of producing tax-exempt income.

#### Line 20

#### Unreimbursed Employee Expenses

Enter the total job expenses you paid for which you were not reimbursed. (Amounts your employer included in box 1 of your W-2 form are not considered reimbursements.) But you MUST fill in and attach Form 2106 if:

1. You claim any travel, transportation, meal, or entertainment expenses for your job, OR

2. Your employer paid you for any of your job expenses reportable on line 20.



If you used your own vehicle and item 2 does not apply, you may be able to file Form 2106-EZ

If you do not have to file Form 2106 or 2106-EZ, list the type and amount of each expense on the dotted lines next to line 20. If you need more space, attach a statement showing the type and amount of each expense. Enter one total on line 20.

Examples of other expenses to include on line 20 are:

• Safety equipment, small tools, and supplies you needed for your job.

• Uniforms required by your employer, and which you may not usually wear away from work.

• Protective clothing required in your work, such as hard hats, safety shoes, and glasses.

 Physical examinations your employer said you must have.

 Dues to professional organizations and chambers of commerce.

Subscriptions to professional journals.

• Fees to employment agencies and other costs to look for a new job in your present occupation, even if you do not get a new job.

• Certain business use of part of your home. For details, including limits that apply, use TeleTax topic 509 (see page 10) or see Pub. 587.

• Certain educational expenses. For details, use TeleTax topic 513 (see page 10) or see Pub. 508.



You may be able to take a credit for your educational expenses instead of a deduction. See Form 8863 for details.

#### Line 21

#### **Tax Preparation Fees**

Enter the fees you paid for preparation of your tax return, including fees paid for filing your return electronically.

#### Line 22

#### Other Expenses

Enter the total amount you paid to produce or collect taxable income and manage or protect property held for earning income. But do not include any personal expenses. List the type and amount of each expense on the dotted lines next to line 22. If you need more space, attach a statement showing the type and amount of each expense. Enter one total on line 22.

Examples of expenses to include on line 22 are:

• Certain legal and accounting fees.

• Clerical help and office rent.

• Custodial (for example, trust account) fees.

• Your share of the investment expenses of a regulated investment company.

• Certain losses on nonfederally insured deposits in an insolvent or bankrupt financial institution. For details, including limits that apply, see **Pub. 529.** 

• Casualty and theft losses from property used in performing services as an employee from Form 4684, lines 32 and 38b, or Form 4797, line 18b(1).

• Deduction for repayment of amounts under a claim of right if \$3,000 or less.

### Other Miscellaneous Deductions

#### Line 27

Only the expenses listed next can be deducted on this line. List the type and amount of each expense on the dotted lines next to line 27. If you need more space, attach a statement showing the type and amount of each expense. Enter one total on line 27.

• Gambling losses, but only to the extent of gambling winnings reported on Form 1040, line 21.

• Casualty and theft losses from incomeproducing property from Form 4684, lines 32 and 38b, or Form 4797, line 18b(1).

• Federal estate tax on income in respect of a decedent.

• Amortizable bond premium on bonds acquired before October 23, 1986.

• Deduction for repayment of amounts under a claim of right if over \$3,000. See **Pub. 525** for details.

• Certain unrecovered investment in a pension.

• Impairment-related work expenses of a disabled person.

For more details, see Pub. 529.

### Total Itemized Deductions

#### Line 28

Use the worksheet below to figure the amount to enter on line 28 if the amount on Form 1040, line 34, is over \$126,600 if single, married filing jointly, head of house-hold, or qualifying widow(er); \$63,300 if married filing separately.

temized Deductions Worksheet—Line 28	Keep for Your Records
<ol> <li>Add the amounts on Schedule A, lines 4, 9, 14, 18, 19, 26, and 27.</li> <li>Add the amounts on Schedule A, lines 4, 13, and 19, plus any gamblin included on line 27</li></ol>	ng and casualty or theft losses
Be sure your total gambling and casualty or theft losses are cline next to line 27.	clearly identified on the dotted
3. Is the amount on line 2 less than the amount on line 1?	
<ul> <li>□ No. STOP Your deduction is not limited. Enter the amount from line 28.</li> <li>□ Yes. Subtract line 2 from line 1</li></ul>	
4. Multiply line 3 above by 80% (.80)	
5. Enter the amount from Form 1040, line 34	
<b>6.</b> Enter: \$126,600 if single, married filing jointly, head of househol qualifying widow(er); \$63,300 if married filing separately	d, or
7. Is the amount on line 6 less than the amount on line 5?	
$\square$ No. Stop Your deduction is not limited. Enter the amount from I above on Schedule A, line 28.	line 1
$\Box$ Yes. Subtract line 6 from line 5	7
<b>8.</b> Multiply line 7 above by 3% (.03)	
9. Enter the smaller of line 4 or line 8	
<b>10.</b> Total itemized deductions. Subtract line 9 from line 1. Enter the res	
line 28	10

### 1999 Instructions for Schedule B, Interest and Ordinary Dividends

Use Schedule B (Form 1040) if any of the following apply.

- You had over \$400 in taxable interest.
- Any of the **Special Rules** listed in the instructions for line 1 below apply to you.
- You are claiming the exclusion of interest from series EE or I U.S. savings bonds issued after 1989.
- You had over \$400 in ordinary dividends.
- You received ordinary dividends as a nominee.

• You (1) had a foreign account; or (2) received a distribution from, or were a grantor of, or transferor to, a foreign trust. Part III of the schedule has questions about foreign accounts and trusts.

You may list more than one payer on each entry space for lines 1 and 5, but be sure to clearly show the amount paid next to the payer's name. Add the separate amounts paid by the payers listed on an entry space and enter the total in the "Amount" column. If you still need more space, attach separate statements that are the same size as the printed schedule. Use the same format as lines 1 and 5, but show your totals on Schedule B. Be sure to put your name and social security number (SSN) on the statements and attach them at the end of your return.

### Part I. Interest

#### Line 1

#### Interest

Report on line 1 **all** of your taxable interest. List each payer's name and show the amount.

#### **Special Rules**

#### Seller-Financed Mortgages

If you sold your home or other property and the buyer used the property as a personal residence, list first any interest the buyer paid you on a mortgage or other form of seller financing. Be sure to show the buyer's name, address, and SSN. You must also let the buyer know your SSN. If you do not show the buyer's name, address, and SSN, or let the buyer know your SSN, you may have to pay a \$50 penalty.

#### Nominees

If you received a **Form 1099-INT** that includes interest you received as a nominee (that is, in your name, but the interest actually belongs to someone else), report the total on line 1. Do this even if you later distributed some or all of this income to others. Under your last entry on line 1, put

a subtotal of all interest listed on line 1. Below this subtotal, enter "Nominee Distribution" and show the total interest you received as a nominee. Subtract this amount from the subtotal and enter the result on line 2.



If you received interest as a nominee, you must give the actual owner a Form 1099-INT unless the owner is your spouse. You

must also file a Form 1096 and a Form 1099-INT with the IRS. For more details, see the Instructions for Forms 1099, 1098, 5498, and W-2G.

#### Accrued Interest

When you buy bonds between interest payment dates and pay accrued interest to the seller, this interest is taxable to the seller. If you received a Form 1099 for interest as a purchaser of a bond with accrued interest, follow the rules earlier under **Nominees** to see how to report the accrued interest on Schedule B. But identify the amount to be subtracted as "Accrued Interest."

#### Tax-Exempt Interest

If you received a **Form 1099-INT** for taxexempt interest, follow the rules earlier under **Nominees** to see how to report the interest on Schedule B. But identify the amount to be subtracted as "Tax-Exempt Interest."

#### Original Issue Discount (OID)

If you are reporting OID in an amount less than the amount shown on Form 1099-OID, follow the rules earlier under **Nominees** to see how to report the OID on Schedule B. But identify the amount to be subtracted as "OID Adjustment."

#### Amortizable Bond Premium

If you are reducing your interest income on a bond by the amount of amortizable bond premium, follow the rules earlier under **Nominees** to see how to report the interest on Schedule B. But identify the amount to be subtracted as "ABP Adjustment."

#### Line 3

#### Excludable Interest on Series EE and I U.S. Savings Bonds Issued After 1989

If, during 1999, you cashed series EE or I U.S. savings bonds issued after 1989 and you paid qualified higher education expenses for yourself, your spouse, or your dependents, you may be able to exclude part or all of the interest on those bonds. See **Form 8815** for details.

### Part II. Ordinary Dividends

**Note.** You may have to file **Form 5471** if, in 1999, you were an officer or director of a foreign corporation. You may also have to file Form 5471 if, in 1999, you owned 10% or more of the total (1) value of a foreign corporation's stock, or (2) combined voting power of all classes of a foreign corporation's stock with voting rights. For details, see Form 5471 and its instructions.

#### Line 5

#### **Ordinary Dividends**

Report on line 5 **all** of your ordinary dividends. List each payer's name and show the amount.



Do not report capital gain distributions on line 5. Instead, see the instructions for Form 1040, line 13.

(continued on page B-2)

#### Nominees

If you received a **Form 1099-DIV** that includes ordinary dividends you received as a nominee (that is, in your name, but the ordinary dividends actually belong to someone else), report the total on line 5. Do this even if you later distributed some or all of this income to others. Under your last entry on line 5, put a subtotal of all ordinary dividends listed on line 5. Below this subtotal, enter "Nominee Distribution" and show the total ordinary dividends you received as a nominee. Subtract this amount from the subtotal and enter the result on line 6.

ТІР

If you received ordinary dividends as a nominee, you must give the actual owner a Form 1099-DIV unless the

owner is your spouse. You must also file a **Form 1096** and a Form 1099-DIV with the IRS. For more details, see the **Instructions** for Forms 1099, 1098, 5498, and W-2G.

### Part III. Foreign Accounts and Trusts

#### Lines 7a and 7b

#### **Foreign Accounts**

#### Line 7a

Check the "Yes" box on line 7a if **either 1** or **2** below applies to you.

**1.** You own more than 50% of the stock in any corporation that owns one or more foreign bank accounts.

**2.** At any time during the year you had an interest in or signature or other authority over a financial account in a foreign country (such as a bank account, securities account, or other financial account).

Note. Item 2 does not apply to foreign securities held in a U.S. securities account.

**Exceptions.** Check the "No" box if any of the following applies to you.

• The combined value of the accounts was \$10,000 or less during the whole year.

• The accounts were with a U.S. military banking facility operated by a U.S. financial institution.

• You were an officer or employee of a commercial bank that is supervised by the Comptroller of the Currency, the Board of Governors of the Federal Reserve System, or the Federal Deposit Insurance Corporation; the account was in your employer's name; **and** you did not have a personal financial interest in the account.

• You were an officer or employee of a domestic corporation with securities listed on national securities exchanges or with assets of more than \$1 million and 500 or more shareholders of record; the account was in your employer's name; you did not have a personal financial interest in the account; and the corporation's chief financial officer has given you written notice that the corporation has filed a current report that includes the account.

See Form TD F 90-22.1 to find out if you are considered to have an interest in or signature or other authority over a financial account in a foreign country (such as a bank account, securities account, or other financial account).

If you checked the "Yes" box on line 7a, file Form TD F 90-22.1 by June 30, 2000, with the **Department of the Treasury** at the address shown on that form. **Do not** attach it to Form 1040.

#### Line 7b

If you checked the "Yes" box on line 7a, enter the name of the foreign country or countries in the space provided on line 7b. Attach a separate statement if you need more space.

#### Line 8

#### **Foreign Trusts**

If you received a distribution from a foreign trust, you must provide additional information. For this purpose, a loan of cash or marketable securities generally is considered to be a distribution. See **Form 3520** for details.

If you were the grantor of, or transferor to, a foreign trust that existed during 1999, you may have to file Form 3520.

### 1999 Instructions for Schedule C, Profit or Loss From Business

### **General Instructions**

#### Other Schedules and Forms You May Have To File

Schedule A to deduct interest, taxes, and casualty losses not related to your business.

**Schedule E** to report rental real estate and royalty income or (loss) that is **not** subject to self-employment tax.

Schedule  ${\bf F}$  to report profit or (loss) from farming.

**Schedule SE** to pay self-employment tax on income from any trade or business.

**Form 4562** to claim depreciation on assets placed in service in 1999, to claim amortization that began in 1999, or to report information on listed property.

Form 4684 to report a casualty or theft gain or loss involving property used in your trade or business or income-producing property.

**Form 4797** to report sales, exchanges, and involuntary conversions (not from a casualty or theft) of trade or business property.

**Form 8271** if you are claiming or you are reporting on Schedule C or C-EZ any income, deduction, loss, credit, or other tax benefit from a tax shelter.

Form 8594 to report certain purchases or sales of groups of assets that constitute a trade or business.

Form 8824 to report like-kind exchanges.

Form 8829 to claim expenses for business use of your home.

## Heavy Highway Vehicle Use Tax

If you use certain highway trucks, trucktrailers, tractor-trailers, or buses in your Use Schedule C (Form 1040) to report income or loss from a business you operated or a profession you practiced as a sole proprietor. Also, use Schedule C to report wages and expenses you had as a statutory employee. An activity qualifies as a business if your primary purpose for engaging in the activity is for income or profit and you are involved in the activity with continuity and regularity. For example, a sporadic activity or a hobby does not qualify as a business. To report income from a nonbusiness activity, see the Instructions for Form 1040, line 21.

Small businesses and statutory employees with expenses of \$2,500 or less may be able to file **Schedule C-EZ** instead of Schedule C. See Schedule C-EZ to find out if you qualify to file it.

This activity may subject you to state and local taxes and other requirements such as business licenses and fees. Check with your state and local governments for more information.

trade or business, you may have to pay a Federal highway motor vehicle use tax. See **Form 2290** to find out if you owe this tax.

#### **Information Returns**

You may have to file information returns for wages paid to employees, certain payments of fees and other nonemployee compensation, interest, rents, royalties, real estate transactions, annuities, and pensions. You may also have to file an information return if you sold \$5,000 or more of consumer products to a person on a buy-sell, deposit-commission, or other similar basis for resale. For more information, see the 1999 **Instructions for Forms 1099**, **1098**, **5498**, and **W-2G**.

If you received cash of more than \$10,000 in one or more related transactions in your trade or business, you may have to file **Form 8300.** For details, see **Pub. 1544.** 

#### **Additional Information**

See **Pub. 334** for more information for small businesses.

### **Specific Instructions**

#### Filers of Form 1041

**Do not** complete the block labeled "Social security number." Instead, enter your employer identification number (EIN) on line D.

#### Line A

Describe the business or professional activity that provided your principal source of income reported on line 1. If you owned more than one business, you must complete a separate Schedule C for each business. Give the general field or activity and the type of product or service. If your general field or activity is wholesale or retail trade, or services connected with production services (mining, construction, or manufacturing), also give the type of customer or client. For example, "wholesale sale of hardware to retailers" or "appraisal of real estate for lending institutions."

#### Line D

You need an employer identification number (EIN) only if you had a Keogh plan or were required to file an employment, excise, estate, trust, or alcohol, tobacco, and firearms tax return. If you need an EIN, file **Form SS-4.** If you do not have an EIN, leave line D blank. **Do not** enter your SSN.

#### Line E

Enter your business address. Show a street address instead of a box number. Include the suite or room number, if any. If you conducted the business from your home located at the address shown on Form 1040, page 1, you do not have to complete this line.

### Line F

You must use the cash method on your return unless you kept account books. If you kept such books, you can use the cash method or the accrual method. However, if inventories are required, you must use the accrual method for sales and purchases. Special rules apply to long-term contracts. See Internal Revenue Code section 460 for details. The method used must clearly reflect your income.

If you use the **cash method**, show all items of taxable income actually or constructively received during the year (in cash, property, or services). Income is constructively received when it is credited to your account or set aside for you to use. Also, show amounts actually paid during the year for deductible expenses.

#### C-1

If you use the **accrual method**, report income when you earn it and deduct expenses when you incur them even if you do not pay them during the tax year.

Accrual-basis taxpayers are put on a cash basis for deducting business expenses owed to a related cash-basis taxpayer. Other rules determine the timing of deductions based on economic performance. See **Pub. 538**.

To change your accounting method (including treatment of inventories), you must usually get permission from the IRS. In general, file **Form 3115** within the first 180 days of the tax year in which you want to make the change.

#### Line G

Participation, for purposes of the following seven material participation tests, generally includes any work you did in connection with an activity if you owned an interest in the activity at the time you did the work. The capacity in which you did the work does not matter. However, work is not treated as participation if it is work that an owner would not customarily do in the same type of activity and one of your main reasons for doing the work was to avoid the disallowance of losses or credits from the activity under the passive activity rules.

Work you did as an investor in an activity is not treated as participation unless you were directly involved in the day-to-day management or operations of the activity. Work done as an investor includes:

**1.** Studying and reviewing financial statements or reports on operations of the activity.

**2.** Preparing or compiling summaries or analyses of the finances or operations of the activity for your own use.

**3.** Monitoring the finances or operations of the activity in a nonmanagerial capacity.

**Participation by your spouse** during the tax year in an activity you own can be counted as your participation in the activity. This applies even if your spouse did not own an interest in the activity and whether or not you and your spouse file a joint return for the tax year.

**Material Participation.** For purposes of the passive activity rules, you materially participated in the operation of this trade or business activity during 1999 if you meet any of the following seven tests:

**1.** You participated in the activity for more than 500 hours during the tax year.

2. Your participation in the activity for the tax year was substantially all of the participation in the activity of all individuals (including individuals who did not own any interest in the activity) for the tax year. **3.** You participated in the activity for more than 100 hours during the tax year, and you participated at least as much as any other person for the tax year. This includes individuals who did not own any interest in the activity.

**4.** The activity is a significant participation activity for the tax year, and you participated in all significant participation activities for more than 500 hours during the year. An activity is a "significant participation activity" if it involves the conduct of a trade or business, you participated in the activity for more than 100 hours during the tax year, and you did not materially participate under any of the material participation tests (other than this test 4).

**5.** You materially participated in the activity for any 5 of the prior 10 tax years.

**6.** The activity is a personal service activity in which you materially participated for any 3 prior tax years. A personal service activity is an activity that involves performing personal services in the fields of health, law, engineering, architecture, accounting, actuarial science, performing arts, consulting, or any other trade or business in which capital is not a material income-producing factor.

**7.** Based on all the facts and circumstances, you participated in the activity on a regular, continuous, and substantial basis during the tax year. But you do not meet this test if you participated in the activity for 100 hours or less during the tax year. Your participation in managing the activity does not count in determining if you meet this test if any person (except you) —

**a.** Received compensation for performing management services in connection with the activity, or

**b.** Spent more hours during the tax year than you spent performing management services in connection with the activity (regardless of whether the person was compensated for the services).

If you meet any of the above tests, check the "Yes" box.

If you **do not** meet any of the above tests, check the "No" box. This business is a **passive activity.** If you have a loss from this business, see **Limit on Losses** below. If you have a profit from this business activity but have current year losses from other passive activities or you have prior year unallowed passive activity losses, see the instructions for **Form 8582.** 

**Exception for Oil and Gas.** If you are filing Schedule C to report income and deductions from an oil or gas well in which you own a working interest directly or through an entity that does not limit your liability, check the "Yes" box. The activity of owning the working interest is not a passive activity

regardless of your participation in the activity.

Limit on Losses. If you checked the "No" box and you have a loss from this business, you may have to use Form 8582 to figure your allowable loss, if any, to enter on Schedule C, line 31. Generally, you can deduct losses from passive activities only to the extent of income from passive activities.

For more details, see Pub. 925.

#### Line H

If you started or acquired this business in 1999, check the box on line H. Also, check the box if you are reopening or restarting this business after temporarily closing it, and you did not file a 1998 Schedule C or C-EZ for this business.

### Part I. Income

#### Line 1

Enter gross receipts from your trade or business. Include amounts you received in your trade or business that were properly shown on **Forms 1099-MISC.** If the total amounts that were reported in box 7 of Forms 1099-MISC are more than the total you are reporting on line 1, attach a statement explaining the difference.

**Statutory Employees.** If you received a Form W-2 and the "Statutory employee" box in box 15 of that form was checked, report your income and expenses related to that income on Schedule C or C-EZ. Enter your statutory employee income from box 1 of Form W-2 on line 1 of Schedule C or C-EZ, and **check the box** on that line. Social security and Medicare tax should have been withheld from your earnings; therefore, you do not owe self-employment tax on these earnings.

Statutory employees include full-time life insurance agents, certain agent or commission drivers and traveling salespersons, and certain homeworkers.

If you had both self-employment income and statutory employee income, **do not** combine these amounts on a single Schedule C or C-EZ. In this case, you must file two Schedules C. You cannot use Schedule C-EZ.

**Installment Sales.** Generally, the installment method may not be used to report income from the sale of (a) personal property regularly sold under the installment method or (b) real property held for resale to customers. But the installment method may be used to report income from sales of certain residential lots and timeshares if you elect to pay interest on the tax due on that income after the year of sale. See Internal Revenue Code section 453(1)(2)(B) for details. If you make this election, include the interest on Form 1040, line 56. Also, enter "453(1)(3)" and the amount of the interest on the dotted line to the left of line 56.

If you use the installment method, attach a schedule to your return. Show separately for 1999 and the 3 preceding years: gross sales, cost of goods sold, gross profit, percentage of gross profit to gross sales, amounts collected, and gross profit on amounts collected.

#### Line 2

Enter such items as returned sales, rebates, and allowances from the sales price.

#### Line 6

Report on line 6 amounts from finance reserve income, scrap sales, bad debts you recovered, interest (such as on notes and accounts receivable), state gasoline or fuel tax refunds you got in 1999, credit for Federal tax paid on gasoline or other fuels claimed on your 1998 Form 1040, prizes and awards related to your trade or business, and other kinds of miscellaneous business income. Include amounts you received in your trade or business as shown on **Form 1099-PATR.** Also, include any recapture of the deduction for clean-fuel vehicles used in your business and clean-fuel vehicle refueling property. For more details, see **Pub. 535.** 

If the business use percentage of any listed property (defined in the instructions for line 13 on this page) decreased to 50% or less in 1999, report on this line any recapture of excess depreciation, including any section 179 expense deduction. Use **Form 4797** to figure the recapture. Also, if the business use percentage drops to 50% or less on leased listed property (other than a vehicle), include on this line any inclusion amount. See **Pub. 946** to figure the amount.

### Part II. Expenses

**Capitalizing Costs of Property.** If you produced real or tangible personal property or acquired property for resale, certain expenses attributable to the property must be included in inventory costs or capitalized. In addition to direct costs, producers of inventory property must also include part of certain indirect costs in their inventory. Purchasers of personal property acquired for resale must include part of certain indirect costs in inventory only if the average annual gross receipts for the 3 prior tax years exceed \$10 million. Also, you must capitalize part of the indirect costs that benefit real or tangible personal property constructed for use in a trade or business, or noninventory property produced for sale to customers. Reduce the amounts on lines 8–26 and Part V by amounts capitalized. For more details, see Pub. 538.

**Exception for Creative Property.** If you are an artist, author, or photographer, you may be exempt from the capitalization rules. However, your personal efforts must have created (or reasonably be expected to create) the property. This exception does not apply to any expense related to printing, photographic plates, motion picture films, video tapes, or similar items. These expenses are subject to the capitalization rules. For more details, see Pub. 538.

#### Line 9

Include debts and partial debts from sales or services that were included in income and are definitely known to be worthless. If you later collect a debt that you deducted as a bad debt, include it as income in the year collected. For more details, see **Pub. 535**.

#### Line 10

You can deduct the actual expenses of running your car or truck, or take the **standard mileage rate.** You **must** use actual expenses if you used your vehicle for hire (such as a taxicab), or you used more than one vehicle simultaneously in your business (such as in fleet operations). You cannot use actual expenses for a leased vehicle if you previously used the standard mileage rate for that vehicle.

You can use the standard mileage rate for 1999 **only** if:

• You owned the vehicle and use the standard mileage rate for the first year you placed the vehicle in service, or

• You leased the vehicle and are using the standard mileage rate for the entire lease period (except the period, if any, before 1998).

If you deduct actual expenses:

• Include on line 10 the business portion of expenses for gasoline, oil, repairs, insurance, tires, license plates, etc., and

• Show depreciation on line 13 and rent or lease payments on line 20a.

If you use the standard mileage rate, you **cannot** deduct depreciation, rent or lease payments, or your actual operating expenses. To take the standard mileage rate, multiply the number of business miles driven:

• Before April 1, 1999, by 32.5 cents, and

• After March 31, 1999, by 31 cents.

Add to this amount your parking fees and tolls, and enter the total.

For more details, see Pub. 463.

**Information on Your Vehicle.** If you claim any car and truck expenses, you must provide certain information on the use of your vehicle by completing one of the following:

• Part IV of Schedule C or Part III of Schedule C-EZ if: (a) you are claiming the standard mileage rate, you lease your vehicle, or your vehicle is fully depreciated and (b) you are **not** required to file Form 4562 for any other reason. If you used more than one vehicle during the year, attach your own schedule with the information requested in Part IV of Schedule C, or Part III of Schedule C-EZ, for each additional vehicle.

• Part V of Form 4562 if you are claiming depreciation on your vehicle or you are required to file Form 4562 for any other reason (see the instructions for line 13 below).

#### Line 12

Enter your deduction for depletion on this line. If you have timber depletion, attach **Form T.** See Pub. 535 for details.

#### Line 13

**Depreciation and Section 179 Expense Deduction.** Depreciation is the annual deduction allowed to recover the cost or other basis of business or investment property having a useful life substantially beyond the tax year. You can also depreciate improvements made to leased business property. However, stock in trade, inventories, and land are not depreciable.

Depreciation starts when you first use the property in your business or for the production of income. It ends when you take the property out of service, deduct all your depreciable cost or other basis, or no longer use the property in your business or for the production of income.

See the Instructions for Form 4562 to figure the amount of depreciation to enter on line 13.

You may also choose under Internal Revenue Code section 179 to expense part of the cost of certain property you bought in 1999 for use in your business. See the Instructions for Form 4562 for more details.

When To Attach Form 4562. You must complete and attach Form 4562 only if:

• You are claiming depreciation on property placed in service during 1999, or

• You are claiming depreciation on listed property (defined below), regardless of the date it was placed in service, or

• You are claiming a section 179 expense deduction.

If you acquired depreciable property for the first time in 1999, see **Pub. 946.** 

**Listed property** generally includes, but is not limited to:

• Passenger automobiles weighing 6,000 pounds or less,

• Any other property used for transportation if the nature of the property lends itself to personal use, such as motorcycles, pickup trucks, etc.,

• Any property used for entertainment or recreational purposes (such as photographic, phonographic, communication, and video recording equipment),

• Cellular telephones or other similar telecommunications equipment, and

• Computers or peripheral equipment.

**Exceptions.** Listed property does not include photographic, phonographic, communication, or video equipment used exclusively in your trade or business or at your regular business establishment. It also does not include any computer or peripheral equipment used exclusively at a regular business establishment and owned or leased by the person operating the establishment. For purposes of these exceptions, a portion of your home is treated as a regular business establishment only if that portion meets the requirements under Internal Revenue Code section 280A(c)(1) for deducting expenses for the business use of your home.

If the business use percentage of any listed property decreased to 50% or less in 1999, see the instructions for line 6 on page C-3.

#### Line 14

Deduct contributions to employee benefit programs that are not an incidental part of a pension or profit-sharing plan included on line 19. Examples are accident and health plans, group-term life insurance, and dependent care assistance programs.

Do not include on line 14 any contributions you made on your behalf as a selfemployed person to an accident and health plan or for group-term life insurance. You may be able to deduct on Form 1040, line 28, part of the amount you paid for health insurance on behalf of yourself, your spouse, and dependents, even if you do not itemize your deductions. See the Form 1040 instructions on page 28 for more details.

#### Line 15

Deduct premiums paid for business insurance on line 15. Deduct on line 14 amounts paid for employee accident and health insurance. Do not deduct amounts credited to a reserve for self-insurance or premiums paid for a policy that pays for your lost earnings due to sickness or disability. For more details, see Pub. 535.

#### Lines 16a and 16b

**Interest Allocation Rules.** The tax treatment of interest expense differs depending on its type. For example, home mortgage interest and investment interest are treated differently. "Interest allocation" rules require you to allocate (classify) your interest expense so it is deducted (or capitalized) on the correct line of your return and gets the right tax treatment. These rules could affect how much interest you are allowed to deduct on Schedule C or C-EZ.

Generally, you allocate interest expense by tracing how the proceeds of the loan were used. See Pub. 535 for details.

If you paid interest in 1999 that applies to future years, deduct only the part that applies to 1999. If you paid interest on a debt secured by your main home and any of the proceeds from that debt were used in connection with your trade or business, see Pub. 535 to figure the amount that is deductible on Schedule C or C-EZ.

If you have a mortgage on real property used in your business (other than your main home), enter on line 16a the interest you paid for 1999 to banks or other financial institutions for which you received a **Form 1098.** If you did not receive a Form 1098, enter the interest on line 16b.

If you paid more mortgage interest than is shown on Form 1098 or similar statement, see Pub. 535 to find out if you can deduct the additional interest. If you can, enter the amount on line 16a. Attach a statement to your return explaining the difference. Enter "See attached" in the left margin next to line 16a.

If you and at least one other person (other than your spouse if you file a joint return) were liable for and paid interest on the mortgage and the other person received the Form 1098, report your share of the interest on line 16b. Attach a statement to your return showing the name and address of the person who received the Form 1098. In the left margin next to line 16b, enter "See attached."

Do not deduct interest you paid or accrued on debts allocable to investment property. This interest is generally deducted on **Schedule A** (Form 1040). For details, see **Pub. 550.** 

#### Line 17

Include on this line fees for tax advice related to your business and for preparation of the tax forms related to your business.

#### Line 19

Enter your deduction for contributions to a pension, profit-sharing, or annuity plan, or plans for the benefit of your employees. If the plan includes you as a self-employed person, enter contributions made as an employer on your behalf on Form 1040, line 29, not on Schedule C.

Generally, you must file the applicable form listed below if you maintain a pension, profit-sharing, or other funded-deferred compensation plan. The filing requirement is not affected by whether or not the plan qualified under the Internal Revenue Code, or whether or not you claim a deduction for the current tax year.

**Form 5500.** File this form for a plan that is not a one-participant plan (see below).

**Form 5500-EZ.** File this form for a oneparticipant plan. A one-participant plan is a plan that only covers you (or you and your spouse).

There is a penalty for failure to timely file these forms.

For more information, see Pub. 560.

#### Lines 20a and 20b

If you rented or leased vehicles, machinery, or equipment, enter on line 20a the business portion of your rental cost. But if you leased a vehicle for a term of 30 days or more, you may have to reduce your deduction by an amount called the **inclusion amount**.

#### You may have to do this if—

The lease term began during	fa th	ir 1 1e f	ma ïrs	rke t da	et v ay	cle's value on of the d
1999						\$15,500
1997 or 1998						15,800
1995 or 1996						15,500
1994						14,600

If the lease term began before 1994, see Pub. 463 to find out if you have an inclusion amount.

Also see Pub. 463 to figure your inclusion amount.

Enter on line 20b amounts paid to rent or lease other property, such as office space in a building.

Deduct the cost of repairs and maintenance. Include labor, supplies, and other items that do not add to the value or increase the life of the property. Do not deduct the value of your own labor. Do not deduct amounts spent to restore or replace property; they must be capitalized.

#### Line 23

You can deduct the following taxes on this line:

• State and local sales taxes imposed on you as the seller of goods or services. If you collected this tax from the buyer, you must also include the amount collected in gross receipts or sales on line 1.

• Real estate and personal property taxes on business assets.

• Social security and Medicare taxes paid to match required withholding from your employees' wages. Also, Federal unemployment tax paid. Reduce your deduction by the amount of the current year credit shown on line 4 of **Form 8846.** 

• Federal highway use tax.

Do not deduct on this line:

• Federal income taxes, including your self-employment tax. However, you may deduct one-half of your self-employment tax on Form 1040, line 27.

• Estate and gift taxes.

• Taxes assessed to pay for improvements, such as paving and sewers.

• Taxes on your home or personal use property.

• State and local sales taxes on property purchased for use in your business. Instead, treat these taxes as part of the cost of the property.

• State and local sales taxes imposed on the buyer that you were required to collect and pay over to the state or local governments. These taxes are not included in gross receipts or sales nor are they a deductible expense. However, if the state or local government allowed you to retain any part of the sales tax you collected, you must include that amount as income on line 6.

• Other taxes not related to your business.

#### Line 24a

Enter your expenses for lodging and transportation connected with overnight travel for business while away from your tax home. Generally, your tax home is your main place of business regardless of where you maintain your family home. You cannot deduct expenses paid or incurred in connection with employment away from home if that period of employment exceeds 1 year. Also, you cannot deduct travel expenses for your spouse, your dependent, or any other individual unless that person is your employee, the travel is for a bona fide business purpose, and the expenses would otherwise be deductible by that person.

Do not include expenses for meals and entertainment on this line. Instead, see the instructions for lines 24b and 24c below.

You cannot deduct expenses for attending a foreign convention unless it is directly related to your trade or business and it is as reasonable for the meeting to be held outside the North American area as within it. These rules apply to both employers and employees. Other rules apply to luxury water travel.

For more details, see Pub. 463.

#### Lines 24b and 24c

On line 24b, enter your total business meal and entertainment expenses. Include meals while traveling away from home for business. Instead of the actual cost of your meals while traveling away from home, you may use the standard meal allowance. For more details, see Pub. 463.

Business meal expenses are deductible only if they are (a) directly related to or associated with the active conduct of your trade or business, (b) not lavish or extravagant, and (c) incurred while you or your employee is present at the meal.

You cannot deduct any expense paid or incurred for a facility (such as a yacht or hunting lodge) used for any activity usually considered entertainment, amusement, or recreation.

Also, you cannot deduct membership dues for any club organized for business, pleasure, recreation, or other social purpose. This includes country clubs, golf and athletic clubs, airline and hotel clubs, and clubs operated to provide meals under conditions favorable to business discussion. But it does not include civic or public service organizations, professional organizations (such as bar and medical associations), business leagues, trade associations, chambers of commerce, boards of trade, and real estate boards, unless a principal purpose of the organization is to entertain, or provide entertainment facilities for, members or their guests.

There are exceptions to these rules as well as other rules that apply to sky-box rentals and tickets to entertainment events. See Pub. 463.

Generally, you may deduct only 50% of your business meal and entertainment expenses, including meals incurred while away from home on business. For individuals subject to the Department of Transportation (DOT) hours of service limits, that percentage is increased to 55% for business meals consumed during, or incident to, any period of duty for which those limits are in effect. Individuals subject to the DOT hours of service limits include the following persons:

• Certain air transportation workers (such as pilots, crew, dispatchers, mechanics, and control tower operators) who are under Federal Aviation Administration regulations.

• Interstate truck operators who are under DOT regulations.

• Certain merchant mariners who are under Coast Guard regulations.

However, you may fully deduct meals and entertainment furnished or reimbursed to an employee if you properly treat the expense as wages subject to withholding. You may also fully deduct meals and entertainment provided to a nonemployee to the extent the expenses are includible in the gross income of that person and reported on Form 1099-MISC. See Pub. 463 for more details and other exceptions.

Figure how much of the amount on line 24b is not deductible and enter that amount on line 24c.

#### Line 25

Deduct only utility expenses for your trade or business.

Local Telephone Service. If you used your home phone for business, do not deduct the base rate (including taxes) of the first phone line into your residence. But you can deduct expenses for any additional costs you incurred for business that are more than the cost of the base rate for the first phone line. For example, if you had a second line, you can deduct the business percentage of the charges for that line, including the base rate charges.

#### Line 26

Enter the total salaries and wages for the tax year. Do not include salaries and wages deducted elsewhere on your return or amounts paid to yourself. Reduce your deduction by the current year credits claimed on:

• Form 5884, Work Opportunity Credit.

• Form 8844, Empowerment Zone Employment Credit.

• Form 8845, Indian Employment Credit.

• Form 8861, Welfare-to-Work Credit.



If you provided taxable fringe benefits to your employees, such as personal use of a car, do not deduct as wages the amount ap-

plicable to depreciation and other expenses claimed elsewhere.

#### Line 30

**Business Use of Your Home.** You may be able to deduct certain expenses for business use of your home, subject to limitations. Generally, any amount not allowed as a deduction for 1999 because of the limitations can be carried over to 2000. You must attach **Form 8829** if you claim this deduction.

For details, see the Instructions for Form 8829 and **Pub. 587.** 

#### Line 31

If you have a loss, the amount of loss you can deduct this year may be limited. Go on to line 32 before entering your loss on line 31. If you answered "No" to Question G on Schedule C, also see the Instructions for Form 8582. Enter the net profit or **deduct-ible** loss here. Combine this amount with any profit or loss from other businesses, and enter the total on Form 1040, line 12, and Schedule SE, line 2. Estates and trusts should enter the total on Form 1041, line 3.

If you have a net profit on line 31, this amount is earned income and may qualify you for the earned income credit. See the Instructions for Form 1040, lines 59a and 59b, on page 38 for more details.

**Statutory Employees.** If you are filing Schedule C to report income and expenses as a statutory employee, include your net profit or deductible loss from line 31 with other Schedule C amounts on Form 1040, line 12. However, **do not** report this amount on Schedule SE, line 2. If you are required to file Schedule SE because of other self-employment income, see the Instructions for Schedule SE.

#### Line 32

At-Risk Rules. Generally, if you have (a) a business loss and (b) amounts in the business for which you are **not at risk**, you will have to complete **Form 6198** to figure your allowable loss.

The at-risk rules generally limit the amount of loss (including loss on the disposition of assets) you can claim to the amount you could actually lose in the business.

Check **box 32b** if you have amounts for which you are not at risk in this business, such as the following.

• Nonrecourse loans used to finance the business, to acquire property used in the business, or to acquire the business that are not secured by your own property (other than property used in the business). However, there is an exception for certain non-recourse financing borrowed by you in connection with holding real property.

• Cash, property, or borrowed amounts used in the business (or contributed to the business, or used to acquire the business) that are protected against loss by a guarantee, stop-loss agreement, or other similar arrangement (excluding casualty insurance and insurance against tort liability).

• Amounts borrowed for use in the business from a person who has an interest in the business, other than as a creditor, or who is related under Internal Revenue Code section 465(b)(3) to a person (other than you) having such an interest.

If all amounts are at risk in this business, check **box 32a** and enter your loss on line 31. But if you answered "No" to Question G, you may need to complete Form 8582 to figure your allowable loss to enter on line 31. See the Instructions for Form 8582 for more details.

If you checked **box 32b**, get Form 6198 to determine the amount of your deductible loss and enter that amount on line 31. But if you answered "No" to Question G, your loss may be further limited. See the Instructions for Form 8582. If your at-risk amount is zero or less, enter zero on line 31. Be sure to attach Form 6198 to your return. If you checked box 32b and you do not attach Form 6198, the processing of your tax return may be delayed.

**Statutory Employees.** Include your deductible loss with other Schedule C amounts on Form 1040, line 12. **Do not** include this amount on Schedule SE, line 2.

Any loss from this business not allowed for 1999 because of the at-risk rules is treated as a deduction allocable to the business in 2000. For more details, see the Instructions for Form 6198 and Pub. 925.

### Part III. Cost of Goods Sold

If you engaged in a trade or business in which the production, purchase, or sale of merchandise was an income-producing factor, merchandise inventories must be taken into account at the beginning and end of your tax year.

**Note.** Certain direct and indirect expenses must be capitalized or included in inventory. See the instructions for Part II.

#### Line 33

Your inventories can be valued at cost; cost or market value, whichever is lower; or any other method approved by the IRS.

### Part V. Other Expenses

Include all ordinary and necessary business expenses not deducted elsewhere on Schedule C. List the type and amount of each expense separately in the space provided. Enter the total on lines 48 and 27. Do not include the cost of business equipment or furniture, replacements or permanent improvements to property, or personal, living, and family expenses. Do not include charitable contributions. Also, you may not deduct fines or penalties paid to a government for violating any law. For more details on business expenses, see Pub. 535.

**Amortization.** Include amortization in this part. For amortization that begins in 1999, you must complete and attach Form 4562.

You may amortize:

• The cost of pollution-control facilities.

• Amounts paid for research and experimentation.

• Certain business startup costs.

• Qualified forestation and reforestation costs.

• Amounts paid to acquire, protect, expand, register, or defend trademarks or trade names.

• Goodwill and certain other intangibles.

In general, you **may not** amortize real property construction period interest and taxes. Special rules apply for allocating interest to real or personal property produced in your trade or business.

**At-Risk Loss Deduction.** Any loss from this activity that was not allowed as a deduction last year because of the at-risk rules is treated as a deduction allocable to this activity in 1999.

**Capital Construction Fund. Do not** claim on Schedule C or C-EZ the deduction for amounts contributed to a capital construction fund set up under the Merchant Marine Act of 1936. To take the deduction, reduce the amount that would otherwise be entered as taxable income on Form 1040, line 39, by the amount of the deduction. Next to line 39 enter "CCF" and the amount of the deduction. For more information, see **Pub. 595.**  **Deduction for Clean-Fuel Vehicles and Clean-Fuel Vehicle Refueling Property.** You may deduct part of the cost of qualified clean-fuel vehicle property used in your business and qualified clean-fuel vehicle refueling property. See Pub. 535 for more details.

Disabled Access Credit and the Deduction for Removing Barriers to Individuals With Disabilities and the Elderly. You may be able to claim a tax credit of up to \$5,000 for eligible expenditures paid or incurred in 1999 to provide access to your business for individuals with disabilities. See Form 8826 for more details. You can also deduct up to \$15,000 of costs paid or incurred in 1999 to remove architectural or transportation barriers to individuals with disabilities and the elderly. However, you cannot take both the credit and the deduction on the same expenditures.

#### Principal Business or Professional Activity Codes

These codes for the Principal Business or Professional Activity classify sole proprietorships by the type of activity they are engaged in to facilitate the administration of the Internal Revenue Code. These six-digit codes are based on the North American Industry Classification System (NAICS).

Select the category that best describes your primary business activity (for example, Real Estate). Then select the activity that best identifies the principal source of your sales or receipts (for example, real estate agent). Now find the six-digit code assigned to this activity and enter it on line B of

Schedule C or C-EZ (for example, 531210, the Code for offices of real estate agents and brokers).

Note. If your principal source of income is from farming activities, you should file Schedule F (Form 1040), Profit or Loss From Farming.

	mmodation, Food ces, & Drinking	Support Activities for Agriculture & Forestry	Finance & Insurance	Information 511000 Publishing industries			
		115210 Support activities for animal	Credit Intermediation & Related Activities	e			
Place	S	production (including farriers)		Broadcasting & Telecommunications			
ccomm	odation	115110 Support activities for crop production (including cotton	522100 Depository credit intermediation (including	513000 Broadcasting & telecommunications			
21310	Rooming & boarding houses	ginning, soil preparation,	commercial banking, savings				
21210	RV (recreational vehicle) parks & recreational camps	planting, & cultivating) 115310 Support activities for forestry	institutions, & credit unions) 522200 Nondepository credit	Information Services & Data Processing Services			
21100	Travel accommodation (including hotels, motels, & bed & breakfast inns)	Arts, Entertainment, & Recreation	<ul> <li>intermediation (including sales financing &amp; consumer lending)</li> <li>522300 Activities related to credit intermediation (including loan</li> </ul>	514210 Data processing services 514100 Information services (includin news syndicates, libraries, & on-line information services)			
22410	rvices & Drinking Places Drinking places (alcoholic	Amusement, Gambling, & Recreation	brokers)	Motion Picture & Sound Recording			
	beverages)	Industries	Insurance Agents, Brokers, & Related	512100 Motion picture & video			
22110	Full-service restaurants	713100 Amusement parks & arcades 713200 Gambling industries	Activities	industries (except video renta			
22210 22300	Limited-service eating places	713900 Other amusement & recreation	524210 Insurance agencies & brokerages	512200 Sound recording industries			
22300	Special food services (including food service	services (including golf courses, skiing facilities,	524290 Other insurance related activities	Manufacturing			
	contractors & caterers)	marinas, fitness centers,		315000 Apparel mfg.			
Admiı	nistrative &	bowling centers, skating rinks,	Securities, Commodity Contracts, & Other Financial Investments &	312000 Beverage & tobacco product mfg.			
Supp	ort and Waste	miniature golf courses)	Related Activities	334000 Computer & electronic produc			
	gement &	Museums, Historical Sites, & Similar	523140 Commodity contracts brokers	mfg.			
	diation Services	Institutions	523130 Commodity contracts dealers	335000 Electrical equipment,			
		712100 Museums, historical sites, & similar institutions	523110 Investment bankers &	appliance, & component mfg. 332000 Fabricated metal product mfg			
	rative & Support Services		securities dealers	332000 Fabricated metal product mfg 337000 Furniture & related product			
61430	Business service centers	Performing Arts, Spectator Sports, & Related Industries	523210 Securities & commodity exchanges	mfg.			
	(including private mail centers & copy shops)	711410 Agents & managers for artists,	523120 Securities brokers	333000 Machinery mfg.			
561740	Carpet & upholstery cleaning	athletes, entertainers, & other	523900 Other financial investment	339110 Medical equipment & supplie mfg.			
	services	public figures	activities (including investment	322000 Paper mfg.			
61440	Collection agencies	711510 Independent artists, writers, &	advice)	- 324100 Petroleum & coal products			
561450 561410	Credit bureaus Document preparation services	711100 Performing arts companies	Health Care & Social	mfg.			
61300	Employment services	711300 Promoters of performing arts,	Assistance	326000 Plastics & rubber products			
61710	Exterminating & pest control	sports, & similar events	Ambulatory Health Care Services	mfg. 331000 Primary metal mfg.			
	services	711210 Spectator sports (including	621610 Home health care services	323100 Printing & related support			
561210	Facilities support (management) services	professional sports clubs & racetrack operations)	621510 Home heatin care services 621510 Medical & diagnostic	activities			
61600	Investigation & security		laboratories	313000 Textile mills			
	services	Construction	621310 Offices of chiropractors	314000 Textile product mills 336000 Transportation equipment mfg			
61720	Janitorial services	233110 Land subdivision & land	621210 Offices of dentists	321000 Wood product mfg.			
561730	Landscaping services	development 233300 Nonresidential building	621330 Offices of mental health practitioners (except	339900 Other miscellaneous mfg.			
561110 561420	Office administrative services Telephone call centers	construction	physicians)	Chemical Manufacturing			
501420	(including telephone answering	233200 Residential building	621320 Offices of optometrists	325100 Basic chemical mfg.			
	services & telemarketing	construction	621340 Offices of physical,	325500 Paint, coating, & adhesive			
561500	bureaus)	Heavy Construction	occupational & speech therapists, & audiologists	mfg.			
01300	Travel arrangement & reservation services	234100 Highway, street, bridge, &	621111 Offices of physicians (except	325300 Pesticide, fertilizer, & other			
61490	Other business support	tunnel construction	mental health specialists)	agricultural chemical mfg. 325410 Pharmaceutical & medicine			
	services (including	234900 Other heavy construction	621112 Offices of physicians, mental health specialists	mfg.			
	repossession services, court	Special Trade Contractors	621391 Offices of podiatrists	325200 Resin, synthetic rubber, &			
	reporting, & stenotype services)	235500 Carpentry & floor contractors	621399 Offices of all other	artificial & synthetic fibers & filaments mfg.			
61790	Other services to buildings &	235710 Concrete contractors	miscellaneous health	325600 Soap, cleaning compound, &			
	dwellings	235310 Electrical contractors 235400 Masonry, drywall, insulation,	practitioners	toilet preparation mfg.			
561900	Other support services (including packaging &	& tile contractors	621400 Outpatient care centers 621900 Other ambulatory health care	325900 Other chemical product &			
	labeling services, &	235210 Painting & wall covering	services (including ambulance	preparation mfg.			
	convention & trade show	contractors	services, blood, & organ	Food Manufacturing			
	organizers)	235110 Plumbing, heating, & air-conditioning contractors	banks)	311110 Animal food mfg.			
Vaste N	lanagement & Remediation	235610 Roofing, siding, & sheet metal	Hospitals	311800 Bakeries & tortilla mfg.			
ervices		contractors	622000 Hospitals	311500 Dairy product mfg. 311400 Fruit & vegetable preserving			
62000	Waste management &	235810 Water well drilling contractors	Nursing & Residential Care Facilities	& speciality food mfg.			
	remediation services	235900 Other special trade contractors	623000 Nursing & residential care	311200 Grain & oilseed milling			
Agric	ulture, Forestry,		facilities	311610 Animal slaughtering &			
	ng, & Fishing	Educational Services	Social Assistance	processing 311710 Seafood product preparation			
12900	Animal production (including	611000 Educational services (including	624410 Child day care services	511/10 Searood product preparation packaging			
	breeding of cats and dogs)	schools, colleges, & universities)	624200 Community food & housing,	311300 Sugar & confectionery produ			
114110	Fishing		& emergency & other relief services	mfg. 211000 Other food mfg. (including			
113000	Forestry & logging (including forest nurseries & timber		624100 Individual & family services	311900 Other food mfg. (including coffee, tea, flavorings, &			
	tracts)		624310 Vocational rehabilitation	seasonings)			

#### Principal Business or Professional Activity Codes (continued)

Allied Product	5413 5413
Footwear mfg. (including	5413 5413
Leather & hide tanning &	5413
Other leather & allied product	5413
Ilic Mineral Product	5413 Corr
Cement & concrete product	Serv 5415
Clay product & refractory mfg.	5415
	<b>Spe</b> 5414
Other nonmetallic mineral product mfg.	5414
9	Othe
Coal mining Metal ore mining	Tech 5418
Nonmetallic mineral mining &	5416
Oil & gas extraction	5419
	5419
	5417
Barber shops	5419
Beauty salons	5419
Coin-operated laundries &	5419
Drycleaning & laundry	Re
services (except coin-operated) (including laundry &	Lea
drycleaning drop off & pickup	Real
Funeral homes & funeral	5311
Linen & uniform supply	5312
Parking lots & garages	5313
Pet care (except veterinary) services	5313
Photofinishing Other personal care services	5313
(including diet & weight	Ren
All other personal services	5321
Maintenance	5324
interior, & glass repair	
Automotive mechanical & electrical repair & maintenance	5322
	5322 5323
change & lubrication shops &	5322
Commercial & industrial	5322
(except automotive &	Re
electronic) repair & maintenance	Civ Sin
Electronic & precision	8130
maintenance	
repair	Re
Home & garden equipment & appliance repair &	Build
maintenance Reupholstery & furniture renair	<b>&amp; Si</b> 4441
Other personal & household	4441
	4442
	4441 4441
Legal services	
Offices of certified public accountants	Clot 4481
Payroll services	
Other accounting services	4481 4481
ural, Engineering, & Related	4483 4483
	-+05
	uring Footwear mfg. (including leather, rubber, & plastics) Leather & hide tanning & finishing Other leather & allied product mfg. Ilic Mineral Product uring Cement & concrete product mfg. Clay product & refractory mfg. Glass & glass product mfg. Other nonmetallic mineral product mfg. Coal mining Metal ore mining Nonmetallic mineral mining & quarrying Oil & gas extraction Support activities for mining Metal ore mining Nonmetallic mineral mining & quarrying Oil & gas extraction Support activities for mining Earber shops Beauty salons Cemeteries & crematories Coin-operated laundries & drycleaning drop off & pickup sites) Funeral homes & funeral services Linen & uniform supply Nail salons Parking lots & garages Pet care (except veterinary) services Photofinishing Other personal care services (including diet & weight reducing centers) All other personal services Maintenance Automotive body, paint, interior, & glass repair Automotive personal services (including oil change & lubrication shops & car washes) Commercial & industrial machinerance Electronic Prepair & maintenance Footwear & leather goods repair Home & garden equipment & appinole repair & maintenance Electronic Prepair & maintenance Electronic & precision equipment repair & maintenance Electronic & fortified public accountants Payroll services Tax preparation services Other accounting services Tax preparation services Tax preparation services Tax preparation services Tax preparation services Tax preparation services Tax preparation services

ACTIVI	ly codes (continued)	
41350	Building inspection services	4
41340	Drafting services	4
41330	Engineering services	4
41360	Geophysical surveying &	4
41320	mapping services Landscape architecture services	E
41370	Surveying & mapping (except	4
	geophysical) services	
41380	Testing laboratories	4
	er Systems Design & Related	4
ervices		
41510	Computer systems design &	F
	related services	4
	ed Design Services	4
41400	Specialized design services	4
	(including interior, industrial, graphic, & fashion design)	4
ther Dr	ofessional, Scientific, &	
	al Services	4
41800	Advertising & related services	4
41600	Management, scientific, &	F
	technical consulting services	4
41910	Market research & public opinion polling	4
41920	Photographic services	G
41700	Scientific research &	4
41020	development services	
41930	Translation & interpretation services	G
41940	Veterinary services	4
41990	All other professional,	н
	scientific, & technical services	4
eal I	Estate & Rental &	
		4
.easii	0	4
eal Esta		-
31100	Lessors of real estate	N
	(including miniwarehouses & self-storage units)	4
31210	Offices of real estate agents &	
	brokers	44
31320	Offices of real estate appraisers	4
31310	Real estate property managers	4
31390	Other activities related to real	-
	estate	
ental &	Leasing Services	4
32100	Automotive equipment rental	4
22400	& leasing	S
32400	Commercial & industrial machinery & equipment rental	
	& leasing	4
32210	Consumer electronics &	4
32220	appliances rental	
32310	Formal wear & costume rental General rental centers	4
32230	Video tape & disc rental	4.
32290	Other consumer goods rental	4
Polini	ous, Grantmaking,	
'ivic	Professional, &	4
		N
	or Organizations	4
13000	Religious, grantmaking, civic, professional, & similar	4
	organizations	
		4
ketali	Trade	4
	Material & Garden Equipment	
	es Dealers	4
44130 44110	Hardware stores Home centers	4
44200	Lawn & garden equipment &	4
	supplies stores	
44120	Paint & wallpaper stores	N
44190	Other building materials dealers	4
-	& Accessories Stores	4
48130	Children's & infants' clothing	4
	stores	
48150	stores Clothing accessories stores	4.
48140	Clothing accessories stores Family clothing stores	4.
48140 48310	Clothing accessories stores Family clothing stores Jewelry stores	4.
48140	Clothing accessories stores Family clothing stores Jewelry stores Luggage & leather goods	4.
48140 48310	Clothing accessories stores Family clothing stores Jewelry stores	4.

448110	Men's clothing stores	Trans	portation &
448210 448120	Shoe stores Women's clothing stores		nousing
448190	Other clothing stores	481000	Air transportation
	-	485510	Charter bus industry
443130	c & Appliance Stores Camera & photographic	484110	General freight trucking, 1
45150	supplies stores	484120	General freight trucking, long-distance
443120	Computer & software stores	485210	Interurban & rural bus
443111	Household appliance stores		transportation
443112	Radio, television, & other electronics stores	486000 482110	Pipeline transportation Rail transportation
		487000	Scenic & sightseeing
445310	Beverage Stores		transportation
445220	Beer, wine, & liquor stores Fish & seafood markets	485410	School & employee bus
445230	Fruit & vegetable markets	484200	transportation Specialized freight truckin
445100	Grocery stores (including		(including household mov
	supermarkets & convenience stores without gas)	495200	vans)
445210	Meat markets	485300 485110	Taxi & limousine service Urban transit systems
445290	Other specialty food stores	483000	Water transportation
Furniture	& Home Furnishing Stores	485990	Other transit & ground
442110	Furniture stores	488000	passenger transportation Support activities for
442200	Home furnishings stores	100000	transportation (including r
Gasoline	Stations		vehicle towing)
447100	Gasoline stations (including	Couriers	& Messengers
	convenience stores with gas)	492000	Couriers & messengers
General N	Merchandise Stores	Warehou	sing & Storage Facilities
452000	General merchandise stores	493100	Warehousing & storage
Health &	Personal Care Stores		(except lessors of
446120	Cosmetics, beauty supplies, &		miniwarehouses & self-sto
446120	perfume stores		units)
446130 446110	Optical goods stores Pharmacies & drug stores	Utilitie	es
446190	Other health & personal care	221000	Utilities
	stores	Whole	esale Trade
Motor Ve	hicle & Parts Dealers		
441300	Automotive parts, accessories,		e Trade, Durable Goods
441222	& tire stores Boat dealers	421600 421200	Electrical goods Furniture & home furnishi
441221	Motorcycle dealers	421700	Hardware, & plumbing &
441110	New car dealers		heating equipment & supp
441210	Recreational vehicle dealers (including motor home &	421940	Jewelry, watch, precious s & precious metals
	travel trailer dealers)	421300	Lumber & other construct
441120	Used car dealers		materials
441229	All other motor vehicle dealers	421800	Machinery, equipment, & supplies
	Goods, Hobby, Book, &	421500	Metal & mineral (except
Music St 451211			petroleum)
451211	Book stores Hobby, toy, & game stores	421100	Motor vehicle & motor ve
451140	Musical instrument & supplies	421400	parts & supplies Professional & commercia
451010	stores		equipment & supplies
451212 451220	News dealers & newsstands Prerecorded tape, compact	421930	Recyclable materials
101220	disc, & record stores	421910	Sporting & recreational go & supplies
451130	Sewing, needlework, & piece	421920	Toy & hobby goods &
451110	goods stores	121000	supplies
	Sporting goods stores	421990	Other miscellaneous durat goods
	eous Store Retailers	\A/I= = I = = = I	0
453920 453110	Art dealers Florists	422300	le Trade, Nondurable Goo
453220		422500	Apparel, piece goods, &
	Gift, novelty, & souvenir		notions
453930	stores	422800	notions Beer, wine, & distilled
	stores Manufactured (mobile) home		Beer, wine, & distilled alcoholic beverage
453210	stores Manufactured (mobile) home dealers	422800 422920	Beer, wine, & distilled alcoholic beverage Books, periodicals, &
	stores Manufactured (mobile) home dealers Office supplies & stationery stores		Beer, wine, & distilled alcoholic beverage
453910	stores Manufactured (mobile) home dealers Office supplies & stationery stores Pet & pet supplies stores	422920 422600 422210	Beer, wine, & distilled alcoholic beverage Books, periodicals, & newspapers Chemical & allied produc Drugs & druggists' sundri
453910 453310	stores Manufactured (mobile) home dealers Office supplies & stationery stores Pet & pet supplies stores Used merchandise stores	422920 422600 422210 422500	Beer, wine, & distilled alcoholic beverage Books, periodicals, & newspapers Chemical & allied produc Drugs & druggists' sundri Farm product raw materia
453910	stores Manufactured (mobile) home dealers Office supplies & stationery stores Pet & pet supplies stores	422920 422600 422210	Beer, wine, & distilled alcoholic beverage Books, periodicals, & newspapers Chemical & allied produc Drugs & druggists' sundri Farm product raw materia Farm supplies
453910 453310	stores Manufactured (mobile) home dealers Office supplies & stationery stores Pet & pet supplies stores Used merchandise stores All other miscellaneous store	422920 422600 422210 422500 422910	Beer, wine, & distilled alcoholic beverage Books, periodicals, & newspapers Chemical & allied produc Drugs & druggists' sundri Farm product raw materia Farm supplies Flower, nursery stock, & florists' supplies
453910 453310 453990	stores Manufactured (mobile) home dealers Office supplies & stationery stores Pet & pet supplies stores Used merchandise stores All other miscellaneous store retailers (including tobacco,	422920 422600 422210 422500 422910 422930 422930	Beer, wine, & distilled alcoholic beverage Books, periodicals, & newspapers Chemical & allied produc Drugs & druggists' sundri Farm product raw materia Farm supplies Flower, nursery stock, & florists' supplies Grocery & related product
453910 453310 453990	stores Manufactured (mobile) home dealers Office supplies & stationery stores Pet & pet supplies stores Used merchandise stores All other miscellaneous store retailers (including tobacco, candle, & trophy shops) <b>Retailers</b> Electronic shopping &	422920 422600 422210 422500 422910 422930 422930 422400 422950	Beer, wine, & distilled alcoholic beverage Books, periodicals, & newspapers Chemical & allied produc Drugs & druggists' sundri Farm product raw materia Farm supplies Flower, nursery stock, & florists' supplies Grocery & related product Paint, varnish, & supplies
453910 453310 453990 <b>Nonstore</b> 454110	stores Manufactured (mobile) home dealers Office supplies & stationery stores Pet & pet supplies stores Used merchandise stores All other miscellaneous store retailers (including tobacco, candle, & trophy shops) <b>Retailers</b> Electronic shopping & mail-order houses	422920 422600 422210 422500 422910 422930 422930	Beer, wine, & distilled alcoholic beverage Books, periodicals, & newspapers Chemical & allied produc Drugs & druggists' sundri Farm product raw materia Farm supplies Flower, nursery stock, & florists' supplies Grocery & related product
453910 453310 453990 <b>Nonstore</b> 454110 454310	stores Manufactured (mobile) home dealers Office supplies & stationery stores Pet & pet supplies stores Used merchandise stores All other miscellaneous store retailers (including tobacco, candle, & trophy shops) <b>Retailers</b> Electronic shopping & mail-order houses Fuel dealers	422920 422600 422210 422500 422910 422930 422400 422950 422100 422700	Beer, wine, & distilled alcoholic beverage Books, periodicals, & newspapers Chemical & allied produc Drugs & druggists' sundri Farm product raw materia Farm supplies Flower, nursery stock, & florists' supplies Grocery & related product Paint, varnish, & supplies Paper & paper products Petroleum & petroleum products
453910 453310 453990 <b>Nonstore</b> 454110	stores Manufactured (mobile) home dealers Office supplies & stationery stores Pet & pet supplies stores Used merchandise stores All other miscellaneous store retailers (including tobacco, candle, & trophy shops) <b>Retailers</b> Electronic shopping & mail-order houses	422920 422600 422210 422500 422910 422930 422400 422950 422100 422700 422940	Beer, wine, & distilled alcoholic beverage Books, periodicals, & newspapers Chemical & allied produc Drugs & druggists' sundri Farm product raw materia Farm supplies Flower, nursery stock, & florists' supplies Grocery & related product Paint, varnish, & supplies Paper & paper products Petroleum & petroleum products Tobacco & tobacco produ
453910 453310 453990 <b>Nonstore</b> 454110 454310 454210	stores Manufactured (mobile) home dealers Office supplies & stationery stores Pet & pet supplies stores Used merchandise stores All other miscellaneous store retailers (including tobacco, candle, & trophy shops) <b>Retailers</b> Electronic shopping & mail-order houses Fuel dealers Vending machine operators Other direct selling establishments (including	422920 422600 422210 422500 422910 422930 422400 422950 422100 422700	Beer, wine, & distilled alcoholic beverage Books, periodicals, & newspapers Chemical & allied produc Drugs & druggists' sundri Farm product raw materia Farm supplies Flower, nursery stock, & florists' supplies Grocery & related product Paint, varnish, & supplies Paper & paper products Petroleum & petroleum products
453910 453310 453990 <b>Nonstore</b> 454110 454310 454210	stores Manufactured (mobile) home dealers Office supplies & stationery stores Pet & pet supplies stores Used merchandise stores All other miscellaneous store retailers (including tobacco, candle, & trophy shops) <b>Retailers</b> Electronic shopping & mail-order houses Fuel dealers Vending machine operators Other direct selling establishments (including door-to-door retailing, frozen	422920 422600 422210 422500 422930 422930 422950 422950 422100 422700 422900 422940 422990	Beer, wine, & distilled alcoholic beverage Books, periodicals, & newspapers Chemical & allied produc Drugs & druggists' sundri Farm product raw materia Farm supplies Flower, nursery stock, & florists' supplies Grocery & related product Paint, varnish, & supplies Paper & paper products Petroleum & petroleum products Tobacco & tobacco produ Other miscellaneous nondurable goods
453910 453310 453990 <b>Nonstore</b> 454110 454310 454210	stores Manufactured (mobile) home dealers Office supplies & stationery stores Pet & pet supplies stores Used merchandise stores All other miscellaneous store retailers (including tobacco, candle, & trophy shops) <b>Retailers</b> Electronic shopping & mail-order houses Fuel dealers Vending machine operators Other direct selling establishments (including	422920 422600 422210 422500 422910 422930 422400 422950 422100 422700 422940	Beer, wine, & distilled alcoholic beverage Books, periodicals, & newspapers Chemical & allied produc Drugs & druggists' sundri Farm supplies Flower, nursery stock, & florists' supplies Grocery & related product Paint, varnish, & supplies Paper & paper products Petroleum & petroleum products Tobacco & tobacco produ Other miscellaneous

supplies 0 Metal & mineral (except petroleum) 0 Motor vehicle & motor vehicle parts & supplies Professional & commercial 0 equipment & supplies Recyclable materials Sporting & recreational goods 0 & supplies Toy & hobby goods & 0

supplies Other miscellaneous durable ) goods

Air transportation Charter bus industry General freight trucking, local

Specialized freight trucking

miniwarehouses & self-storage

Furniture & home furnishing Hardware, & plumbing &

heating equipment & supplies Jewelry, watch, precious stone,

Lumber & other construction

transportation (including motor

(including household moving

Wholesale Trade, Nondurable Goods								
422300	Apparel, piece goods, &							
	notions							
422800	Beer, wine, & distilled							
	alcoholic beverage							
422920	Books, periodicals, &							
	newspapers							
422600	Chemical & allied products							
422210	Drugs & druggists' sundries							
422500	Farm product raw materials							
422910	Farm supplies							
422930	Flower, nursery stock, &							
	florists' supplies							
422400	Grocery & related products							
422950	Paint, varnish, & supplies							
422100	Paper & paper products							
422700	Petroleum & petroleum							
	products							
422940	Tobacco & tobacco products							
422990	Other miscellaneous							
	nondurable goods							
999999	Unclassified establishments (unable to classify)							

### 1999 Instructions for Schedule D, Capital Gains and Losses

### **General Instructions**

#### A Change To Note

If your only capital gains are capital gain distributions from mutual funds (or other regulated investment companies) or real estate investment trusts, you may not need to complete Schedule D. See the instructions for Form 1040, line 13, on page 21 to find out if you can report your capital gain distributions directly on Form 1040, line 13, and use the new **Capital Gain Tax Worksheet** to figure your tax instead of filing Schedule D.

### Other Forms You May Have To File

Use Form 4797 to report the following:

• The sale or exchange of property used in a trade or business; depreciable and amortizable property; oil, gas, geothermal, or other mineral property; and section 126 property.

• The involuntary conversion (other than from casualty or theft) of property used in a trade or business and capital assets held for business or profit.

• The disposition of noncapital assets other than inventory or property held primarily for sale to customers in the ordinary course of your trade or business.

• Ordinary loss on the sale, exchange, or worthlessness of small business investment company (section 1242) stock.

• Ordinary loss on the sale, exchange, or worthlessness of small business (section 1244) stock.

Use Form 4684 to report involuntary conversions of property due to casualty or theft.

Use Form 6781 to report gains and losses from section 1256 contracts and straddles.

Use **Form 8824** if you made one or more "like-kind" exchanges. A like-kind exchange occurs when you exchange business or investment property for property of a like kind. For exchanges of capital assets, include the gain or (loss) from Form 8824, if any, on line 4 or line 11. Use Schedule D (Form 1040) to report:

- The sale or exchange of a capital asset (defined on this page).
- Gains from involuntary conversions (other than from casualty or theft) of capital assets not held for business or profit.
- Capital gain distributions not reported directly on Form 1040, line 13.
- Nonbusiness bad debts.

Additional Information. See Pub. 544 and Pub. 550 for more details. For a comprehensive filled-in example of Schedule D, see Pub. 550.

Section references are to the Internal Revenue Code unless otherwise noted.

#### **Capital Asset**

Most property you own and use for personal purposes, pleasure, or investment is a capital asset. For example, your house, furniture, car, stocks, and bonds are capital assets. A capital asset is any property held by you **except** the following:

**1.** Stock in trade or other property included in inventory or held for sale to customers.

2. Accounts or notes receivable for services performed in the ordinary course of your trade or business or as an employee, or from the sale of any property described in 1.

**3.** Depreciable property used in your trade or business even if it is fully depreciated.

**4.** Real estate used in your trade or business.

5. Copyrights, literary, musical, or artistic compositions, letters or memoranda, or similar property: (a) created by your personal efforts; (b) prepared or produced for you (in the case of letters, memoranda, or similar property); or (c) that you received from someone who created them or for whom they were created, as mentioned in (a) or (b), in a way (such as by gift) that entitled you to the basis of the previous owner.

**6.** U.S. Government publications, including the Congressional Record, that you received from the government, other than by purchase at the normal sales price, or that you got from someone who had received it in a similar way, if your basis is determined by reference to the previous owner's basis.

#### Capital Assets Held for Personal Use

Generally, gain from the sale or exchange of a capital asset held for personal use is a capital gain. Report it on Schedule D, Part I or Part II. However, if you converted depreciable property to personal use, all or part of the gain on the sale or exchange of that property may have to be recaptured as ordinary income. Use Part III of Form 4797 to figure the amount of ordinary income recapture. The recapture amount is included on line 31 (and line 13) of Form 4797. **Do not** enter any gain for this property on line 32 of Form 4797. If you are not completing Part III for any other properties, enter "N/A" on line 32. If the total gain is more than the recapture amount, enter "From Form 4797" in column (a) of line 1 or line 8 of Schedule D, skip columns (b) through (e), and in column (f), enter the excess of the total gain over the recapture amount.

Loss from the sale or exchange of a capital asset held for personal use is not deductible. But if you had a loss from the sale or exchange of real estate held for personal use for which you received a **Form 1099-S**, you must report the transaction on Schedule D even though the loss is not deductible.

For example, you have a loss on the sale of a vacation home that is not your main home and received a Form 1099-S for the transaction. Report the transaction on line 1 or 8, depending on how long you owned the home. Complete columns (a) through (e). Because the loss is not deductible, enter zero in column (f).

#### Short Term or Long Term

Separate your capital gains and losses according to how long you held or owned the property. The holding period for short-term capital gains and losses is 1 year or less. The holding period for long-term capital gains and losses is more than 1 year. To figure the holding period, begin counting on the day after you received the property and include the day you disposed of it.

If you disposed of property that you acquired by inheritance, report the disposition as a long-term gain or loss, regardless of how long you held the property.

A nonbusiness bad debt must be treated as a short-term capital loss. See Pub. 550 for what qualifies as a non-business bad debt and how to enter it on Schedule D.

#### **Capital Gain Distributions**

Enter on line 13, column (f), the **total** capital gain distributions paid to you during the year, regardless of how long you held your investment. This amount should be shown in box 2a of **Form 1099-DIV.** Enter on line 13, column (g), the total of the amounts reported to you as the 28% rate gain portion of your total capital gain distributions. This

#### D-1

amount should be shown in box 2b of Form 1099-DIV.

If you received a Form 1099-DIV with an amount in box 2c, see the **Unrecaptured** Section 1250 Gain Worksheet for line 25 on page D-7. If you received a Form 1099-DIV with an amount in box 2d, see Exclusion of Gain on Qualified Small Business Stock (Section 1202) on page D-4.

If you received capital gain distributions as a nominee (that is, they were paid to you but actually belong to someone else), report on line 13 only the amount that belongs to you. Attach a statement showing the full amount you received and the amount you received as a nominee. See page B-1 of the Instructions for Schedule B (Form 1040) for filing requirements for Forms 1099-DIV and 1096.

#### **Partnership Interests**

A sale or other disposition of an interest in a partnership may result in ordinary income or unrecaptured section 1250 gain. See **Pub. 541** and the worksheet for line 25 on page D-7.

#### Sale of Your Home

If you sold or exchanged your main home in 1999, do not report it on your tax return unless your gain exceeds your exclusion amount. Generally, if you meet the two tests below, you can exclude up to \$250,000 of gain. If both you and your spouse meet these tests and you file a joint return, you can exclude up to \$500,000 of gain (but only one spouse needs to meet the ownership requirement in **Test 1**).

**Test 1.** You owned and used the home as your main home for 2 years or more during the 5-year period ending on the date you sold or exchanged your home.

**Test 2.** You have not sold or exchanged another main home during the 2-year period ending on the date of the sale or exchange of your home (not counting any sales or exchanges before May 7, 1997).

See **Pub. 523** for details, including how to report any taxable gain on Schedule D, if:

• You do not meet one of the above two tests,

• You (or your spouse if married) used any part of the home for business or rental purposes after May 6, 1997, **or** 

• Your gain exceeds your exclusion amount.

#### Nondeductible Losses

**Do not** deduct a loss from the direct or indirect sale or exchange of property between any of the following.

• Members of a family.

• A corporation and an individual owning more than 50% of the corporation's stock (unless the loss is from a distribution in complete liquidation of a corporation).

• A grantor and a fiduciary of a trust.

• A fiduciary and a beneficiary of the same trust.

• A fiduciary and a beneficiary of another trust created by the same grantor.

• An executor of an estate and a beneficiary of that estate, unless the sale or exchange was to satisfy a pecuniary bequest (i.e., a bequest of a sum of money).

• An individual and a tax-exempt organization controlled by the individual or the individual's family.

See Pub. 544 for more details on sales and exchanges between related parties.

If you disposed of (a) an asset used in an activity to which the at-risk rules apply or (b) any part of your interest in an activity to which the at-risk rules apply, and you have amounts in the activity for which you are not at risk, see the instructions for Form 6198.

If the loss is allowable under the at-risk rules, it may then be subject to the passive activity rules. See **Form 8582** and its instructions for details on reporting capital gains and losses from a passive activity.

#### Items for Special Treatment

• Transactions by a securities dealer. See section 1236.

• Bonds and other debt instruments. See Pub. 550 for details.

• Certain real estate subdivided for sale that may be considered a capital asset. See section 1237.

• Gain on the sale of depreciable property to a more than 50% owned entity, or to a trust of which you are a beneficiary. See Pub. 544 for details.

• Gain on the disposition of stock in an interest charge domestic international sales corporation. See section 995(c).

• Gain on the sale or exchange of stock in certain foreign corporations. See section 1248.

• Transfer of property to a partnership that would be treated as an investment company if it were incorporated. See Pub. 541.

• Sales of stock received under a qualified public utility dividend reinvestment plan. See Pub. 550 for details.

• Transfer of appreciated property to a political organization. See section 84.

• In general, no gain or loss is recognized on the transfer of property from an individual to a spouse or a former spouse if the transfer is incident to a divorce. See **Pub. 504.** 

• Amounts received on the retirement of a debt instrument generally are treated as

received in exchange for the debt instrument. See Pub. 550.

• Any loss on the disposition of converted wetland or highly erodible cropland that is first used for farming after March 1, 1986, is reported as a long-term capital loss on Schedule D, but any gain is reported as ordinary income on Form 4797.

• Amounts received by shareholders in corporate liquidations. See Pub. 550.

• Cash received in lieu of fractional shares of stock as a result of a stock split or stock dividend. See Pub. 550 for details.

• Mutual fund load charges may not be taken into account in determining gain or loss on certain dispositions of stock in mutual funds if reinvestment rights were exercised. For details, see **Pub. 564.** 

#### Wash Sales

A wash sale occurs when you sell or otherwise dispose of stock or securities (including a contract or option to acquire or sell stock or securities) at a loss and, within 30 days before or after the sale or disposition, you directly or indirectly:

• Buy substantially identical stock or securities,

• Acquire substantially identical stock or securities in a fully taxable trade, or

• Enter into a contract or option to acquire substantially identical stock or securities.

You **cannot** deduct losses from wash sales unless the loss was incurred in the ordinary course of your business as a dealer in stock or securities. The basis of the substantially identical property (or contract or option to acquire such property) is its cost increased by the disallowed loss. For more details on wash sales, see Pub. 550.

Report a wash sale transaction on line 1 or 8. Enter the full amount of the (loss) in column (f). Directly below the line on which you reported the loss, enter "Wash Sale" in column (a) and enter as a positive amount in column (f) the amount of the loss not allowed.

#### Short Sales

A short sale is a contract to sell property you borrowed for delivery to a buyer. At a later date, you either buy substantially identical property and deliver it to the lender or deliver property that you held but did not want to transfer at the time of the sale. Usually, your holding period is the amount of time you actually held the property eventually delivered to the lender to close the short sale. However, your gain when closing a short sale is short term if you (a) held substantially identical property for 1 year or less on the date of the short sale, or (b) acquired property substantially identical to the property sold short after the short sale but on or before the date you close the short sale.

If you held substantially identical property for more than 1 year on the date of a short sale, any loss realized on the short sale is a long-term capital loss, even if the property used to close the short sale was held 1 year or less.

#### Constructive Sale Treatment for Certain Appreciated Positions

Generally, you must recognize gain (but not loss) on the date you enter into a constructive sale of any appreciated position in stock, a partnership interest, or certain debt instruments as if the position were disposed of at fair market value on that date.

You are treated as making a constructive sale of an appreciated position when you (or a related person, in some cases) do one of the following:

• Enter into a short sale of the same or substantially identical property (i.e., a "short sale against the box").

• Enter into an offsetting notional principal contract relating to the same or substantially identical property.

• Enter into a futures or forward contract to deliver the same or substantially identical property.

• Acquire the same or substantially identical property (if the appreciated position is a short sale, offsetting notional principal contract, or a futures or forward contract).

**Exception.** Generally, constructive sale treatment **does not** apply if:

• You closed the transaction before the end of the 30th day after the end of the year in which it was entered into,

• You held the appreciated position to which the transaction relates throughout the 60-day period starting on the date the transaction was closed, **and** 

• At no time during that 60-day period was your risk of loss reduced by holding certain other positions.

For details and other exceptions to these rules, see Pub. 550.

#### Gain or Loss From Options

Report on Schedule D gain or loss from the closing or expiration of an option that is not a section 1256 contract, but is a capital asset in your hands. If an option you purchased expired, enter the expiration date in column (c) and enter "**EXPIRED**" in column (d). If an option that was granted (written) expired, enter the expiration date in column (b) and enter "**EXPIRED**" in column (e). Fill in the other columns as appropriate. See Pub. 550 for more details.

#### Sales of Stock to ESOPs or Certain Cooperatives

If you sold qualified securities (defined in section 1042(c)(1) held for at least 3 years to an employee stock ownership plan (ESOP) or eligible worker-owned cooperative, you may be able to elect to postpone all or part of the gain on the sale if you bought qualified replacement property (securities) within the period that began 3 months before the sale and ended 12 months after the sale. If you make the election, you must recognize gain on the sale only to the extent the proceeds from the sale exceed the cost of the qualified replacement property. You must reduce the basis of the replacement property by any postponed gain. If you dispose of any replacement property, you may have to recognize all of the postponed gain.

Generally, to qualify for the election, the ESOP or cooperative must own immediately after the sale at least 30% of the outstanding stock of the corporation that issued the qualified securities. Also, the qualified replacement property must have been issued by a domestic operating corporation.

Similar rules apply to the sale of stock of a qualified refiner or processor to an eligible farmers' cooperative. See section 1042(g) for details and exceptions.

You must make the election no later than the due date (including extensions) for filing your tax return for the year in which you sold the stock. If your original return was filed on time, you may make the election on an amended return filed no later than 6 months after the due date of your return (excluding extensions). Write "Filed pursuant to section 301.9100-2" at the top of the amended return, and file it at the same address you used for your original return.

To make the election, report the entire gain realized on the sale on line 8. Directly below the line on which you reported the gain, enter in column (a) "Section 1042 election" and enter as a (loss) in column (f) the amount of the gain you are postponing or expect to postpone. If the actual postponed gain is different from the amount you report, file an amended return.

Also attach the following statements:

**1.** A "statement of election" that indicates you are making an election under section 1042(a) and that includes the following information: (a) a description of the securities sold, the date of the sale, the amount realized on the sale, and the adjusted basis of the qualified securities; (b) the name of the ESOP or cooperative to which the qualified securities were sold; and (c) for a sale that was part of a single, interrelated transaction under a prearranged agreement between taxpayers involving other sales of qualified securities, the names and identifying numbers of the other taxpayers under the agreement and the number of shares sold by the other taxpayers.

2. A notarized "statement of purchase" describing the qualified replacement property, date of purchase, and the cost of the property, and declaring the property to be qualified replacement property for the qualified stock you sold. The statement must have been notarized no later than 30 days after the purchase. If you have not yet purchased the qualified replacement property, you must attach the notarized "statement of purchase" to your income tax return for the year following the election year (or the election will not be valid).

**3.** A verified written statement of the domestic corporation whose employees are covered by the ESOP acquiring the qualified securities, or of any authorized officer of the cooperative, consenting to the taxes under sections 4978 and 4979A on certain dispositions and prohibited allocations of the stock purchased by the ESOP or cooperative.

For details, see section 1042 and Temporary Regulations section 1.1042-1T.

#### Specialized Small Business Investment Companies (SSBICs)

If you sold publicly traded securities, you may elect to postpone all or part of the gain on that sale if you bought common stock or a partnership interest in an SSBIC during the 60-day period that began on the date of the sale. An SSBIC is any partnership or corporation licensed by the Small Business Administration under section 301(d) of the Small Business Investment Act of 1958. You must recognize gain to the extent the sale proceeds exceed the cost (not taken into account previously) of your SSBIC stock or partnership interest purchased during the 60-day period that began on the date of the sale. The gain you may elect to postpone is limited to \$50,000 a year and \$500,000 during your lifetime (reduce these amounts by one-half if you are married filing separately). Reduce the basis of your SSBIC stock or partnership interest by any postponed gain.

You must make the election no later than the due date (including extensions) for filing your tax return for the year in which you sold the securities. If your original return was filed on time, you may make the election on an amended return filed no later than 6 months after the due date of your return (excluding extensions). Write "Filed pursuant to section 301.9100-2" at the top of the amended return, and file it at the same address you used for your original return.

To make the election, report the entire gain realized on the sale on line 1 or 8. Directly below the line on which you reported the gain, enter in column (a) "SSBIC rollover" and enter as a (loss) in column (f) the amount of the postponed gain. Also attach a schedule showing (a) how you figured the postponed gain, (b) the name of the SSBIC in which you purchased common stock or a partnership interest, (c) the date of that purchase, and (d) your new basis in that SSBIC stock or partnership interest.

#### Exclusion of Gain on Qualified Small Business Stock (Section 1202)

Section 1202 allows for an exclusion of up to 50% of the eligible gain on the sale or exchange of qualified small business stock. The section 1202 exclusion applies only to qualified small business stock issued after August 10, 1993, and held for more than 5 years. To be **qualified small business stock**, the stock must meet **all** of the following tests:

• It must be stock in a C corporation (i.e., not S corporation stock).

• It must have been originally issued after August 10, 1993.

• As of the date the stock was issued, the corporation was a qualified small business (QSB). A QSB is a domestic C corporation with total gross assets of \$50 million or less (a) at all times after August 9, 1993, and before the stock was issued and (b) immediately after the stock was issued. Gross assets include those of any predecessor of the corporation. All corporations that are members of the same parent-subsidiary controlled group are treated as one corporation.

• You must have acquired the stock at its original issue (either directly or through an underwriter), either in exchange for money or other property, or as pay for services (other than as an underwriter) to the corporation. In certain cases, you may meet the test if you acquired the stock from another person who met the test (such as by gift or inheritance) or through a conversion or exchange of QSB stock you held.

• During substantially all the time you held the stock:

**1.** The corporation was a C corporation,

**2.** At least 80% of the value of the corporation's assets were used in the active conduct of one or more qualified businesses (defined below), and

**3.** The corporation **was not** a foreign corporation, DISC, former DISC, regulated investment company, real estate investment trust, REMIC, FASIT, cooperative, or a corporation that has made (or that has a subsidiary that has made) a section 936 election.

**Note.** A specialized small business investment company (SSBIC) is treated as having met test 2 above.

A qualified business is any business other than a-

• Business involving services performed in the fields of health, law, engineering, architecture, accounting, actuarial science, performing arts, consulting, athletics, financial services, or brokerage services.

• Business whose principal asset is the reputation or skill of one or more employees.

• Banking, insurance, financing, leasing, investing, or similar business.

• Farming business (including the raising or harvesting of trees).

• Business involving the production of products for which percentage depletion can be claimed.

• Business of operating a hotel, motel, restaurant, or similar business.

For more details about limits and additional requirements that may apply, see section 1202.

#### **Pass-Through Entities**

If you held an interest in a pass-through entity (a partnership, S corporation, or mutual fund or other regulated investment company) that sold QSB stock, you must have held the interest on the date the passthrough entity acquired the QSB stock and at all times thereafter until the stock was sold to qualify for the exclusion.

#### How To Report

Report in column (f) of line 8 the entire gain realized on the sale of QSB stock. In column (g) of line 8, report as 28% rate gain an amount equal to the section 1202 exclusion. Complete all other columns as indicated. Directly below the line on which you reported the gain, enter in column (a) "Section 1202 exclusion" and enter as a (loss) in column (f) the amount of the allowable exclusion.

Gain From Form 1099-DIV. If you received a Form 1099-DIV with a gain in box 2d, part or all of that gain (which is also included in box 2a) may be eligible for the section 1202 exclusion. In column (a) of line 8, enter the name of the corporation whose stock was sold. In column (f), enter the amount of your allowable exclusion as a loss. In column (g), enter the amount of your allowable exclusion as a gain.

Gain From Form 2439. If you received a Form 2439 with a gain in box 1d, part or all of that gain (which is also included in box 1a) may be eligible for the section 1202 exclusion. In column (a) of line 8, enter the name of the corporation whose stock was sold. In column (f), enter the amount of your allowable exclusion as a loss. In column (g), enter the amount of your allowable exclusion as a gain.

Alternative Minimum Tax. You must include 42% of the exclusion amount on Form

**6251**, line 14m. Complete Form 6251 to see if you owe this tax.

### Rollover of Gain From QSB Stock

If you sold QSB stock (defined above) that you held for more than 6 months, you may elect to postpone gain if you purchase other QSB stock during the 60-day period that began on the date of the sale. A pass-through entity also may make the election to postpone gain. The benefit of the postponed gain applies to your share of the entity's postponed gain if you held an interest in the entity for the entire period the entity held the QSB stock. If a pass-through entity sold QSB stock held for more than 6 months and you held an interest in the entity for the entire period the entity held the stock, you also may elect to postpone gain if you, rather than the pass-through entity, purchase the replacement QSB stock within the 60-day period.

You must recognize gain to the extent the sale proceeds exceed the cost of the replacement stock. Reduce the basis of the replacement stock by any postponed gain.

You must make the election no later than the due date (including extensions) for filing your tax return for the tax year in which the QSB stock was sold. If your original return was filed on time, you may make the election on an amended return filed no later than 6 months after the due date of your return (excluding extensions). Write "Filed pursuant to section 301.9100-2" at the top of the amended return, and file it at the same address you used for your original return.

To make the election, report the entire gain realized on the sale on line 1 or 8. Directly below the line on which you reported the gain, enter in column (a) "Section 1045 rollover" and enter as a (loss) in column (f) the amount of the postponed gain.

#### **Undistributed Capital Gains**

Include on line 11, column (f), the amount from box 1a of **Form 2439.** This represents your share of the undistributed long-term capital gains of the regulated investment company (including a mutual fund) or real estate investment trust.

Include on line 11, column (g), the amount, if any, from box 1b of Form 2439. If there is an amount in box 1c of Form 2439, see the worksheet for line 25 on page D-7. If there is an amount in box 1d of Form 2439, see **Exclusion of Gain on Qualified Small Business Stock (Section 1202)** on this page.

Enter on Form 1040, line 63, the tax paid as shown in box 2 of Form 2439. Add to the basis of your stock the excess of the amount included in income over the amount of the credit for the tax paid. See Pub. 550 for more details.

#### **Installment Sales**

If you sold property (other than publicly traded stocks or securities) at a gain and you will receive a payment in a tax year after the year of sale, you must report the sale on the installment method unless you elect not to. Use **Form 6252** to report the sale on the installment method. Also use Form 6252 to report any payment received in 1999 from a sale made in an earlier year that you reported on the installment method.

To elect out of the installment method, report the full amount of the gain on Schedule D on a timely filed return (including extensions) for the year of the sale. If your original return was filed on time, you may make the election on an amended return filed no later than 6 months after the due date of your return (excluding extensions). Write "Filed pursuant to section 301.9100-2" at the top of the amended return, and file it at the same address you used for your original return.

### **Specific Instructions**

#### Column (b)—Date Acquired

Enter in this column the date the asset was acquired. Use the trade date for stocks and bonds traded on an exchange or over-thecounter market. For stock or other property sold short, enter the date the stock or property was delivered to the broker or lender to close the short sale.

If you disposed of property that you acquired by inheritance, report the gain or (loss) on line 8 and enter **"INHERITED"** in column (b) instead of the date you acquired the property.

If you sold a block of stock (or similar property) that was acquired through several different purchases, you may report the sale on one line and enter "**VARIOUS**" in column (b). However, you still must report the short-term gain or (loss) on the sale in Part I and the long-term gain or (loss) in Part II.

#### Column (c)—Date Sold

Enter in this column the date the asset was sold. Use the trade date for stocks and bonds traded on an exchange or over-the-counter market. For stock or other property sold short, enter the date you sold the stock or property you borrowed to open the short sale transaction.

#### Column (d)—Sales Price

Enter in this column either the gross sales price or the net sales price from the sale. If you sold stocks or bonds and you received a **Form 1099-B** or substitute statement from your broker that shows gross sales price, enter that amount in column (d). But if Form 1099-B (or substitute statement) indicates that gross proceeds minus commissions and option premiums were reported to the IRS, enter that net amount in column (d). If you enter the net amount in column (d), **do not** include the commissions and option premiums from the sale in column (e).

You should not have received a Form 1099-B (or substitute statement) for a transaction merely representing the return of your original investment in a nontransferable obligation, such as a savings bond or a certificate of deposit. But if you did, report the amount shown on Form 1099-B (or substitute statement) in both columns (d) and (e).

**EXAUTION** Be sure to add all sales price entries on lines 1 and 8, column (d), to amounts on lines 2 and 9, column (d). Enter the totals on lines 3 and 10.

## Column (e)—Cost or Other Basis

In general, the cost or other basis is the cost of the property plus purchase commissions and improvements, minus depreciation, amortization, and depletion. If you inherited the property, got it as a gift, or received it in a tax-free exchange, involuntary conversion, or "wash sale" of stock, you may not be able to use the actual cost as the basis. If you do not use the actual cost, attach an explanation of your basis.

When selling stock, adjust your basis by subtracting all the nontaxable distributions you received before the sale. Also adjust your basis for any stock splits. See Pub. 550 for details on how to figure your basis in stock that split while you owned it.

You can choose to use an average basis for mutual fund shares if you acquired the shares at various times and prices and you left the shares on deposit in an account handled by a custodian or agent who acquired or redeemed those shares. For details on how to figure average basis, see **Pub. 564.** 

The basis of property acquired by gift is generally the basis of the property in the hands of the donor. The basis of property acquired from a decedent is generally the fair market value at the date of death. See Pub. 544 for details.

Increase the cost or other basis of an original issue discount (OID) debt instrument by the amount of OID that has been included in gross income for that instrument.

If a charitable contribution deduction is allowed because of a bargain sale of property to a charitable organization, the adjusted basis for purposes of determining gain from the sale is the amount that has the same ratio to the adjusted basis as the amount realized has to the fair market value.

Increase your cost or other basis by any expense of sale, such as broker's fees, commissions, state and local transfer taxes, and option premiums, before making an entry in column (e), unless you reported the net sales price in column (d).

For more details, see Pub. 551.

#### Column (f)—Gain or (Loss)

You **must** make a separate entry in this column for each transaction reported on lines 1 and 8 and any other line(s) that applies to you. For lines 1 and 8, subtract the amount in column (e) from the amount in column (d). Enter negative amounts in parentheses.

## Column (g)—28% Rate Gain or (Loss)

Enter in column (g) **only** the amount, if any, from Part II, column (f), that is equal to the amount of your section 1202 exclusion from the eligible gain on qualified small business stock (see page D-4) or from collectibles gains and losses. A **collectibles gain or loss** is any long-term gain or loss from the sale or exchange of a collectible that is a capital asset.

**Collectibles** include works of art, rugs, antiques, metals (such as gold, silver, and platinum bullion), gems, stamps, coins, al-coholic beverages, and certain other tangible property.

Also include gain from the sale of an interest in a partnership, S corporation, or trust attributable to unrealized appreciation of collectibles.

#### Lines 1 and 8

Enter all sales and exchanges of capital assets, including stocks, bonds, etc., and real estate (if not reported on Form 4684, 4797, 6252, 6781, or 8824). Include these transactions even if you did not receive a Form 1099-B or **Form 1099-S** (or substitute statement) for the transaction. You can use abbreviations to describe the property as long as they are based on the descriptions of the property as shown on Form 1099-B or 1099-S (or substitute statement).

Use **Schedule D-1** if you need more space to list transactions for lines 1 and 8. Use as many Schedules D-1 as you need. Enter on Schedule D, lines 2 and 9, the combined totals from all your Schedules D-1.



Add the following amounts reported to you for 1999 on Forms 1099-B and 1099-S (or substitute statements): (a) proceeds from

transactions involving stocks, bonds, and other securities, and (b) gross proceeds from real estate transactions, other than the sale of your main home if you had no taxable gain, not reported on another form or schedule. If this total is **more** than the total of lines 3 and 10, attach an explanation of the difference. Use this worksheet to figure your capital loss carryovers from 1999 to 2000 if Schedule D, line 18, is a loss and (a) that loss is a

smaller loss than the loss on Schedule D, line 17, or (b) Form 1040, line 37, is a loss. Otherwise, you do not have any carryovers.							
<b>1.</b> Enter the amount from Form 1040, line 37. If a loss, enclose the amount in parentheses	1						
2. Enter the loss from Schedule D, line 18, as a positive amount	2						
3. Combine lines 1 and 2. If zero or less, enter -0-	3						
4. Enter the smaller of line 2 or line 3	4						
Note. If line 7 of Schedule D is a loss, go to line 5; otherwise, enter -0- on line 5 and go to line 9.							
5. Enter the loss from Schedule D, line 7, as a positive amount	5						
6. Enter any gain from Schedule D, line 16							
7. Add lines 4 and 6	7						
8. Short-term capital loss carryover to 2000. Subtract line 7 from line 5. If zero or less, enter -0	8						
Note. If line 16 of Schedule D is a loss, go to line 9; otherwise, skip lines 9 through 13.							
9. Enter the loss from Schedule D, line 16, as a positive amount	9						
<b>10.</b> Enter any gain from Schedule D, line 7							
<b>11.</b> Subtract line 5 from line 4. If zero or less, enter -0							
<b>12.</b> Add lines 10 and 11	12						
13. Long-term capital loss carryover to 2000. Subtract line 12 from line 9. If zero or less, enter -0-	13						

#### Line 25

Complete the worksheet below if any of the following apply to you.

• During 1999, you sold or otherwise disposed of section 1250 property (generally, real property that you depreciated) held more than 1 year.

• You received installment payments in 1999 for section 1250 property held more than 1 year for which you are reporting gain on the installment method.

• You received a Schedule K-1 from an estate or trust, partnership, or S corporation that shows "unrecaptured section 1250 gain" reportable for 1999.

• You received a Form 1099-DIV or Form 2439 from a real estate investment trust or regulated investment company (including a mutual fund) that reports "unrecaptured section 1250 gain" for 1999.

• You reported a long-term capital gain from the sale or exchange of an interest in a partnership that owned section 1250 property.

#### Instructions for the Unrecaptured Section 1250 Gain Worksheet

Lines 1 Through 3. If you had more than one property described on line 1, complete lines 1 through 3 for each property on a separate worksheet. Enter the total of the line 3 amounts for all properties on line 3 and go to line 4.

Line 4. To figure the amount to enter on line 4, follow the steps below.

Step 1. For each installment sale of trade or business property held more than 1 year, figure the smaller of (a) the depreciation allowed or allowable or (b) the total gain for the sale. This is the smaller of line 22 or line 24 of the 1999 Form 4797 (or the comparable lines of Form 4797 for the year of sale) for each property sold.

Step 2. Then, reduce that amount by any section 1250 ordinary income recapture for that sale. This is the amount from line 26g of the 1999 Form 4797 (or the comparable line of Form 4797 for the year of sale) for each property sold. The result is your total unrecaptured section 1250 gain that must be allocated to the installment payments received from the sale.

Step 3. Generally, the amount of section 1231 gain on each installment payment is treated as unrecaptured section 1250 gain until the total unrecaptured section 1250 gain figured in step 2 has been used in full. However, if the amount you treated as unrecaptured section 1250 gain for any installment payment received after May 6, 1997, and before August 24, 1999, is less than the amount that would have been so treated under the previous sentence, you must use the smaller amount to figure any remaining unrecaptured section 1250 gain. Therefore, the amount of gain treated as unrecaptured section 1250 gain for each installment payment received after August 23, 1999, is the smaller of (a) the amount from line 26 or line 37 of the 1999 Form 6252, whichever applies, that is allocable to that installment payment or (b) your total unrecaptured section 1250 gain for the sale, reduced by the amount of gain treated as unrecaptured section 1250 gain for all prior installment payments. This method also may be used to figure the amount of unrecaptured section 1250 gain allocable to 1999 installment payments received before August 24. For more details, see Regulations section 1.453-12.

Step 4. Enter on line 4 the total unrecaptured section 1250 gain allocable to all installment payments received in 1999.

Line 10. To figure the amount to enter on line 10, follow the applicable instructions below.

Installment Sales. Follow the steps below to figure the amount to include on line 10:

• Step 1. For each installment sale of property held more than 1 year (but not included on line 4), figure the smaller of (a) the depreciation allowed or allowable or (b) the total gain for the sale. This is the smaller of line 22 or line 24 of the 1999 Form 4797 (or the comparable lines of Form 4797 for the year of sale) for each property sold.

• Step 2. Reduce the amount from step 1 by any section 1250 ordinary income recapture for that sale. This is the amount from line 26g of the 1999 Form 4797 (or the comparable line of Form 4797 for the year of sale) for each property sold. The result is your total unrecaptured section 1250 gain that must be allocated to the installment payments received from the sale.

• Step 3. Generally, the amount of capital gain on each installment payment is treated as unrecaptured section 1250 gain until the total unrecaptured section 1250 gain figured in step 2 has been used in full. However, if the amount you treated as unrecaptured section 1250 gain for any installment payment received after May 6, 1997, and before August 24, 1999, is less than the amount that would have been so treated under the previous sentence, you must use the smaller amount to figure any remaining unrecaptured section 1250 gain. Therefore, the amount of gain treated as unrecaptured section 1250 gain for each installment payment received after August 23, 1999, is the

K

тір)	If any of the following apply, you do not have to complete all of the worksheet. Instead, follow the instructions below:

• Go to line 4 if your only unrecaptured section 1250 gain is from an installment sale of trade or business property held more than 1 year that you are reporting on Form 6252.

•	Go to	line 5 i	if your	only	unrecaptured	section	1250	gain	is from	a So	chedule	K-1	reporting	such	gain	from a	partnersh	ip or an
S	corpor	ation.																

• Go to line 10 if your only unrecaptured section 1250 gain is from a sale (including an installment sale) or other disposition of section 1250 property held more than 1 year, but that is not being reported in Part I of Form 4797.

• Go to line 10 if your only unrecaptured section 1250 gain is from the sale or exchange of an interest in a partnership.

• Go to line 11 if your only unrecaptured section 1250 gain is from a Schedule K-1, Form 1099-DIV, or Form 2439 reporting such gain from an estate, trust, real estate investment trust, or regulated investment company (including a mutual fund).

1.	If you had a section 1250 property in Part III of Form 4797 for which you made an entry in column (g) of Part I of Form 4797 (but not on Form 6252), enter the <b>smaller</b> of line 22 or line 24 of Form 4797 for that property. If you had more than one such property, see instructions	1.
2.	Enter the amount from Form 4797, line 26g, for the property for which you made an entry on line 1	2.
	Subtract line 2 from line 1	3
	Enter the total unrecaptured section 1250 gain included on line 26 or line 37 of Form(s) 6252 from installment sales of trade or business property held more than 1 year (see instructions)	4
5.	Enter the total of any amounts reported to you on Schedules K-1 from a partnership or an S corporation as "unrecaptured section 1250 gain"	5
6.	Add lines 3 through 5	6
7.	Enter the smaller of line 6 or the gain, if any, from Form 4797, line 7 7	
8.	Enter the amount, if any, from Form 4797, line 8	
9.	Subtract line 8 from line 7. If zero or less, enter -0	9
10.	Enter the total unrecaptured section 1250 gain from sales (including installment sales) or other dispositions of section 1250 property held more than 1 year (but not included on any of the above lines). Also include gain from the sale or exchange of an interest in a partnership attributable to section 1250 rain (acc instructions).	10.
11.	gain (see instructions)	10
12.	Add lines 9 through 11	12
	Enter the gain or (loss) from Schedule D, line 15	
	Enter the (loss), if any, from Schedule D, line 7. If Schedule D, line 7, is zero	
	or a gain, enter -0	
15.	Combine lines 13 and 14. If the result is zero or a gain, enter -0 If the result is a (loss), enter it as a positive amount	15
16.	Subtract line 15 from line 12. If zero or less, enter -0 Enter the result on Schedule D, line 25	16

**smaller** of (a) the amount from line 26 or line 37 of the 1999 Form 6252, whichever applies, that is allocable to that installment payment or (b) your total unrecaptured section 1250 gain for the sale, reduced by the amount of gain treated as unrecaptured section 1250 gain for all prior installment payments. This method also may be used to figure the amount of unrecaptured section 1250 gain allocable to 1999 installment payments received before August 24. For more details, see Regulations section 1.453-12.

• Step 4. Include on line 10 the total unrecaptured section 1250 gain allocable to all installment payments received in 1999.

Other Sales or Dispositions of Section 1250 Property. For each sale of property

held more than 1 year (but not included on line 1), figure the **smaller** of (a) the depreciation allowed or allowable or (b) the total gain for the sale. This is the **smaller** of line 22 or line 24 of the 1999 Form 4797 (or the comparable lines of Form 4797 for the year of sale) for each property sold. Then, reduce that amount by any section 1250 ordinary income recapture for that sale. This is the amount from line 26g of the 1999 Form 4797 (or the comparable line of Form 4797 for the year of sale) for each property sold. The result is your total unrecaptured section 1250 gain that must be included on line 10.

Sale or Exchange of a Partnership Interest Held More Than 1 Year. Include on line 10 your share of the partnership's unrecaptured section 1250 gain that would result if the partnership had transferred all of its section 1250 property in a fully taxable transaction immediately before you sold or exchanged your interest in that partnership. If you recognized less than all of the realized gain, the partnership will be treated as having transferred only a proportionate amount of each section 1250 property.

### 1999 Instructions for Schedule E, Supplemental Income and Loss

Use Schedule E (Form 1040) to report income or loss from rental real estate, royalties, partnerships, S corporations, estates, trusts, and residual interests in REMICs.

You may attach your own schedule(s) to report income or loss from any of these sources. Use the same format as on Schedule E.

Enter separately on Schedule E the total income and the total loss for each part. Enclose loss figures in (parentheses).

### Part I

#### Income or Loss From Rental Real Estate and Royalties

Use Part I to report:

• Income and expenses from rentals of real estate (including personal property leased with real estate), and

• Royalty income and expenses.

See the instructions for lines 3 and 4 to determine if you should report your rental real estate and royalty income on **Schedule C, Schedule C-EZ,** or **Form 4835** instead of Schedule E.

If you own a part interest in a rental real estate property, report only your part of the income and expenses on Schedule E.

If you have more than three rental real estate or royalty properties, complete and attach as many Schedules E as you need to list them. Complete lines 1 and 2 for each property. But fill in the "Totals" column on only one Schedule E. The figures in the "Totals" column on that Schedule E should be the combined totals of all your Schedules E.

If you are also using page 2 of Schedule E, use the same Schedule E on which you entered the combined totals for Part I.

**Personal Property. Do not** use Schedule E to report income and expenses from the rental of personal property, such as equipment or vehicles. Instead, use Schedule C or C-EZ if you are in the business of renting personal property. You are in the business of renting personal property if the primary purpose for renting the property is income or profit and you are involved in the rental activity with continuity and regularity.

If your rental of personal property is not a business, see the Instructions for Form 1040, lines 21 and 32, to find out how to report the income and expenses.

#### Filers of Form 1041

If you are a fiduciary filing Schedule E with Form 1041, enter the estate's or trust's employer identification number (EIN) in the block for "Your social security number."

#### Line 1

For rental real estate property only, show:

• The kind of property you rented (for example, brick duplex).

• The street address, city or town, and state. You do not have to give the ZIP code.

• Your percentage of ownership in the property, if less than 100%.

#### Line 2

If you rented out a dwelling unit that you also used for **personal purposes** during the year, you may not be able to deduct all the expenses for the rental part. "Dwelling unit" (unit) means a house, apartment, condominium, or similar property.

A day of **personal use** is any day, or part of a day, that the unit was used by:

You for personal purposes.

• Any other person for personal purposes, if that person owns part of the unit (unless rented to that person under a "shared equity" financing agreement).

• Anyone in your family (or in the family of someone else who owns part of the unit), unless the unit is rented at a fair rental price to that person as his or her main home.

• Anyone who pays less than a fair rental price for the unit.

• Anyone under an agreement that lets you use some other unit.

Do not count as personal use:

• Any day you spent working substantially full time repairing and maintaining the unit, even if family members used it for recreational purposes on that day.

• The days you used the unit as your main home before or after renting it or of-

fering it for rent, if you rented or tried to rent it for at least 12 consecutive months (or for a period of less than 12 consecutive months at the end of which you sold or exchanged it).

Check "Yes" if you or your family used the unit for personal purposes in 1999 more than the **greater** of:

1. 14 days, or

**2.** 10% of the total days it was rented to others at a fair rental price.

Otherwise, check "No."

If you checked "No," you can deduct all your expenses for the rental part, subject to the **At-Risk Rules** and the **Passive Activity Loss Rules** explained on pages E-3 and E-4.

If you checked "Yes" and rented the unit out for fewer than 15 days, do not report the rental income and do not deduct any rental expenses. If you itemize deductions on Schedule A, you may deduct allowable interest, taxes, and casualty losses.

If you checked "Yes" and rented the unit out for at least 15 days, you may NOT be able to deduct all your rental expenses. You can deduct all of the following expenses for the rental part on Schedule E:

- Mortgage interest.
- Real estate taxes.
- Casualty losses.

• Other rental expenses not related to your use of the unit as a home, such as advertising expenses and rental agents' fees.

If any income is left after deducting these expenses, you can deduct other expenses, including depreciation, up to the amount of remaining income. You can carry over to 2000 the amounts you cannot deduct.

See Pub. 527 for more details.

#### Line 3

If you received rental income from real estate (including personal property leased with real estate) but you were not in the real estate business, report the income on line 3. Include income received for renting a room or other space. If you received services or property instead of money as rent, report the fair market value as rental income.

Be sure to enter the total of all your rents in the "Totals" column even if you have only one property.

If you provided significant services to the renter, such as maid service, report the rental activity on Schedule C or C-EZ, not on Schedule E. Significant services **do not** include the furnishing of heat and light, cleaning of public areas, trash collection, or similar services.

If you were in the real estate sales business, include on line 3 only the rent received from real estate (including personal property leased with real estate) you held for investment or speculation. Do not use Schedule E to report income and expenses from rentals of real estate held for sale to customers in the ordinary course of your real estate sales business. Instead, use Schedule C or C-EZ for these rentals.

For more details on rental income, use TeleTax topic 414 (see page 10 of the Form 1040 instructions) or see Pub. 527.

**Rental Income From Farm Production or Crop Shares.** Report farm rental income and expenses on Form 4835 if:

• You received rental income based on crops or livestock produced by the tenant, **and** 

• You did not manage or operate the farm to any great extent.

#### Line 4

Report on line 4 **royalties** from oil, gas, or mineral properties (not including operating interests); copyrights; and patents. Enter your total royalties in the "Totals" column.

If you received \$10 or more in royalties during 1999, you should receive a **Form 1099-MISC** or similar statement, showing the amount of royalties you received. The payer must send this statement to you by January 31, 2000.

If you are in business as a self-employed writer, inventor, artist, etc., report your royalty income and expenses on Schedule C or C-EZ.

You may be able to treat amounts received as "royalties" for transfer of a patent or amounts received on the disposal of coal and iron ore as the sale of a capital asset. For details, see **Pub. 544.** 

Enter on line 4 the gross amount of royalty income, even if state or local taxes were withheld from oil or gas payments you received. Include taxes withheld by the producer on line 16.

#### General Instructions for Lines 5 Through 21

Enter your rental and royalty expenses for each property in the appropriate column. You can deduct all ordinary and necessary expenses, such as taxes, interest, repairs, insurance, management fees, agents' commissions, and depreciation.

Do not deduct the value of your own labor or amounts paid for capital investments or capital improvements.

Enter your total expenses for mortgage interest (line 12), total expenses before depreciation expense or depletion (line 19), and depreciation expenses or depletion (line 20) in the "Totals" column even if you have only one property.

**Renting Out Part of Your Home.** If you rent out only part of your home or other property, deduct the part of your expenses that applies to the rented part.

**Credit or Deduction for Access Expenditures.** You may be able to claim a tax credit for eligible expenditures paid or incurred in 1999 to provide access to your business for individuals with disabilities. See **Form 8826** for details.

You can also deduct up to \$15,000 of qualified costs paid or incurred in 1999 to remove architectural or transportation barriers to individuals with disabilities and the elderly.

You cannot take both the credit and the deduction for the same expenditures. See **Pub. 535** for details.

#### Line 6

You may deduct ordinary and necessary auto and travel expenses related to your rental activities, including 50% of meal expenses incurred while traveling away from home. You generally can deduct either your actual expenses or take the standard mileage rate. You **must** use actual expenses if you use more than one vehicle simultaneously in your rental activities (as in fleet operations). You cannot use actual expenses for a leased vehicle if you previously used the standard mileage rate for that vehicle.

You can use the standard mileage rate for 1999 **only** if:

• You owned the vehicle and use the standard mileage rate for the first year you placed the vehicle in service, or

• You leased the vehicle and are using the standard mileage rate for the entire lease period (except the period, if any, before 1998).

If you deduct actual auto expenses:

• Include on line 6 the rental activity portion of the cost of gasoline, oil, repairs, insurance, tires, etc., and

• Show auto rental or lease payments on line 18 and depreciation on line 20.

If you want to take the standard mileage rate, multiply the number of miles you drove your auto in connection with your rental activities:

• Before April 1, 1999, by 32.5 cents; and

• After March 31, 1999, by 31 cents.

Include this amount and your parking fees and tolls on line 6.

If you claim any auto expenses (actual or the standard mileage rate), you must provide the information requested in Part V of **Form 4562** and attach Form 4562 to your return.

See Pub. 527 and **Pub. 463** for more details.

#### Line 10

Include on line 10 fees for tax advice and the preparation of tax forms related to your rental real estate or royalty properties.

Do not deduct legal fees paid or incurred to defend or protect title to property, to recover property, or to develop or improve property. Instead, you must capitalize these fees and add them to the property's basis.

#### Lines 12 and 13

In general, to determine the interest expense allocable to your rental activities, you must have records to show how the proceeds of each debt were used. Specific tracing rules apply for allocating debt proceeds and repayment. See Pub. 535 for details.

If you have a mortgage on your rental property, enter on line 12 the amount of interest you paid for 1999 to banks or other financial institutions. Be sure to fill in the "Totals" column.

Do not deduct prepaid interest when you paid it. You can deduct it only in the year to which it is properly allocable. Points, including loan origination fees, charged only for the use of money must be deducted over the life of the loan.

If you paid \$600 or more in interest on a mortgage, the recipient should send you a **Form 1098** or similar statement by January 31, 2000, showing the total interest received from you during 1999.

If you paid more mortgage interest than is shown on your Form 1098 or similar statement, see Pub. 535 to find out if you can deduct the additional interest. If you can, enter the entire amount on line 12. Attach a statement to your return explaining the difference. Write "See attached" in the left margin next to line 12.

**Note.** If the recipient was not a financial institution or you did not receive a Form 1098 from the recipient, report your deductible mortgage interest on line 13.

If you and at least one other person (other than your spouse if you file a joint return) were liable for and paid interest on the mortgage, and the other person received Form 1098, report your share of the interest on line 13. Attach a statement to your return showing the name and address of the person who received Form 1098. In the left margin next to line 13, write "See attached."

#### Line 14

You may deduct the cost of repairs made to keep your property in good working condition. Repairs generally do not add significant value to the property or extend its life. Examples of repairs are fixing a broken lock or painting a room. Improvements that increase the value of the property or extend its life, such as replacing a roof or renovating a kitchen, must be capitalized and depreciated (i.e., they cannot be deducted in full in the year they are paid or incurred). See the instructions for line 20.

#### Line 17

You may deduct the actual cost of ordinary and necessary telephone calls that are related to your rental activities or royalty income (e.g., calls to the renter). However, the base rate (including taxes and other charges) for local telephone service for the first telephone line into your residence is a personal expense and is not deductible.

#### Line 20

Depreciation is the annual deduction you must take to recover the cost or other basis of business or investment property having a useful life substantially beyond the tax year. Land is not depreciable.

Depreciation starts when you first use the property in your business or for the production of income. It ends when you take the property out of service, deduct all your depreciable cost or other basis, or no longer use the property in your business or for the production of income.

See the Instructions for Form 4562 to figure the amount of depreciation to enter on line 20. Be sure to fill in the "Totals" column.

You must complete and attach Form 4562 **only** if you are claiming:

• Depreciation on property first placed in service during 1999;

• Depreciation on listed property (defined in the Instructions for Form 4562), including a vehicle, regardless of the date it was placed in service; or

• A section 179 expense deduction or amortization of costs that began in 1999.

See Pub. 527 for more information on depreciation of residential rental property. See **Pub. 946** for a more comprehensive guide to depreciation.

If you own mineral property or an oil, gas, or geothermal well, you may be able to take a deduction for depletion. See Pub. 535 for details.

### Line 22

#### At-Risk Rules

Generally, you must complete **Form 6198** to figure your allowable loss if you have:

• A loss from an activity carried on as a trade or business or for the production of income, **and** 

• Amounts in the activity for which you are not at risk.

The at-risk rules generally limit the amount of loss (including loss on the disposition of assets) you can claim to the amount you could actually lose in the activity. However, the at-risk rules do not apply to losses from an activity of holding real property, if you acquired your interest in the activity before 1987 and the property was placed in service before 1987. The activity of holding mineral property does not qualify for this exception.

In most cases, you are **not** at risk for amounts such as:

• Nonrecourse loans used to finance the activity, to acquire property used in the activity, or to acquire your interest in the activity that are not secured by your own property (other than property used in the activity). However, there is an exception for certain nonrecourse financing borrowed by you in connection with holding real property. See **Qualified nonrecourse financing** below.

• Cash, property, or borrowed amounts used in the activity (or contributed to the activity, or used to acquire your interest in the activity) that are protected against loss by a guarantee, stop-loss agreement, or other similar arrangement (excluding casualty insurance and insurance against tort liability).

• Amounts borrowed for use in the activity from a person who has an interest in the activity (other than as a creditor) or who is related, under Internal Revenue Code section 465(b)(3), to a person (other than you) having such an interest. **Qualified nonrecourse financing** is treated as an amount at risk if it is secured by real property used in an activity of holding real property that is subject to the at-risk rules. Qualified nonrecourse financing is financing for which no one is personally liable for repayment and is:

• Borrowed by you in connection with holding real property,

• Not convertible from a debt obligation to an ownership interest, **and** 

• Loaned or guaranteed by any Federal, state, or local government, or borrowed by you from a **qualified person**.

A **qualified person** is a person who actively and regularly engages in the business of lending money, such as a bank or savings and loan association. A qualified person **cannot** be:

• Related to you (unless the nonrecourse financing obtained is commercially reasonable and on the same terms as loans involving unrelated persons), or

• The seller of the property (or a person related to the seller), or

• A person who receives a fee due to your investment in real property (or a person related to that person).

If you have amounts for which you are not at risk, use Form 6198 to determine the amount of your deductible loss. Enter that amount in the appropriate column of Schedule E, line 22. In the space to the left of line 22, write "Form 6198." Attach Form 6198 to your return.

#### Line 23

**Note. Do not** complete line 23 if the amount on line 22 is from royalty properties.

If you have a rental real estate loss from a passive activity (defined later), the amount of loss you can deduct may be limited by the passive activity loss rules. You may need to complete **Form 8582** to figure the amount of loss, if any, to enter on line 23.

If your rental real estate loss is not from a passive activity **OR** you meet the following exception, you do not have to complete Form 8582. Enter the loss from line 22 on line 23.

**Exception for Certain Rental Real Estate Activities.** If you meet **ALL THREE** of the following conditions, your rental real estate losses are not limited by the passive activity loss rules. If you **do not** meet **ALL THREE** of these conditions, see the Instructions for Form 8582 to find out if you must complete and attach Form 8582.

**1.** Rental real estate activities are your only passive activities.

**2.** You do not have any prior year unallowed losses from any passive activities.

**3.** All of the following apply if you have an overall net loss from these activities:

• You actively participated (defined later) in all of the rental real estate activities; and

• If married filing separately, you lived apart from your spouse all year; and

• Your overall net loss from these activities is \$25,000 or less (\$12,500 or less if married filing separately); **and** 

• You have no current or prior year unallowed credits from passive activities; and

• Your modified adjusted gross income (defined later) is \$100,000 or less (\$50,000 or less if married filing separately).

Active Participation. You can meet the active participation requirement without regular, continuous, and substantial involvement in real estate activities. But you must have participated in making management decisions or arranging for others to provide services (such as repairs) in a significant and bona fide sense. Such management decisions include:

• Approving new tenants.

• Deciding on rental terms.

• Approving capital or repair expenditures.

• Other similar decisions.

You are not considered to actively participate if, at any time during the tax year, your interest (including your spouse's interest) in the activity was less than 10% by value of all interests in the activity.

**Modified Adjusted Gross Income.** This is your adjusted gross income from Form 1040, line 33, without taking into account:

• Any passive activity loss.

• Rental real estate losses allowed under the exception for real estate professionals (explained on this page).

• Taxable social security or equivalent railroad retirement benefits.

• Deductible contributions to an IRA or certain other qualified retirement plans under Internal Revenue Code section 219.

• The student loan interest deduction.

• The deduction for one-half of self-employment tax.

• The exclusion of amounts received under an employer's adoption assistance program.

However, if you file **Form 8815**, include in your modified adjusted gross income the savings bond interest excluded on line 14 of that form.

#### Passive Activity Loss Rules

The passive activity loss rules may limit the amount of losses you can deduct. These rules apply to losses in Parts I, II, and III, and line 39 of Schedule E.

Losses from passive activities may be subject first to the at-risk rules. Losses deductible under the at-risk rules are then subject to the passive activity loss rules.

You generally can deduct losses from passive activities only to the extent of income from passive activities. An exception applies to certain rental real estate activities (as previously explained).

**Passive Activity.** A passive activity is any business activity in which you **do not** materially participate and any rental activity, except as provided on this page. If you are a limited partner, you generally are not treated as having materially participated in the partnership's activities for the year.

The rental of real or personal property is generally a rental activity under the passive activity loss rules, but exceptions apply. If your rental of property is not treated as a rental activity, you must determine whether it is a trade or business activity, and if so, whether you materially participated in the activity for the tax year.

See the Instructions for Form 8582 to determine whether you materially participated in the activity and for the definition of "rental activity."

See **Pub. 925** for special rules that apply to rentals of:

• Substantially nondepreciable property.

• Property incidental to development activities.

• Property to activities in which you materially participate.

**Exception for Real Estate Professionals.** If you were a real estate professional in 1999, any rental real estate activity in which you materially participated is not a passive activity. You were a **real estate professional** only if you met **both** of the following conditions:

1. More than half of the personal services you performed in trades or businesses were performed in real property trades or businesses in which you materially participated, and

**2.** You performed more than 750 hours of services in real property trades or businesses in which you materially participated.

For purposes of this rule, each interest in rental real estate is a separate activity, unless you elect to treat all your interests in rental real estate as one activity. To make this election, attach a statement to your original tax return that declares you are a qualifying taxpayer for the year and you are making the election under Internal Revenue Code section 469(c)(7)(A). The election applies for the year made and all later years in which you are a real estate professional. You may revoke the election only if your facts and circumstances materially change.

If you are married filing jointly, either you or your spouse must separately meet both of the above conditions, without taking into account services performed by the other spouse.

A real property trade or business is any real property development, redevelopment, construction, reconstruction, acquisition, conversion, rental, operation, management, leasing, or brokerage trade or business. Services you performed as an employee are not treated as performed in a real property trade or business unless you owned more than 5% of the stock (or more than 5% of the capital or profits interest) in the employer.

If you were a real estate professional for 1999, complete line 42 on page 2 of Schedule E.

**Other Exceptions.** The rental of your home that you also used for personal purposes is not a passive activity. See the instructions for line 2.

A working interest in an oil or gas well that you hold directly or through an entity that does not limit your liability is not a passive activity even if you do not materially participate.

Royalty income not derived in the ordinary course of a trade or business reported on Schedule E generally is not considered income from a passive activity.

For more details on passive activities, see the Instructions for Form 8582 and Pub. 925.

### Parts II and III

If you need more space in Part II or III to list your income or losses, attach a continuation sheet using the same format as shown in Part II or III. However, be sure to complete the "Totals" columns for lines 28a and 28b, or lines 33a and 33b, as appropriate. If you also completed Part I on more than one Schedule E, use the same Schedule E on which you entered the combined totals in Part I.

**Tax Shelter Registration Number.** Complete and attach **Form 8271** if you are reporting any deduction, loss, credit, other tax benefit, or income from an interest purchased or otherwise acquired in a tax shelter.

Form 8271 is used to report the name, tax shelter registration number, and identifying number of the tax shelter. There is a \$250 penalty if you do not report the registration number of the tax shelter on your tax return. Tax Preference Items. If you are a partner, a shareholder in an S corporation, or a beneficiary of an estate or trust, you must take into account your share of preferences and adjustments from these entities for the alternative minimum tax on Form 6251 or Schedule I of Form 1041.

### Part II

#### Income or Loss From Partnerships and S Corporations

If you are a member of a partnership or joint venture or a shareholder in an S corporation, use Part II to report your share of the partnership or S corporation income (even if not received) or loss.

You should receive a **Schedule K-1** from the partnership or the S corporation. You should also receive a copy of the Partner's or Shareholder's Instructions for Schedule K-1. Your copy of Schedule K-1 and its instructions will tell you where on your return to report your share of the items. If you did not receive these instructions with your Schedule K-1, see page 7 of the Form 1040 instructions for how to get a copy. **Do not** attach Schedules K-1 to your return. Keep them for your records.

If you are treating items on your tax return differently from the way the partnership or S corporation reported them on its return, you may have to file **Form 8082.** 

#### **Special Rules Apply That Limit Losses.** Please note the following:

• If you have a current year loss, or a prior year unallowed loss, from a partnership or an S corporation, see **At-Risk Rules** and **Passive Activity Loss Rules** on pages E-3 and E-4.

Partners and S corporation shareholders should get a separate statement of income, expenses, deductions, and credits for each activity engaged in by the partnership and S corporation. If you are subject to the atrisk rules for any activity, use Form 6198 to figure the amount of any deductible loss. If the activity is nonpassive, enter any deductible loss from Form 6198 on the appropriate line in Part II, column (i), of Schedule E.

• If you have a passive activity loss, you generally need to complete Form 8582 to figure the amount of the allowable loss to enter in Part II, column (g), for that activity. But if you are a **general** partner or an S corporation shareholder reporting your share of a partnership or an S corporation loss from a rental real estate activity, **and** you meet **ALL THREE** of the conditions listed in the instructions for line 23, you do not

have to complete Form 8582. Instead, enter your allowable loss in Part II, column (g).

If you have passive activity income, complete Part II, column (h), for that activity.

If you have nonpassive income or losses, complete Part II, columns (i) through (k), as appropriate.

#### Partnerships

See the Schedule K-1 instructions before entering on your return other partnership items from a passive activity or income or loss from any publicly traded partnership.

If you have other partnership items, such as depletion, from a nonpassive activity, show each item on a separate line in Part II. You may deduct unreimbursed ordinary and necessary expenses you paid on behalf of the partnership if you were required to pay these expenses under the partnership agreement. Enter deductible **unreimbursed partnership expenses** from nonpassive activities on a separate line in Part II, column (i). However, enter on Schedule A any unreimbursed partnership expenses deductible as itemized deductions.

Report allowable interest expense paid or incurred from debt-financed acquisitions in Part II or on Schedule A depending on the type of expenditure to which the interest is allocated. See Pub. 535 for details.

If you claimed a credit for Federal tax on gasoline or other fuels on your 1998 Form 1040 based on information received from the partnership, enter as income in column (h) or column (k), whichever applies, the amount of the credit claimed in 1998.

If you have losses or deductions from a prior year that you could not deduct because of the at-risk or basis rules, and the amounts are now deductible, do not combine the prior year amounts with any current year amounts to arrive at a net figure to report on Schedule E. Instead, report the prior year amounts and the current year amounts on separate lines of Schedule E.

Part or all of your share of partnership income or loss from the operation of the business may be considered net earnings from self-employment that must be reported on **Schedule SE.** Enter the amount from Schedule K-1 (Form 1065), line 15a, on Schedule SE, after you reduce this amount by any allowable expenses attributable to that income.

**Contributions of Property to Foreign Partnerships.** If you are a U.S. person who contributed property after August 5, 1997, to a foreign partnership in exchange for a partnership interest, you may have to file **Form 8865** if:

• Immediately after the contribution, you owned, directly or indirectly, at least a 10% interest in the partnership, **or** 

• The fair market value of the property you contributed to the partnership in exchange for a partnership interest, when added to other contributions of property you made to the partnership during the preceding 12-month period, exceeds \$100,000.

Also, you may have to file Form 8865 to report certain dispositions by a foreign partnership of property you previously contributed to that partnership if you were a partner at the time of the disposition. For more details, including penalties that may apply, see Form 8865 and its separate instructions.

#### S Corporations

If you are a shareholder in an S corporation, your share of the corporation's aggregate losses and deductions (combined income, losses, and deductions) is limited to the adjusted basis of your corporate stock and any debt the corporation owes you. Any loss or deduction not allowed this year because of the basis limitation may be carried forward and deducted in a later year subject to the basis limitation for that year.

If you are claiming a deduction for your share of an aggregate loss, attach to your return a computation of the adjusted basis of your corporate stock and of any debt the corporation owes you. See the Schedule K-1 instructions for more information.

After applying the basis limitation, the deductible amount of your aggregate losses and deductions may be further reduced by the at-risk rules and the passive activity loss rules explained earlier.

If you have losses or deductions from a prior year that you could not deduct because of the basis or at-risk limitations, and the amounts are now deductible, **do not** combine the prior year amounts with any current year amounts to arrive at a net figure to report on Schedule E. Instead, report the prior year amounts and the current year amounts on separate lines of Schedule E.

Distributions of prior year accumulated earnings and profits of S corporations are dividends and are reported on Form 1040, line 9.

Interest expense relating to the acquisition of shares in an S corporation may be fully deductible on Schedule E. For details, see Pub. 535.

Your share of the net income of an S corporation is NOT subject to self-employment tax.

### Part III

#### Income or Loss From Estates and Trusts

If you are a beneficiary of an estate or trust, use Part III to report your part of the income

(even if not received) or loss. You should receive a **Schedule K-1** (Form 1041) from the fiduciary. Your copy of Schedule K-1 and its instructions will tell you where on your return to report the items from Schedule K-1. **Do not** attach Schedule K-1 to your return. Keep it for your records.

If you are treating items on your tax return differently from the way the estate or trust reported them on its return, you may have to file Form 8082.

If you have estimated taxes credited to you from a trust (Schedule K-1, line 14a), write "ES payment claimed" and the amount on the dotted line next to line 36. **Do not** include this amount in the total on line 36. Instead, enter the amount on Form 1040, line 58.

A U.S. person who transferred property to a foreign trust may have to report the income received by the trust as a result of the transferred property if, during 1999, the trust had a U.S. beneficiary. For details, see **Form 3520.** 

### Part IV

#### Income or Loss From Real Estate Mortgage Investment Conduits (REMICs)

If you are the holder of a residual interest in a real estate mortgage investment conduit (REMIC), use Part IV to report your total share of the REMIC's taxable income or loss for each quarter included in your tax year. You should receive **Schedule Q** (Form 1066) and instructions from the REMIC for each quarter. **Do not** attach Schedules Q to your return. Keep them for your records.

If you are treating REMIC items on your tax return differently from the way the REMIC reported them on its return, you may have to file Form 8082.

If you are the holder of a residual interest in more than one REMIC, attach a continuation sheet using the same format as in Part IV. Enter the totals of columns (d) and (e) on line 38 of Schedule E. If you also completed Part I on more than one Schedule E, use the same Schedule E on which you entered the combined totals in Part I.

REMIC income or loss is not income or loss from a passive activity.

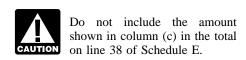
**Note.** If you are the holder of a regular interest in a REMIC, do not use Schedule E to report the income you received. Instead, report it on Form 1040, line 8a.

**Column (c).** Report the total of the amounts shown on Schedule(s) Q, line 2c. This is the **smallest** amount you are allowed to report

as your taxable income (Form 1040, line 39). It is also the **smallest** amount you are allowed to report as your alternative minimum taxable income (AMTI) (Form 6251, line 21).

If the amount in column (c) is larger than your taxable income would otherwise be, enter the amount from column (c) on Form 1040, line 39. Similarly, if the amount in column (c) is larger than your AMTI would otherwise be, enter the amount from column (c) on Form 6251, line 21. Write "Sch. Q" on the dotted line to the left of this amount on Forms 1040 and 6251.

**Note.** These rules also apply to estates and trusts that hold a residual interest in a REMIC. Be sure to make the appropriate entries on the comparable lines on Form 1041.



**Column (e).** Report the total of the amounts shown on Schedule(s) Q, line 3b. If you itemize your deductions on Schedule A, include this amount on line 22.

Part V Summary

#### Line 41

You will not be charged a penalty for underpayment of estimated tax if:

**1.** Your gross farming or fishing income for 1998 or 1999 is at least two-thirds of your gross income, and

**2.** You file your 1999 tax return and pay the tax due by March 1, 2000.

### 1999 Instructions for Schedule F, Profit or Loss From Farming

### **General Instructions**

#### Other Schedules and Forms You May Have To File

**Schedule E** to report rental income from pastureland that is based on a flat charge. Report this income in Part I of Schedule E. But report on line 10 of Schedule F pasture income received from taking care of someone else's livestock.

**Schedule J** to figure your tax by averaging your farm income over the previous 3 years. Doing so may reduce your tax.

**Schedule SE** to pay self-employment tax on income from any trade or business, including farming.

**Form 4562** to claim depreciation on assets placed in service in 1999, to claim amortization that began in 1999, or to report information on vehicles and other listed property.

**Form 4684** to report a casualty or theft gain or loss involving farm business property including livestock held for draft, breeding, sport, or dairy purposes.

See Pub. 225 for more information on how to report various farm losses, such as losses due to death of livestock or damage to crops or other farm property.

**Form 4797** to report sales, exchanges, or involuntary conversions (other than from a casualty or theft) of certain farm property. Also, use this form to report sales of livestock held for draft, breeding, sport, or dairy purposes.

**Form 4835** to report rental income based on farm production or crop shares if you did not materially participate (for selfemployment tax purposes) in the management or operation of the farm. This income is not subject to self-employment tax. See Pub. 225.

Form 8824 to report like-kind exchanges.

Use Schedule F (Form 1040) to report farm income and expenses. File it with Form 1040, 1041, 1065, or 1065-B.

This activity may subject you to state and local taxes and other requirements such as business licenses and fees. Check with your state and local governments for more information.

Additional Information. Pub. 225 has samples of filled-in forms and schedules, and lists important dates that apply to farmers.

#### Heavy Highway Vehicle Use Tax

If you use certain highway trucks, trucktrailers, tractor-trailers, or buses in your trade or business, you may have to pay a Federal highway motor vehicle use tax. See **Form 2290** to find out if you owe this tax.

#### Information Returns

You may have to file information returns for wages paid to employees, certain payments of fees and other nonemployee compensation, interest, rents, royalties, annuities, and pensions. You may also have to file an information return if you sold \$5,000 or more of consumer products to a person on a buysell, deposit-commission, or other similar basis for resale. For more information, see the 1999 Instructions for Forms 1099, 1098, 5498, and W-2G.

If you received cash of more than \$10,000 in one or more related transactions in your farming business, you may have to file **Form 8300.** For details, see **Pub. 1544.** 

#### **Estimated Tax**

If you had to make estimated tax payments in 1999 and you underpaid your estimated tax, you will not be charged a penalty if **both** of the following apply:

**1.** Your gross farming or fishing income for 1998 or 1999 is at least two-thirds of your gross income, **and** 

**2.** You file your 1999 tax return and pay the tax due by March 1, 2000.

For more details, see Pub. 225.

### **Specific Instructions**

# Filers of Forms 1041, 1065, and 1065-B

**Do not** complete the block labeled "Social security number (SSN)." Instead, enter your employer identification number (EIN) on line D.

### Lines A and B

On line A, enter your principal crop or activity for the current year.

On line B, enter one of the 14 principal agricultural activity codes listed in Part IV on page 2 of Schedule F. Select the code that best describes the source of most of your income.

### Line C

Under the **cash method**, include all income in the year you actually get it. Generally, deduct expenses when you pay them. If you use the cash method, check the box labeled "Cash." Complete Parts I and II of Schedule F.

Under the **accrual method**, include income in the year you earn it. It does not matter when you get it. Deduct expenses when you incur them. If you use the accrual method, check the box labeled "Accrual." Complete Parts II, III, and line 11 of Schedule F.

Other rules apply that determine the timing of deductions based on economic performance. See **Pub. 538** for details.

**Farming syndicates** cannot use the cash method of accounting. A farming syndicate may be a partnership, any other noncorporate group, or an S corporation **if:** 

**1.** The interests in the business have ever been for sale in a way that would require registration with any Federal or state agency, or

2. More than 35% of the loss during any tax year is shared by limited partners or limited entrepreneurs. A **limited partner** is one who can lose only the amount invested or required to be invested in the partnership. A **limited entrepreneur** is a person who does not take any active part in managing the business.

#### Line D

You need an employer identification number (EIN) only if you had a Keogh plan or were required to file an employment, excise, estate, trust, partnership, or alcohol, tobacco, and firearms tax return. If you need an EIN, file **Form SS-4**.

If you do not have an EIN, leave line D blank. **Do not** enter your SSN.

#### Line E

**Material Participation.** For the definition of material participation for purposes of the passive activity rules, see the instructions for **Schedule C** (Form 1040), line G, on page C-2.

If you meet any of the material participation tests described in the line G instructions for Schedule C, check the "Yes" box.

If you are a retired or disabled farmer, you are treated as materially participating in a farming business if you materially participated 5 of the 8 years preceding your retirement or disability. Also, a surviving spouse is treated as materially participating in a farming activity if the real property used for farming meets the estate tax rules for special valuation of farm property passed from a qualifying decedent, and the surviving spouse actively manages the farm.

Check the "No" box if you did not materially participate. If you checked "No" and you have a loss from this business, see **Limit on Losses** below. If you have a profit from this business activity but have current year losses from other passive activities or prior year unallowed passive activity losses, see the instructions for **Form 8582.** 

**Limit on Losses.** If you checked the "No" box on line E and you have a loss from this business, you may have to use Form 8582 to figure your allowable loss, if any, to enter on Schedule F, line 36. Generally, you can deduct losses from passive activities only to the extent of income from passive activities.

For more details, see Pub. 925.

### Part I. Farm Income—Cash Method

In Part I, show income received for items listed on lines 1 through 10. Generally, count both the cash actually or constructively received and the fair market value of goods or other property received for these items. Income is constructively received when it is credited to your account or set aside for you to use. However, farm production flexibility contract payments received under the Federal Agriculture Improvement and Reform Act of 1996 are required to be included in income only in the year of actual receipt.

If you ran the farm yourself and received rents based on farm production or crop shares, report these rents as income on line 4.

#### Sales of Livestock Because of Weather-Related Conditions

If you sold livestock because of drought, flood, or other weather-related conditions, you can elect to report the income from the sale in the year after the year of sale if **all** of the following apply:

• Your main business is farming.

• You can show that you sold the livestock only because of weather-related conditions.

• Your area qualified for Federal aid.

#### Forms 1099 or CCC-1099-G

If you received Forms 1099 or CCC-1099-G showing amounts paid to you, first determine if the amounts are to be included with farm income. Then, use the following chart to determine where to report the income on Schedule F. Include the Form 1099 or CCC-1099-G amounts with any other income reported on that line.

Information return	Where to report
Form 1099-PATR	. Line 5a
Form 1099-A	. Line 7b
Form 1099-MISC (for crop insurance)	. Line 8a
Forms 1099-G or CCC-1099-G (for disaster payments)	. Line 8a
Forms 1099-G or CCC-1099-G (for other agricultural program payments)	. Line 6a

You may also receive **Form 1099-MISC** for other types of income. In this case, report it on whichever line best describes the income. For example, if you received a Form 1099-MISC for custom farming work, include this amount on line 9, "Custom hire (machine work) income."

#### Lines 1 and 2

On line 1, show amounts received from sales of livestock and other items bought for resale. On line 2, show the cost or other basis of the livestock and other items you actually sold.

#### Line 4

Show amounts received from sales of livestock, produce, grains, and other products you raised.

#### Lines 5a and 5b

If you received distributions from a cooperative in 1999, you should receive **Form 1099-PATR.** On line 5a, show your total distributions from cooperatives. This includes patronage dividends, nonpatronage distributions, per-unit retain allocations, and redemption of nonqualified notices and perunit retain allocations.

Show patronage dividends (distributions) received in cash, and the dollar amount of qualified written notices of allocation. If you received property as patronage dividends, report the fair market value of the property as income. Include cash advances received from a marketing cooperative. If you received per-unit retains in cash, show the amount of cash. If you received qualified per-unit retain certificates, show the stated dollar amount of the certificate.

Do not include as income on line 5b patronage dividends from buying personal or family items, capital assets, or depreciable assets. Enter these amounts on line 5a only. If you do not report patronage dividends from these items as income, you must subtract the amount of the dividend from the cost or other basis of these items.

#### Lines 6a and 6b

Enter on line 6a the TOTAL of the following amounts:

• Price support payments.

• Market gain from the repayment of a secured Commodity Credit Corporation (CCC) loan for less than the original loan amount.

- Diversion payments.
- Cost-share payments (sight drafts).

• Payments in the form of materials (such as fertilizer or lime) or services (such as grading or building dams).

These amounts are government payments you received, usually reported to you on **Form 1099-G.** You may also receive Form CCC-1099-G from the Department of Agriculture showing the amounts and types of payments made to you.

On line 6b, report only the taxable amount. For example, do not report the market gain shown on Form CCC-1099-G on line 6b if you elected to report CCC loan proceeds as income in the year received (see **Lines 7a Through 7c** below). No gain results from redemption of the commodity because you previously reported the CCC loan proceeds as income. You are treated as repurchasing the commodity for the amount of the loan repayment. However, if you did not report the CCC loan proceeds under the election, you must report the market gain on line 6b.

#### Lines 7a Through 7c

**Commodity Credit Corporation Loans.** Generally, you do not report CCC loan proceeds as income. However, if you pledge part or all of your production to secure a CCC loan, you may elect to report the loan proceeds as income in the year you receive them, instead of the year you sell the crop. If you make this election (or made the election in a prior year), report loan proceeds you received in 1999 on line 7a. Attach a statement to your return showing the details of the loan(s).

**Forfeited CCC Loans.** Include the full amount forfeited on line 7b, even if you reported the loan proceeds as income.

If you **did not** elect to report the loan proceeds as income, also include the forfeited amount on line 7c.

If you did elect to report the loan proceeds as income, you generally will not have an entry on line 7c. But if the amount forfeited is different from your basis in the commodity, you may have an entry on line 7c.

For more information on the tax consequences of electing to report CCC loan proceeds as income or forfeiting CCC loans, see Pub. 225.

#### Lines 8a Through 8d

In general, you must report crop insurance proceeds in the year you receive them. Federal crop disaster payments are treated as crop insurance proceeds. However, if 1999 was the year of damage, you may elect to include certain proceeds in income for 2000. To make this election, check the box on line 8c and attach a statement to your return. See Pub. 225 for a description of the proceeds for which an election may be made and for what you must include in your statement.

Generally, if you elect to defer any eligible crop insurance proceeds, you must defer all such crop insurance proceeds (including Federal disaster payments). Enter on line 8a the TOTAL crop insurance proceeds you received in 1999, even if you elect to include them in income for 2000.

Enter on line 8b the taxable amount of the proceeds you received in 1999. Do not include proceeds you elect to include in income for 2000.

Enter on line 8d the amount, if any, of crop insurance proceeds you received in 1998 and elected to include in income for 1999.

#### Line 9

Enter on this line the income you received for custom hire (machine work).

#### Line 10

Use this line to report income not shown on lines 1 through 9. For example, include the following income items on line 10:

• Illegal Federal irrigation subsidies. See Pub. 225.

• Bartering income.

• Income from discharge of indebtedness. Generally, if a debt is canceled or forgiven, you must include the canceled amount in income. If a Federal agency, financial institution, or credit union canceled or forgave a debt you owed of \$600 or more, it should send you a **Form 1099-C**, or similar statement, by January 31, 2000, showing the amount of debt canceled in 1999. However, certain solvent farmers may exclude discharged qualified farm indebtedness from income. For information on whether you must include any discharge of indebtedness in income, see Pub. 225.

• State gasoline or fuel tax refund you got in 1999.

• The amount of credit for Federal tax paid on fuels claimed on your 1998 Form 1040.

• The amount of credit for alcohol used as a fuel that was entered on Form 6478.

• Any recapture of excess depreciation, including any section 179 expense deduction, if the business use percentage of any listed property decreased to 50% or less in 1999. Use **Form 4797** to figure the recapture. See the instructions for Schedule C (Form 1040), line 13, on page C-3 for the definition of listed property.

• The inclusion amount on leased listed property (other than vehicles) when the business use percentage drops to 50% or less. See **Pub. 946** to figure the amount.

• Any recapture of the deduction for clean-fuel vehicles used in your business and clean-fuel vehicle refueling property.

For details on how to figure recapture, see **Pub. 535.** 

• The gain or loss on the sale of commodity futures contracts if the contracts were made to protect you from price changes. These are a form of business insurance and are considered hedges. If you had a loss in a closed futures contract, enclose it in parentheses.



For property acquired and hedging positions established, you must clearly identify on your books and records both the hedg-

ing transaction and the item(s) or aggregate risk that is being hedged.

Purchase or sales contracts are not true hedges if they offset losses that already occurred. If you bought or sold commodity futures with the hope of making a profit due to favorable price changes, do not report the profit or loss on this line. Report it on **Form 6781.** 

### Part II. Farm Expenses

Do not deduct:

• Personal or living expenses (such as taxes, insurance, or repairs on your home) that do not produce farm income.

• Expenses of raising anything you or your family used.

• The value of animals you raised that died.

- Inventory losses.
- Personal losses.

If you were repaid for any part of an expense, you must subtract the amount you were repaid from the deduction.

**Capitalizing Costs of Property.** If you produced real or tangible personal property or acquired property for resale, certain expenses must be included in inventory costs or capitalized. These expenses include the direct costs of the property and the share of any indirect costs allocable to that property. However, these rules generally do not apply to:

1. Expenses of raising animals,

**2.** Expenses of producing any plant that has a preproductive period of 2 years or less, or

**3.** Expenses of replanting certain crops if they were lost or damaged by reason of freezing temperatures, disease, drought, pests, or casualty.

**Note.** Exceptions **1** and **2** above do not apply to tax shelters, farm syndicates, or partnerships required to use the accrual method of

accounting under Internal Revenue Code section 447 or 448.

But you may be able to deduct rather than capitalize the expenses of producing a plant with a preproductive period of more than 2 years. See **Election To Deduct Certain Preproductive Period Expenses** on this page.

Do not reduce your deductions on lines 12 through 34e by the preproductive period expenses you are required to capitalize. Instead, enter the total amount capitalized in parentheses on line 34f. See **Preproductive Period Expenses** on page F-6 for more details.

If you revoked an election made before 1989 to deduct preproductive period expenses for animals, you must continue to apply the alternative depreciation rules to property placed in service while your election was in effect. Also, the expenses you previously chose to deduct will have to be recaptured as ordinary income when you dispose of the animals.

Election To Deduct Certain Preproductive Period Expenses. If the preproductive period of any plant you produce is more than 2 years, you may choose to currently deduct the expenses rather than capitalize them. But you may not make this election for the costs of planting or growing citrus or almond groves that are incurred before the end of the 4th tax year beginning with the tax year you planted them in their permanent grove. By deducting the preproductive period expenses for which you may make this election, you are treated as having made the election.

**Note.** In the case of a partnership or S corporation, the election must be made by the partner or shareholder. This election may not be made by tax shelters, farm syndicates, or partners in partnerships required to use the accrual method of accounting under Internal Revenue Code section 447 or 448.

If you make the election to deduct preproductive expenses for plants, any gain you realize when disposing of the plants is ordinary income up to the amount of the preproductive expenses you deducted. Also, the alternative depreciation rules apply to property placed in service in any tax year your election is in effect. Unless you obtain the consent of the IRS, you must make this election for the first tax year in which you engage in a farming business involving the production of property subject to the capitalization rules. You may not revoke this election without the consent of the IRS.

For more information, see Pub. 225.

**Prepaid Farm Supplies.** Generally, if you use the cash method of accounting and your

prepaid farm supplies are more than 50% of your other deductible farm expenses, your deduction for those supplies may be limited. Prepaid farm supplies include expenses for feed, seed, fertilizer, and similar farm supplies not used or consumed during the year. They also include the cost of poultry that would be allowable as a deduction in a later tax year if you were to (**a**) capitalize the cost of poultry bought for use in your farm business and deduct it ratably over the lesser of 12 months or the useful life of the poultry and (**b**) deduct the cost of poultry bought for resale in the year you sell or otherwise dispose of it.

If the limit applies, you can deduct prepaid farm supplies that do not exceed 50% of your other deductible farm expenses in the year of payment. You can deduct the excess only in the year you use or consume the supplies (other than poultry, which is deductible as explained above). For exceptions and more details on these rules, see Pub. 225.

#### Line 12

You can deduct the actual expenses of running your car or truck, or take the standard mileage rate. You **must** use actual expenses if you used your vehicle for hire or you used more than one vehicle simultaneously in your business (such as in fleet operations). You cannot use actual expenses for a leased vehicle if you previously used the standard mileage rate for that vehicle.

You can use the standard mileage rate for 1999 **only** if:

• You owned the vehicle and use the standard mileage rate for the first year you placed the vehicle in service, or

• You leased the vehicle and are using the standard mileage rate for the entire lease period (except the period, if any, before 1998).

If you deduct actual expenses:

• Include on line 12 the business portion of expenses for gasoline, oil, repairs, insurance, tires, license plates, etc., and

• Show depreciation on line 16 and rent or lease payments on line 26a.

If you choose to take the standard mileage rate, you **cannot** deduct depreciation, rent or lease payments, or your actual operating expenses. To take the standard mileage rate, multiply the number of business miles driven:

• Before April 1, 1999, by 32.5 cents, and

• After March 31, 1999, by 31 cents.

Add to this amount your parking fees and tolls, and enter the total on line 12.

If you claim any car or truck expenses (actual or the standard mileage rate), you

must provide the information requested in Part V of Form 4562. Be sure to attach Form 4562 to your return.

For more details, see Pub. 463.

#### Line 14

Deductible soil and water conservation expenses generally are those that are paid to conserve soil and water or to prevent erosion of land used for farming. These expenses include (but are not limited to) the cost of leveling, grading and terracing, contour furrowing, the construction, control, and protection of diversion channels, drainage ditches, earthen dams, watercourses, outlets and ponds, the eradication of brush, and the planting of windbreaks.

These expenses can be deducted only if they are consistent with a conservation plan approved by the Natural Resources Conservation Service (NRCS) of the Department of Agriculture for the area in which your land is located. If no plan exists, the expenses must be consistent with a plan of a comparable state agency. You cannot deduct the expenses if they were paid or incurred for land used in farming in a foreign country.

Do not deduct expenses you pay or incur to drain or fill wetlands, to prepare land for center pivot irrigation systems, or to clear land.

The amount you deduct may not exceed 25% of your gross income from farming (excluding certain gains from selling assets such as farm machinery and land). If your conservation expenses are more than the limit, the excess may be carried forward and deducted in later tax years. However, the amount deductible for any 1 year may not exceed the 25% gross income limit for that year.

For more details, see Pub. 225.

#### Line 15

Enter amounts paid for custom hire or machine work (the machine operator furnished the equipment). Do not include amounts paid for rental or lease of equipment that you operated yourself. You should report those amounts on line 26a.

#### Line 16

You can deduct depreciation of buildings, improvements, cars and trucks, machinery, and other farm equipment of a permanent nature.

Do not deduct depreciation on your home, furniture or other personal items, land, livestock you bought or raised for resale, or other property in your inventory.

You may also choose under Internal Revenue Code section 179 to expense a portion of the cost of certain tangible property you bought in 1999 for use in your business.

For more details, including when you must complete and attach Form 4562, see the instructions for Schedule C (Form 1040), line 13, on page C-3.

#### Line 17

Deduct contributions to employee benefit programs that are not an incidental part of a pension or profit-sharing plan included on line 25. Examples are accident and health plans, group-term life insurance, and dependent care assistance programs.

Do not include on line 17 any contributions you made on your behalf as a selfemployed person to an accident and health plan or for group-term life insurance. You may be able to deduct on Form 1040, line 28, part of the amount you paid for health insurance on behalf of yourself, your spouse, and dependents even if you do not itemize your deductions. See page 28 of the Form 1040 instructions for more details.

#### Line 18

Generally, you cannot currently deduct expenses for feed to be consumed by your livestock in a later tax year. See Prepaid Farm Supplies on page F-4.

#### Line 20

Do not include the cost of transportation incurred in purchasing livestock held for resale as freight paid. Instead, add these costs to the cost of the livestock, and deduct them when the livestock is sold.

#### Line 22

Deduct on this line premiums paid for farm business insurance. Deduct on line 17 amounts paid for employee accident and health insurance.

Amounts credited to a reserve for selfinsurance or premiums paid for a policy that pays for your lost earnings due to sickness or disability are not deductible.

#### Lines 23a and 23b

Interest Allocation Rules. The tax treatment of interest expense differs depending on its type. For example, home mortgage interest and investment interest are treated differently. "Interest allocation" rules require you to allocate (classify) your interest expense so it is deducted on the correct line of your return and gets the right tax treatment. These rules could affect how much interest you are allowed to deduct on Schedule F.

Generally, you allocate interest expense by tracing how the proceeds of the loan are used. See Pub. 535 for details.

If you paid interest on a debt secured by your main home and any of the proceeds from that debt were used in your farming business, see Pub. 535 to figure the amount that is deductible on Schedule F.

If you have a mortgage on real property used in your farming business (other than your main home), enter on line 23a the interest you paid for 1999 to banks or other financial institutions for which you received a Form 1098.

If you did not receive a Form 1098 from the recipient, report your mortgage interest on line 23b.

If you paid more mortgage interest than is shown on Form 1098 or similar statement, see Pub. 535 to find out if you can deduct the additional interest. If you can, enter the amount on line 23a. Attach a statement to your return explaining the difference and write "See attached" in the left margin next to line 23a.

If you and at least one other person (other than your spouse if you file a joint return) were liable for and paid interest on the mortgage and the other person received the Form 1098, report your share of the interest on line 23b. Attach a statement to your return showing the name and address of the person who received the Form 1098. In the left margin next to line 23b, write "See attached."

On line 23b, enter the interest on other loans related to this farm. Do not deduct interest you prepaid in 1999 for later years; include only the part that applies to 1999.

#### Line 24

Enter the amounts you paid for farm labor. Do not include amounts paid to yourself. Reduce your deduction by the current year credits claimed on:

• Form 5884, Work Opportunity Credit.

• Form 8844, Empowerment Zone Employment Credit.

• Form 8845, Indian Employment Credit.

• Form 8861, Welfare-to-Work Credit.

Count the cost of boarding farm labor but not the value of any products they used from the farm. Count only what you paid household help to care for farm laborers.



If you provided taxable fringe benefits to your employees, such as personal use of a car, do not include in farm labor the amounts you depreciated or deducted elsewhere.

#### Line 25

Enter your deduction for contributions to employee pension, profit-sharing, or annuity plans. If the plan included you as a selfemployed person, see the instructions for Schedule C (Form 1040), line 19, on page C-4.

#### Lines 26a and 26b

If you rented or leased vehicles, machinery, or equipment, enter on line 26a the business portion of your rental cost. But if you leased a vehicle for a term of 30 days or more, you may have to reduce your deduction by an inclusion amount. For details, see the instructions for Schedule C (Form 1040), lines 20a and 20b, on page C-4.

Enter on line 26b amounts paid to rent or lease other property such as pasture or farm land.

#### Line 27

Enter amounts you paid for repairs and maintenance of farm buildings, machinery, and equipment. You can also include what you paid for tools of short life or minimal cost, such as shovels and rakes.

Do not deduct repairs or maintenance on your home.

#### Line 31

You may deduct the following taxes on this line:

• Real estate and personal property taxes on farm business assets.

 Social security and Medicare taxes you paid to match what you are required to withhold from farm employees' wages and any Federal unemployment tax paid.

Federal highway use tax.

Do not deduct on this line:

 Federal income taxes including your self-employment tax. However, you may deduct one-half of your self-employment tax on Form 1040, line 27.

• Estate and gift taxes.

• Taxes assessed for improvements, such as paving and sewers.

• Taxes on your home or personal use property.

• State and local sales taxes on property purchased for use in your farm business. Instead, treat these taxes as part of the cost of the property.

• Other taxes not related to the farm business.

#### Line 32

Enter amounts you paid for gas, electricity, water, etc., for business use on the farm. Do not include personal utilities.

You cannot deduct the base rate (including taxes) of the first telephone line into your residence, even if you use it for business. See the instructions for Schedule C (Form 1040), line 25, on page C-5.

#### Lines 34a Through 34f

Include all ordinary and necessary farm expenses not deducted elsewhere on Schedule F, such as advertising, office supplies, etc. Do not include fines or penalties paid to a government for violating any law.

**Amortization.** You can amortize qualifying forestation and reforestation costs over an 84-month period. You can also amortize certain business startup costs over a period of at least 60 months. For more details, see Pub. 535. For amortization that begins in 1999, you must complete and attach Form 4562.

**At-Risk Loss Deduction.** Any loss from this activity that was not allowed as a deduction last year because of the at-risk rules is treated as a deduction allocable to this activity in 1999.

**Bad Debts.** See the instructions for Schedule C (Form 1040), line 9, on page C-3.

**Business Use of Your Home.** You may be able to deduct certain expenses for business use of your home, subject to limitations. Use the worksheet in **Pub. 587** to figure your allowable deduction. **Do not** use **Form 8829.** 

Deduction for Clean-Fuel Vehicles and Clean-Fuel Vehicle Refueling Property. You may deduct part of the cost of qualified clean-fuel vehicle property used in your business and qualified clean-fuel vehicle refueling property. See Pub. 535 for more details.

Legal and Professional Fees. You can deduct on this line fees for tax advice related to your farm business and for preparation of the tax forms related to your farm business.

Travel, Meals, and Entertainment. Generally, you can deduct expenses for farm business travel and 50% of your business meals and entertainment. But there are exceptions and limitations. See the instructions for Schedule C (Form 1040), lines 24a through 24c, on page C-5.

**Preproductive Period Expenses.** Enter in parentheses on line 34f, preproductive period expenses that are capitalized. If you had preproductive period expenses in 1999 and you decided to capitalize these expenses, you MUST enter the total of these expenses in parentheses on line 34f and write "263A" in the space to the left of the total.

If you entered an amount in parentheses on line 34f because you have preproductive period expenses you are capitalizing, subtract the amount on line 34f from the total of lines 12 through 34e. Enter the result on line 35.

For more information, see **Capitalizing Costs of Property** on page F-3 and Pub. 225.

#### Line 36

If you have a loss, the amount of loss you can deduct this year may be limited. Go on to line 37 before entering your loss on line 36. If you answered "No" to Question E on Schedule F, also see the Instructions for Form 8582. Enter the net profit or **deduct-ible** loss here and on Form 1040, line 18, and Schedule SE, line 1. Estates and trusts should enter the net profit or deductible loss here and on Form 1041, line 6. Partnerships should stop here and enter the profit or loss on this line and on Form 1065, line 5 (or Form 1065-B, line 7).

If you have a net profit on line 36, this amount is earned income and may qualify you for the earned income credit if you meet certain conditions. See the Instructions for Form 1040, lines 59a and 59b, on page 38 for more details.

#### Line 37

At-Risk Rules. Generally, if you have (a) a loss from a farming activity and (b) amounts in the activity for which you are not at risk, you will have to complete Form 6198 to figure your allowable loss.

The at-risk rules generally limit the amount of loss (including loss on the disposition of assets) you can claim to the amount you could actually lose in the activity.

Check **box 37b** if you have amounts for which you are not at risk in this activity, such as the following:

• Nonrecourse loans used to finance the activity, to acquire property used in the activity, or to acquire the activity that are not secured by your own property (other than

property used in the activity). However, there is an exception for certain nonrecourse financing borrowed by you in connection with holding real property.

• Cash, property, or borrowed amounts used in the activity (or contributed to the activity, or used to acquire the activity) that are protected against loss by a guarantee, stop-loss agreement, or other similar arrangement (excluding casualty insurance and insurance against tort liability).

• Amounts borrowed for use in the activity from a person who has an interest in the activity, other than as a creditor, or who is related under Internal Revenue Code section 465(b)(3) to a person (other than you) having such an interest.

If all amounts are at risk in this business, check **box 37a** and enter your loss on line 36. But if you answered "No" to Question E, you may need to complete Form 8582 to figure your allowable loss to enter on line 36. See the Instructions for Form 8582 for more details.

If you checked **box 37b**, get Form 6198 to determine the amount of your deductible loss and enter that amount on line 36. But if you answered "No" to Question E, your loss may be further limited. See the Instructions for Form 8582. If your at-risk amount is zero or less, enter zero on line 36. Be sure to attach Form 6198 to your return. If you checked box 37b and you fail to attach Form 6198, the processing of your tax return may be delayed.

Any loss from this activity not allowed for 1999 because of the at-risk rules is treated as a deduction allocable to the activity in 2000.

For more details, see Pub. 925. Also, see the Instructions for Form 6198.

### Part III. Farm Income—Accrual Method

If you use the accrual method, report farm income when you earn it, not when you receive it. Generally, you must include animals and crops in your inventory if you use this method. See Pub. 538 for exceptions, inventory methods, how to change methods of accounting, and for rules that require certain costs to be capitalized or included in inventory.

Enter the amount earned from the sale of livestock, produce, grains, and other products you raised.

### Lines 39a Through 41c

See the instructions for lines 5a through 7c beginning on page F-2.

### Lines 43 and 44

See the instructions for lines 9 and 10 on page F-3.

### 1999 Instructions for Schedule J, Farm Income Averaging

Use Schedule J (Form 1040) to elect to figure your 1999 tax by averaging, over the previous 3 years, all or part of your 1999 taxable income from your trade or business of farming. Making this election may give you a lower tax if your 1999 income from farming is high and your taxable income for one or more of the 3 prior years was low.

### **General Instructions**



If you owe alternative minimum tax (AMT) for 1999 (figured without regard to farm income averaging), filing Schedule J will

not reduce your total tax for 1999. Filing Schedule J may, however, increase your credit for prior year minimum tax in a later tax year.

You will need copies of your income tax returns for 1996, 1997, and 1998 to figure your tax on Schedule J. If you do not have copies of those returns, you can get them by filing **Form 4506.** See your Form 1040 instruction booklet to find out how to get this form.

This election does not aply when figuring your tentative minimum tax on **Form 6251** (i.e., you cannot average your AMT farm income). In addition, you do not have to recompute, because of this election, the tax liability of any minor child who was required to use your tax rates in the prior years.

### **Specific Instructions**

#### Line 2

#### **Elected Farm Income**

To figure elected farm income, first figure your taxable income from farming. **Taxable income from farming** includes all income, gains, losses, and deductions attributable to any farming business. However, it does not include gain from the sale or other disposition of land. Generally, farm income, gains, losses, and deductions are reported on:

- Schedule D,
- Schedule E, Part II,
- Schedule F, and
- Form 4797.

Your **elected farm income** is the amount of your taxable income from farming that you choose to include on line 2. You do not have to include all of your taxable income from farming on line 2. It may be to your advantage to include less than the full amount, depending on how the amount you include on line 2 affects your tax bracket for the current and prior 3 tax years.

If your taxable income from farming is more than the amount shown on line 1, you should not enter on line 2 more than the amount shown on line 1. Otherwise, you may not receive the maximum benefit from income averaging.

**Farming Business.** A farming business is the trade or business of cultivating land or raising or harvesting any agricultural or horticultural commodity. This includes:

• Operating a nursery or sod farm.

• Raising or harvesting of trees bearing fruits, nuts, or other crops.

• Raising ornamental trees (but not evergreen trees that are more than 6 years old when severed from the roots).

• Raising, shearing, feeding, caring for, training, and managing animals.

A farming business does not include:

• Contract harvesting of an agricultural or horticultural commodity grown or raised by another.

• Merely buying or reselling plants or animals grown or raised by another.

#### Line 4

Figure the tax on the amount on line 3 using the **1999** Tax Table, Tax Rate Schedules, or Capital Gain Tax Worksheet from your 1999 Form 1040 instruction booklet, or use Schedule D. Enter the tax on line 4.

#### Lines 5, 9, and 13

If you used the 1998 Schedule J to figure your tax and included the amount from line 22 of that Schedule J on your 1998 Form 1040, line 40, enter the amount from the appropriate line of that Schedule J on lines 5, 9, and 13. Otherwise, enter your taxable income for the applicable year. If you did not file a tax return for 1996, 1997, or 1998, enter the amount you would have reported as your taxable income had you filed a return. If you filed your 1996, 1997, or 1998 tax return using TeleFile, enter your taxable income from line J of your TeleFile Tax Record. If you amended your return or the IRS made changes to it, enter the corrected amount.

**Note. Do not** enter less than zero on line 5, 9, or 13.

Figure the tax on the amount on line 7 using either:

- The 1996 Tax Rate Schedules below, or
- The Capital Gain Tax Worksheet below.

#### 1996 Tax Rate Schedules

Schedule X	<b>K</b> —Use if your	filing status is <b>Single</b>		Schedule Y-2—Use if your filing status is Married filing separately					
If the amou Schedule J, 7, is: <i>Over</i> —		Enter on Schedule J, line 8	of the amount over—	If the amou Schedule J, 7, is: <i>Over</i> —		Enter on Schedule J, line 8	of the amount over—		
\$0 24,000 58,150 121,300 263,750	\$24,000 58,150 121,300 263,750	$\begin{array}{rrrrrrrrrrrrrrrrrrrrrrrrrrrrrrrrrrrr$	\$0 24,000 58,150 121,300 263,750	\$0 20,050 48,450 73,850 131,875	\$20,050 48,450 73,850 131,875	$\begin{array}{rrrrrrrrrrrrrrrrrrrrrrrrrrrrrrrrrrrr$	\$0 20,050 48,450 73,850 131,875		
Schedule Y		r filing status is <b>Married :</b> <b>Qualifying widow(er)</b>	filing	Schedule Z	L—Use if your t	filing status is <b>Head of ho</b>	ısehold		
If the amou Schedule J, 7, is: <i>Over</i> —		Enter on Schedule J, line 8	of the amount over—	If the amou Schedule J, 7, is: <i>Over</i> —		Enter on Schedule J, line 8	of the amount over—		
\$0 40,100	\$40,100 96,900	\$6,015.00 + 28%	\$0 40,100	\$0 32,150	\$32,150 83,050	15% \$4,822.50 + 28%	\$0 32,150		

#### 1996 Capital Gain Tax Worksheet (keep for your records)

Use this worksheet to figure the tax on line 8 of Schedule J only if (a) Schedule D applies for 1996 and both lines 17 and 18 of Schedule D (as refigured) are gains, or (b) you reported capital gain distributions directly on your 1996 Form 1040, line 13, and:

Your filing status is:	AND	Schedule J, line 7, is over:	Your filing status is:	AND	Schedule J, line 7, is over:
Single		\$58,150	Married filing sepa	rately	\$48,450
Married filing jointl	y or Qualifying widow(er)	) \$96,900	Head of household		\$83,050
<b>1.</b> Enter the amou	nt from Schedule J, line 7			1.	
	pplies for 1996, enter the				
	). Otherwise, enter the cap				
1996 Form 104	0, line 13			2	
3. If you filed a 1	996 Form 4952, enter the	amount from Form	4952, line 4e	3	
<b>4.</b> Subtract line 3	from line 2. If zero or lea	ss, <b>stop here;</b> you <b>c</b>	cannot use this work	sheet to figure the tax.	
				4.	
				5.	
	f single; \$40,100 if married				
				6.	
				7.	
				<b>8.</b>	
				9.	
				<b>10.</b>	
				11.	
				12.	
				13.	



Figure the tax on the amount on line 11 using either:

• The 1997 Tax Rate Schedules below, or

• The Schedule D you filed for 1997 (but

use the 1997 Tax Rate Schedules below instead of the Tax Table when figuring the tax on Schedule D, lines 33 and 53).

#### 1997 Tax Rate Schedules

Schedule X	—Use if your	filing status is Single		Schedule Y-2—Use if your filing status is Married filing separately					
If the amou	nt on	Enter on		int on	Enter on				
Schedule J,	line	Schedule J,	of the	the Schedule J, line		Schedule J,	of the		
11, is:	But not	line 12	amount	11, is:	But not	line 12	amount		
Over—	over—		over—	Over—	over—		over—		
\$0	\$24,650	15%	\$0	\$0	\$20,600	15%	\$0		
24,650	59,750	\$3,697.50 + 28%	24,650	20,600	49,800	\$3,090.00 + 28%	20,600		
59,750	124,650	13,525.50 + 31%	59,750	49,800	75,875	11,266.00 + 31%	49,800		
		33,644.50 + 36%	124,650	75,875	135,525	19,349.25 + 36%	75,875		
124,650	271,050	JJ,044.JU + JU/0	147,030	13,013					
271,050	-1—Use if you	86,348.50 + 39.6% r filing status is Married	271,050	135,525		40,823.25 + 39.6%			
271,050 Schedule Y If the amou	<b>-1</b> —Use if you <b>jointly</b> or int on	86,348.50 + 39.6%	271,050 filing	135,525 Schedule Z If the amou	Z—Use if your : nt on	40,823.25 + 39.6% filing status is <b>Head of hom</b> Enter on Schedule J,	usehold		
271,050	<b>-1</b> —Use if you <b>jointly</b> or nt on line	86,348.50 + 39.6% r filing status is Married Qualifying widow(er) Enter on	271,050 filing of the	135,525 Schedule Z	Z—Use if your : nt on line	filing status is <b>Head of ho</b> Enter on	of the		
271,050 Schedule Y If the amou Schedule J, 11, is:	<b>-1</b> —Use if you <b>jointly</b> or int on	86,348.50 + 39.6% r filing status is Married Qualifying widow(er) Enter on Schedule J,	271,050 filing	135,525 Schedule Z If the amou Schedule J,	Z—Use if your : nt on	filing status is <b>Head of ho</b> Enter on Schedule J,	usehold of the		
271,050 Schedule Y If the amou Schedule J,	<b>-1</b> —Use if you jointly or nt on line But not	86,348.50 + 39.6% r filing status is Married Qualifying widow(er) Enter on Schedule J,	271,050 filing of the amount	135,525 Schedule Z If the amou Schedule J, 11, is:	Z—Use if your i int on line But not	filing status is <b>Head of ho</b> Enter on Schedule J,	of the amount over—		
271,050 Schedule Y If the amou Schedule J, 11, is: <i>Over</i> —	<b>-1</b> —Use if you jointly or int on line But not over—	86,348.50 + 39.6% r filing status is Married Qualifying widow(er) Enter on Schedule J, line 12	271,050 filing of the amount over—	135,525 Schedule Z If the amou Schedule J, 11, is: <i>Over</i> —	Z—Use if your : int on line But not over—	filing status is <b>Head of hou</b> Enter on Schedule J, line 12	of the amount over—		
271,050 Schedule Y If the amou Schedule J, 11, is: <i>Over</i> — \$0	<b>51</b> —Use if you jointly or int on line But not over— \$41,200	86,348.50 + 39.6% r filing status is Married Qualifying widow(er) Enter on Schedule J, line 12 	271,050 filing of the amount over— \$0	135,525 Schedule Z If the amou Schedule J, 11, is: <i>Over</i> — \$0	Z—Use if your : int on line But not over— \$33,050	filing status is <b>Head of hou</b> Enter on Schedule J, line 12 <b>15%</b>	usehold of the amount		
271,050 Schedule Y If the amou Schedule J, 11, is: <i>Over</i> — \$0 41,200	-1—Use if you jointly or int on line But not over— \$41,200 99,600	86,348.50 + 39.6% r filing status is Married Qualifying widow(er) Enter on Schedule J, line 12 15% \$6,180.00 + 28%	271,050 filing of the amount over— \$0 41,200	135,525 Schedule Z If the amou Schedule J, 11, is: <i>Over</i> — \$0 33,050	2—Use if your : int on line But not over— \$33,050 85,350	filing status is <b>Head of hou</b> Enter on Schedule J, line 12 15% \$4,957.50 + 28%	usehold of the amount over— \$0 33,050		

Figure the tax on the amount on line 15 using either:

• The 1998 Tax Rate Schedules below, or

• The Schedule D you filed for 1998 (but

use the 1998 Tax Rate Schedules below instead of the Tax Table when figuring the tax on Schedule D, lines 33 and 53).

#### 1998 Tax Rate Schedules

Schedule X	Use if your	filing status is Single		Schedule Y-2—Use if your filing status is Married filing separately						
If the amou	The amount on Enter on			If the amou	nt on	Enter on				
Schedule J,	line	Schedule J,	of the	Schedule J,	line	Schedule J,	of the			
15, is:	But not	line 16	amount	15, is:	But not	line 16	amount			
Over—	over—		over—	Over—	over—		over—			
\$0	\$25,350	15%	\$0	\$0	\$21,175	15%	\$0			
25,350	61,400	\$3,802.50 + 28%	25,350	21,175	51,150	\$3,176.25 + 28%	21,175			
61,400	128,100	13,896.50 + 31%	61,400	51,150	77,975	11,569.25 + 31%	51,150			
	270 450	34,573.50 + 36%	128,100	77,975	139,225	19,885.00 + 36%	77,975			
128,100	278,450		120,100							
278,450	-1—Use if you	88,699.50 + 39.6% r filing status is <b>Married</b>	278,450	139,225		41,935.00 + 39.6%	139,225			
278,450 Schedule Y If the amou	-1—Use if you jointly or int on	88,699.50 + 39.6% r filing status is Married Qualifying widow(er) Enter on	278,450 filing	139,225 Schedule Z If the amou	Z—Use if your nt on	filing status is <b>Head of ho</b> Enter on	139,225 usehold			
278,450 Schedule Y If the amou Schedule J,	<b>-1</b> —Use if you <b>jointly</b> or int on line	88,699.50 + 39.6% r filing status is Married Qualifying widow(er)	278,450 filing of the	139,225 Schedule Z If the amou Schedule J,	—Use if your nt on line	filing status is <b>Head of ho</b>	139,225 usehold of the			
278,450 Schedule Y If the amou Schedule J, 15, is:	-1—Use if you jointly or int on	88,699.50 + 39.6% r filing status is Married Qualifying widow(er) Enter on Schedule J,	278,450 filing	139,225 Schedule Z If the amou	Z—Use if your nt on	filing status is <b>Head of ho</b> Enter on Schedule J,	139,225 usehold			
278,450 Schedule Y If the amou Schedule J, 15, is:	<b>7-1</b> —Use if you jointly or int on line But not	88,699.50 + 39.6% r filing status is Married Qualifying widow(er) Enter on Schedule J,	278,450 filing of the amount	139,225Schedule ZIf the amouSchedule J,15, is:	—Use if your nt on line But not	filing status is <b>Head of ho</b> Enter on Schedule J,	139,225 usehold of the amount			
278,450 Schedule Y If the amou Schedule J, 15, is: <i>Over</i> —	<b>-1</b> —Use if you jointly or int on line But not over—	88,699.50 + 39.6% r filing status is Married Qualifying widow(er) Enter on Schedule J, line 16	278,450 filing of the amount over—	139,225 Schedule Z If the amou Schedule J, 15, is: <i>Over</i> —	—Use if your nt on line But not over—	filing status is <b>Head of ho</b> Enter on Schedule J, line 16	139,225 usehold of the amount over—			
278,450 Schedule Y If the amou Schedule J, 15, is: <i>Over</i> — \$0	<b>7-1</b> —Use if you jointly or int on line But not over— \$42,350	88,699.50 + 39.6% r filing status is Married Qualifying widow(er) Enter on Schedule J, line 16 15%	278,450 filing of the amount over— \$0	139,225 Schedule Z If the amou Schedule J, 15, is: <i>Over</i> — \$0	L—Use if your nt on line But not over— \$33,950	filing status is <b>Head of ho</b> Enter on Schedule J, line 16	139,225 usehold of the amount over— \$0 33,950			
278,450 Schedule Y If the amou Schedule J, 15, is: <i>Over</i> — \$0 42,350	7-1—Use if you jointly or int on line But not over— \$42,350 102,300	88,699.50 + 39.6% r filing status is Married Qualifying widow(er) Enter on Schedule J, line 16 	278,450 filing of the amount over— \$0 42,350	139,225 Schedule Z If the amou Schedule J, 15, is: <i>Over</i> — \$0 33,950	L—Use if your nt on line But not over— \$33,950 87,700	filing status is <b>Head of ho</b> Enter on Schedule J, line 16 	139,225 usehold of the amount over— \$0			

#### Lines 18, 19, and 20

If you used the 1998 Schedule J to figure your tax and included the amount from line 22 of that Schedule J on your 1998 Form 1040, line 40, enter the amount from the appropriate line of that Schedule J on lines 18, 19, and 20. Otherwise, enter your tax for the applicable year. If you filed your 1996, 1997, or 1998 tax return using TeleFile, enter your tax from line J of your TeleFile Tax Record. If you amended your return or the IRS made changes to it, enter the corrected amount.

### 1999 Instructions for Schedule SE, Self-Employment Tax

Use Schedule SE (Form 1040) to figure the tax due on net earnings from self-employment. The Social Security Administration uses the information from Schedule SE to figure your benefits under the social security program. This tax applies no matter how old you are and even if you are already getting social security or Medicare benefits.

Additional Information. See Pub. 533 for more details.

### **General Instructions**

#### A Change To Note

For 1999, the maximum amount of selfemployment income subject to social security tax is \$72,600.

#### Who Must File Schedule SE

You must file Schedule SE if:

**1.** You were self-employed and your net earnings from self-employment from other than church employee income were \$400 or more, or

2. You had church employee income of \$108.28 or more—see Employees of Churches and Church Organizations below.

#### Who Must Pay Self-Employment (SE) Tax?

#### Self-Employed Persons

You must pay SE tax if you had net earnings of \$400 or more as a self-employed person. If you are in business for yourself or you are a farmer, you are self-employed.

You must also pay SE tax on your share of certain partnership income and your guaranteed payments. See **Partnership Income or Loss** on page SE-2.

#### Employees of Churches and Church Organizations

If you had church employee income of \$108.28 or more, you must pay SE tax. **Church employee income** is wages you received as an employee (other than as a minister or member of a religious order) from a church or qualified church-controlled organization that has a certificate in effect electing an exemption from employer social security and Medicare taxes.

### Ministers and Members of Religious Orders

In most cases, you must pay SE tax on salaries and other income for services you performed as a minister, a member of a religious order who has not taken a vow of poverty, or a Christian Science practitioner. But if you filed **Form 4361** and received IRS approval, you will be exempt from paying SE tax on those net earnings. If you had no other income subject to SE tax, write "Exempt–Form 4361" on line 50 of Form 1040. However, if you had other earnings of \$400 or more subject to SE tax, see line A at the top of Long Schedule SE.

**Note.** If you have ever filed **Form 2031** to elect social security coverage on your earnings as a minister, you cannot revoke that election now.

If you must pay SE tax, include this income on line 2 of either Short or Long Schedule SE. But do not report it on line 5a of Long Schedule SE; it is not considered church employee income. Also, include on line 2:

• The rental value of a home or an allowance for a home furnished to you (including payments for utilities) and

• The value of meals and lodging provided to you, your spouse, and your dependents for your employer's convenience.

However, do not include on line 2:

• Retirement benefits you received from a church plan after retirement, or

• The rental value of a home or an allowance for a home furnished to you (including payments for utilities) after retirement.

If you were a duly ordained minister who was an employee of a church and you must pay SE tax, the unreimbursed business expenses that you incurred as a church employee are allowed only as an itemized deduction for income tax purposes. Subtract the allowable amount from your SE earnings when figuring your SE tax.

If you were a U.S. citizen or resident alien serving outside the United States as a minister or member of a religious order and you must pay SE tax, you may not reduce your net earnings by the foreign housing exclusion or deduction.

For more details, see Pub. 517.

### Members of Certain Religious Sects

If you have conscientious objections to social security insurance because of your membership in and belief in the teachings of a religious sect recognized as being in existence at all times since December 31, 1950, and which has provided a reasonable level of living for its dependent members, you are exempt from SE tax if you received IRS approval by filing **Form 4029.** In this case, do not file Schedule SE. Instead, write "Exempt–Form 4029" on Form 1040, line 50. See Pub. 517 for more details.

#### U.S. Citizens Employed by Foreign Governments or International Organizations

You must pay SE tax on income you earned as a U.S. citizen employed by a foreign government (or, in certain cases, by a wholly owned instrumentality of a foreign government or an international organization under the International Organizations Immunities Act) for services performed in the United States, Puerto Rico, Guam, American Samoa, the Commonwealth of the Northern Mariana Islands (CNMI), or the Virgin Islands. Report income from this employment on Schedule SE (Section A or B), line 2. If you performed services elsewhere as an employee of a foreign government or an international organization, those earnings are exempt from SE tax.

#### U.S. Citizens or Resident Aliens Living Outside the United States

If you are a self-employed U.S. citizen or resident alien living outside the United States, in most cases you must pay SE tax. You may not reduce your foreign earnings from self-employment by your foreign earned income exclusion.

**Exception.** The United States has social security agreements with many countries to eliminate dual taxes under two social security systems. Under these agreements, you must generally pay social security and Medicare taxes to only the country you live in.

The United States now has social security agreements with the following countries:

Austria, Belgium, Canada, Finland, France, Germany, Greece, Ireland, Italy, Luxembourg, the Netherlands, Norway, Portugal, Spain, Sweden, Switzerland, and the United Kingdom. Additional agreements are expected in the future. For more information, contact:

> Social Security Administration Office of International Programs P.O. Box 17741 Baltimore, MD 21235

#### More Than One Business

If you were a farmer and had at least one other business or you had two or more businesses, your net earnings from selfemployment are the combined net earnings from all of your businesses. If you had a loss in one business, it reduces the income from another. Figure the combined SE tax on one Schedule SE.

#### Joint Returns

Show the name of the spouse with SE income on Schedule SE. If both spouses have SE income, each must file a separate Schedule SE. However, if one spouse qualifies to use Short Schedule SE and the other has to use Long Schedule SE, both can use the **same** form. One spouse should complete the front and the other the back.

Include the total profits or losses from all businesses on Form 1040, as appropriate. Enter the combined SE tax on Form 1040, line 50.

#### **Community Income**

In most cases, if any of the income from a business (including farming) is community income, all of the income from that business is SE earnings of the spouse who carried on the business. The facts in each case will determine which spouse carried on the business. If you and your spouse are partners in a partnership, see **Partnership Income or Loss** below.

If you and your spouse had community income and file separate returns, attach Schedule SE to the return of the spouse with the SE income. Also, attach Schedule(s) C, C-EZ, or F.



Community income included on Schedule(s) C, C-EZ, or F must be divided for income tax purposes on the basis of the commu-

nity property laws.

#### **Fiscal Year Filers**

If your tax year is a fiscal year, use the tax rate and earnings base that apply at the time the fiscal year begins. Do not prorate the tax or earnings base for a fiscal year that overlaps the date of a rate or earnings base change.

### **Specific Instructions**

Read the chart on page 1 of Schedule SE to see if you can use **Section A**, Short Schedule SE, or if you must use **Section B**, Long Schedule SE. For either section, you need to know what to include as net earnings from self-employment. Read the following instructions to see what to include as net earnings and how to fill in lines 1 and 2 of either Short or Long Schedule SE. Enter all negative amounts in parentheses.

#### Net Earnings From Self-Employment

### What Is Included in Net SE Earnings?

In most cases, net earnings include your net profit from a farm or nonfarm business. If you were a partner in a partnership, see the following instructions.

#### Partnership Income or Loss

If you were a general or limited partner in a partnership, include on line 1 or line 2, whichever applies, the amount from line 15a of Schedule K-1 (Form 1065) or the amount identified as net earnings from selfemployment in box 9 of Schedule K-1 (Form 1065-B). General partners should reduce this amount before entering it on Schedule SE by any section 179 expense deduction claimed, unreimbursed partnership expenses claimed, and depletion claimed on oil and gas properties. If you reduce the amount you enter on Schedule SE, attach an explanation.

If a partner died and the partnership continued, include in SE income the deceased's distributive share of the partnership's ordinary income or loss through the end of the month in which he or she died. See Internal Revenue Code section 1402(f).

If you were married and both you and your spouse were partners in a partnership, each of you must pay SE tax on your own share of the partnership income. Each of you must file a Schedule SE and report the partnership income or loss on **Schedule E** (Form 1040), Part II, for income tax purposes.

SE income belongs to the person who is the member of the partnership and cannot be treated as SE income by the nonmember spouse even in community property states.

#### Share Farming

You are considered self-employed if you produced crops or livestock on someone

else's land for a share of the crops or livestock produced (or a share of the proceeds from the sale of them). This applies even if you paid another person (an agent) to do the actual work or management for you. Report your net earnings for income tax purposes on **Schedule F** (Form 1040) and for SE tax purposes on Schedule SE. For more details, see **Pub. 225.** 

#### Other Income and Losses Included in Net Earnings From Self-Employment

• Rental income from a farm if, as landlord, you materially participated in the production or management of the production of farm products on this land. This income is farm earnings. To determine whether you materially participated in farm management or production, do not consider the activities of any agent who acted for you. The material participation tests are explained in Pub. 225.

• Cash or a payment-in-kind from the Department of Agriculture for participating in a land diversion program.

• Payments for the use of rooms or other space when you also provided substantial services. Examples are hotel rooms, boarding houses, tourist camps or homes, parking lots, warehouses, and storage garages.

• Income from the retail sale of newspapers and magazines if you were age 18 or older and kept the profits.

• Amounts received by current or former self-employed insurance agents and sales-persons that are:

**1.** Paid after retirement but figured as a percentage of commissions received from the paying company before retirement;

2. Renewal commissions; or

**3.** Deferred commissions paid after retirement for sales made before retirement.

However, certain termination payments received by former insurance salespersons are not included in net earnings from selfemployment (as explained below).

• Income of certain crew members of fishing vessels with crews of normally fewer than 10 people. See **Pub. 595** for details.

• Fees as a state or local government employee if you were paid only on a fee basis and the job was not covered under a Federal-state social security coverage agreement.

• Interest received in the course of any trade or business, such as interest on notes or accounts receivable.

• Fees and other payments received by you for services as a director of a corporation.

• Recapture amounts under sections 179 and 280F that you included in gross income because the business use of the property dropped to 50% or less. Do not include amounts you recaptured on the disposition of property. See Form 4797.

• Fees you received as a professional fiduciary. This may also apply to fees paid to you as a nonprofessional fiduciary if the fees relate to active participation in the operation of the estate's business, or the management of an estate that required extensive management activities over a long period of time.

• Gain or loss from section 1256 contracts or related property by an options or commodities dealer in the normal course of dealing in or trading section 1256 contracts.

#### Income and Losses Not Included in Net Earnings From Self-Employment

• Salaries, fees, etc., subject to social security or Medicare tax that you received for performing services as an employee, including services performed as a public official (except as a fee basis government employee as explained earlier under **Other Income and Losses Included in Net Earnings From Self-Employment**) or as an employee or employee representative under the railroad retirement system.

• Fees received for services performed as a notary public. If you have no other income subject to SE tax, write "Exempt-Notary" on Form 1040, line 50. However, if you have other earnings of \$400 or more subject to SE tax, write "Exempt-Notary" and, in parentheses, the amount of your net profit as a notary public from Schedule C or Schedule C-EZ on the dotted line to the left of line 3, Schedule SE. Subtract that amount from the total of lines 1 and 2 and enter the result on line 3.

• Income you received as a retired partner under a written partnership plan that provides for lifelong periodic retirement payments if you had no other interest in the partnership and did not perform services for it during the year.

• Income from real estate rentals if you did not receive the income in the course of a trade or business as a real estate dealer. Report this income on Schedule E.

• Income from farm rentals (including rentals paid in crop shares) if, as landlord, you did not materially participate in the production or management of the production of farm products on the land. See Pub. 225 for more details.

• Dividends on shares of stock and interest on bonds, notes, etc., if you did not receive the income in the course of your trade or business as a dealer in stocks or securities.

• Gain or loss from:

1. The sale or exchange of a capital asset;

2. The sale, exchange, involuntary conversion, or other disposition of property unless the property is stock in trade or other property that would be includible in inven-

tory, or held primarily for sale to customers in the ordinary course of the business; or

**3.** Certain transactions in timber, coal, or domestic iron ore.

• Net operating losses from other years.

• Termination payments you received as a former insurance salesperson if **ALL** of the following conditions are met.

**1.** The payment was received from an insurance company because of services you performed as an insurance salesperson for the company.

**2.** The payment was received after termination of your agreement to perform services for the company.

**3.** You did not perform any services for the company after termination and before the end of the year in which you received the payment.

**4.** You entered into a covenant not to compete against the company for at least a 1-year period beginning on the date of termination.

**5.** The amount of the payment depended primarily on policies sold by or credited to your account during the last year of the agreement, or the extent to which those policies remain in force for some period after termination, or both.

6. The amount of the payment did not depend to any extent on length of service or overall earnings from services performed for the company (regardless of whether eligibility for the payment depended on length of service).

#### Statutory Employee Income

If you were required to check the box on line 1 of Schedule C or C-EZ because you were a statutory employee, **do not** include the net profit or (loss) from line 31 of that Schedule C (or the net profit from line 3 of Schedule C-EZ) on line 2 of Short or Long Schedule SE. But if you file Long Schedule SE, be sure to include statutory employee social security wages and tips from Form W-2 on line 8a.

#### **Optional Methods**

### How Can the Optional Methods Help You?

**Social Security Coverage.** The optional methods may give you credit toward your social security coverage even though you have a loss or a small amount of income from self-employment.

**Earned Income Credit.** Using the optional methods may qualify you to claim the earned income credit or give you a larger credit if your net SE earnings (determined without using the optional methods) are less than \$1,600. Figure the earned income credit with and without using the optional methods

to see if the optional methods will benefit you.

**Child and Dependent Care Credit.** The optional methods may also help you qualify for this credit or give you a larger credit if your net SE earnings (determined without using the optional methods) are less than \$1,600. Figure this credit with and without using the optional methods to see if the optional methods will benefit you.

**Note.** Using the optional methods may give you the benefits described above but they may also increase your SE tax.

#### Farm Optional Method

You may use this method to figure your net earnings from farm self-employment if your gross farm income was \$2,400 or less **OR** your net farm profits (defined below) were less than \$1,733. There is no limit on how many years you can use this method.

Under this method, you report on line 15, Part II, two-thirds of your gross farm income, up to \$1,600, as your net earnings. This method can increase or decrease your net SE farm earnings even if the farming business had a loss.

You may change the method after you file your return. That is, you can change from the regular to the optional method or from the optional to the regular method.

For a farm partnership, figure your share of gross income based on the partnership agreement. With guaranteed payments, your share of the partnership's gross income is your guaranteed payments plus your share of the gross income after it is reduced by all guaranteed payments made by the partnership. If you were a limited partner, include only guaranteed payments for services you actually rendered to or on behalf of the partnership.

**Net farm profits** is the total of the amounts from Schedule F (Form 1040), line 36, and Schedule K-1 (Form 1065), line 15a, from farm partnerships.

#### Nonfarm Optional Method

You may be able to use this method to figure your net earnings from nonfarm selfemployment if your nonfarm profits (defined below) were less than \$1,733 and also less than 72.189% of your gross nonfarm income. To use this method, you also must be regularly self-employed. You meet this requirement if your actual net earnings from self-employment were \$400 or more in 2 of the 3 years preceding the year you use the nonfarm method. The net earnings of \$400 or more could be from either farm or nonfarm earnings or both. The net earnings include your distributive share of partnership income or loss subject to SE tax. Use of the nonfarm optional method from nonfarm self-employment is limited to 5 years. The 5 years do not have to be consecutive.

Under this method, you report on line 17, Part II, two-thirds of your gross nonfarm income, up to \$1,600, as your net earnings. But you may not report less than your actual net earnings from nonfarm selfemployment.

You may change the method after you file your return. That is, you can change from the regular to the optional method or from the optional to the regular method.

Figure your share of gross income from a nonfarm partnership in the same manner as a farm partnership. See **Farm Optional Method** on page SE-3 for details.

**Net nonfarm profits** is the total of the amounts from Schedule C (Form 1040), line 31 (or Schedule C-EZ (Form 1040), line 3), Schedule K-1 (Form 1065), line 15a (from other than farm partnerships), and Schedule K-1 (Form 1065-B), box 9.

#### **Using Both Optional Methods**

If you can use both methods, you may report less than your total actual net earnings from farm and nonfarm self-employment, but you **cannot** report less than your actual net earnings from nonfarm self-employment alone.

If you use both methods to figure net earnings, you **cannot** report more than \$1,600 of net SE earnings.

#### Major Categories of Federal Income and Outlays for Fiscal Year 1998

On or before the first Monday in February of each year, the President is required by law to submit to the Congress a budget proposal for the fiscal year that begins the following October. The budget plan sets forth the President's proposed receipts, spending, and the surplus or deficit for the Federal government. The plan includes recommendations for new legislation as well as recommendations to change, eliminate, and add programs. After receipt of the President's proposal, the Congress reviews the proposal and makes changes. It first passes a budget resolution setting its own targets for receipts, outlays, and the surplus or deficit. Individual spending and revenue bills are then enacted consistent with the goals of the budget resolution.

In fiscal year 1998 (which began on October 1, 1997, and ended on September 30, 1998), Federal income was \$1,722 billion and outlays were \$1,653 billion, leaving a surplus of \$69 billion.

#### **Federal Income**

Income and social insurance taxes are, by far, the largest source of receipts. In 1998, individuals paid \$829 billion in income taxes and corporations paid \$189 billion. Social security and other insurance and retirement contributions were \$572 billion. Excise taxes were \$58 billion. The remaining \$75 billion of receipts were from Federal Reserve deposits, customs duties, estate and gift taxes, and other miscellaneous receipts.

#### **Federal Outlays**

All outlays were financed by tax receipts. Government receipts finance a wide range of public services. The following is the breakdown of total outlays for fiscal year 1998\*:

1. Social security, Medicare, and other retirement: \$650 billion. These programs were about 37% of total outlays. They provide income support for the retired and disabled and medical care for the elderly.

2. National defense, veterans, and foreign affairs: \$323 billion. About 15% of total outlays were to equip, modernize, and pay our armed forces and to fund other national defense activities; about 2% went for veterans benefits and services; and about 1% went for international activities, including military and economic assistance to foreign countries and the maintenance of U.S. embassies abroad.

3. Net interest: \$243 billion. About 14% of total outlays were for net interest payments on the debt held by the public.

4. Physical, human, and community development: \$144 billion. About 8% of total outlays were for agriculture; natural resources and environmental programs; transportation programs; aid for elementary and secondary education and direct assistance to college students; job training programs; deposit insurance, commerce and housing credit, and community development; and space, energy, and general science programs.

5. Social programs: \$303 billion. The Federal Government spent about 12% of total outlays to fund Medicaid, food stamps, temporary assistance for needy families, supplemental security income, and related programs. About 6% was spent for health research and public health programs, unemployment compensation, assisted housing, and social services.

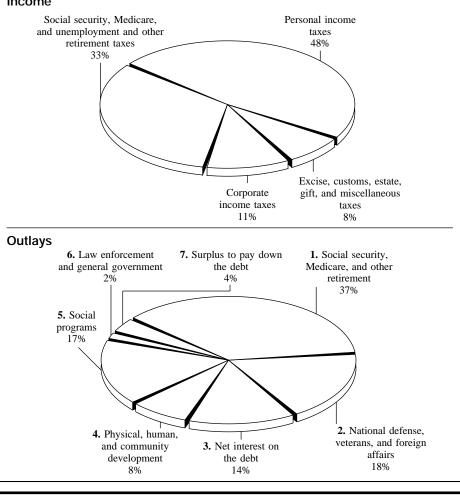
6. Law enforcement and general government: \$36 billion. About 2% of total outlays were for judicial activities, Federal law enforcement, and prisons; and to provide for the general costs of the Federal Government, including the collection of taxes and legislative activities.

7. Surplus to pay down the debt: The \$69 billion surplus, about 4% of Federal income, was used to pay down the debt held by the public.

Note. Detail may not add to totals due to rounding.

Income and Outlays. These pie charts show the relative sizes of the major categories of Federal income and outlays for fiscal year 1998.

#### Income



<sup>\*</sup> The percentages on this page exclude undistributed offsetting receipts, which were -\$47 billion in fiscal year 1998. In the budget, these receipts are offset against spending in figuring the outlay totals shown above. These receipts are for the U.S. Government's share of its employee retirement programs, rents and royalties on the Outer Continental Shelf, and proceeds from the spectrum auction.

#### Index to Instructions

Address Change							18 :	and	51
Addresses of Internal		enue	Ser	vice				a	
Centers .		•	•	•	•	. в	ack		
Adjusted Gross Incom	ie							26-	-29
Adoption Expenses-									
Credit for									35
Employer-Provided	Ber	nefit	s for						20
Advance Earned Incon	ne (	Ired	it Pa	yme	nts				37
After School Child Ca	ire E	xpe	nses						32
Alimony Paid		÷			2				29
Alimony Received					2	-			21
Alternative Minimum	Tax	•	•			•		35-	-36
Amended Return .		:	:		2	•	•		51
Amount You Owe	-			•	•	•	•	49-	
Annuities .	·	•	•	•	•	•	•	22-	
	•	•	•	·~		E 24	•		
At-Risk Rules Attachments to the Re	•	•	•	C-	o~,	E-3*	, an	a r	-0* 50

#### В

Blindness—Proof of							29
Business Income and E	xpense	s (!	Schedule	C)		. (	C-1*
Business Use of Home			A-5*,	C-6	ó*, a	nd 1	F-6*

### С

0							
Capital Gains and Losses (Sch	nedu	le D	).			, D	-1*
Capital Gain Distributions .		. 1	3, 20	), 22	2, ar	ıd D	-1*
Casualty and Theft Losses .						, A	-5*
Charity—Gifts to						. A	-4*
Child and Dependent Care Ex	pens	ses-	-				
Credit for							32
Credit for		13	, 19,	33	-34,	and	48
Children of Divorced or Sepa	rated	1					
Parents—Exemption for			•		•		19
Community Property States						19	
Contributions To Reduce the	Publ	ic D	ebt		•		51
Corrective Distributions							20
Customer Service Standards							5
D							
Day-Care Center Expenses							32
			•	•	•	•	51
Debt, Gift To Reduce the Pub	lic	•	·	•	•	•	51
			:		•	•	20
Dependents—	•	•	•	•	•	•	20
Exemptions for							19
Standard Deduction	•	•	•	•	•	•	30
Who Can Be Claimed as	•	•	•	•	•	•	19
Direct Deposit of Refund	·	•	•	•	•	48	
Direct Deposit of Refund .							-+9
Disclosure, Privacy Act, and I Act Notice	rape	rwoi	KK	aut	uon		54
Dividends—	•	•	•	•	•	•	54
Dividends-							

B-2\*

20-21

19 .

14

.

. .

#### Ε

Nominee

Other Distributions

Other Distributions Divorced or Separated Parents—Children of

Dual-Status Aliens

<b>L</b>	
Earned Income Credit (EIC) 13 and 38-4'	7
Nontaxable Earned Income	0
Education—	
Credits	*
Expenses	*
Recapture of Education Credits 13 and 3	
Elderly Persons—	
Expenses for Care of	2
Standard Deduction 3	0
Electronic Filing (e-file) 6 and 52	2
Employee Business Expenses A-5	*
Estates and Trusts	*
Estimated Tax	1
Excess Salary Deferrals	0
Excess Social Security and RRTA Tax Withheld 4	8
Exemptions 18–19	9
Extension of Time To File	8
	_
F	
Farm Income and Expenses (Schedule F)	*
Farm Income Averaging (Schedule I)	

Farm Income and Expenses (Schedule F)		. F-1*
Farm Income Averaging (Schedule J)		. J-1*
Filing Requirements		14–15
Filing Status		. 18
Foreign Accounts and Trusts		B-2*
Foreign-Source Income		. 19

Form W-2	1000	•						
		) W/ł	• here		•	•	·	20
Report Certain Items	Fro	m.					16	-17
Form W-2 Forms W-2, 1098, and Report Certain Items Forms, How To Get								7
G								
			•	•	-	25 a	nd A	-6*
Gifts to Charity Golden Parachute Paym		•	•	•	•	:	, A	-4*
Golden Parachute Payn	ients		. 11.			•	:	31
Group-Term Life Insura	ance,	Unc	one	cted	1 ax	on	·	31
H								
Head of Household								18
Health Insurance Deduc	tion	_ ·	•	•		•	•	-
Solf Employed					1	l3 an	d 28	-29
Help With Unresolved	Tax	Issue	s.					
Home, Sale of							Ľ	)-2°
Help With Unresolved Home, Sale of Household Employmen	t Ta	ces.	•	•	•	•		37
l								
Income Income Tax Withholdin			. •	•	•	•	19	-20
Income Tax Withholdin	ig (F	edera	al).			37	and	1 51
Individual Retirement A Contributions to (lin	Arran	gem	ents	(IRA	.s)–	- 12	ond	1.20
Contributions to (lin Distributions from (l Nondeductible Contri Injured Spouse Claim	e 25	150	and	15b)		13	and	20
Nondeductible Contr	ibuti	ions	to	150)		22	and	120
Injured Spouse Claim	iout	ons		•			and	49
Injured Spouse Claim . Innocent Spouse Relief Installment Payments							÷	51
Installment Payments .						12	and	1 49
Interest-								
Late Payment of Tax	ι.							53
Penalty on Early Wi	thdra	iwal	of S	laving	gs.			29
Interest Income-								
Exclusion of Savings	s Bo	nd In	tere	st.	•	•	, E	3-1°
Nominee								
T 1-1 -	•	•	•	•		20		-1
Taxable	:	:	•	:	:	20 a	nd E	-1*
Taxable Tax-Exempt		•	:		:	20 a 20 a	nd E nd E	-1* -1*
Exclusion of Savings Nominee Taxable Tax-Exempt Interest You Paid Itemized Deductions or	Star		: De	ductio		20 a 20 a	nd E nd E A 30	-1* -1* -3*
Taxable Tax-Exempt Interest You Paid Itemized Deductions or	Star		De	ductio	on	20 a 20 a	nd E nd E A 30	-1* -1* -3* -31
Taxable Tax-Exempt Interest You Paid Itemized Deductions or	Star	idard	De	ductio	on .	20 a 20 a	nd F nd F A 30	-1* -1* -3* -31
K	Star	luaru	De		<u>оп</u>	•	- 30	-31
Tennized Deductions of	Star	luaru	De		<u>оп</u>	•	- 30	-31
K	Star	luaru	De		<u>оп</u>	•	- 30	-31
K Keogh Retirement Plan	D	educt	ion	for		•		29
K Keogh Retirement Plan	D	educt	ion	for		•		29
K Keogh Retirement Plan	D	educt	ion	for		28 a		
Keogh Retirement Plan	D	educt	ion	for		•		
K Keogh Retirement Plan Line Instructions for Fc Long-Term Care Insura Lump-Sum Distribution	D	educt	ion	for		28 a		
K Keogh Retirement Plan L Line Instructions for Fo Long-Term Care Insura Lump-Sum Distribution	Dorm	educt 1040	ion	for		28 a	18 nd A	2 
K Keogh Retirement Plan L Line Instructions for Fo Long-Term Care Insura Lump-Sum Distribution	Dorm	educt 1040	ion	for		28 a	18 nd A	2 
K Keogh Retirement Plan Line Instructions for Fc Long-Term Care Insura Lump-Sum Distribution M Medical and Dental Exp Medical Savings Accou	Dorm form form form form form form form f	educt 1040	ion	for		28 a	18 nd A	-5 -5 -5 -1 2 -1 2 -1 2 -1 2 -1 -2 -2 -2 -5 -5 -5 -5 -5 -5 -5 -5 -5 -5 -5 -5 -5
K Keogh Retirement Plan Line Instructions for Fc Long-Term Care Insura Lump-Sum Distribution M Medical and Dental Exp Medical Savings Accou	Dorm form form form form form form form f	educt 1040	ion	for		28 a	18 nd A	51 50 1° 1° 1° 2°
K Keogh Retirement Plan Line Instructions for Fc Long-Term Care Insura Lump-Sum Distribution M Medical and Dental Exp Medical Savings Accou	Dorm form form form form form form form f	educt 1040	ion	for		28 a	18 nd A	51 50 1° 1° 1° 2°
K Keogh Retirement Plan Line Instructions for Fc Long-Term Care Insura Lump-Sum Distribution M Medical and Dental Exp Medical Savings Accou	Dorm form form form form form form form f	educt 1040	ion	for		28 a	18 nd A	-5 -5 -5 -1 2 -1 2 -1 2 -1 2 -1 -2 -2 -2 -5 -5 -5 -5 -5 -5 -5 -5 -5 -5 -5 -5 -5
K Keogh Retirement Plan L Line Instructions for Fo Long-Term Care Insura Lump-Sum Distribution	Dorm form form form form form form form f	educt 1040	ion	for		28 a	18 nd A	51 50 1° 1° 1° 2°
K Keogh Retirement Plan Line Instructions for Fc Long-Term Care Insura Lump-Sum Distribution M Medical and Dental Exp Medical Savings Accou	Dorm form form form form form form form f	educt 1040	ion	for		28 a	18 nd A	51 50 1° 1° 1° 2°
K Keogh Retirement Plan Line Instructions for Fc Long-Term Care Insura Lump-Sum Distribution M Medical and Dental Exp Medical Savings Accou Mileage Rates, Standard Miscellaneous Itemized Mortgage Interest Credi Moving Expenses N Name Change	prm for the second seco	educt 1040 es MSA 1 luctio	ion 	for		28 a 4*, a 5* a 35 a	18 nd A	5 5 1 2 1 2 1 2 3 3 3 3 3 
K Keogh Retirement Plan L Line Instructions for Fc Long-Term Care Insura Lump-Sum Distribution M Medical and Dental Exy Medical Savings Accou Mileage Rates, Standar Miscellaneous Itemized Moving Expenses N	prm for the second seco	educt 1040 es MSA 1 luctio	ion ion ion ion ion ion ion ion	for		28 a 4*, a 5* a 35 a	18 nd A	51 51 1 <sup>2</sup> 28 3 <sup>2</sup> 3 <sup>2</sup> 3 <sup>2</sup> 3 <sup>2</sup> 3 <sup>2</sup>
K Keogh Retirement Plan Line Instructions for Fc Long-Term Care Insura Lump-Sum Distribution M Medical and Dental Exp Medical Savings Accou Mileage Rates, Standard Miscellaneous Itemized Mortgage Interest Credi Moving Expenses N Name Change	prm nce s nts ( d Dec it Red	educt 1040 	ion ion ion ion ion ion ion ion	for		28 a 4*, a 5* a 35 a 18	18 nd A	50 50 1° 22 1° 24 2° 28 3° 28 3° 28 3° 28 3° 28 3° 28 3° 28 3° 28 3° 3° 3° 3° 3° 3° 3° 3
K Keogh Retirement Plan Line Instructions for Fc Long-Term Care Insura Lump-Sum Distribution M Medical and Dental Exp Medical Savings Accou Mileage Rates, Standar Miscellaneous Itemized Mortgage Interest Credi Moving Expenses . N Name Change . National Debt, Gift To	prm nce s . penss . Dec .	educt 1040 	ion ion ion ion ion ion ion ion	for		28 a 4*, a 5* a 35 a 18	18 nd A nd C nd A nd A s and	50 50 1° 22 1° 24 2° 28 3° 28 3° 28 3° 28 3° 28 3° 28 3° 28 3° 28 3° 3° 3° 3° 3° 3° 3° 3
K Keogh Retirement Plan Line Instructions for Fc Long-Term Care Insura Lump-Sum Distribution M Medical and Dental Exp Medical Savings Accou Mileage Rates, Standar Miscellaneous Itemized Mortgage Interest Credi Moving Expenses . N Name Change . National Debt, Gift To	prm nce s . penss . Dec .	educt 1040 	ion ion ion ion ion ion ion ion	for		28 a 4*, a 5* a 35 a 18	18 nd A nd C nd A nd A s and	50 50 1° 22 1° 24 2° 28 3° 28 3° 28 3° 28 3° 28 3° 28 3° 28 3° 28 3° 3° 3° 3° 3° 3° 3° 3
K Keogh Retirement Plan Line Instructions for Fo Long-Term Care Insura Lump-Sum Distribution M Medical and Dental Exp Medical Savings Accou Mileage Rates, Standar Miscellaneous Itemized Mortgage Interest Credi Moving Expenses . N Name Change . Name Change .	penss d Dec it Red	educt 1040 es MSA 1 luctio	ion is) i3, A bns he	for		28 a 4*, a 5* a 35 a 18	18 nd A nd C nd A nd A s and	5 5 
K Keogh Retirement Plan Line Instructions for Fo Long-Term Care Insura Lump-Sum Distribution M Medical and Dental Exp Medical Savings Accou Mileage Rates, Standar Miscellaneous Itemized Mortgage Interest Credi Moving Expenses Name Change National Debt, Gift To Nonresident Alien .	penss nce s Dec it Red and	educt 1040	ion is) i3, A bns he	for		28 a 4*, a 5* a 35 a 18	18 nd A nd C nd A nd A s and	50 50 1° 22 1° 24 2° 28 3° 28 3° 28 3° 28 3° 28 3° 28 3° 28 3° 28 3° 3° 3° 3° 3° 3° 3° 3
K Keogh Retirement Plan Line Instructions for Fc Long-Term Care Insura Lump-Sum Distribution M Medical and Dental Ex Medical Savings Accou Mileage Rates, Standar Miscellaneous Itemized Mortgage Interest Credi Moving Expenses . N Name Change . National Debt, Gift To Nonresident Alien O Order Blank for Forms	penss nce s penss nts ( d c Red and (OI	educt 1040	ion is) i3, A bns he	for		28 at 4*, at 5* at 35 at 18 14	18 nd A nd A nd A and A and A and F 24	51 51 51 

Foreign Tax Credit

#### Р Partnerships Partnership Expenses, Unreimbursed Passive Activity— C-2\* , E-5\* . . . E-5\* Losses C-2\*, E-4\*, and F-2\* Material Participation C-2\* and F-2\* Payments 37–48 Penalty-Early Withdrawal of Savings 29 . . . . 49-50 53 53 . . . . . . . Late Filing . • • • • . . . 53 53 Late Payment . • • . . . . . Other . . . . . . . .

Pensions and Annuities		22	-24
Preparer—Tax Return			50
Presidential Election \$3 Check-Off			18
Private Delivery Services			17
Public Debt, Gift To Reduce the			
Publications, How To Get			7

#### Q

35 .

Qualified State Tuition Program Earnings		16 and 25
--	--	-----------

#### R

Railroad Retirement Benefits-					
Treated as a Pension					. 22
Treated as Social Security .					. 24
Records-How Long To Keep		$\begin{array}{cccccccccccccccccccccccccccccccccccc$			
Refund					48-49
Refund Information					. 10
Refund Offset					48
Refunds, Credits, or Offsets of S	state a	and	•	•	
Local Income Taxes					. 21
Rental Income and Expenses (So			).		E-1*
Retirement Plan Deduction, Keo					. 29
Rights of Taxpayers					. 51
Rollovers				22	and 24
Roth IRAs					
Rounding Off to Whole Dollars					. 20
Royalties					E-1*
	•			•	
S					
					D 4*
Sale of Home		•		•	
Schedules, Instructions for .		•	•	•	
Scholarship and Fellowship Gran		•			
S Corporations					. E-5*
Self-Employment Tax—					
Income Subject to					SE-2*
Deduction for One-Half of .					. 28
Signing Your Return					. 50
Social Security and Equivalent H	₹ailro	ad			
Retirement Benefits					. 24
Social Security Number				18	and 51
a	- ·				20. 24

3	
Sale of Home	2*
Schedules, Instructions for	1*
Scholarship and Fellowship Grants	20
S Corporations	-5*
Self-Employment Tax—	
Income Subject to SE-	2*
Deduction for One-Half of	28
Signing Your Return	50
Social Security and Equivalent Railroad	
Retirement Benefits	24
Social Security Number	51
Standard Deduction or Itemized Deductions 30-	-31
State and Local Income Taxes-Taxable	
Refunds, Credits, or Offsets of	21
Statutory Employees	6*
Student Loan Interest Deduction 13 and 26-	-28

#### Ŧ

•						
Tax and Credits						29-35
Figured by the IRS .						. 31
Other Taxes—						
Alternative Minimum Ta	ax					35-36
Lump-Sum Distributions	s.					. 24
IRAs, Other Retirement	Pla	ins. a		MŠA	s.	36-37
Recapture						. 37
Section $72(m)(5)$						. 37
Self-Employment Tax						SE-1*
Tax Rate Schedules						69
Tax Table	•	•	•		•	57-68
Taxes You Paid	:	•	•	•	•	A-2*
Taxpayer Advocate, Office of		•	•	•	•	5
Telephone Assistance—	•	•	•	•	•	
Federal Tax Information						10-12
TeleTax Information .	•	•	•	•	•	10-12
	•	•	•		20	and 36
Tip Income Tips Reported to Employer, U				· For		36 and 30
	Inco	oneci	eu	Tax	on	
Trusts—Foreign						B-2*

U Unemployment Compensa	tion							24
U.S. Citizens and Residen								
Living Abroad	·	·	•	•	·	14	and	19
W								
What if You Cannot Pay?						12	and	49
When Should You File?								14
Where Do You File? .				14	and	Bacl	k Co	ver
Who Must File							14	-15
Who Should File								14
Widows and Widowers, Q	Juali	fyin	g					18
Winnings-Prizes, Gambl				otter	ies			
(Other Income).							24	-26
Withholding-Federal Inc	ome	Tax	C I			37	and	51

\* These items may not be included in this package. To reduce printing costs, we have sent you only the forms you may need based on what you filed last year.

# Where Do You File?

What's Inside?

If an envelope addressed to "Internal Revenue Service Center" came with this booklet, please use it. If you do not have one or if you moved during the year, mail your return to the Internal Revenue Service Center shown that applies to you.



Envelopes without enough postage will be returned to you by the post office. If your envelope contains more than five pages or is oversized, it may need additional postage. Also, include your complete return address.

	THEN use this	THEN use this address if you:					
IF you live in	Are requesting a refund	Are not requesting a refund					
Florida, Georgia, South Carolina	Internal Revenue Service Center Atlanta, GA 39901-0102	Internal Revenue Service Center Atlanta, GA 39901-0002					
New Jersey, New York (New York City and counties of Nassau, Rockland, Suffolk, and Westchester)	Internal Revenue Service Center Holtsville, NY 00501-0102	Internal Revenue Service Center Holtsville, NY 00501-0002					
New York (all other counties), Connecticut, Maine, Massachusetts, New Hampshire, Rhode Island, Vermont	Internal Revenue Service Center Andover, MA 05501-0102	Internal Revenue Service Center Andover, MA 05501-0002					
Illinois, Iowa, Minnesota, Missouri, Wisconsin	Internal Revenue Service Center Kansas City, MO 64999-0102	Internal Revenue Service Center Kansas City, MO 64999-0002					
Delaware, District of Columbia, Maryland, Pennsylvania, Virginia	Internal Revenue Service Center Philadelphia, PA 19255-0102	Internal Revenue Service Center Philadelphia, PA 19255-0002					
Indiana, Kentucky, Michigan, Ohio, West Virginia	Internal Revenue Service Center Cincinnati, OH 45999-0102	Internal Revenue Service Center Cincinnati, OH 45999-0002					
Kansas, New Mexico, Oklahoma, Texas	Internal Revenue Service Center Austin, TX 73301-0102	Internal Revenue Service Center Austin, TX 73301-0002					
Alaska, Arizona, California (counties of Alpine, Amador, Butte, Calaveras, Colusa, Contra Costa, Del Norte, El Dorado, Glenn, Humboldt, Lake, Lassen, Marin, Mendocino, Modoc, Napa, Nevada, Placer, Plumas, Sacramento, San Joaquin, Shasta, Sierra, Siskiyou, Solano, Sonoma, Sutter, Fehama, Trinity, Yolo, and Yuba), Colorado, Idaho, Montana, Nebraska, Nevada, North Dakota, Oregon, South Dakota, Utah, Washington, Wyoming	Internal Revenue Service Center Ogden, UT 84201-0102	Internal Revenue Service Center Ogden, UT 84201-0002					
California (all other counties), Hawaii	Internal Revenue Service Center Fresno, CA 93888-0102	Internal Revenue Service Center Fresno, CA 93888-0002					
Alabama, Arkansas, Louisiana, Mississippi, North Carolina, Tennessee	Internal Revenue Service Center Memphis, TN 37501-0102	Internal Revenue Service Center Memphis, TN 37501-0002					
All APO and FPO addresses, American Samoa, nonpermanent residents of Guam or the Virgin Islands*, Puerto Rico ( <i>or if excluding income under Internal Revenue Code section 933</i> ), a foreign country: U.S. citizens and hose filing Form 2555, 2555-EZ, or 4563	Internal Revenue Service Center Philadelphia, PA 19255-0215 USA	Internal Revenue Service Center Philadelphia, PA 19255-0215 US					

\* Permanent residents of Guam should use: Department of Revenue and Taxation, Government of Guam, P.O. Box 23607, GMF, GU 96921; permanent residents of the Virgin Islands should use: V.I. Bureau of Internal Revenue, 9601 Estate Thomas, Charlotte Amalie, St. Thomas, VI 00802.

> **Instructions for Form 1040** When to file (page 14) What's new for 1999 (page 13) Commissioner's message (page 4) How to comment on forms (page 54) How to avoid common mistakes (page 50) Help with unresolved tax issues (page 5) Free tax help (pages 7 and 52) How to get forms and publications (page 7) Tax table (page 57) How to make a gift to reduce the public debt (page 51) Ø