

<u>OSHA Requirements</u>

Do not rely on personal protective equipment (PPE) devices alone to provide protection against hazards. Use PPE in conjunction with guards, engineering controls, and sound manufacturing practices

*eTools are "stand-alone", interactive, Web-based training tools specializing in occupational safety and health topics. They utilize graphical menus as well as expert system modules. These modules enable the user to answer questions, and receive reliable advice on how OSHA regulations apply to their work site. As indicated in the <u>disclaimer</u>, eTools do not create new OSHA requirements.

| <u>Home</u> | <u>Scope</u> | <u>FAQs</u> | <u>Glossary</u> | <u>Additional References</u> | | <u>Viewing/Printing Instructions</u> | <u>Credits</u> | <u>PPE Selection</u> | | <u>OSHA requirements</u> | <u>Disclaimer</u> |



www.osha.gov

Occupational Safety & Health Administration



GO Advanced Search A-Z Index



Search

Eye and Face Protection Scope FAQ's Glossary Additional References Viewing/Printing Instructions Credits Home PPE Selection OSHA Requirements • • • •



PPE Selection

- Impact
- Heat
- Chemicals
- Dust
- Optical Radiation

Personal protective equipment (PPE) for the eyes and face is designed to prevent or lessen the severity of injuries to workers. The employer must assess the workplace and determine if hazards that necessitate the use of eye and face protection are present or are likely to be present before assigning PPE to workers. [1910.132 (d)]

Selecting PPE for the Workplace

A hazard assessment should determine the risk of exposure to eye and face hazards, including those which may be encountered in an emergency. Employers should be aware of the possibility of multiple and simultaneous hazard exposures and be prepared to protect against the highest level of each hazard. [1910 Subpart I App B]

0	ANNE -	
	IMPACT	
ı	while -	DUST
b	Frank	
Э	OPTICAL	
	RADIATION	CHEMICAL

1

Hazard Assessment						
Hazard type	Examples of Hazard	Common Related Tasks				
Impact	Flying objects such as large chips, fragments, particles, sand, and dirt.	Chipping, grinding, machining, masonry work, wood working, sawing, drilling, chiseling, powered fastening, riveting, and sanding.				
<u>Heat</u>	Anything emitting extreme heat.	Furnace operations, pouring, casting, hot dipping, and welding.				
Chemicals	Splash, fumes, vapors, and irritating mists.	Acid and chemical handling, degreasing, plating, and working with blood.				
<u>Dust</u>	Harmful Dust.	Woodworking, buffing, and general dusty conditions.				
Optical Radiation	Radiant energy, glare, and intense light	Welding, torch-cutting, brazing, soldering, and laser work.				
		∧ тор				

| <u>Home</u> | <u>Scope</u> | <u>FAQs</u> | <u>Glossary</u> | <u>Additional References</u> | | <u>Viewing/Printing Instructions</u> | <u>Credits</u> | <u>PPE Selection</u> | <u>OSHA Requirements</u> |

Occupational Safety & Health Administration



GO Advanced Search A-Z Index



Viewing/Printing Eye and Face Protection **PPE Selection** OSHA Requirements • • • **PPE Selection: Impact Hazards**

Search

PPE Selection

- Impact Hazards
- Spectacles
- Goggles
- Face Shields
- Heat
- Chemicals
- Dust
- Optical Radiation

The majority of impact injuries result from flying or falling objects, or sparks striking the eye. Most of these objects are smaller than a pin head and can cause serious injury such as punctures, abrasions, and contusions.

While working in a hazardous area where the worker is exposed to flying objects, fragments, and particles, primary protective devices such as safety spectacles with side shields or goggles must be worn. Secondary protective devices such as face shields are required in conjunction with primary protective devices during severe exposure to impact hazards.



PPE Devices for Heat Hazards							
Spectacles	Primary protectors intended to shield the eyes from a variety of heat hazards.						
<u>Goggles</u>	Primary protectors intended to shield the eyes against liquid or chemical splash, irritating mists, vapors, and fumes.						
<u>Face</u> <u>Shields</u>	Secondary protectors intended to protect the entire face against exposure to chemical hazards.						

| Home | Scope | FAQs | Glossary | Additional References | | <u>Viewing/Printing Instructions</u> | <u>Credits</u> | <u>PPE Selection</u> | <u>OSHA Requirements</u> |

Back to Top

www.osha.gov

www.dol.gov

Occupational Safety & Health Administration



GO Advanced Search A-Z Index



Search

Eye and Face Protection Scope FAQ's Glossary Additional References Viewing/Printing Instructions Credits Home PPE Selection OSHA Requirements • • • •



PPE Selection

- Impact Hazards
- Spectacles
- Goggles
- Face Shields
- Heat
- Chemicals
- Dust
- Optical Radiation

Impact Hazards: Safety Spectacles

Safety spectacles are intended to shield the wearer's eyes from impact hazards such as flying fragments, objects, large chips, and particles. Workers are required to use eye safety spectacles with side shields when there is a hazard from flying objects. Non-side shield spectacles are not acceptable eye protection for impact hazards. [1910.133(a)(2), 1915.153(a)(2)]

The frames of safety spectacles are constructed of metal and/or plastic and can be fitted with either corrective or plano impact-resistant lenses.



Side shields may be incorporated into the frames of safety spectacles when needed. Consider each component of safety spectacles when selecting the appropriate device for your workplace.

- ∠ <u>Lenses</u>
- 🖉 Frames
- ✓ Side Shields

Lenses

The lenses of safety spectacles are designed to resist moderate impact from flying objects and particles.

- ∠ Plano lenses:
 - Should be used by workers who do not require vision correction

 - Are available in clear, filtered, or tinted lenses
- ✓ Prescription (Rx) lenses:
 - Should be used by workers who require vision correction
 - ✓ May be clear, filtered, or tinted
 - May include removable lenses



Fig. 1: Plano Lenses



Frames

The safety spectacle frames must fit comfortably and correctly to offer the necessary protection.

- ✓ Spatula temples:
 - ✓ Fit over the ear
 - ✓ Can be either fixed or adjustable
 - ✓ Are available in metal or plastic

∠ Cable temples:

- ✓ Fit around the ear
- $_{{\ensuremath{\mathscr E}}}$ Can be either fixed or adjustable
- ✓ Are available in metal or plastic

- ✓ Are easily adjustable for a secure fit
- ✓ Are useful for tasks requiring movement

- Are available in a variety of sizes
- Are available in fixed or adjustable types
- May have adjustable nose pads with pliable arms



Spatula Temples



Fig. 4: Headband Temples



Adjustable Nose Pads

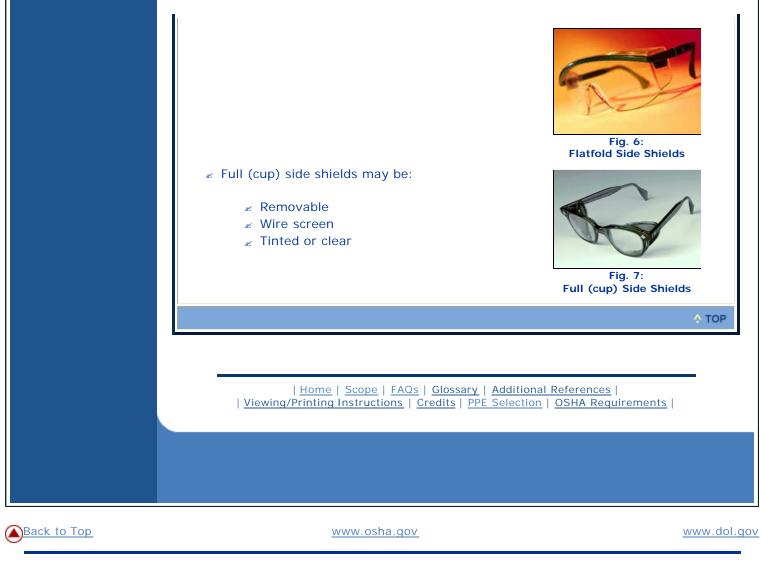
🛧 ТОР

Side Shields

Side shields provide angular protection from impact hazards *in addition* to frontal protection.

Flatfold or semi side shields:

- ∠ May be part of or attached to the temple
- ✓ Are permanent or removable
- Are solid or ventilated
- ∠ Are tinted or clear



Contact Us | Freedom of Information Act | Customer Survey Privacy and Security Statement | Disclaimers

Occupational Safety & Health Administration



GO Advanced Search A-Z Index



 Eye and Face Protection
 Scope
 FAQ's
 Glossary
 Additional References
 Viewing/Printing Instructions
 Credits

 Home
 PPE Selection
 OSHA Requirements
 • • •

Search



PPE Selection

Impact Hazards

- Spectacles

- Goggles

Impact Hazards: Safety Goggles

Safety goggles are intended to shield the wearer's eyes from impact hazards such as flying fragments, objects, large chips, and particles. Goggles fit the face immediately surrounding the eyes and form a protective seal around the eyes. This prevents objects from entering under or around the goggles.

Safety goggles may incorporate prescription lenses mounted behind protective lenses for individuals requiring vision correction. Take time to consider



specific lens, frame, and ventilation options when selecting safety goggles.

- ∠ Lenses
- ∡ Frames
- ∠ Ventilation

Lenses

Safety goggles lenses are designed and tested to resist moderate impact.

∠ Clear lenses:

- ✓ May incorporate prescription lenses
- Do not provide special protection against optical radiation



Fig. 1: Clear, Removable Lenses

🛧 TOP

Frames

Safety goggle frames must be properly fitted to the worker's face to form a protective seal around the eyes. Poorly fitted goggles will not offer the necessary protection.

∠ Cover the eye sockets completely

- Face Shields

- Heat
- Chemicals
- Dust
- Optical Radiation

- Are available with direct or indirect ventilation
- ✓ May be rigid or flexible

∠ Cover safety goggles:

- ✓ May be worn over corrective spectacles without disturbing the adjustment of the spectacles
- Are available in direct, indirect, or non ventilated types
- ✓ May be rigid or flexible

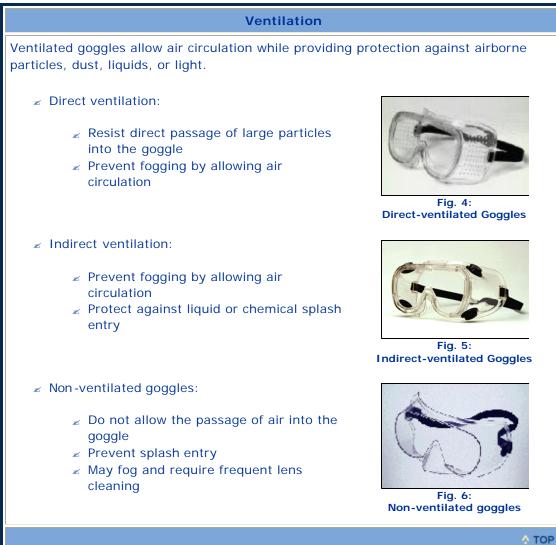


Fig. 2: Eye Cup Goggles



Fig. 3: Cover Goggles

🛧 TOP





Contact Us | Freedom of Information Act | Customer Survey Privacy and Security Statement | Disclaimers

Occupational Safety & Health Administration



GO Advanced Search A-Z Index



Search

Eye and Face Protection Scope FAQ's Glossary Additional References Viewing/Printing Instructions Credits Home PPE Selection OSHA Requirements • • • •



PPE Selection

- Impact Hazards
- Spectacles
- Goggles
- Face Shields
- Heat
- Chemicals
- Dust
- Optical Radiation

Impact Hazards: Face Shields

Face shields are intended to protect the entire face or portions of it from impact hazards such as flying fragments, objects, large chips, and particles. When worn alone, face shields *do not* protect employees from impact hazards. Use face shields in combination with safety spectacles or goggles, even in the absence of dust or potential splashes, for additional protection beyond that offered by spectacles or goggles alone.



Face shield windows are made with different transparent materials and in varying degrees or levels

of thickness. These levels should correspond with specific tasks. Window and headgear devices are available in various combinations to enable the worker to select the appropriate equipment:

- ∠ <u>Windows</u>
- ∠ <u>Headgear</u>

Windows

Face shield windows extend from the brow to below the chin and across the entire width of the face.

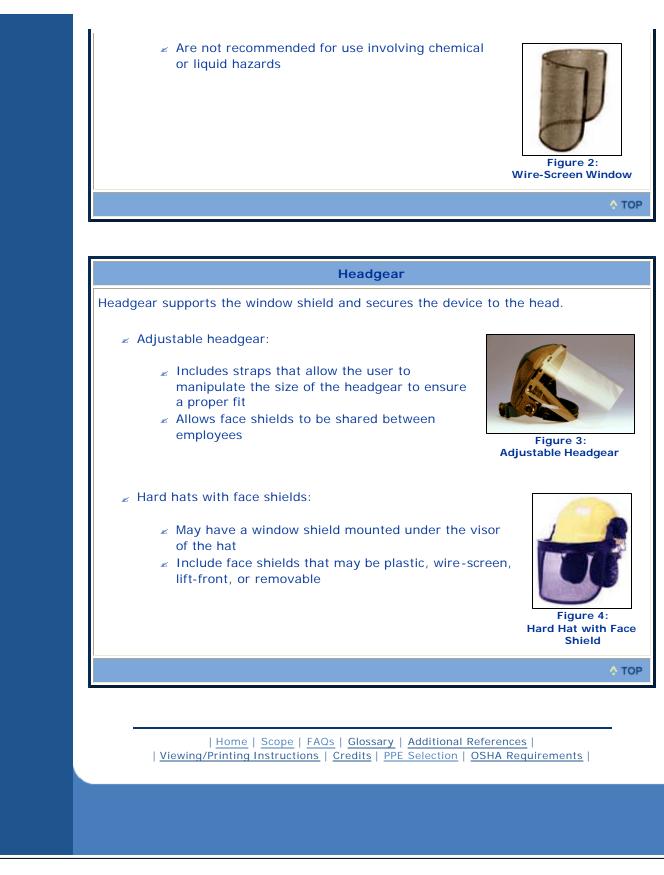
- & Windows are available in both removable or lift-front designs:
 - ∠ Removable windows allow the replacement of damaged windows.
 - Lift-front windows may be raised, as needed, or left in the lowered position.
- ∠ Plastic windows:
 - Protect against light impact
 - ✓ May include a glass insert
 - Are available clear or filtered



Figure 1: Plastic Window

- Wire-screen windows:

 - Ø Protect against some moderate impact



Back to Top

www.osha.gov

www.dol.gov



Viewing/Printing Instructions | Credits | PPE Selection | OSHA Requirement

Back to Top

www.osha.gov

www.dol.gov

<u>Contact Us</u> | <u>Freedom of Information Act</u> | <u>Customer Survey</u> <u>Privacy and Security Statement</u> | <u>Disclaimers</u>

U.S. Department of Labor Occupational Safety & Health Administration



www.osha.gov

Search

Eye and Face Pro	tection	Scope	FAQ's	Glossary	Additional References	Viewing/Printing Instructions	Credits
61001	Home	PPE Selection		OSHA Requirements		• • •	



PPE Selection

Impact Hazards

- Spectacles

Heat: Safety Spectacles

Safety spectacles with side shields are used as primary protection to shield the eyes from heat hazards. To adequately protect the eyes and face from high temperature exposure, use safety spectacles in combination with a heat-reflective face shield.

The frames of safety spectacles are constructed out of metal and/or plastic and can be fitted with either corrective or plano impact-resistant lenses. Side shields are incorporated into the frames of safety spectacles when workplace operations



expose workers to angular impact hazards. Consider each component of safety spectacles when selecting the appropriate device for your workplace.

- ∠ Lenses
- ∠ Frames

Lenses

The lenses of safety spectacles are designed to resist moderate impact from flying objects and particles.

- ∠ Plano lenses:
 - Should be used by workers who do not require vision correction
 - ✓ May be flat or curved
 - Are available in clear, filtered, or tinted lenses
 - ✓ May include removable lenses
- ∠ Prescription (Rx) lenses:
 - Should be used by workers who require vision correction
 - ✓ May be clear, filtered, or tinted
 - May include removable lenses
- ✓ Filter Lenses:
 - Use various shades of filter lenses that protect against specific levels of optical



Fig. 1: Plano Lenses



Prescription Lenses

- Face Shields

- Goggles

- Chemicals
- Dust

Heat

Optical Radiation

radiation

- ✓ 1910.133(a)(5) -General Industry
- ✓ <u>1915.153 (a)(4)</u> -Maritime
- ✓ <u>1926.102(b)(1)</u> -Construction
- Special Purpose Lenses:
 - Are used for visual tasks that require unusual filtering of light
 - Examples include but are not limited to:
 - ∠ photochromic lenses
 - ✓ didymium containing
 - ∠ cobalt containing
 - ${\scriptstyle \measuredangle}$ uniformly tinted
 - ✓ prescription lenses
 - May not correspond to specific filter lens shades
 - May not provide adequate protection against ultraviolet and/or infrared radiation
 - May involve a lift-front device that is permanently attached or snaps-on and may be raised or lowered



Fig. 3: Filter Lenses



Fig. 4: Special Purpose Lenses

🛧 TOP

Frames

The safety spectacle frames must fit comfortably and correctly to offer the necessary protection.

- ∠ Spatula temples:
 - ✓ Fit over the ear
 - ∠ Can be either fixed or adjustable
 - ✓ Are available in metal or plastic



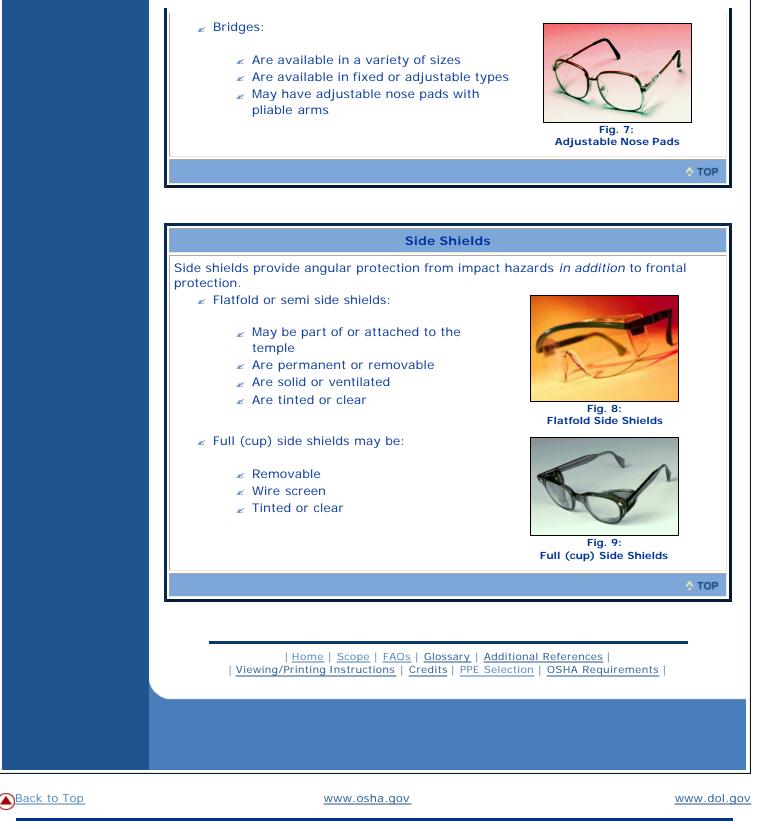
Fig. 5: Spatula Temples

✓ Cable temples:

- ✓ Fit around the ear
- ∠ Are available in metal or plastic
- - ✓ Are easily adjustable for a secure fit
 - ✓ Are useful for tasks requiring movement



Fig. 6: Headband Temples



Contact Us | Freedom of Information Act | Customer Survey Privacy and Security Statement | Disclaimers

Occupational Safety & Health Administration



GO Advanced Search A-Z Index



Search

Eye and Face Protection Scope FAQ's Glossary Additional References Viewing/Printing Instructions Credits Home PPE Selection OSHA Requirements • • • •

Heat: Safety Goggles

Safety goggles are used as primary protection to shield the eyes from heat hazards. Goggles form a protective seal around the eyes, preventing objects or liquids from entering under or around the goggles. This is especially important when working with or around molten metals that may splash.

When employees are exposed to high temperatures, additional protection beyond that offered by primary protectors may be required. Use safety goggles in



combination with a heat-reflective face shield for severe temperatures exposure. Consider specific lens, frame, and ventilation options when selecting safety goggles.

- 😹 Lenses
- ∠ <u>Frames</u>
- ∠ Ventilation

Lenses

Safety goggles lenses are designed and tested to resist moderate impact.

- - ✓ Are available with removable lenses
 - ✓ May incorporate prescription lenses
 - Do not provide special protection against optical radiation

✓ Filter lenses:

- Provide eye protection for performing tasks involving intense light.
- ∠ Available with removable lens types
- ✓ May incorporate prescription lenses
- ✓ Filter lens requirements



Fig. 1: Clear, Removable Lenses



Fig. 2: Filter Lenses

∠ Special purpose lenses:



PPE Selection

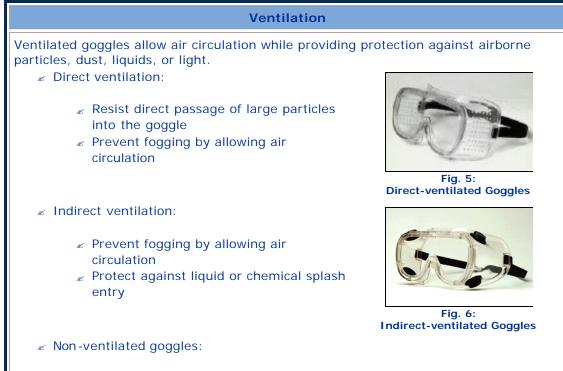
- Impact Hazards
- Heat
 - Spectacles
- Goggles
- Face Shields
- Chemicals
- Dust
- Optical Radiation

- Are used for particular visual tasks that may include exposure to high temperatures
- 🖉 May be photochromic

TOP

Frames Safety goggle frames must be properly fitted to the worker's face to form a protective seal around the eyes. Poorly fitted goggles will not offer the necessary protection. ∠ Eyecup safety goggles: ✓ Cover the eye sockets completely Are available with direct or indirect ventilation Fig. 3: Eye Cup Goggles May be rigid or flexible ✓ Cover safety goggles: May be worn over corrective spectacles without disturbing the adjustment of the spectacles Are available in direct, indirect, or nonventilated types Fig. 4: Cover Goggles ✓ May be rigid or flexible

🛧 TOP



∠ Do not allow the passage of air into the



<u>Contact Us</u> | <u>Freedom of Information Act</u> | <u>Customer Survey</u> <u>Privacy and Security Statement</u> | <u>Disclaimers</u>

Occupational Safety & Health Administration



GO Advanced Search A-Z Index



Search

Eye and Face Protection Scope FAQ's Glossary Additional References Viewing/Printing Instructions Credits Home PPE Selection OSHA Requirements • • •

Heat: Face Shields

PPE Selection

- Impact Hazards
- Heat
- Spectacles
- Goggles
- Face Shields
- Chemicals
- Dust
- Optical Radiation

Heat-reflective and wire-screen face shields are intended to shield the entire face from a range of heat hazards. Specific hazards associated with heat include high temperatures, splash from molten metal, and hot sparks. Face shields are considered secondary protectors to be used *in addition* to primary protection such as safety spectacles or goggles.

Face shield windows are made with different transparent materials and in varying degrees or levels of thickness. The thickness of the face



shield window should be matched to the task. Window and headgear devices come in various styles in order to enable the worker to select the appropriate equipment.

- ∠ Windows
- ∠ <u>Headgear</u>

Windows

Face shield windows extend from the brow to below the chin and across the entire width of the face.

- $_{{\ensuremath{\not \ensuremath{ \ensuremath{$

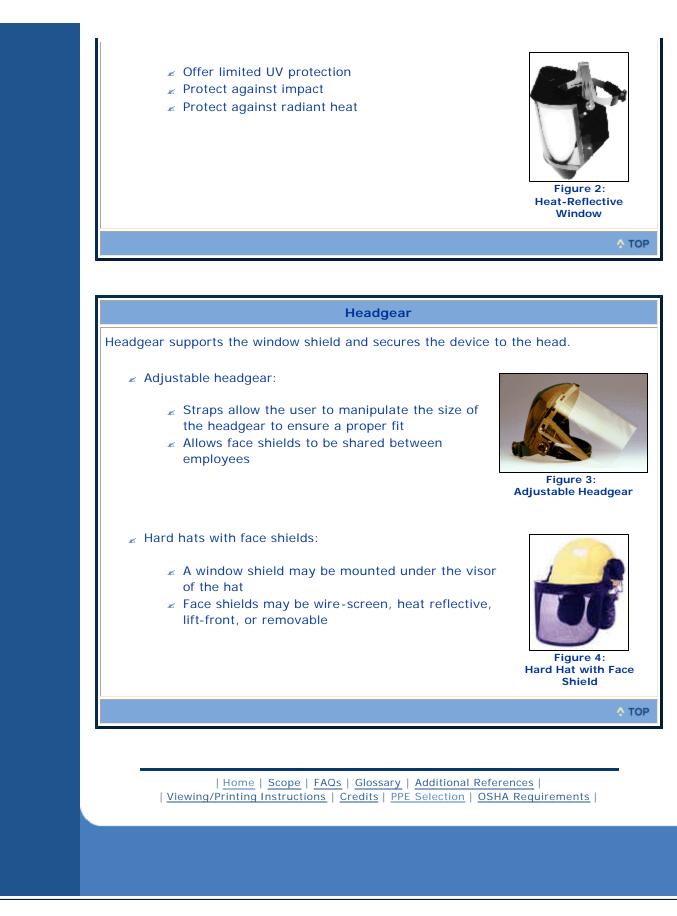
 - Lift-front windows may be raised, as needed, or left in the lowered position.
- ✓ Wire-screen windows:

 - 🖉 Protect against moderate impact
 - Not recommended for use involving chemical or liquid hazards



Figure 1: Wire-Screen Window

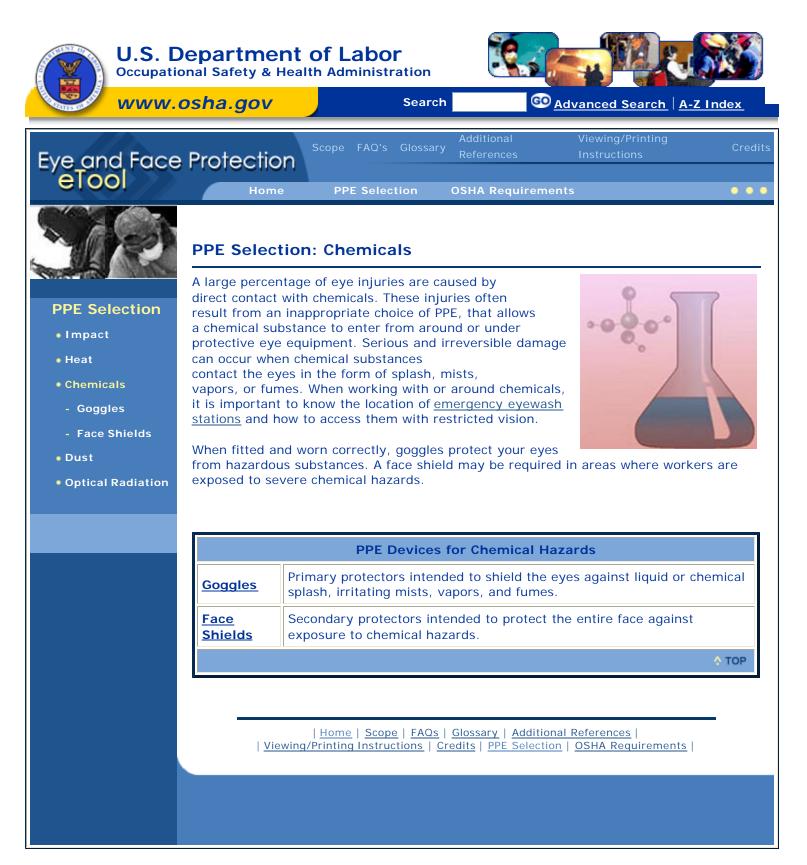
 ${\scriptstyle \measuredangle}$ Heat-reflective windows:



Back to Top

www.osha.gov

www.dol.gov



Back to Top

www.osha.gov

www.dol.gov

Contact Us | Freedom of Information Act | Customer Survey Privacy and Security Statement | Disclaimers

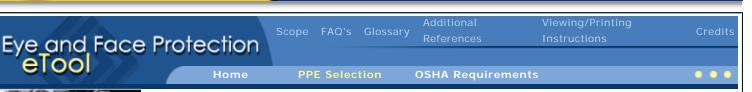
Occupational Safety & Health Administration



GO Advanced Search A-Z Index



Search



Chemicals: Goggles

PPE Selection

- Impact
- Heat
- Chemicals
- Goggles
- Face Shields
- o Dust
- Optical Radiation

Safety goggles protect the eyes, eye sockets, and the facial area immediately surrounding the eyes from a variety of chemical hazards. Goggles form a protective seal around the eyes, preventing objects or liquids from entering under or around the goggles. This is especially important when working with or around liquids that may splash, spray, or mist.

Safety goggles may incorporate prescription lenses mounted behind protective lenses for individuals requiring vision correction. Take time to consider specific lens, frame, and ventilation options when selecting safety goggles

- 🖉 Lenses
- ✓ Frames
- ✓ Ventilation

Lenses

Safety goggles lenses are designed and tested to resist moderate impact.

- ✓ Clear lenses:
 - Are available with removable lenses
 - ✓ May incorporate prescription lenses
 - ✓ Do not provide special protection against optical radiation




Fig. 1: Clear, Removable Lenses

TOP

Frames

Safety goggle frames must be properly fitted to the worker's face to form a protective seal around the eyes. Poorly fitted goggles will not offer the necessary protection.



Eyecup safety goggles:

- ✓ Cover the eye sockets completely
- Are available with direct or indirect ventilation
- ✓ Cover safety goggles:
 - May be worn over corrective spectacles without disturbing the adjustment of the spectacles
 - Are available in direct, indirect, or nonventilated types
 - ✓ May be rigid or flexible

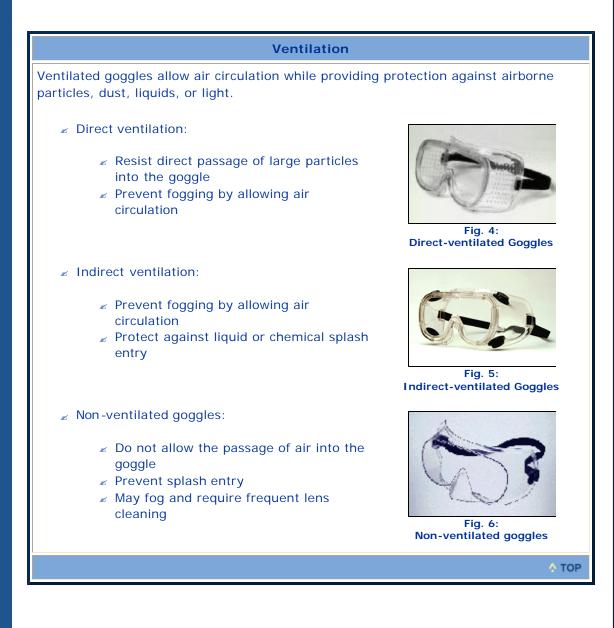


Fig. 2: Eye Cup Goggles



Fig. 3: Cover Goggles

🛧 ТОР





<u>Contact Us</u> | <u>Freedom of Information Act</u> | <u>Customer Survey</u> <u>Privacy and Security Statement</u> | <u>Disclaimers</u>

Occupational Safety & Health Administration



CO Advanced Search A-Z Index



PPE Selection

Impact

Chemicals

- Goggles

- Face Shields

Optical Radiation

• Heat

• Dust

Search

Eye and Face Protection Scope FAQ's Glossary Additional References Viewing/Printing Instructions Credits Home PPE Selection OSHA Requirements • • • •

Chemicals: Face Shields

Face shields are intended to protect the entire face from a variety of chemical hazards. All face shields are considered secondary protection and must be used *in addition* to safety goggles to provide adequate protection.

Face shield windows are made with different transparent materials and in varying degrees or levels of thickness. These levels should be correspond with specific tasks. Window and headgear devices are available in various



combinations in order to enable the worker to select the appropriate equipment:

- ∠ Windows
- ∠ <u>Headgear</u>

Windows

Face shield windows extend from the brow to below the chin and across the entire width of the face.

- Windows are available in both removable or lift-front designs:
 - Removable windows allow the replacement of damaged windows.
 - Lift-front windows may be raised, as needed, or left in the lowered position.

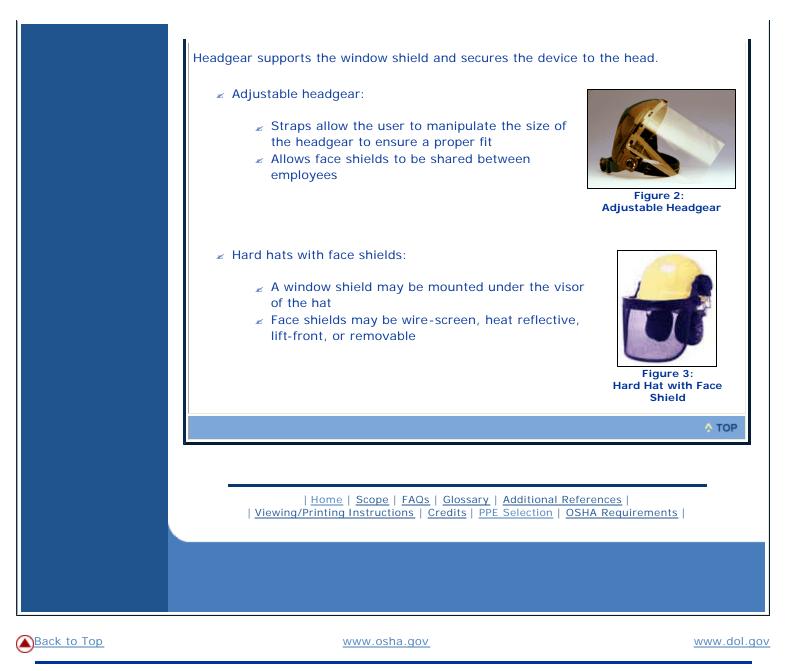
- Protect against light impact and splash
- ✓ May include a glass insert
- ∠ Available clear or filtered



Figure 1: Plastic Window

TOP

Headgear



<u>Contact Us</u> | <u>Freedom of Information Act</u> | <u>Customer Survey</u> <u>Privacy and Security Statement</u> | <u>Disclaimers</u>



Contact Us | Freedom of Information Act | Customer Survey Privacy and Security Statement | Disclaimers

Occupational Safety & Health Administration



GO Advanced Search A-Z Index



0						
Eye and Face Protection	Scope	FAQ's	Glossary	Additional References	Viewing/Printing Instructions	Credits
Home	PP	PPE Selection		OSHA Requirements		• • •

Search

Dust: Goggles

PPE Selection

- Impact
- Heat
- Chemicals
- Dust
- Goggles
- Optical Radiation

Safety goggles are intended to protect the eyes against dust hazards. Goggles form a protective seal around the eyes, preventing nuisance dust from entering under or around the goggles. Ventilation should be adequate, but well protected from dust entry.

Safety goggles may incorporate prescription lenses mounted behind protective lenses for individuals requiring vision correction. Take time to consider



specific lens, frame, and ventilation options when selecting safety goggles

- ∠ Lenses
- ✓ Frames
- ✓ Ventilation

Lenses

Safety goggles lenses are designed and tested to resist moderate impact.

- ✓ Clear lenses:
 - Are available with removable lenses
 - May incorporate prescription lenses
 - Do not provide special protection against optical radiation



Fig. 1: Clear, Removable Lenses

🛧 TOP

Frames

Safety goggle frames must be properly fitted to the worker's face to form a protective seal around the eyes. Poorly fitted goggles will not offer the necessary protection.

∠ Cover the eye sockets completely

- Are available with direct or indirect ventilation
- ✓ May be rigid or flexible

∠ Cover safety goggles:

- May be worn over corrective spectacles without disturbing the adjustment of the spectacles
- Are available in direct, indirect, or nonventilated types
- ✓ May be rigid or flexible



Fig. 2: Eye Cup Goggles



Fig. 3: Cover Goggles

🛧 TOP

Ventilation

Ventilated goggles allow air circulation while providing protection against airborne particles, dust, liquids, or light.

- ✓ Direct ventilation:
 - Resist direct passage of large particles into the goggle
 - Prevent fogging by allowing air circulation

✓ Indirect ventilation:

- Prevent fogging by allowing air circulation
- Protect against liquid or chemical splash entry

Non-ventilated goggles:

- Do not allow the passage of air into the goggle
- ✓ Prevent splash entry
- May fog and require frequent lens cleaning



Fig. 4: Direct-ventilated Goggles



Fig. 5: Indirect-ventilated Goggles

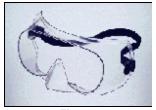
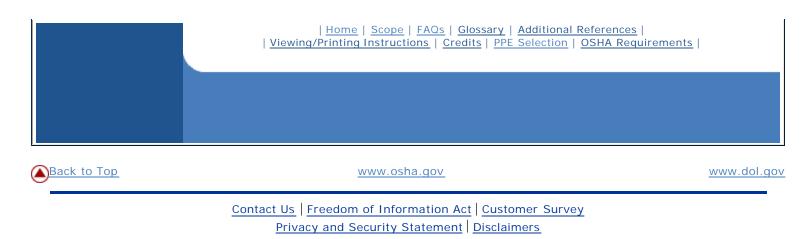


Fig. 6: Non-ventilated goggles

🛧 тор



Occupational Safety & Health Administration



GO Advanced Search A-Z Index



a dov

Search

Eye and Face Protection Scope FAQ's Glossary Additional References Viewing/Printing Instructions Credits Home PPE Selection OSHA Requirements 0 0



PPE Selection

- Impact
- Heat
- Chemicals
- Dust
- Optical Radiation
- Filter Lenses
- Welding
- Lasers
- Glare

PPE Selection: Optical Radiation

Laser work and similar operations create intense concentrations of heat, ultraviolet, infrared, and reflected light radiation. A laser beam, of sufficient power, can produce intensities greater than those experienced when looking directly at the sun. Unprotected laser exposure may result in eye injuries including retinal burns, cataracts, and permanent blindness. When lasers produce invisible ultraviolet, or other radiation, both employees and visitors should use appropriate eye protection at all times.

Determine the maximum power density, or intensity, lasers produce when workers are exposed to laser beams. Based on this knowledge, select lenses that protect against the maximum intensity. The selection of laser protection should depend upon the lasers in use and the operating conditions. Workers with exposure to laser beams must be furnished suitable laser protection. [1926.102(b)(2)]

- ✓ Lens Requirements
- ✓ Glare Protection

Lens Requirements

When selecting filter lenses, begin with a shade too dark to see the welding zone. Then try lighter shades until one allows a sufficient view of the welding zone without going below the minimum protective shade.

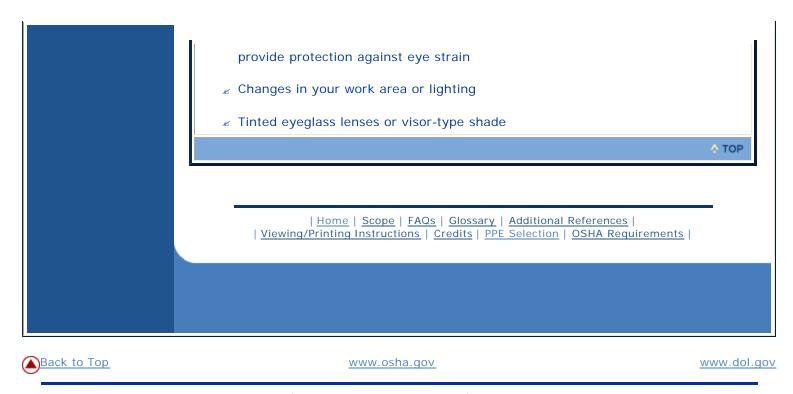
- ✓ <u>1910.133(a)(5)</u> -General Industry
- ∠ <u>1926.102(b)(1)</u> -Construction

\land ТОР

Glare Protection

Control Glare with:

 $_{\mathscr{L}}$ Special-Purpose Spectacles that include filter or special-purpose lenses to



Contact Us | Freedom of Information Act | Customer Survey Privacy and Security Statement | Disclaimers

Occupational Safety & Health Administration



GO Advanced Search A-Z Index



lov

Search

Eye and Face Protection Scope FAQ's Glossary Additional References Viewing/Printing Instructions Credits Home PPE Selection OSHA Requirements • • •



PPE Selection

- Impact
- Heat
- Chemicals
- Dust
- Optical Radiation
- Filter Lenses
- Welding
- Lasers
- Glare

Optical Radiation: Welding Protection

The intensity of visible light and radiant energy produced by welding operations varies depending on the task, the electrode size, and the arc current. Workers involved in welding, cutting, and brazing operations must use appropriate welding protection depending on specific welding operations. [1926.102(a)(5)]

Only filter lenses with the appropriate shade number will provide protection against optical radiation. <u>Filter lenses</u> must coincide to specific radiant energy exposure. Welding protectors are constructed of heat resistant material such as vulcanized fiber or fiberglass and fitted with a filtered lens to protect workers eyes from burns caused by infrared or other intense radiant energy. These devices protect the eyes and face from flying sparks, metal spatter, and slag chips produced during welding, brazing, soldering, and cutting.



Welding helmets are secondary protectors intended to shield the eyes and face from optical radiation, heat, and impact. Use welding helmets *in addition* to primary protection such as safety spectacles or goggles to provide adequate protection.

- ✓ Windows and Shields
- <mark>∞ <u>Headgear</u></mark>

Windows and Shields

Stationary windows:

- $_{{\ensuremath{\mathscr{Z}}}}$ May include easily removable filter and cover plates
- Are available in many filter lens shades in order to provide appropriate protection



Figure 1: Stationary Window

Lift-front windows:

Include an adjustable feature, which allows the user to lift the window



Are available in many filter lens shades in order to provide appropriate protection

Hand held shields:

- May be desired for certain welding operations that allow workers to hold their welding protection
- ✓ May include easily removable filter and cover plates
- Are available in many filter lens shades in order to provide appropriate protection

Welding goggles:

- Use filter lenses to protect the eyes from optical radiation
- ✓ Do not provide face protection
- ✓ Available in eyecup or cover types



Figure 2: Lift-front Window




Figure 3: Hand-held Shield



Figure 4: Welding Goggles

🛧 ТОР

Headgear

Headgear:

- Supports the window and secures the the device to the worker's head.
- Welding helmets are heat and electricity insulated and flame resistant



Figure 5: Headgear

🛧 ТОР



Back to Top

www.osha.gov

www.dol.gov

<u>Contact Us</u> | <u>Freedom of Information Act</u> | <u>Customer Survey</u> <u>Privacy and Security Statement</u> | <u>Disclaimers</u>



Occupational Safety & Health Administration



GO Advanced Search A-Z Index



Search






PPE Selection

- Impact
- Heat
- Chemicals
- o Dust
- Optical Radiation
- Filter Lenses
- Welding
- Lasers
- Glare

Optical Radiation: Laser Protection

Laser work and similar operations create intense concentrations of heat, ultraviolet, infrared, and reflected light radiation. A laser beam, of sufficient power, can produce intensities greater than those experienced when looking directly at the sun. Unprotected laser exposure may result in eye injuries including retinal burns, cataracts, and permanent blindness. When lasers produce invisible ultraviolet, or other radiation, both employees and visitors should use appropriate eye protection at all times.



Determine the maximum power density, or intensity, lasers produce when workers are exposed to laser beams. Based on this knowledge, select lenses that protect against the maximum intensity. The selection of laser protection should depend upon the lasers in use and the operating conditions. Workers with exposure to laser beams must be furnished suitable laser protection. [1926.102(b)(2)]

- ✓ Lens Requirements
- ✓ Selecting Laser Safety Glass

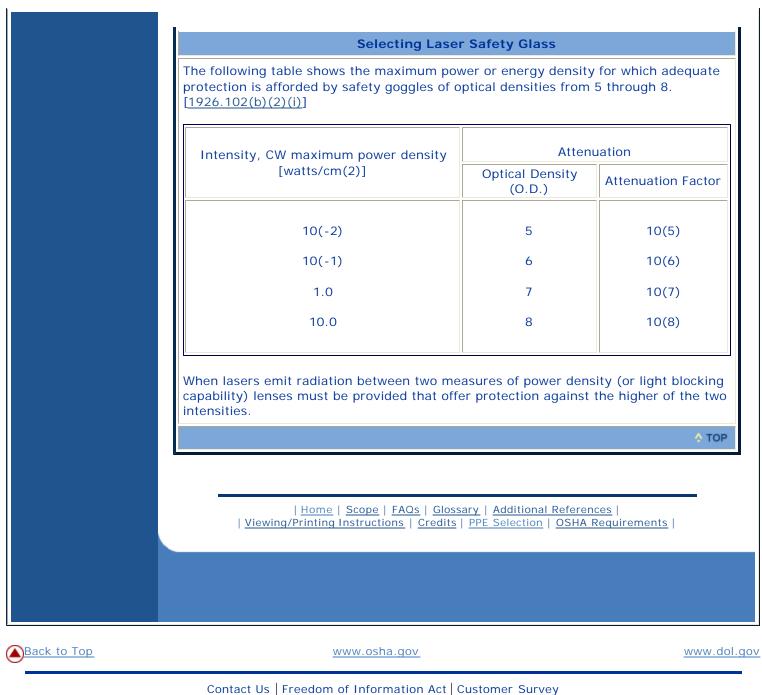
Lens Requirements

Every pair of laser safety spectacles or goggles must bear a label with the following information:

- ✓ Windows are available in both removable or lift-front designs:
 - ✓ Removable windows allow the replacement of damaged windows.
 - Lift-front windows may be raised, as needed, or left in the lowered position.



♦ TOP



<u>Contact Us | Freedom of Information Act | Customer Surve</u> <u>Privacy and Security Statement | Disclaimers</u>

U.S. Department of Labor

Occupational Safety & Health Administration





Additional Viewing/Printing Scope FAQ's Glossary References Instructions	
Eye and Face Protection	lits
Home PPE Selection OSHA Requirements	•

OSHA Requirements

OSHA Requirements

- OSHA Standards
- Training
- PPE Criteria
- Fitting
- Maintenance
- Rx Lenses

OSHA requires employers to ensure the safety of all employees in the work environment. Eye and face protection must be provided whenever necessary to protect against chemical, environmental, and radiological hazards or mechanical irritants.

Ensuring worker safety includes conducting a workplace hazard assessment and providing adequate training for all workers who require eye and face protection. When employees are trained to work safely, through the following requirements, they should be able to anticipate and avoid injury from job related hazards.



- ✓ OSHA Standards
- <u>Training and Qualification of Employees</u>
- Criteria for PPE
- ✓ Fitting of PPE
- ✓ Maintenance and Care of PPE
- ✓ Contacts and Prescription (Rx) Lenses

OSHA Standards

The following OSHA standards provide mandatory requirements and compliance assistance for employers when selecting proper eye and face protection:

- ✓ <u>1910.132</u> -General requirements
- ✓ 1910.133 -General Industry
- ∠ <u>1915.153</u> Maritime
- ∠ 1926.102 -Construction

The employer shall ensure that each affected employee uses appropriate eye or face protection when exposed to eye or face hazards from flying particles, molten metal, liquid chemicals, acids or caustic liquids, chemical gases or vapors, or potentially injurious light radiation. To select PPE for the workplace, see the Hazard Assessment module.

🛧 TOP

Training and Qualification of Employees

Employers must provide training for each employee who is required to use PPE in the workplace. [1910.132(f)]

- Each employee shall be trained to know at least the following:
 - ✓ When PPE is necessary
 - ✓ What PPE is necessary
 - Bow to properly don, doff, adjust, and wear PPE
 - ∠ Limitations of the PPE
 - $_{\ensuremath{\mathscr{Z}}}$ Proper care, maintenance, useful life, and disposal of the PPE
- ∠ All training should be conducted by a knowledgeable designated person.
- ${\ensuremath{\, \ensuremath{\, \ensuremath{\,$
- Each affected employee shall demonstrate an understanding of the training specified and the ability to use PPE properly, before being allowed to perform work requiring the use of PPE.
- Employers who allow their employees to wear eye and face protection on a voluntary basis when not required by OSHA or the employer must implement limited provisions of a PPE program. For all other voluntary users, an additional written eye and face protection program that covers proper maintenance procedures must be implemented.

Retraining

- When the employer has reason to believe that any affected employee who has already been trained does not have the understanding and skill required, the employer shall retrain that employee. Circumstances where retraining is required include, but are not limited to, situations where:
 - ∠ Changes in the workplace render previous training obsolete
 - *«* Changes in the types of PPE to be used render previous training obsolete
 - Inadequacies in an affected employee's knowledge or use of assigned PPE indicate that the employee has not retained the requisite understanding or skill

Written Certification

The employer shall verify that each affected employee has received and understood the required training through a written certification that contains the name of each employee trained, the date(s) of training, and the subject of the certification.

Handling Emergencies

If an eye injury occurs, quick action can prevent a permanent disability. For this reason:





- Emergency eyewashes should be placed in all hazardous areas
- ${\ensuremath{\, \ensuremath{ \$
- Employees must know where the closest eyewash station is and how to get there with restricted vision

🛧 TOP

Criteria for PPE

Eye and face protection must comply with the American National Standards Institute, ANSI Z87.1-1989 standard if purchased after July 5, 1994 or ANSI Z87.1-1968 if purchased before July 5, 1994. [1910.133(b)(1), 1915.153(b), 1926.102(a)(2)]

- ✓ Eye and face PPE shall be distinctly marked to facilitate identification of the manufacturer. [1910.133(a)(4)]
- The following minimum requirements must be met by all protective devices. Protectors shall:
 - Provide adequate protection against the particular hazards for which they are designed
 - $_{\ensuremath{\mathscr{E}}}$ Be of safe design and construction for the work to be performed
 - Be reasonably comfortable when worn under the designated conditions
 - Fit snugly and not unduly interfere with the movements of the wearer
 - ∠ Be durable
 - ✓ Be capable of being disinfected
 - ✓ Be easily cleanable
 - Be distinctly marked to facilitate identification only of the manufacturer

🛧 TOP

Fitting of PPE

Consideration should be given to comfort and fit. Poorly fitting eye and face protection will not offer the necessary protection. [1926.102(a)(6)(iii)]

- Fitting of goggles and safety spectacles should be done by someone skilled in the procedure.
 - Prescription safety spectacles should be fitted only by qualified optical personnel.

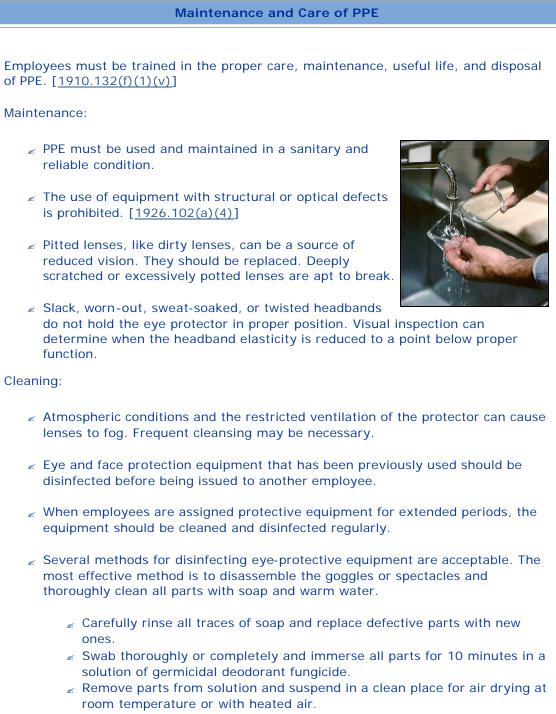


- Devices with adjustable features should be fitted on an individual basis to provide a comfortable fit that maintains the device in the proper position.
- Eye protection from dust and chemical splash should form a protective seal when fitted properly.



Welding helmets and face shields must be properly fitted to ensure that they will not fall off during work operations.

TOP



Do not rinse after removing parts from the solution because this will remove the germicidal residue that retains its effectiveness after drying. Storage:

- Goggles should be kept in a case when not in use. Spectacles, in particular, should be given the same care as one's own glasses, since the frame, nose pads, and temples can be damaged by rough usage.
- Items should be placed in a clean, dust-proof container, such as a box, bag, or plastic envelope, to protect them until reissue.

TOP



Contact Us | Freedom of Information Act | Customer Survey Privacy and Security Statement | Disclaimers



Scope and Application

OSHA's Eye and Face Protection eTool provides compliance assistance to employers and employees, helps implement requirements for a hazard assessment, and aids in the selection of eye and face protective equipment. The following OSHA standards apply when selecting proper eye and face protection for the workplace:

- ✓ <u>1910.132</u> General requirements
- ∠ <u>1915.153</u> Maritime
- *∞* <u>1926.102</u> Construction

OSHA's Eye and Face Protection eTool applies to occupational and educational operations involving potential eye and face hazards. PPE devices alone should not be relied upon to provide protection against hazards but should be used in conjunction with guards, engineering controls, and sound manufacturing practices.



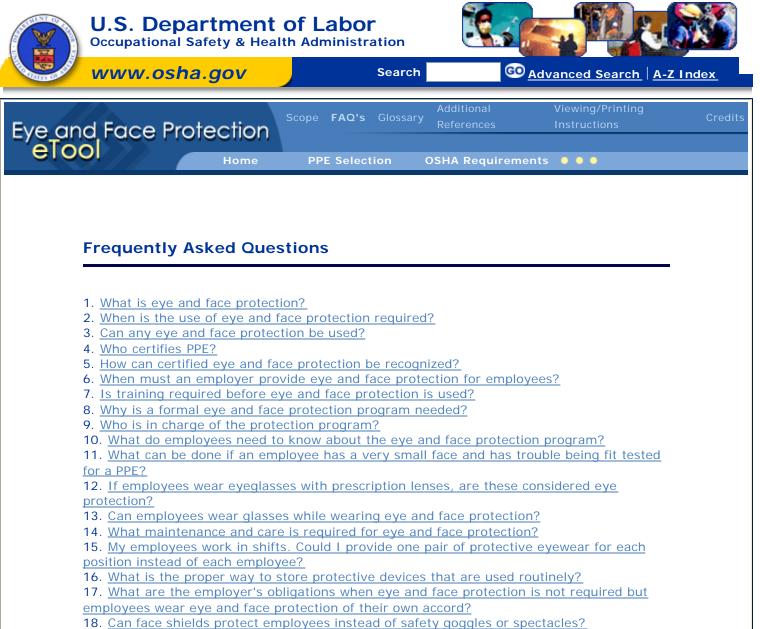
| <u>Home</u> | <u>Scope</u> | <u>FAQs</u> | <u>Glossary</u> | <u>Additional References</u> | | <u>Viewing/Printing Instructions</u> | <u>Credits</u> | <u>PPE Selection</u> | | <u>OSHA requirements</u> | <u>Disclaimer</u> |

🛕 Back to Top

www.osha.gov

www.dol.gov

Contact Us Freedom of Information Act Customer Survey



19. How dark do lenses on welding helmets and safety goggles need to be?

20. How do I protect employees from exposure to laser beams?

Q: What is eye and face protection?

A: Eye and face protection is protective equipment such as spectacles, goggles, face shields, or welding shields that are designed to protect the wearer against a variety of hazards.

Q: When is the use of eye and face protection required?

A: OSHA's eye and face protection standard, <u>29 CFR 1910.133</u>, requires the use of eye and face protection when workers are exposed to eye or face hazards such as flying objects, molten metal, liquid chemicals, acids or caustic liquids, chemical gases or vapors, or potentially injurious light radiation.

Q: Can any eye and face protection be used?

A: No, eye and face protection must be selected on the basis of hazards to which the worker is exposed (i.e., impact, penetration, compression, chemical, heat, harmful dust, light radiation, or combination).

Q: Who certifies PPE?

A: The American National Standards Institute (ANSI).

Q: How can certified eye and face protection be recognized?

A: Certified protective devices shall be marked permanently and legibly by the manufacturer, so that it can be easily identified. The mark shall not interfere with wearer's vision.

Q: When must an employer provide eye and face protection for employees?

A: Employers must provide eye protection for employees whenever they are exposed to potential eye injuries during their work if work practice or engineering controls do not eliminate the risk of injury.

Q: Is training required before eye and face protection is used?

A: Yes, training must be provided to employees who are required to use eye and face protection. The training must be comprehensive, understandable, and recur annually, and more often if necessary. This training should include at a minimum:

- Why the eye and face protection is necessary and how improper fit, use, or maintenance can compromise its protective effect.
- ^κ Limitations and capabilities of the eye and face protection.
- ✓ Effective use in emergency situations.
- ✓ How to inspect, put on and remove.
- ✓ Maintenance and storage.
- Recognition of medical signs and symptoms that may limit or prevent effective use.
- ∉ General requirements of OSHA's eye and face protection standard, 29 CFR 1910.133

Q: Why is a formal eye and face protection program needed?

A: The eye and face protection program increases the chances of using equipment correctly. Eye and face Protection will only protect if it is used correctly. Also, OSHA requires a number of written elements for all PPE protection programs.

Q: Who is in charge of the protection program?

A: The program must be administered by a trained program administrator who is qualified and knowledgeable in eye and face protection to run all aspects of the program.

Q: What do employees need to know about the eye and face protection program?

A: Employers must establish and implement a written eye and face protection program with worksite-specific procedures and elements for required eye and face protective equipment use. The provisions of the program include procedures for selection, medical evaluation, fit testing, training, use and care of eye and face protection.

Q: What can be done if an employee has a very small face and has trouble being fit tested for a PPE?

A: Manufacturers make several different sizes. Eye and face protection may also vary in size from manufacturer to manufacturer. Users may be able to get a better fit by trying eye and face protection made by another manufacturer. Employers must help employees find suitable eye and face protection.

Q: If employees wear eyeglasses with prescription lenses, are these considered eye protection?

A: No. Eyeglasses designed for ordinary wear do not provide the level of protection necessary to protect against workplace hazards.

Q: Can employees wear glasses while wearing eye and face protection?

A: Yes, special care must be taken when choosing eye protectors for employees who wear eyeglasses with corrective lenses such as the following:

- Prescription spectacles, with side shields and protective lenses meeting the requirements of ANSI Z87.1, that also correct the individual employee's vision.
- ✓ Goggles that can fit comfortably over corrective eyeglasses without disturbing the alignment of the eyeglasses.
- ø Goggles that incorporate corrective lenses mounted behind protective lenses.

Q: What maintenance and care is required for eye and face protection?

A: It is important that all eye and face protection be kept clean and properly maintained. Cleaning is particularly important where dirty or fogged lenses could impair vision.

Eye and face protection should be inspected, cleaned, and maintained at regular intervals so that equipment provides the requisite protection. It is also important to ensure that contaminated equipment which cannot be decontaminated is disposed of in a manner that protects employees from exposure to hazards.

Q: My employees work in shifts. Could I provide one pair of protective eyewear for each position instead of each employee?

A: Yes. If you do this, however, you must disinfect shared protective eyewear after each use. If the goggles or spectacles do not have it be individually designed to incorporate an employee's corrective lenses and you disinfect the eyewear between uses by different employees, more that one employee may use the same set of protective eyewear.

Q: What is the proper way to store protective devices that are used routinely?

A: Goggles should be kept in a case when not in use. Spectacles, in particular, should be given the same care as one's own glasses, since the frame, nose pads, and temples can be damaged by rough usage.

After disinfecting eyewear, the dry parts or items should be placed in a clean, dust-proof container, such as a box, bag, or plastic envelope, to protect them until reissue.

Q: What are the employer's obligations when eye and face protection is not required but employees wear eye and face protection of their own accord?

A: The employer must implement those elements of the written eye and face protection program necessary to ensure that any employee using eye and face protection voluntarily is medically able to use that PPE, and that the eye and face protection is cleaned, stored, and maintained so its use does not present a health hazard to the user. Also, employers must provide the voluntary eye and face protection users with the information contained in OSHA's Eye and Face Protection Standard <u>29 CFR 1910.133</u>

Employers are not required to include in a written eye and face protection program those employees whose only use of eye and face protection involves the voluntary use of PPE.

Q: Can face shields protect employees instead of safety goggles or spectacles?

A: Face shields alone do not protect employees from impact hazards. Face shields may be used in combination with safety goggles or spectacles to protect against impact.

Q: How dark do lenses on welding helmets and safety goggles need to be?

A: The intensity of light or radiant energy produced by welding, cutting, or brazing

operations varies according to a number of factors including the task producing the light, the electrode size, and the arc current. To protect employees who are exposed to intense radiant energy, begin be selecting a shade too dark to see the welding zone. Then try lighter shades until you find one that allows a sufficient view of the welding zone without going below the minimum protective shade.

Q: How do I protect employees from exposure to laser beams?

A: You must provide safety goggles specifically designed to protect the employees' eyes from the specific intensity of light produced by the laser. The level of protection will vary according the level of radiation emitted by the laser. If your employees are exposed to laser beams, you must determine the maximum power density, or intensity, that the lasers can produce. Based on this knowledge, you must select lenses that will protect against this maximum intensity. Employers with lasers emitting radiation between two measures of power density (or light blocking capability) must provide lenses that offer protection against the higher of the two intensities.

Q: How can I be sure that laser safety goggles provide enough protection?

A: Every pair of safety goggles intended for use with laser beams must bear a label with the following information:

- \varkappa The laser wavelengths for which they are intended to be used.
- ∠ The optical density of those wavelengths.
- ✓ The visible light transmission.



| <u>Home</u> | <u>Scope</u> | <u>FAQs</u> | <u>Glossary</u> | <u>Additional References</u> | | <u>Viewing/Printing Instructions</u> | <u>Credits</u> | <u>PPE Selection</u> | | <u>OSHA requirements</u> | <u>Disclaimer</u> |

🛕 <u>Back to Top</u>

www.osha.gov

www.dol.gov

Contact Us | Freedom of Information Act | Customer Survey Privacy and Security Statement | Disclaimers



lens, **special purpose**: a lens that is designed for visual tasks which require unusual filtering of light.

lift-front: a lens that may be raised from its usual down position as needed.

light: The range of electromagnetic radiation frequencies detected by the eye, or the wavelength range from about 400 to 760 nm. The term is sometimes used loosely to include radiation beyond visible limits.

optical density: A logarithmic expression for the attenuation produced by an attenuating medium, such as an eye protection filter.

optical radiation: Ultraviolet, visible, and infrared radiation (0.35-1.4 μ m) that falls in the region of transmittance of the human eye.

photochromic lens: a lens designed to darken when exposed to sunlight and fade when removed from the sunlight.

primary protector: personal protective device such as spectacles or goggles that may be worn alone or in combination with a secondary protector.

radiant energy (Q): Energy in the form of electromagnetic waves usually expressed in units of Joules (watt-seconds).

secondary protector: personal protective equipment that can only be worn in combination with a primary protector.

side shield: a device attached to the front of the frame designed to provide angular protection from impact hazards.

spectacles: protective devices intended to safeguard the wearer's eyes from a variety of hazards. They are generally used to provide primary protection from impact and optical radiation.

temple: the component of an eye and face protective device extending from the frame to the ear, designed to fit the wearer and hold the device into place.

ultraviolet (UV) radiation: Electromagnetic radiation with wavelengths between soft X-rays and visible violet light, often broken down into UV-A (315-400 nm), UV-B (280-315 nm), and UV-C (100-280 nm).

visible radiation (light): Electromagnetic radiation which can be detected by the human eye. It is commonly used to describe wavelengths in the range between 400 nm and 700-780 nm.

wavelength: The length of the light wave, usually measured from crest to crest, which determines its color. Common units of measurement are the micrometer (micron), the nanometer, and (earlier) the Angstrom unit.

welding helmet: a shielding device using special absorptive lenses that filter the intense light and radiant energy that is produced during welding operations.

window: a transparent protective device.

window, non-removable: a window that is permanently attached to a frame or headgear.





Additional References

OSHA Standards

General Industry

- # <u>1910.132</u>, General Requirements, Personal Protective Equipment.
- ∠ <u>1910.133</u>, Eye and Face Protection, Personal Protective Equipment.
- ∠ 1910.252(b)(2), General Requirements, Welding, Cutting, and Brazing.
- <u>I910 Subpart I App B</u>, Non-mandatory Compliance Guidelines for Hazard Assessment and Personal Protective Equipment Selection.

Maritime

∠ 1915.153, Eye and Face Protection, Personal Protective Equipment.

Construction

- <u>1926.95</u>, Criteria for Personal Protective Equipment, Personal Protective and Life Saving Equipment.
- <u>1926.102</u>, Eye and Face Protection, Personal Protective and Life Saving Equipment.

ANSI Standards

Practice for Occupational and Educational Eye and Face Protection. ANSI Standard Z87.1-1989 (Revised 1998). This newly revised publication is an eye and face standard is performance oriented.

NIOSH

✓ National Institute of Occupational Safety and Health. (NIOSH) (2002, February 2).

OSHA Publications

- <u>Assessing the Need for Personal Protective Equipment: A Guide for Small Business</u> <u>Employers</u>. OSHA Publication 3151 (1997), 189KB PDF file, 56 pages.
- *Eye* protection in the workplace. OSHA Publication 93-03 (1993).

OSHA Training

- <u>Assessing the Need for Personal Protective Equipment (PPE)</u>. OSHA Small Business Training Program, Section 7.
- *⊯* <u>Eye protection in the workplace</u>. OSHA Fact Sheet 93-03.
- ∠ OSHA Construction Industry Safety and Health Outreach Program. The OSHA Office of Training and Education (1996, May) contains a section on personal protective equipment.
- <u>Personal Protective and Life Saving Equipment</u>. The OSHA Office of Training and Education (1996, May).

OSHA Technical Manual

∞ Section III: Health Hazards, Chapter 6. Laser Hazards. TED 1-0.15A.



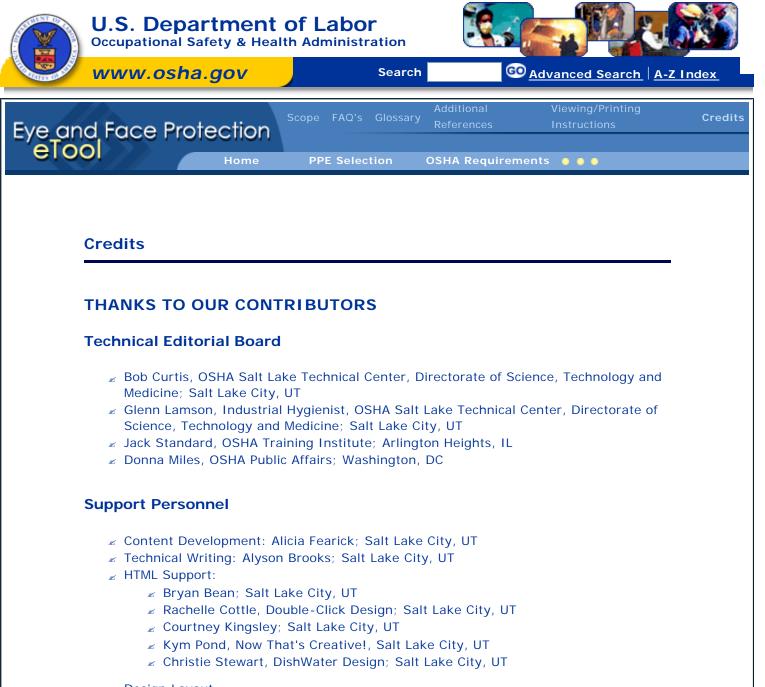
| <u>Home</u> | <u>Scope</u> | <u>FAQs</u> | <u>Glossary</u> | <u>Additional References</u> | | <u>Viewing/Printing Instructions</u> | <u>Credits</u> | <u>PPE Selection</u> | | <u>OSHA requirements</u> | <u>Disclaimer</u> |

🛕 <u>Back to Top</u>

www.osha.gov

www.dol.gov

<u>Contact Us</u> | <u>Freedom of Information Act</u> | <u>Customer Survey</u> <u>Privacy and Security Statement</u> | <u>Disclaimers</u>



- ∠ Design Layout:
- ✓ Graphic Design:
 - 🖉 Paul Amundsen, Amundsen Images; Salt Lake City, UT
 - ✓ Greg Overton, Salt Lake City, UT
 - ∠ Christie Stewart, DishWater Design; Salt Lake City, UT

Other Resources

- ✓ OSHA Health Standards
- ✓ OSHA Directorate of Compliance Programs
- ✓ National Institute of Occupational Safety and Health



Contact Us | Freedom of Information Act | Customer Survey Privacy and Security Statement | Disclaimers

This eTool is not a new standard or regulation, and creates no new legal obligations. The eTool is advisory in nature, informational in content, and is intended to assist employers in providing a safe and healthful workplace through effective prevention programs adapted to the needs of each place of employment.

The Occupational Safety and Health Act requires employers to comply with hazard-specific safety and health standards. In addition, employers must provide their employees with a workplace free from recognized hazards likely to cause death or serious physical harm under Section 5(a)(1), the General Duty Clause of the Act. Employers can be cited for violating the General Duty Clause if there is a recognized hazard and they do not take steps to prevent or abate the hazard. However, failure to implement these guidelines is not, in itself, a violation of the General Duty Clause. Citations can only be based on standards, regulations, and the General Duty Clause.

The Department of Labor maintains this Web site to enhance public access to the Department's information. This is a service that is continually under development. We will make every effort to keep this site current and to correct errors brought to our attention.

The documents on this site contain hypertext pointers to information created and maintained by other public and private organizations. Please be aware that we do not control or guarantee the accuracy, relevance, timeliness, or completeness of this outside information. Further, the inclusion of pointers to particular items in hypertext is not intended to reflect their importance, nor is it intended to endorse any views expressed or products or services offered by the author of the reference or the organization operating the site on which the reference is maintained.

Translations of any materials into language other than English is intended solely as a convenience to the non-Englishreading public. We have attempted to provide an accurate translation of the original material in English, but due to the difficulties of translation slight differences may exist. References identifying the original document in English are available in most non-English documents.

Close this Window