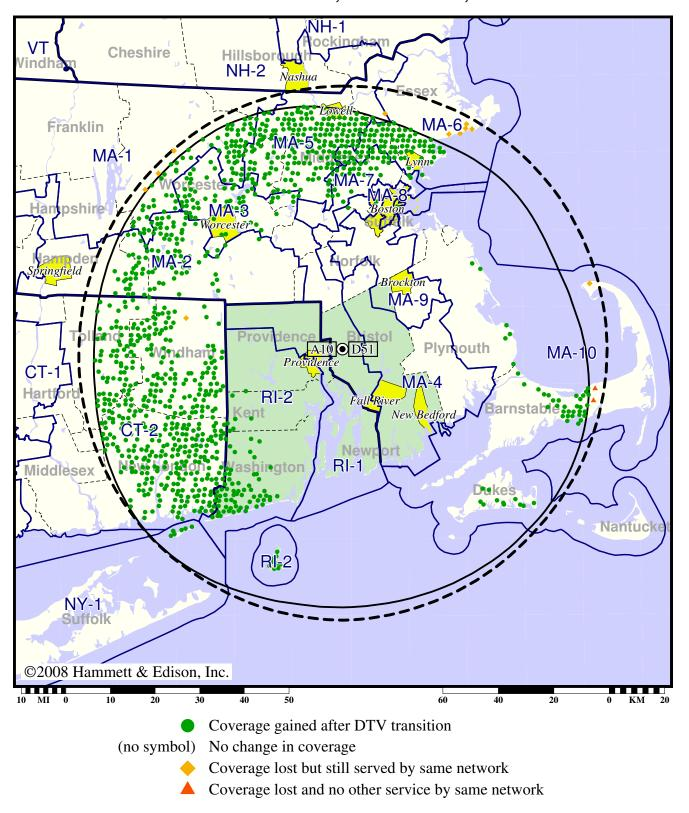
TV Station WJAR • Analog Channel 10, DTV Channel 51 • Providence, RI

Expected Change In Coverage: Granted Construction Permit

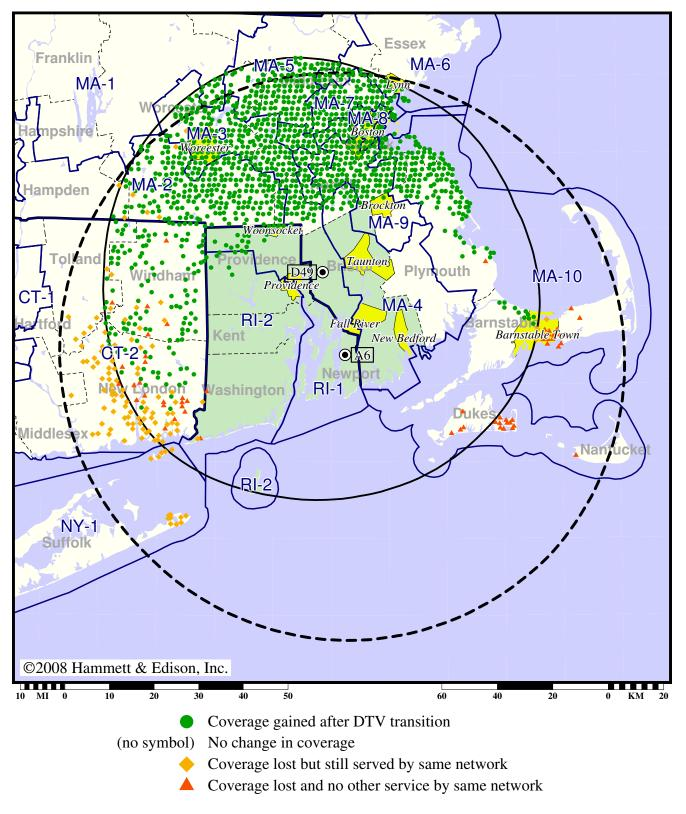
CP (solid): 1000 kW ERP at 306 m HAAT, Network: NBC vs. Analog (dashed): 316 kW ERP at 305 m HAAT, Network: NBC



Station WLNE-TV • Analog Channel 6, DTV Channel 49 • New Bedford, MA

Expected Change In Coverage: Licensed Operation

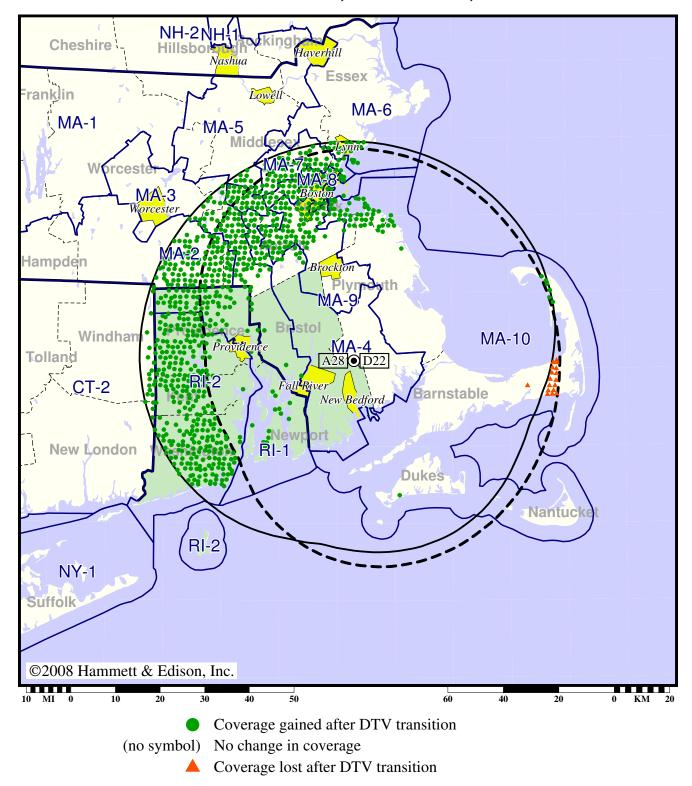
Licensed (solid): 350 kW ERP at 284 m HAAT, Network: ABC vs. Analog (dashed): 100 kW ERP at 283 m HAAT, Network: ABC



TV Station WLWC • Analog Channel 28, DTV Channel 22 • New Bedford, MA

Expected Change In Coverage: Licensed Operation

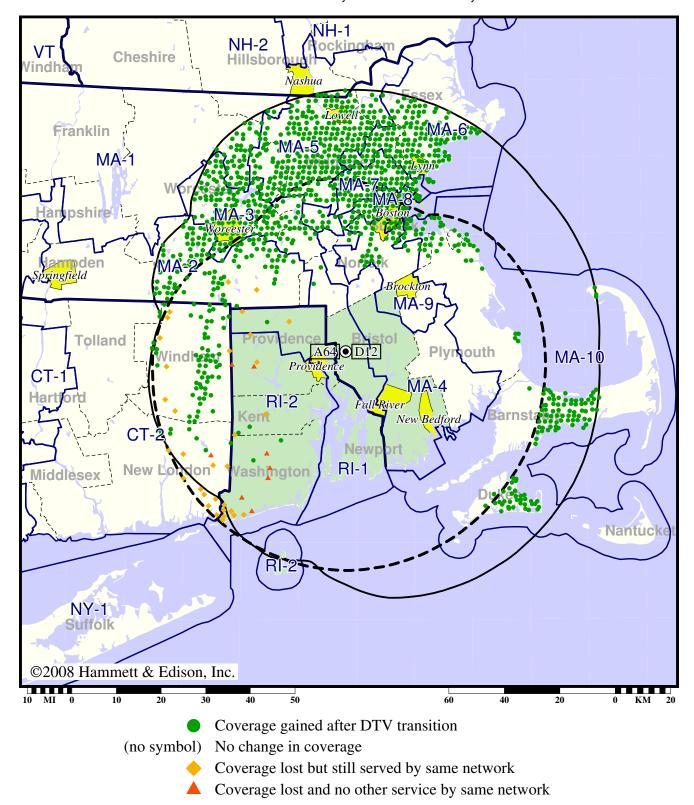
Licensed (solid): 350 kW ERP at 203 m HAAT vs. Analog (dashed): 5000 kW ERP at 220 m HAAT



Station WNAC-TV • Analog Channel 64, DTV Channel 12 • Providence, RI

Expected Change In Coverage: Granted Construction Permit

CP (solid): 15.5 kW ERP at 295 m HAAT, Network: Fox vs. Analog (dashed): 3720 kW ERP at 315 m HAAT, Network: Fox

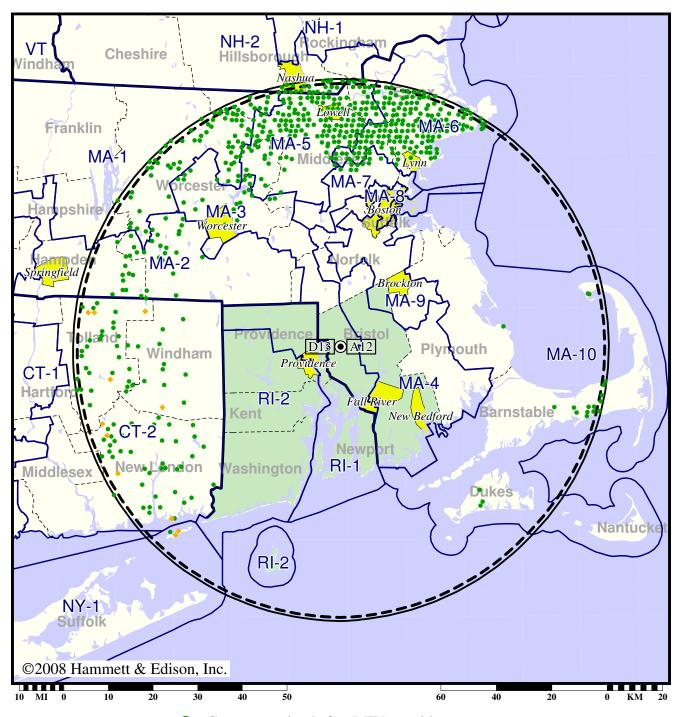


Station WPRI-TV • Analog Channel 12, DTV Channel 13 • Providence, RI

Expected Change In Coverage: Licensed Operation

Licensed (solid): 18.0 kW ERP at 305 m HAAT, Network: CBS vs. Analog (dashed): 316 kW ERP at 305 m HAAT, Network: CBS

Market: Providence, RI-New Bedford, MA



Coverage gained after DTV transition

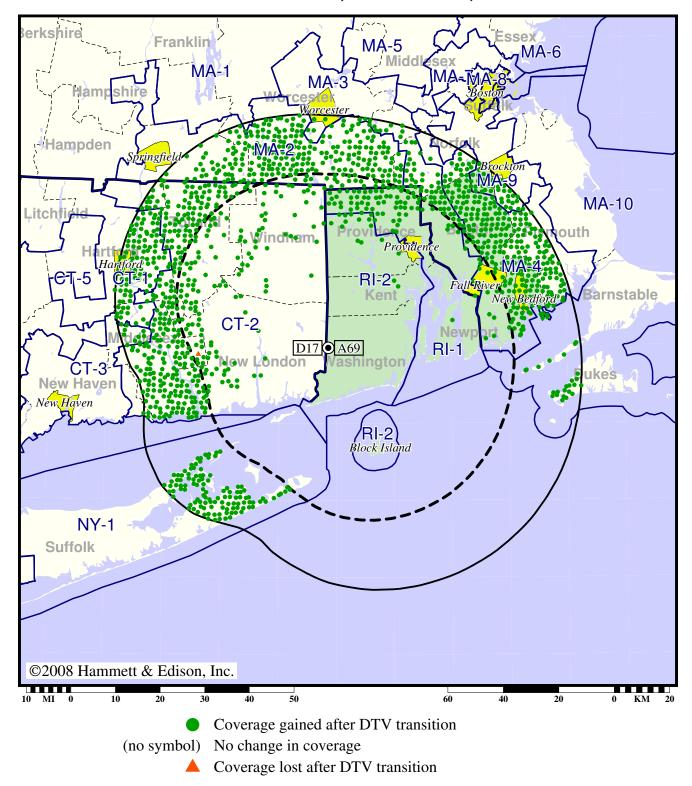
(no symbol) No change in coverage

Coverage lost but still served by same network

TV Station WPXQ • Analog Channel 69, DTV Channel 17 • Block Island, RI

Expected Change In Coverage: Licensed Operation

Licensed (solid): 1000 kW ERP at 228 m HAAT vs. Analog (dashed): 3470 kW ERP at 205 m HAAT



Station WSBE-TV • Analog Channel 36, DTV Channel 21 • Providence, RI

Expected Change In Coverage: Licensed Operation

Licensed (solid): 50.0 kW ERP at 268 m HAAT, Network: PBS vs. Analog (dashed): 1230 kW ERP at 182 m HAAT, Network: PBS

