INL/EXT-05-00539

Alternate Anode Reaction for Copper Electrowinning

Gerald L. May Bill Imrie Sharon Young Brent Hisky Jan Miller Michael Free

July 2005



The INL is a U.S. Department of Energy National Laboratory operated by Battelle Energy Alliance

Alternate Anode Reaction for Copper Electrowinning

Gerald L. May^a Bill Imrie^b Sharon Young^c Brent Hisky^d Jan Miller^e Michael Free^e

^aBEA ^bBechtel ^cVersitec ^dUniversity of Arizona ^eUniversity of Utah

July 2005

Idaho National Laboratory Idaho Falls, Idaho 83415

Prepared for the U.S. Department of Energy Office of Nuclear Energy Under DOE Idaho Operations Office Contract DE-AC07-05ID14517

SUMMARY

This report describes a project funded by the Department of Energy, with additional funding from Bechtel National, to develop a copper electrowinning process with lower costs and lower emissions than the current process. This new process also includes more energy efficient production by using catalytic-surfaced anodes and a different electrochemical couple in the electrolyte, providing an alternative oxidation reaction that requires up to 50% less energy than is currently required to electrowin the same quantity of copper.

This alternative anode reaction, which oxidizes ferric ions to ferrous, with subsequent reduction back to ferric using sulfur dioxide, was demonstrated to be technically and operationally feasible. However, pure sulfur dioxide was determined to be prohibitively expensive and use of a sulfur burner, producing 12% SO₂, was deemed a viable alternative. This alternate, sulfer-burning process requires a sulfur burner, waste heat boiler, quench tower, and reaction towers. The electrolyte containing absorbed SO₂ passes through activated carbon to regenerate the ferrous ion. Because this reaction produces sulfuric acid, excess acid removal by ion exchange is necessary and produces a low concentration acid suitable for leaching oxide copper minerals. If sulfide minerals are to be leached or the acid unneeded on site, hydrogen was demonstrated to be a potential reductant.

Preliminary economics indicate that the process would only be viable if significant credits could be realized for electrical power produced by the sulfur burner and for acid if used for leaching of oxidized copper minerals on site.

SUM	MARY.	iii	
1.	INTRO	DUCTION1	
2.	PROJE	CT DESCRIPTION	
3.	REDU	CTANTS	
	3.1	Sulfur Dioxide	
	3.2	Sulfur	
	3.3	Hydrogen	
4.	FERRC	DUS REGENERATION	
5.	ACID REMOVAL AND RECOVERY		
6.	ANODES/CELL DESIGN		
7.	PILOT PLANT OPERATION		
8.	DESIGN CRITERIA		
9.	ECON	OMICS10	
10.	CONC	LUSIONS	
11.	SOUR	CES OF COST SHARE AND FINANCING 12	

CONTENTS

FIGURES

1.	Simplified diagram for economic model.	. 2
2.	Process Flowsheet.	.7
3.	Material balance for the larger plant	11

Alternative Anode Reaction for Copper Electrowinning

1. INTRODUCTION

Solvent extraction and electrowinning (SX/EW) are among the most important processes used in the copper industry and are key components in producing some of the best quality copper in the market.

The conventional copper electrowinning process uses the water hydrolysis reaction as the anodic source of electrons. However, this reaction generates acid and oxygen gas. The oxygen, which leaves the system, is associated with some acid from the electrolyte resulting in an acid mist. This mist poses potential health hazards near the electrowinning process. The acid generated also presents corrosion problems. The cell voltages applied for this process are high and because energy consumption is directly proportional to cell voltage, the energy consumption is also high.

The goal of the project documented in this report was to develop a process with lower costs and lower emissions that would include more energy efficient production by using catalytic surfaced anodes and a different ionic couple in the electrolyte, providing an alternative oxidation reaction that requires up to 50% less energy to electrowin the same quantity of copper. An additional goal was to have the ability to readily retrofit this process into existing commercial copper electrowinning tankhouses as well as incorporate it into new installations

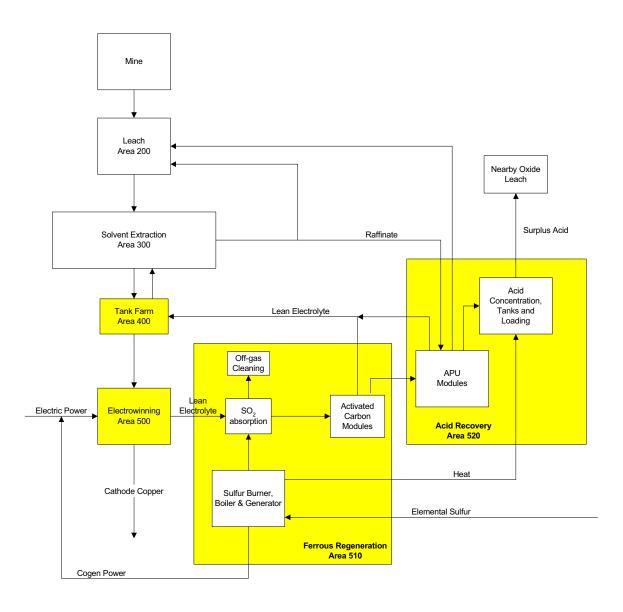
The project resulted in a proposed process that will function without producing acid mist, thus significantly reducing corrosion of buildings and equipment, and requiring less maintenance. The new process will also improve the safety and work environment, and eliminate worker exposure, as it produces no oxygen, acid mist, or other gaseous emissions. The project included a demonstration of the new process at large pilot-plant scale. However, preliminary economics indicate that the process would only be viable if significant credits could be realized for electrical power produced by the sulfur burner and for acid if used for leaching of oxidized copper minerals.

This report includes descriptions and analyses of the project, including the proposed process and the process economics as well as conclusions drawn from the project data.

2. PROJECT DESCRIPTION

The proposed technology will employ a reaction that relies on the ferrous/ferric/sulfur dioxide (FFS) chemical species in the copper electrowinning process. The original project planning calls for the FFS technology to be developed for commercialization, focusing on production of sulfur dioxide for ferric reduction, reaction of the resulting gas with the ferric ions to produce acid, removal and recovery of the excess sulfuric acid, and development of anode materials and electrolyte flow manifold design. The research project included a large pilot-plant scale process demonstration at a commercial electrowinning plant. The energy required to produce copper using the FFS process instead of present electrowinning technology was quantified as part of the project.

The FFS process involves the addition of ferrous sulfate to conventional copper electrolyte and the use of catalytic anode surfaces. The anode reaction during electrowinning then becomes the Fe^{2+}/Fe^{3+} couple. Separate from the electrowinning cell, ferrous ions are regenerated using gaseous SO₂ and forming H₂SO₄ as a potentially valuable by-product (e.g., to use onsite for leaching of ore). The diagram in Figure 1 outlines the FFS process.



ALTERNATIVE ANODE REACTION FOR COPPER ELECTROWINNING

Figure 1. Simplified diagram for economic model.

The excess acid recovered is quite dilute compared to commercial grade acid and must be used in the immediate vicinity of the electrowinning plant for leaching of additional copper. Excess acid is only consumed with the leaching of oxidized copper minerals in alkaline host rock. Host rock in the southwestern USA is usually quite alkaline and can readily consume the excess acid produced. However when sulfide copper minerals are leached, the leaching process itself produces acid. The cost of producing and recovering unusable acid is therefore a fatal flaw for the economics of the process. The project therefore included investigating other potential reductants as well as the potential of upgrading the sulfuric acid to a salable product. However, the project was based on the FFS process.

3. REDUCTANTS

3.1 Sulfur Dioxide

Sulfur dioxide is a versatile compound; in the presence of a strong oxidant it plays the role of a reducing agent, while in the presence of a strong reductant it acts as an oxidizing agent. Since ferric ions are stronger oxidants than sulfur dioxide, this oxide of sulfur is good for the reduction of ferric ions in the solution and is the reaction that provided the basis for the original process development. The reaction proceeds quickly in the presence of activated carbon as a catalyst, most likely in much less than two minutes. The overall reduction reaction using sulfur dioxide is:

 $2Fe^{3+} + SO_2 + 2H_2O = H_2SO_4 + 2H^+ + 2Fe^{2+}$

The above reaction also indicates that one mole of SO_2 is needed to remove one mole of copper. One mole of excess H_2SO_4 is generated per mole of copper removed from the solution.

The effect of oxygen on this reduction mechanism was evaluated due to the presence of significant amounts of residual oxygen in SO_2 gas streams produced by sulfur burners. The gas mixtures used in these tests were composed of sulfur dioxide and oxygen (total 20% by volume) with the balance consisting of nitrogen.

Results of sulfur dioxide and oxygen tests showed that some the ferric ions are regenerated if the gas contains oxygen. The predicted results showed that 21% of the sulfur dioxide consumed will be utilized to counteract the effect of oxygen when the gas mixture consistes of 12.37% SO₂ + 7.96% O₂ with the balance consisting of nitrogen. This value reduces to 7.69% with a gas mixture of composition 17.91% SO₂ + 2.01% O₂ with the balance consisting of nitrogen.

3.2 Sulfur

The overall reduction reaction using elemental sulfur can be expressed as:

 $6Fe^{3+} + S^{o} + 4H_2O = H_2SO_4 + 6H^+ + 6Fe^{2+}$

Elemental sulfur can give up to six electrons, which is sufficient to reduce six ferric ions. Since two Fe^{3+} are required to remove one Cu^{2+} , each elemental sulfur atom will be sufficient to enable the production of three copper atoms. This reaction also shows that the excess H^+ produced is one mole of acid for each three moles of Cu produced or one-third of the excess acid produced by the SO₂ reduction.

During the study of sulfur as a reducing agent, orthorhombic and liquid sulfurs were used. The results show that sulfur reduces the ferric ion concentration from 1.5 g/L to approximately 0.04 g/L in two hours at 100 °C, or to 0.1 g/L in four hours at 50 °C. Thus, sulfur offers significant potential as a ferric ion reductant.

3.3 Hydrogen

Hydrogen is used for reduction of metal ions in many metallic systems. It is a logical choice as a candidate for ferric ion reduction. However, there is an explosion risk associated with the hydrogen gas. The overall ferric ion reduction reaction using hydrogen gas is:

 $2Fe^{3+} + H_2 = 2H^+ + 2Fe^{2+}$

The application of hydrogen as a reductant is widely known. In this study, the reduction of ferric ions with hydrogen was investigated using various catalysts such as graphite and platinum. Specifically, various forms of graphite (natural, synthetic, and exfoliated) and platinum (amorphous and crystalline) particles were evaluated at different concentrations and size distributions.

One of the most effective surfaces evaluated in this study for the reduction of ferric ions in the presence of hydrogen gas is crushed graphite electrode particles. The normalized reduction rate for these particles in the 20×60 mesh sample that was present in electrolyte solution containing 5 g particles/L concentration is 1.49 grams of ferric ions reduced per liter of electrolyte per hour per square meter of particle surface per liter of hydrogen gas used.

Natural graphite flakes and exfoliated graphite particles were also used as potential catalytic surfaces to enhance the ferric reduction process with hydrogen gas. However, all testing with these substances was subject to inadequate mixing due to surface hydrophobicity that caused the material to float when exposed to the injected argon-hydrogen gas mixture. Consequently, effective contact between the electrolyte and the surfaces was minimal and the reduction rates were also negligible. No surfactant was added to enhance the wettability for these tests.

Colloidal graphite was evaluated with and without surfactant present to aid in particle wetting. However, because the colloidal graphite is extremely hydrophobic, the introduction of 2% hydrogen in argon gas causes flotation to occur and the colloidal graphite does not have sufficient wettability to sustain a significant ferric ion reduction rate.

Synthetic graphite in various sizes was evaluated as a potential catalytic surface for ferric ion reduction. Graphite particles (-200 mesh) produced synthetically from desulfurized petroleum coke were evaluated and found to produce significant ferric ion reduction in the copper electrowinning electrolyte. The normalized rate of reduction was approximately 0.5 grams of ferric reduced per liter of solution per hour per square meter of catalytic surface area per liter of hydrogen gas.

Graphite particles (-20+100 mesh) were also tested. The larger particles also gave significant reduction rates of between 0.059 and 0.8 grams of ferric reduced per liter of solution per hour per meter squared of external surface area per liter of hydrogen gas.

Thus, hydrogen gas was found to carry out the ferric reduction reaction effectively even when used in the very small concentration of 2% by volume. The presence of graphite as a catalyst for this reaction greatly improves the rate. Extrapolation from bench scale tests suggested that hydrogen reduction of ferric ions might be feasible on a commercial scale. Graphite and platinum were found to be the most effective catalysts in carrying the ferric ion reduction by hydrogen gas. Platinum catalyzed the process when used in amorphous form as well as in the form of a supported catalyst on graphite.

Platinum-coated graphite was evaluated to determine if the presence of platinum on the graphite particles enhanced the ferric ion reduction process in the presence of 2% hydrogen gas in argon. The platinum was coated by electrolysis deposition. However, a complete coating was not achieved. The test results showed a significant normalized rate of reduction occurred (2.58 grams of Fe^{3+} reduced per liter of solution per hour per meter square of catalyst surface area per liter of hydrogen gas).

The cost analysis for the use of ferric/ferrous reaction along with hydrogen as a reductant is discussed below. The electrical energy saved by shifting from water hydrolysis to ferrous/ferric reaction can be calculated as

$$E = \frac{26800.V.n.}{M_{\rm W}.\beta}$$

where E is electrical energy saved in kWh/ton of copper, n is number of electrons, M_w is the atomic weight of copper, V is the voltage reduction and β is the current efficiency.

For a voltage reduction of 1.0V operating at a current efficiency of 95%, the energy savings will be:

$$E = \frac{26800x1.0x2}{63.54x0.95} = 665.98kWhr / tonCu = 0.332kWhr / lbCu$$

In the United States, on a national level, the average price for electrical energy in 2001 was 7.32 cents/kWhr¹ and the average price for electricity for the industrial sector was 5.04 cents/kWhr². Hence, using this data, the total savings obtained by shifting from water hydrolysis to ferrous/ferric reaction is 1.67 cents/lb of Cu.

The hydrogen required for the process can be obtained from an onsite natural gas reformer, which will cost around 34 cents/lb of H_2^{3} . Since one mole of hydrogen will give one mole of copper at cathode in electrowinning, the investment for the onsite supply of hydrogen will be 1.08 cents/lb of Cu.

The difference between the cost savings using hydrogen $(1.67 \notin /lb)$ and the cost of hydrogen $(1.08 \notin /lb)$ is $0.59 \notin /lb$ of Cu.

4. FERROUS REGENERATION

Sulfur dioxide has been shown to react with ferric ion in copper electrolyte according to the reaction:

$$2H_2O + SO_2 + 2Fe^{3+} \rightarrow 2Fe^{2+} + SO_4^{2-} + 4H^+$$

The electrolyte typically contains 160 g/L H_2SO_4 , 40 g/L Cu^{2+} , 27 g/L Fe^{2+} , and 3 g/L Fe^{3+} . The reaction is catalyzed by activated carbon.

When combined with copper electrowinning using ferrous oxidation as the anode reaction, the overall reaction becomes:

$$\frac{\text{Electrowinning: } \text{CuSO}_4 + 2\text{Fe}^2 + \rightarrow \text{Cu}^0 + 2\text{Fe}^{3+} + \text{SO}_4^{2-}}{\text{Overall Reaction: } \text{CuSO}_4 + 2\text{H}_2\text{O} + \text{SO}_2 \rightarrow \text{Cu}^0 + 2\text{H}_2\text{SO}_4}$$

A key to making this process work is reacting SO_2 with Fe^{3+} in copper electrolyte. Bench and pilotscale work passed a pure SO_2 gas/electrolyte mixture through a module of activated carbon, where a quick conversion of SO_2 to H_2SO_4 was achieved. The use of pure SO_2 to reduce the ferric ion has been demonstrated to be uneconomical. On an industrial scale, producing SO_2 from sulfur in such a way that the SO_2 can be utilized in this process is the issue. The SO_2 can be produced from burning sulfur in air. The SO_2 must then be transferred from the resulting nitrogen-oxygen- SO_2 gas mixture into copper electrolyte, and passed through the activated carbon. As discussed above, sufficient oxygen will be absorbed into the electrolyte to oxidize Fe^{2+} , making the process less efficient by about 20%. A provision to scrub the large volume of nitrogen/oxygen gas mixture to remove residual SO₂ before emitting to the atmosphere must be considered.

The goal for a 175,000 ton/year copper production plant is to emit less than 40 tons SO_2 /year into the atmosphere. Since approximately one ton of SO_2 is required for each ton of copper produced, less than 0.02% of the SO_2 produced can be emitted or less than an overall average of about 25 ppm in the exiting gas if the burner gas contains 12% SO_2 .

The portion of the flowsheet to be developed consists of the introduction of molten sulfur to the sulfur burner, producing gas containing SO_2 to be introduced into the electrolyte and reaction of the SO_2 with the ferric ion to produce ferrous ion and acid. The flowsheet is shown in Figure 2.

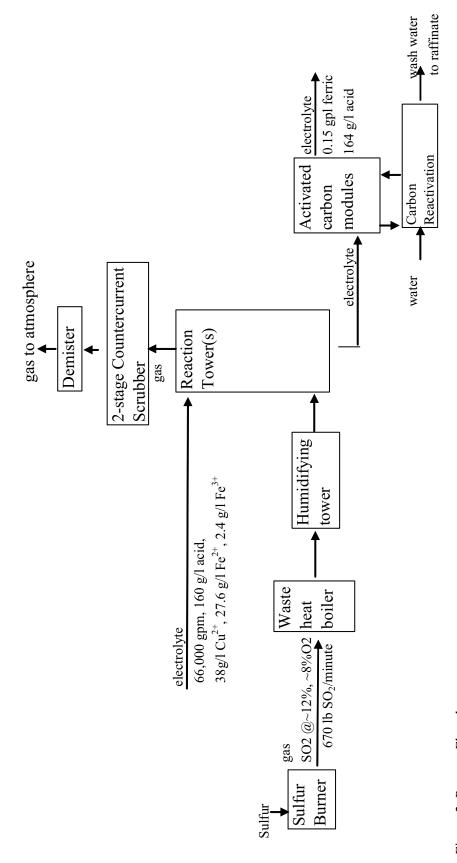
A sulfur burner can provide a wide range of SO_2 strengths, typically from 8-12%. A higher strength gas has the advantage of less air required thus increasing the available heat, reducing excess oxygen, and reducing the amount of inert gas to be treated prior to exiting the system. Less oxygen reduces the possibility of oxidizing a portion of the ferrous ion outside of the ferric reduction reaction. However, if the concentration of the SO₂ is much above 12%, the gas becomes very corrosive, in part due to the formation of some sulfur trioxide. The formation of the trioxide also has a significant negative effect on the economics as more sulfur is required to provide sufficient sulfur dioxide and more acid must be removed from the electrolyte. Different and much more expensive materials of construction are also required for the plant. Therefore the flowsheet was developed around a gas concentration of 12% SO₂.

The hot gas exiting the sulfur burner will pass through a waste heat boiler to produce steam for power generation and secondary steam suitable for process uses. The gas will then go to a humidifying or quench tower that will further cool the gas and bring it to near saturation with water to avoid crystallization of the electrolyte.

The SO₂ bearing gas and the high ferric lean electrolyte will then enter reaction towers where the SO₂ is absorbed into the electrolyte. The gas exiting the towers will pass through a demister to ensure that environmental regulations are met. The reaction towers may be conventional towers, 10 each of 10 ft. diameter, each equipped with 12 feet of packing, operated in parallel for both gas and electrolyte flows. The budgetary price for the reaction towers alone is \$1,700,000 $\pm 25\%$.

A potential alternative is Monsanto's DynaWave reactors in which the gas is treated in two counter current reactors before being demisted. Without a contract assuring confidentiality and agreement to purchase their product, Monsanto would not provide costs of such reactors but indicated that the sulfur burner, waste heat boiler, humidifying tower and reaction towers should be order-of-magnitude \$7,000,000 installed.

The electrolyte will then pass through activated carbon modules. The design was based on a fiveminute retention time. Several vendors were contacted and they indicated they could not supply an effective system (with estimates of from 33 to over 150 vessels being deemed necessary) with enough capacity for the 5-minute retention time for 66,000 gpm. One vendor suggested he could provide a nonconventional system, but would require an agreement that he would provide the commercial unit(s). Nichem was the only one to indicate they thought what was requested was feasible. They worked with another company, AFT, to come up with a design and budgetary prices for the activated carbon modules, resulting in two 80 ft diameter mix tanks, constantly stirred by paddles, and each containing approximately 60,000 lb. of activated carbon. Spent carbon is removed from these tanks by vibrating screens. The spent carbon is reactivated by a rotary kiln and is fed to a feed tank for make-up to the mix tanks. To minimize attrition, it is recommended that a coconut shell-based carbon be used instead of a





coal-based carbon. Following carbon contact, the electrolyte will need to be filtered to remove carbon fines with DE precoat rotary vacuum filters. Ten (10) filters are required for the 66,000-gpm-electrolyte flow. The electrolyte equipment is estimated at $33,900,000 \pm 25\%$ and includes the following:

- One initial activated carbon fill (120,000 lb)
- Two ea. 80 ft diameter mix tanks, site built concrete
- Two ea. 200 HP low speed bridge mount mixers
- Two ea. 60 ft. diameter strip/recycle tanks
- One 15 ft diameter spent carbon tank
- One direct fired rotary kiln
- One 8 ft diameter quench tank with fines carryover
- One lot process water recycle system from contactors
- One lot 1,200 ft 24 in. diameter carbon steel piping and flanges
- 1 lot process water valves of varying diameters
- 10 ea. stainless steel rotary vacuum filters

The retention time in the carbon modules can probably be reduced to less than two minutes from the five minutes originally used for sizing. Decreasing the capital costs of the carbon modules and carbon regeneration system by 50% gives an equipment cost of \$2M. A factor of 2.5 is used to convert equipment costs into installed costs of \$5M.

The capital costs for the ferrous regeneration system are given below. The annual carbon replacement costs are estimated to be 120,000 lb x 20% x \$0.60 or about \$15,000.

	Installed
Sulfur burner, WHB, Quench Tower,	
Reaction Towers and Demister	\$7M
Activated Carbon Modules and Filters	\$5M
Total	\$12M

5. ACID REMOVAL AND RECOVERY

It was necessary to evaluate, assess, and recommend processes and equipment required to effectively remove sulfuric acid produced from the sulfur dioxide reduction step of the process and prepare the installed costs of said equipment. Secondly, it was necessary to provide an effective pilot unit for plant acid retardation test work. Third, equipment was identified that could be used to upgrade the extracted sulfuric acid to a concentration of greater than 300 g/L.

Three suppliers were identified that can provide equipment for the removal of sulfuric acid from the process stream. The recovery and cost of the three vary significantly. The acid recovery ranges from 72.5% to 94.2% of the input acid and installed costs range between approximately \$29 and \$42 million dollars. The table below summarizes the acid recovery as well as the copper and iron losses for each piece of equipment.

	Acid Recovery	Copper Loss	Iron Loss
Higgins Loop	94.2%	4.2%	6.4%
MPT/Ari	85.0%	12.8%	12.9%
EcoTec	72.5%	11.1%	12.0%

Each of the three suppliers have pilot plants that are available for onsite rental testing. The reason for determining the efficiency and cost of the full sized plant was to identify one system, which was more cost effective than the others and then obtaining a pilot plant unit that would verify the stated results. Rental costs ranged between \$50,000 and \$250,000. During the course of identifying pilot plants, Phelps Dodge purchased individual components for use in their test facility and proceeded forward with their own pilot test work from which no test results are available.

The discharge acid concentration from the three pieces of equipment, previously stated, ranged between 110 and 193 g/L, far below the requested 300 g/l. Various evaporators and membrane processes were investigated to determine if the concentration to 300 g/l was possible to obtain.

Nine different evaporator types and manufacturers were contacted and all but two said that the units for which information was requested were larger than they had ever made. All who had experience with submerged combustion burners stated that this process is not the correct application for the submerged flame and there would be additional costs associated with environmental containment of the discharge. The most practical unit is a two-stage falling film MVR (mechanical vapor recompression) evaporator, which will produce the required acid concentration and provide purified water back to the process.

Three different membrane units were identified but none were capable of producing the 300 g/l acid concentration required. The problem is that the viscosity of the acid solution changes and would become more like honey or thick syrup and would not pass through the membrane. Heat would be required to allow the solution to pass through the membrane and Hastalloy C or Carpenter 20 would be the material of construction making the units too costly for commercial installation.

It was determined that the membrane equipment could be used cost effectively to recover copper and iron that would pass through the acid removal unit and out of the process flow unless a secondary metal recovery step was installed. Estimates indicated that 98% of the copper and 97% of the iron could be recovered from the discharge stream.

6. ANODES/CELL DESIGN

Earlier testwork and experience of some of the team members indicated that anode and cell designs needed significant improvement. At the outset of the project, Phelps Dodge indicated that they would do this development work and considered it proprietary and confidential. Phelps Dodge personnel indicated that they had been successful. No other information was provided.

7. PILOT PLANT OPERATION

Phelps Dodge Morenci has a four-cell pilot plant, which was to be used as the demonstration plant. Their personnel indicated that they considered its operation and the information derived to be proprietary and confidential. No data or information was provided other than that they had had a successful pilot plant run of several months and achieved the expected decrease in cell voltage. No comments were made concerning the cell design nor offset costs of electrolyte pumping.

8. DESIGN CRITERIA

A flowsheet with material balance was developed for a plant producing 175,000 TPY and for a smaller plant producing 50,000 TPY. A rough draft of cell design criteria was prepared for both. Although the project originally was concerned with the larger plant, it is much more likely that a first commercial operation would be the smaller plant size. The material balance for the larger plant is presented in Figure 3.

9. ECONOMICS

Preliminary calculations of Net Present Value relative to conventional electrowinning gave a negative value of about \$45M. No credit was given to operating costs for electrical power generated by the sulfur burner or for acid that can be used for leaching. Both of these items are highly dependent on the location and type of ore body where the EW plant would be located.

10. CONCLUSIONS

- No technical or operational fatal flaws were discovered.
- Sulfur dioxide regeneration of ferrous ions would be the most likely first commercialization if located at an oxide leach property where power costs are high and sulfuric acid availability is limited, giving the best economics. This process is not viable for leach systems that do not required a significant amount of sulfuric acid, such as sulfide mineral leaching.
- Hydrogen is an interesting alternative reductant that should be investigated more thoroughly, especially for sulfide leach applications. This reductant produces no excess acid and would therefore be useful in leaching of all types of copper minerals.
- Sulfur can also act as a reductant. It also produces excess acid but only about one third as much as the sulfur dioxide reductant.
- Using sulfur dioxide produced in a sulfur burner at 12% SO₂ requires a sulfur burner, waste heat boiler, quench tower, reaction towers, and demister to introduce the reductant into the electrolyte and vent the waste gases to the atmosphere meeting environmental regulations. The residual oxygen will reoxidize ferrous ions causing as much as a 20% loss in efficiency.
- The electrolyte containing the absorbed sulfur dioxide is passed through activated carbon beds nominally for five minutes. The retention time required is expected to be much less than two minutes.
- The excess acid produced can be recovered by ion exchange and can produce acid ranging from 110 to 190 g/L depending on the supplier and configuration of equipment.

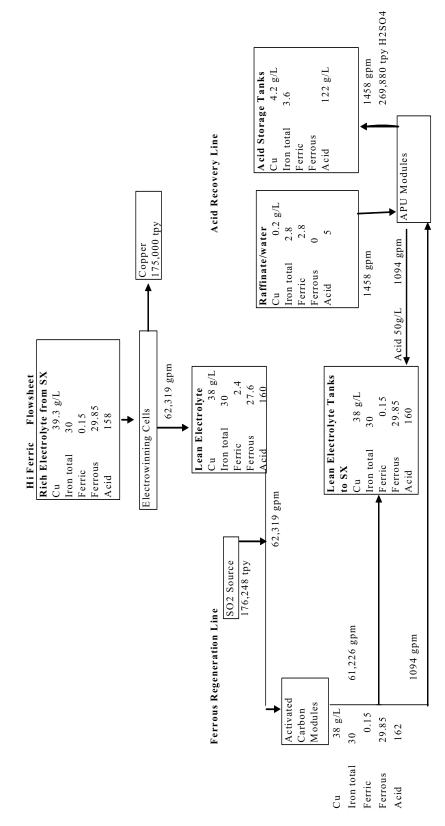


Figure 3. Material balance for the larger plant.

- The most likely method of upgrading acid to 300 g/L is by two-stage falling film mechanical vapor recompression evaporation.
- Membrane units can be used cost effectively to recover copper and iron that would be lost with the acid.
- Preliminary economic evaluations indicated that the process would not produce a positive net present value unless significant operating cost credits could be realized by power generation at the sulfur burner and by offsets to leaching acid costs where acid is in short supply and/or very expensive.

11. SOURCES OF COST SHARE AND FINANCING

Project Partner	In-Kind Contributions	Cash Contributions			
Bateman Engineering	\$95,000				
Bechtel International	\$10,000	\$120,000			
Phelps Dodge Mining and Phelps Dodge Miami	>\$3,000,000 ^a				
Department of Energy		\$366,963			
Total	>\$3,105,000	\$486,963			
a. Phelps Dodge would not provide exact expenses.					