United States Department of Agriculture

Animal and Plant Health Inspection Service

Plant Protection & Quarantine

Cooperating State Departments of Agriculture

Revised August 15, 2008

# 2008 Light Brown Apple Moth National Survey Guidelines

Epiphyas postvittana (Walk.)
Tortricidae





# 2008 Light Brown Apple Moth National Survey Guidelines

(Epiphyas postvittana) May, 2008

These survey guidelines were modified from the 2007 Light Brown Apple Moth National Survey document written by Lisa Jackson and Brian Kopper, USDA, APHIS, PPQ, Raleigh, NC. Additional contributors to the 2008 guidelines include USDA, APHIS, PPQ employees Ron Weeks, Craig Southwick, Joel Floyd, Todd Schroeder, Brett Miller, Dan Borchert, Steve Passoa, and Julieta Bramila. Other contributors include Todd Gilligan, Colorado State University, Marc Epstein and Megan O'Donnell, California Department of Agriculture, Richard Brown, Mississippi State University, and John Brown, USDA, ARS, Systematic Entomology Laboratory.

#### **PPQ Regional Contacts**

Craig Southwick Regional Program Manager (Western Region) 970-494-7578 craig.southwick@aphis.usda.gov

Ron Weeks Regional Program Manager (Eastern Region) 919-855-7297 ron.d.weeks@aphis.usda.gov

#### **PPQ Headquarters Contacts**

Deborah McPartlan PPQ Emergency and Domestic Programs, Riverdale, MD 301-734-5356 deborah.l.mcpartlan@aphis.usda.gov

Joel Floyd PPQ National Identification Services, Riverdale, MD 301-734-4396 joel.p.floyd@aphis.usda.gov

For more information about the Light Brown Apple Moth program, consult the PPQ LBAM public website:

http://www.aphis.usda.gov/plant health/plant pest info/lba moth/index.shtml

Or the PPQ Eastern Region Sharepoint Website available to PPQ and some state cooperators with access:

http://ppqersharepoint.we.aphis.gov/edp/LBAM/default.aspx

Cover Photo Credits: LBAM, Horticulture and Food Research Institute of New Zealand Jackson Trap, Joel Floyd, USDA, APHIS, PPQ

# **Table of Contents**

			Page
Title pa	ge, Co	ontributors, and Contacts	2
I	Introd	uction	4
II.	Priorit	ized Areas to Survey	5
III.	Survey	y Strategies	7
IV.	Identif	fication	9
V.	Data C	Collection	16
Referen	ices		18
Append	lix 1	Primary Hosts for LBAM	19
Append	lix 2	LBAM Maps	20
Append	lix 3	ISIS Data Management Structure	22
Append	lix 4	LBAM Screening and Identification Aid	28
Append	lix 5	Specimen Submittal Forms	33
Append	lix 6	State Risk Categories and Maximum Trap Numbers	36
Append	lix 7	Resources	38

# 2008 Light Brown Apple Moth National Survey Guidelines

#### I. Introduction

In March 2007, the first find of light brown apple moth (LBAM), *Epiphyas postvittana* (Lepidoptera: Tortricidae), on the U.S. mainland occurred in California. On February 6, 2007, a private citizen near Berkeley in Alameda County, California, reported that two suspect moths had been captured in a blacklight trap on his property. In response, pheromone-baited traps were placed on March 1, 2007, in Alameda and Contra Costa counties. On March 16, 2007, the ARS Systematic Entomology Laboratory (SEL) in Washington, DC, confirmed through morphological testing that the two samples submitted were LBAM.

#### Distribution

The light brown apple moth (LBAM) is a native pest of Australia and has been introduced into India, New Caledonia, New Zealand, and the United Kingdom (CAB International, 2005). Although it was reported in Hawaii in the late 1800s, the LBAM find in California is the first on the U.S. mainland.

#### **Biology**

There are generally three generations of LBAM per year in southern Australia and two to four in New Zealand (Wearing et al., 1991). Eggs are deposited in masses on the upper surface of leaves of apple, pear, apricot, citrus, and other smooth-leaved host plants (Wearing et al., 1991). Early instars feed on tissue beneath the leaf surface on the underside of leaves inside self-constructed silken webs (Thomas, 1998). Larger larvae construct feeding niches between two leaves, a leaf and fruit, in the bud, or on a single leaf (Thomas, 1998). Larvae go through five, six or seven instars. Pupation occurs within these rolled leaf sites. The larvae overwinter but do not undergo diapause. There is no available data on cold tolerance in LBAM. Since LBAM does not go into diapause in low temperatures, it is expected that lower temperatures will have a detrimental effect on the insect. Adults do not readily disperse out of favorable habitats (Danthanarayana, 1983) and only about 10% of the population migrate (Wearing et al., 1991).

#### Hosts

LBAM has a host range in excess of 150 plant genera in over 70 families, including nursery stock, cut flowers, stone fruit (peaches, plums, nectarines, cherries, and apricots), pome fruit (apples and pears), grapes, and citrus (Appendix 1). For a complete list of hosts of LBAM, search *Epiphyas postvittana* in the GPDD at https://www.gpdd.info/.

### Economic damage

Damage is caused by larval feeding on the foliage, buds, shoots, and fruits of host plants (Wearing et al., 1991). Fruit damage has the greatest economic impact. The larvae feed mainly on the fruit surface, often where a leaf is tied to the fruit or between fruits, which causes the formation of large irregular blemishes (Wearing et al., 1991).

In Australia and New Zealand, LBAM is a serious pest of pome and stone fruits and of many other horticultural crops, including grape vine, citrus, kiwifruit, berry fruits,

avocadoes, and some vegetable and flower crops (Wearing et al. 1991). In the absence of insecticides, the percentage of damage to fruits in Australia and New Zealand ranges from 5 to 30% and 12-70% respectively (Wearing et al., 1991).

#### National survey

PPQ will conduct a national detection survey for LBAM to demonstrate area freedom and to discover any additional infestations. For 2008, the survey will be funded by APHIS. States are encouraged to utilize the guidance in this document to best determine where to conduct survey activities. States will ultimately decide which areas to place traps that will be most conducive to the detection of LBAM in their region.

States have been grouped into those at high, medium, and low risk for LBAM introduction (See Appendix 6). These groupings were made based upon NAPPFAST modeling. The number of traps, the number of months trapping is to take place, and funding is allocated accordingly. Traps will be between 50 and 350 per state and will be in place for between 3 and 5 months for the continental United States.

"Low" risk states are in this category due to a reduced risk of LBAM introduction resulting from climate and/or major crops of production. Most or all of these states are in USDA hardiness zones between 7 and 10. Most or all of these states are in the NAPPFAST risk modeling category of 5 or lesser. The guidelines for these states are 50 traps for 3 months.

"Medium" risk states are states which do not fit neatly into the high or low risk category. These states typically have a NAPPFAST risk rating of 7 or 8. These are states where a moderate number of counties (nearly 50%) are at risk due to climate and/or commodities produced. The guidelines for these states are 200 traps for 5 months.

"High" risk states are states at an increased risk of introduction due to climate and/or major crops of production. These are states whose geography is mostly or entirely made up of areas in the USDA hardiness zones between 7 and 10. All or most of these states have a NAPPFAST rating of 6 or higher for the risk of LBAM introduction. A high percentage of counties in these states are at risk to LBAM introduction. The guidelines for these states are 350 traps for 5 months.

The 2008 National LBAM survey will begin in July and run five months. Once the national plan is finalized and agreements have been entered into, states which determine a need to begin trapping earlier will be supported.

# II. Prioritized areas to survey

This is a suggested prioritized list of areas to be surveyed. Due to the highly polyphagous nature of LBAM, areas have been selected to target as opposed to individual hosts. Each state will have varying amounts of acreage and number of hosts, crops, and pathway scenarios and will consequently need to develop its own priorities for survey.

#### Tier 1: Nurseries

As it is assumed that the infestation in California initially began from infested nursery stock, it is suggested that nurseries be at the forefront of the national survey. The following list prioritizes nurseries to be surveyed:

- 1. Nurseries that have received nursery stock from California
- 2. Nurseries in urban areas
- 3. Nurseries in general

Trapping sites should also include "seasonal" nurseries, which would include (1) retail and/or wholesale establishments that are open, for example, only during the spring planting seasons, and (2) "big box" and similar stores that sell nursery stock, as many of these establishments import from California and shipments to these stores are often difficult to trace. Trapping at these sites should not be restricted to periods when stock is present but should be continued throughout periods of the year when temperatures exceed 50° F, as insects could emerge from plants brought into these areas and begin breeding in the surrounding area.

#### Tier 2: Residential and urban landscaping, public parks, etc.

Due to LBAM's highly polyphagous nature and dispersal by human activity, the second suggested priority area for survey is residential and urban landscaping, public parks, etc. Urbanized areas are generally deemed higher risk for establishment of LBAM than are crop production areas because (1) they are more frequent sites of ornamental plantings (potential introductions) and (2) eradication options in those areas tend to be more limited due to social impacts of control measures. The following list prioritizes residential and urban landscaping, public parks, and other urban areas to be surveyed:

- 1. Public parks/forests and public landscaping, especially areas with large amounts of primary hosts: rose, pine, ornamental fruit trees, etc. (Appendix 1)
- 2. Forested and landscaped residential areas

#### Tier 3: Orchards/vineyards

Many of the primary hosts are orchard fruits and berries that are widely distributed in the United States. Primary hosts of LBAM include: apple, avocado, blackberry, blueberry, citrus fruits, currants, grapes, kiwifruit, persimmons, and stone fruits (peaches, plums, etc.) (Wearing et al., 1991). The following list prioritizes orchards and vineyards to be surveyed:

- 1. Abandoned orchards/ vineyards near urban areas
- 2. Abandoned orchards/ vineyards in general
- 3. Residential fruit trees/ plantings of grapes, blueberry, etc.
- 4. Production acreage of primary hosts

#### Additional hosts/pathways

Due to the diversity of LBAM's host plants, there are many additional primary hosts not mentioned above (Appendix 1). The following hosts may be surveyed for specifically at the state's discretion.

- 1. Cut flowers: If cut flowers are received from CA, follow this pathway to areas of potential survey within the state (*i.e.*, if flowers are sold at open air markets, grocers, or nurseries, then place traps near those areas).
- 2. Primary crop hosts: alfalfa, beans (broad), clover (red and white), hops, potato
- 3. Primary forest hosts: eucalyptus (*Eucalyptus* spp.), pine (Monterey) (*Pinus radiata*), pine (*Pinus* spp.), and poplars (*Populus* spp.)
- 4. Additional primary hosts: apple (paradise) (*Malus pumila*), chrysanthemum (garden) (*Chrysanthemum x morifolium*), cotoneaster (*Cotoneaster* spp.), feijoa fruit (*Feijoa sellowiana*), hawthorn (*Crataegus* spp.), jasmine (*Jasminum* spp.), lychee (*Litchi chinensis*), privet (*Ligustrum vulgare*), rose (*Rosa* spp.)

### III. Survey strategies

#### Regions to survey

Due to the highly polyphagous nature of LBAM, many states in the United States contain at least one of the many primary or secondary hosts of LBAM (Appendix 2, Fig. 1). The host map for LBAM gives an overview of LBAM host distribution in the United States based on six primary and thirteen secondary hosts (Appendix 2, Fig. 1). Based on the information available, there does not appear to be areas within the continental United States that can be excluded based on LBAM biology (Appendix 2, Fig. 2). However, there are areas of the United States where LBAM is less likely to occur based on the prevalence of preferred hosts and temperature (Appendix 2, Fig. 3). In addition, information from regions where LBAM is established (England, New Zealand, Australia, etc.) was analyzed and LBAM has only been reported in USDA Plant Hardiness zones 7 and above (Appendix 2, Fig. 4). Therefore, regions of the United States in USDA Plant Hardiness zones 1-6 may have a less likely chance of LBAM establishment. However, these areas are not to be considered excluded from possible establishment.

#### Visual Survey

Inspection of plants in nurseries, parks, or residential areas may reveal larval infestations of LBAM; however, larvae will not be identified in the National LBAM Survey. Currently, morphological characters of larvae can not be used to definitively identify LBAM larvae. Molecular diagnostics are currently being used in California to identify LBAM larvae. However, the molecular tool currently being used was developed to differentiate LBAM from native California tortricids. Molecular diagnostics have not been developed to differentiate LBAM from native tortricids found in other parts of the country.

#### Pheromone Trapping

Trapping for adults using an LBAM lure is the method used in the National LBAM Survey:

#### **Approved traps**

For adult male trapping, several traps have been shown to be effective, including the *Jackson* fruit fly trap, the large plastic *Delta* trap, and Pherocon® VI traps. Delta traps used for gypsy moth and pink bollworm are not approved for use. USDA, APHIS, PPQ purchased a large quantity of Jackson traps for the LBAM National survey, and those are the only trap design that will be supported by funds provided for the national survey in FY 2008. The other traps may be used if available or at the expense of the agency conducting the survey. Bucket, or funnel traps are currently not approved, as they have shown reduced efficacy in side-by-side comparisons in New Zealand.

Traps are hung on a post or pole at a height of 1 to 1.5 m near host plants, or can be hung on plants at the prescribed height.

#### Pheromone

The components of the female sex pheromone used are (E)-11-tetradecenyl acetate and (E,E)-9,11-tetradecadienyl acetate used in 20:1 ratio at a 3 mg dose per septum. The pheromone is dispensed on rubber septa distributed by the USDA, APHIS, PPQ-CPHST Laboratory at Otis Airforce Base, MA. The septum is placed on the sticky card on the bottom of the trap in the center.

#### **Piggy-backing traps**

Piggybacking of traps (placing more than one type of trap on the same property) conserves time and resources (Gilbert et al., 2005). LBAM traps may be piggybacked with tephritid fruit fly, glassy-winged sharpshooter, and gypsy moth trapping systems, where available. In the case of fruit fly trapping, it is not necessary to place LBAM traps at the same density as fruit fly traps. Instead, place LBAM traps in the same density as described below.

#### Pheromone inhibition

As long as traps for other species are kept at a minimum distance of 5 m from LBAM traps, pheromone inhibition is not expected to occur.

#### Trap servicing

Traps should be checked every two weeks and lures should be changed every six weeks. Traps with removable bottoms or inserts should be changed as needed.

#### **Trapping season**

The reported length of time for development of a single generation of LBAM is roughly 640 DD with a base developmental temperature of 7.5 C (Danthanarayana, 1975).

# Trap density

- 1. Nurseries: If possible, deploy at least 2 traps per site at a distance of >50 m apart. For very large nurseries (> 20 acres), larger numbers of traps could be considered. Traps could be either within or at the perimeter of nurseries.
- 2. General urban and suburban areas: Urban and suburban areas should be trapped in relatively uniform grids to the extent that resources will allow up to 1 trap per square mile.
- 3. Orchards, vineyards, and other host crop production acreage: Deploy 1 trap per 5 square miles or per farm for orchards, vineyards, and major crop hosts (*i.e.*, alfalfa, beans (broad), clover (red and white), hops, potato).

#### IV. Identification

#### A. Larvae

Larvae will not be identified as part of the 2008 National LBAM Survey.

#### B. Adult moths

#### Identification at state level (adult moths)

All sticky traps must be screened for LBAM suspect targets to limit material forwarded to the taxonomic specialists capable of confirming this species. Morphological screening of adult moths in sticky traps can be difficult. Traps baited with the LBAM pheromone lure will capture other moths including other tortricids. Some of these non-target, endemic species may be similar to LBAM in appearance. LBAM has four color forms which may resemble those of many other small brown moths. The often obscured condition of specimens captured in sticky traps further compounds the difficulty in recognizing the target species. Consequently, most screening for this survey will occur by someone familiar with characteristics of tortricids and the taxonomy of LBAM.

Traps that must be stored more than a few days should be kept in a cool location such as a refrigerator until they can be examined and processed. This will prevent deterioration of the specimens. Do not freeze traps except to kill the adults still alive in traps, which is necessary. Do not send live moths in traps through the mail to other locations.

Refer to Appendix 4 for the "Light Brown Apple Moth (*Epiphyas postvittana*) Screening and Identification Aid" developed by Passoa, S., Epstein, M, Gilligan, T., Brambila, J., and M. O'Donnell (2008).

http://www.aphis.usda.gov/plant\_health/plant\_pest\_info/lba\_moth/downloads/screening\_guide.pdf

#### **Field Sorting of Traps**

Sorting is defined as the collection of, and separating out of traps for adult Lepidoptera of appropriate size, color, and shape. Traps may be discarded in the field if they 1) are devoid of moths, 2) contain moths of distinctly different coloration than LBAM, or 3) contain brown moths much larger or much smaller than the 5-7mm range of LBAM (Passoa et al. 2007).

# 1<sup>st</sup> Level Screening of Traps

1<sup>st</sup> Level Screening is defined as recognizing moths that appear to be in the family Tortricidae. This will require examination through a good hand-lens or dissecting microscope and should be performed by a screener with experience or training in recognizing characteristics of the family. Traps containing such moths are to be sent to a diagnostic laboratory or taxonomist in the state experienced with adult Lepidoptera identification (see Fig. 1 below).

### 2nd Level Screening of Traps

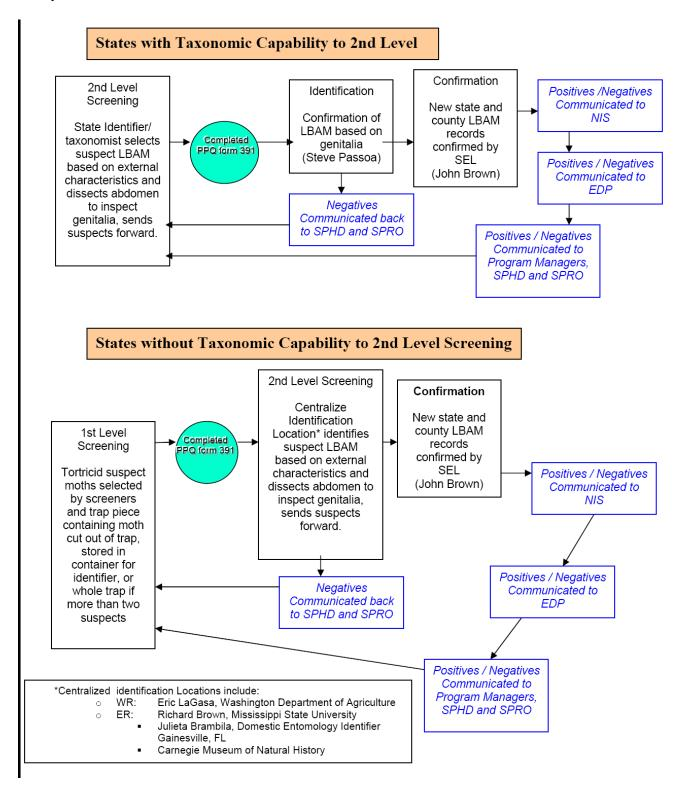
2<sup>nd</sup> Level Screening is defined as selection of suspect LBAM based on external characteristics (costal fold on wing and hind wing patterning) and dissection of abdomen to inspect genitalia. When forwarding dissected specimens, the genitalia from these specimens should not be mounted on slides. The genitalia should be sent forward in alcohol in a vial (in microvials with glycerin if available) with the whole adult moth specimen for final identification (see Fig. 1 below).

The routing and confirmation of the LBAM from 1<sup>st</sup> or 2<sup>nd</sup> level screening will depend on the stated taxonomic ability of a state/PPQ taxonomic infrastructure. State Departments of Agriculture or PPQ in a state with the taxonomic ability and capacity to make determinations to the 2<sup>nd</sup> level screening will forward suspect LBAM specimens to PPQ Lepidoptera Specialist, Steven Passoa. (Do not send traps or unscreened specimens to Dr. Passoa). If confirmed as LBAM, he will forward any new state or county records to John Brown with the USDA-ARS Systematic Entomology Laboratory.

States that do not have  $2^{nd}$  level screening will forward specimens or whole traps to one of several PPQ-designated Centralized Identification Locations.

Centralized Identification Locations will not identify everything in the sample, but will communicate "no LBAM" or process suspect LBAM as referred to under confirmation.

**Figure 1.** Flowchart of where to send specimens that depends on the level of taxonomic ability within a state.



# Specimen preparation/protocol (adult moths)

The method each state chooses (handling their own taxonomic process or using a Central Identification Location) will be communicated to their respective PPQ regional program managers, Ron Weeks in the Eastern Region and Craig Southwick in the Western Region. Likewise, the selection of which state will use which Centralized Identification Location will also be coordinated by the PPQ regional program managers.

# States With 2<sup>nd</sup> Level Screening and Identification Ability:

States handling their own LBAM taxonomy will follow state guidance for the documentation, preparation, and selection of suspects for state identifiers. State identifiers or PPQ taxonomists sending suspect LBAM samples to Steven Passoa for confirmation must include a completed PPQ form 391. Each PPQ form 391 forwarded will need to have the following minimum information:

- 1. Trap number
- 2. Collection number with two letter state abbreviation
- 3. Collector name, affiliation, phone number, and e-mail address
- 4. Location (address, coordinates, and State and County)
- 5. Nearby host plant genus and species (if applicable)
- 6. Number of suspect specimens in sample
- 7. Trap service dates:
  - a. Date last serviced with lure change
  - b. Date trap or trap insert pulled for sample submission

A fillable PPQ form 391 is posted on the homepage of the CAPS restricted website <a href="http://ceris.purdue.edu/caps/adm2008/adm2008NIS391.doc">http://ceris.purdue.edu/caps/adm2008/adm2008NIS391.doc</a>. An example of the form can be found in Appendix 5.

The state taxonomist should write their tentative determination in line 23 of the PPQ form 391. Label each vial and/or specimens with the trap number and collection number. Mark the outside of the package with the words: "LBAM Survey."

Suspect LBAM adult specimens are to be sent dry with the dissected genitalia not mounted on slides but placed in alcohol in a small vial (in microvials with glycerin if available) accompanying the adult. Be sure specimens are well protected with cushioning when shipping to prevent damage during transport.

The guide, "Insect Removal from Sticky Traps Using a Citrus Oil Solvent", by Miller, Passoa, Waltz, and Masto, 1993, should be followed to remove moth specimens from sticky traps.

http://www.aphis.usda.gov/plant\_health/plant\_pest\_info/lba\_moth/downloads/stickytrapremoval.pdf

Suspect LBAM are to be sent by overnight carrier to the following address: Steven C. Passoa
USDA-APHIS-PPQ
The Ohio State University
Museum of Biological Diversity
1315 Kinnear Road
Columbus, OH 43212-1192

Phone: 614-688-4471

e-mail: steven.c.passoa@aphis.usda.gov

Send an e-mail notification with the overnight carrier tracking number to Dr. Passoa, the SPHD, and SPRO of your state along with notification to <a href="mailto:ppq.nis.urgents@aphis.usda.gov">ppq.nis.urgents@aphis.usda.gov</a> that suspect LBAM specimens are being forwarded, and how many, for confirmation.

# States Without 2<sup>nd</sup> Level Screening and Identification Ability:

States using Centralized Identification Locations should perform sorting and 1<sup>st</sup> level screening. States should cut out the piece of trap containing the suspect Tortricidae or similar appearing moths and place the piece of trap in a vial (see Appendix 4) to protect it during shipping. Two such pieces can be placed back-to-back in the same vial if they come from the same trap. If more than two suspect specimens are found in a trap, the entire trap can be forwarded for identification. If sending whole sticky traps, fold them into a triangle and put a rubber band around them or tape to keep them from coming open during shipment.

Any specimens sent forward to a Centralized Identification Location must be accompanied by a completed PPQ form 391 (see Appendix 5). The ISIS system may have functionality to generate a PPQ form 391 version from data collected at the time of trap collection. Certain minimal data requirements from the field collection are necessary to complete the PPQ form 391 including:

- 1. Trap number
- 2. Collection number with two letter state abbreviation
- 3. Collector name, affiliation, phone number, and e-mail address
- 4. Location (address, coordinates, and State and County)
- 5. Nearby host plant genus and species (if applicable)
- 6. Number of suspect specimens in sample
- 7. Trap service dates:
  - a. Date last serviced with lure change
  - b. Date trap or trap insert pulled for sample submission

Label each trap piece, vial, or whole trap with specimens with the trap number and collection number. These should be forwarded to the Centralized Identification Laboratory within one week of collection and 1<sup>st</sup> Level Screening. Mark the outside of the package with the words: "LBAM Survey." Be sure specimens are well protected with cushioning when shipping to prevent damage during transport.

Send by regular mail or overnight carrier to one of the locations at the following addresses depending on the Centralized Identification Location assigned to your state:

1. Julieta Brambila USDA, APHIS, PPQ

**CAPS Program** 

For regular mail: P.O. Box 147100

For overnight carriers: 1911 SW 34 Street

Gainesville, FL 32608

Phone: (352) 372-3505 ext. 438 or 464 E-mail: julieta.brambila@aphis.usda.gov

2. Richard Brown

Mississippi Entomological Museum For Regular Mail: P.O. Drawer 9775 For Overnight Carriers: 100 Twelve Land

Mississippi State, MS 39762

Phone: (662) 325-2990

E-mail: RBrown@entomology.msstate.edu

3. Eric LaGasa

Pest Program / Plant Protection Division Washington State Department of Agriculture

For regular mail: P.O. Box 42560

For overnight carriers: 1111 Washington Street, 2<sup>nd</sup> Floor NRB

Olympia, WA 98504-2560

Phone: (360) 902-2063 Email: elagasa@agr.wa.gov

4. John E. Rawlins.
Section of Invertebrate Zoology
Carnegie Museum of Natural History
4400 Forbes Avenue
Pittsburgh PA 15213-4080

Phone: (412) 688-8668

E-mail: rawlinsj@carnegiemnh.org

Send an e-mail notification with the overnight carrier tracking number to the Centralized Identification Location, the SPHD, and SPRO of your state along with notification to <a href="mailto:ppq.nis.urgents@aphis.usda.gov">ppq.nis.urgents@aphis.usda.gov</a> that suspect

LBAM specimens are being forwarded for confirmation.

#### **Communications of Results**

Not all of the moths in the trap will be identified to species if not suspect LBAM. Negative results mean LBAM is not in the sample. All negative LBAM determinations made by Steven Passoa or Centralized Identification Locations will be communicated by them by e-mail back to the SPHD, SPRO, regional program managers, and submitter in the state of origin. These can be accumulated and sent summarized in a spreadsheet at the end of the week.

Any positive LBAM confirmations that are not new state or county records will be also communicated directly, but daily, to the SPRO, SPHD, and submitter and the LBAM regional program managers (WR: <a href="mailto:craig.southwick@aphis.usda.gov">craig.southwick@aphis.usda.gov</a> and ER: <a href="mailto:ron.d.weeks@aphis.usda.gov">ron.d.weeks@aphis.usda.gov</a>)..

When forwarding a suspect new state or county LBAM records, notification that specimens are being forwarded by either Steven Passoa or by Centralized Identification Locations to SEL will be sent by e-mail to <a href="mailto:ppq.nis.urgents@aphis.usda.gov">ppq.nis.urgents@aphis.usda.gov</a> e-mail address. A copy of the PPQ form 391 with the tentative determination must be faxed to the NIS urgent team (PPQ National Identification Service, fax number: 301-734-5276). The NIS urgent team will have the PPQ form 391 information entered in the PestID system and notify SEL that specimen(s) are being forwarded for final confirmation. NIS will send an e-mail alert to the headquarters PPQ Emergency and Domestic Programs staff that suspect LBAM specimens from a new state or county are being forwarded to SEL for confirmation. They will in turn notify the SPHD and SPRO in the state of origin, the Regional Program Managers.

Once SEL makes a final determination, positive or negative, the notification will be sent to the PPQ Emergency and Domestic Programs staff in Riverdale, MD who will forward the confirmations to the national and regional program mangers, SPHD and SPRO, who in turn will notify the appropriate state level personnel including the submitter.

#### V. Data collection/ ISIS

Please help us to collect and manage Light Brown Apple Moth (LBAM) National Survey Data using PPQ's Integrated Survey Information System (ISIS). Recently this system underwent significant revisions and upgrades. It is a much improved system that is sure to increase survey productivity, manage data more efficiently, and provide ready access

to the data for reporting and analyses. An ISIS template, which has been developed based on the response to the LBAM finds in California, has been sent to all ISIS work unit managers (Appendix 3). The elements included in the template are required; however, additional data elements can be added to the template (*e.g.*, data needed to meet NAPIS requirements). Additional elements will need to be added at the field level as they will vary for each state.

ISIS is both a survey tool and a centralized database that PPQ has developed to manage operational data. For the LBAM National Survey, PPQ HQ, ER, and WR recommend its use. PPQ is committed to capturing operationally specific data and has designated the ISIS application to be utilized as a centralized database for this data. Evidence of this commitment includes staffing a full-time ISIS support desk help, ISIS data managers in each region, a development team of programmers, and regional program manager support. Please utilize these resources fully to support your data needs for this survey.

The ISIS database is housed inside the APHIS network and is accessible to employees who have direct access to the APHIS network and to cooperators with APHIS VPN accounts. After receiving network access and a username and password for ISIS, users can log into the systems and utilize any (or all) of the three (3) data entry tools. These tools include: a web interface, a web upload tool, and a PDA (Hand Held Computer) software application. Each State will determine which mechanism is best for their business practices.

We encourage users to use the PDA portion of ISIS but understand organizations have existing tools and/or applications used to collect data in the field. Organizations utilizing methods other than the PDA (paper, spread sheets, or third party software platforms) can enter data directly into the web interface or "bulk" upload data from flat file spread sheets using the web upload tool.

While most issues surrounding connectivity have little to do with ISIS, (but more to do with government security requirements) the ISIS team understands unique connection situations still exist. In these cases, we will make every accommodation and, if needed, upload the data into the system. The ISIS team is always available to discuss end user needs and/or other solutions available regarding data collection and data management issues. Assistance and support is available from the ISIS help desk at the following:

#### National Support

Email: ISIS.Support@aphis.usda.gov 1-866-910-9091

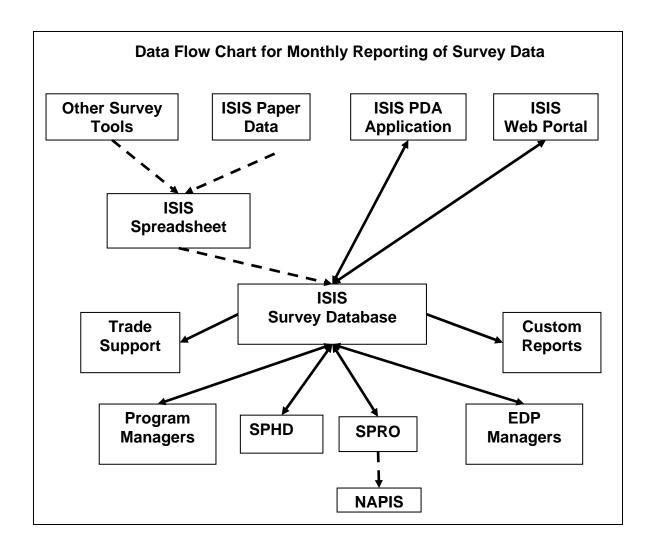
ER ISIS Support

VACANT 919-855-7754

WR ISIS Support

Ryan J. Reynolds

# ryan.j.reynolds@aphis.usda.gov 970-494-7557



#### References

- **CAB International, 2005.** Crop Protection Compendium. Wallingford, UK: CAB International.
- **Danthanarayana, W. 1983.** Population ecology of the light brown apple moth, *Epiphyas postvittana* (Lepidoptera: Tortricidae). Journal of Applied Ecology. 52:1-33.
- **Danthanarayana, W. 1975.** The binomics, distribution and host range of the light brown apple moth. *Epiphyas postvittana* (Walk.) (Tortricidae). Australian Journal of Zoology. 23: 419-437.
- Gilbert, A.J., Bingham, R.R., Nicolas, M.A., and R.A. Clark. 2005. Insect Trapping Guide. Pest Detection/Emergency Projects, State of California Department of Food and Agriculture.
- **Passoa, S., Gilligan, T., and M. Epstein.** Light Brown Apple Moth (*Epiphyas postvittana*) Screening Aid. <a href="http://www.tortricidae.com/lbamscreening.asp">http://www.tortricidae.com/lbamscreening.asp</a>
- **Thomas, W.P. 1998.** HortFACT Lightbrown Apple Moth Life Cycle. Accessed June 28, 2007. http://www.hortnet.co.nz/publications/hortfacts/hf401003.htm
- Wearing, C.H., Thomas, W.P., Dugdale, J.S., and W. Danthanarayana. 1991. 5.3.3. Tortricid pests of pome and stone fruits, Australian and New Zealand species. In: [eds: Van der Geest, L.P.S. and H.H. Evenhuis] Tortricid pests, their biology, natural enemies and control. Elsevier. Oxford, UK. pp. 453-472.

**Appendix 1. Primary Host List for LBAM.** These hosts were listed as primary hosts in the Global Pest and Disease Database (GPDD). This list was compiled from hosts that were denoted "primary" in LBAM literature.

Alfalfa/ Lucerne Medicago sativa sativa

Apple, paradise

Apricot

Avocado

Malus pumila

Prunus armeniaca

Persea americana

Bean, broad Vicia faba
Blackberry Rubus fruticosa

Blueberry Vaccinium spp.

Chrysanthemum, Garden Chrysanthemum x morifolium

CitrusCitrus spp.CloverTrifolium spp.CotoneasterCotoneaster spp.

CurrantRibes spp.EucalyptusEucalyptus spp.Feijoa FruitFeijoa sellowianaGrapevineVitis viniferaHawthornCrataegus spp.

Hop Humulus lupulus

Jasmine Jasminum spp.

Kiwifruit/ Gooseberry, Chinese Actinidia chinensis

Lychee Litchi chinensis

Peach Prunus persica

Pears Pyrus spp.

Persimmon/ Ebony Diospyros spp.

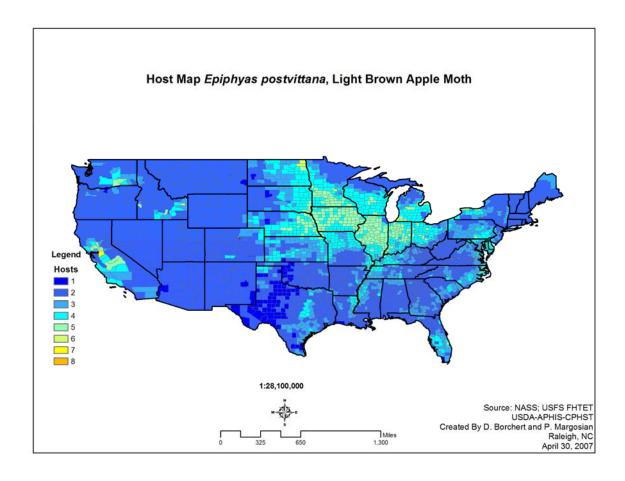
PinePinus spp.Pine, MontereyPinus radiataPoplarsPopulus spp.

Potato Solanum tuberosum
Privet Ligustrum vulgare

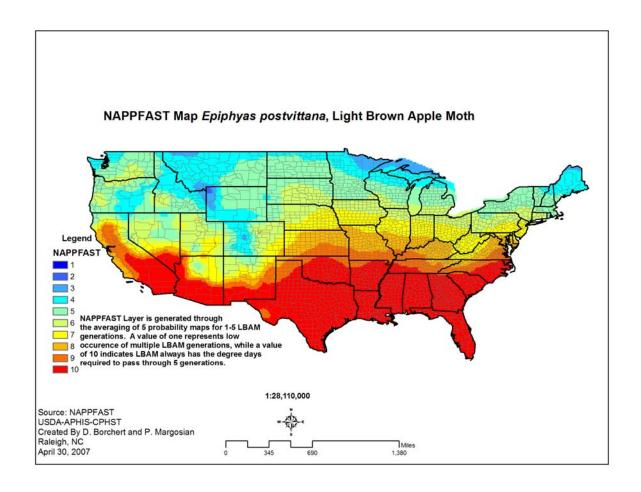
Rose Rosa spp.

#### Appendix 2. LBAM Maps.

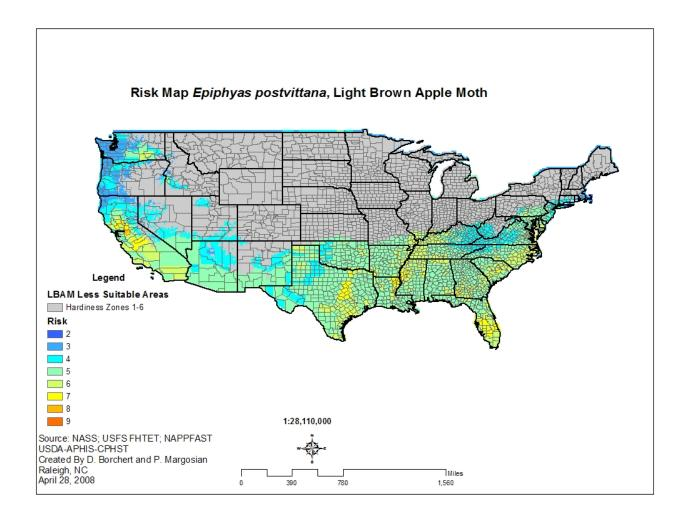
Figure 1. Host Map for LBAM. A host map for LBAM was generated using National Agricultural Statistics Service (NASS) commodity data (Census of Agriculture 2002) and forest data from USFS FHTET (Forest Health Technology Enterprise Team). Host data in acres per county was combined for the primary hosts: apples, grapes, peaches, potatoes, pines, and soft hardwoods and secondary hosts: asparagus, beans (which included: snap bean, cowpeas, dried beans, dry lima beans, lima beans, and dried edible peas), broccoli, carrots, celery, citrus, corn, pears, strawberries, sunflowers, tomatoes, other softwoods and hardwood trees. The acreage of the primary and secondary hosts were combined separately, divided by the total number of acres per county classified into 10 classes, and combined in a 2:1 weighting to generate the LBAM Host Map. The scale of 1 to 8 describes the proportion of total host acreage per county: a rank of 1 indicates that there is no host acreage, and a score of 8 indicates that 0.25-0.50 of the acres in the county contain suitable hosts for the pest. It is important to note that this map only addresses the hosts listed above and that there are many reported hosts for LBAM not addressed in this host map.



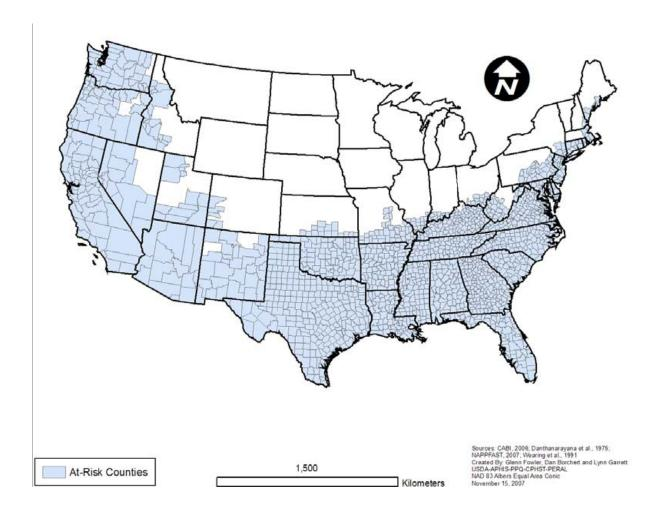
**Figure 2. NAPPFAST Map LBAM.** From a degree day model for LBAM generated in NAPPFAST, probability maps were generated estimating the probability of 1-5 generations occurrence. The probability maps were combined and divided by five to maintain a 10 class scale. A value of one represents low occurrence of multiple LBAM generations, while a value of 10 indicates that LBAM always has the degree days required to pass through 5 generations.



**Figure 3. Risk Map for LBAM with all USDA Plant Hardiness zones.** The LBAM Host Map and the LBAM NAPPFAST Map were multiplied by 0.66 and 0.34, respectively, and added together to obtain the final Risk Map for LBAM. The final risk map has 8 classes with 2 being the lowest relative risk and 9 the highest. A high risk level indicates that there are high levels of host commodities present and conditions consistently present for development of the pest organism.



**Figure 4. Risk Map for LBAM with USDA Plant Hardiness zones 7-10.** Information from regions where LBAM is reported (England, New Zealand, Australia, etc.) was analyzed. LBAM has only been reported in USDA Plant Hardiness zones 7 and above. Regions representing USDA Plant Hardiness zones 7 and above are in gray below.



#### **Appendix 3. ISIS Data Management Structure For: Light Brown Apple Moth (LBAM)**

This aid was created to help collect LBAM National Survey Program specific data. The data fields on this form can be transcribed directly into the ISIS website or spreadsheet. Many but not all NAPIS fields are represented here. Those data fields not collected on this form or in the ISIS system are assumed to be self-evident and readily accessible to cooperators for complete NAPIS data entry. Data should be deposited into the ISIS database on a regular monthly schedule through-out the survey season and until all samples have been processed.

#### **Data Dictionary for National LBAM Survey**

**Record Name** – A unique identifier that links all associated data associated

**Survey Date** – The date the survey began (i.e., when the trap was placed)

**Target Pest** – The pest that is being surveyed for

(EPA Pest Code) - The NAPIS code for the pest that is being surveyed for

Site Date – The date the site was established

**Location Type** – The setting that the survey is being conducted in

**Location ID** – The name or abbreviation of the site

**Trap Number** – The alpha-numeric symbol associated with the individual trap

**Crop Situation** – Detection or Delimitation

**Address** – A physical address that marks the trap or observation

City-State-County – The city, state, and county where the Record was conducted.

Zip Code - The ZIP code is the system of postal codes used by the United States Postal

Service (USPS). The letters ZIP, an acronym for Zone Improvement Plan

**Section** – The section is a specific number location of the legal description used in conjunction with township and range on plat maps.

Latitude – The latitude Recorded by the GPS unit.

**Longitude** – The longitude Recorded by the GPS unit.

Service Date – The date the service or observation occurred

**Primary Surveyor -** APHIS PPQ suggests using the badge number or an employee ID number for temporary or seasonal employees. **Service Action** – What was done to the trap or observation

**Trap Type -** What type of trap or observation is being used

**Lure Type** – What type of lure is being used in the trap

**Load Rate** – self-explanatory

Sample Taken - Yes or no

Survey Method – (NAPIS Required) Trap Type Determines Method

**Sample ID** - The number used to track the sample.

**Count (Quantification)** – The actual count of the pest surveyed

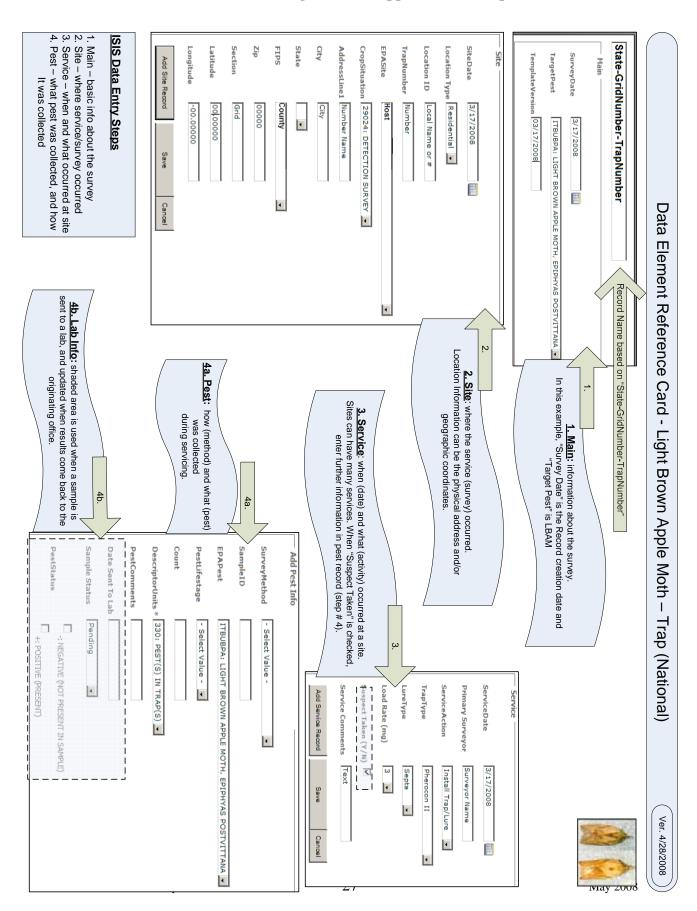
**Descriptor (Descriptor Units)** – The rating of the pests surveyed, from 0 to 5 with (0 - negative), (1 - present), (2 - light), (3 - moderate), (4 - heavy), and (5 - extreme).

Sample Status - Pending or completed

**Pest Status (Status)** – Negative or positive

Core data required for National LBAM Survey						
Data Element	Data	Format / Definition	Status			
Record Name		Recommend Grid + Trap #	Required			
Survey Date		00/00/0000 (Record Date)	Required			
Target Pest	LBAM	Default	Required			
Site Date		00/00/0000, Site Established	Recommended			
	Commercial, Industrial, Crop, Nursery, Residential,	Circle choice, Or user can				
Location Type	Other	define	Required			
Location ID		Open Text, Identifier	Recommended			
Trap Number		Open Text, Identifier	Required			
EPASite (Host)		User Defined	Required			
Crop Situation	Detection, Delimitation	Circle choice, Default	Required			
Address		Open text	Recommended			
City		Open text	Recommended			
State		State	Recommended			
FIPS (County)		County Code	Required			
Zip Code		Open text	Recommended			
Section (Grid)		Open Text	Required			
Latitude		Decimal Degrees	Required			
Longitude		Decimal Degrees	Required			
Service Date		00/00/0000 (Activity Date)	Required			
Primary Surveyor		Open text, Name or Initials	Recommended			
Service Action	Install Trap/Lure, Monitor Trap/Lure, Remove Trap/Lure, Replace Lure, Replace Trap	Circle choice, User Define				
		Circle choice, User Can	Required			
Trap Type	Delta, Jackson, Pherocon II, Other	Define Circle choice, User Can	Required			
Lure Type	Laminate, Septa	Define	Required			
Load Rate (mg) Sample Taken	0.1, 3	Circle choice, Number	Required			
(Y/N)	Yes, No	Circle choice	Required			
Service Comments		Open Text	Optional			
Survey Method	Delta, Jackson, Pherocon II,	Circle Choice, User Defined	Required			
Sample ID		Text or #	Required (If Applicable)			
EPA Pest (Code)		LBAM	Required (If applicable)			
	Adult		Required (If			
Pest Lifestage	Adult	Circle choice	Applicable) Required (If			
Count		Open Text, Number	applicable) Required (if			
Descriptor Units	Pests In traps	User Can Define	Applicable)			
Pest Comments		Open Text	Optional			
Date Sent to Lab		00/0/0000	Required (if app)			
Sample Status	Pending, Completed	Circle choice				
Pest Status	Positive, Negative	Check Box	Required (if app)			

# **Data Element Reference Card – Light Brown Apple Moth – Trap (National)**



#### **Template Share Site**

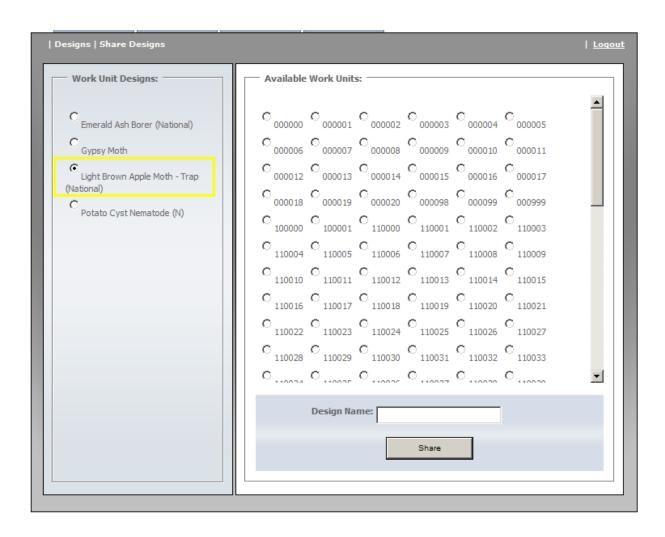
The "Light Brown Apple Moth - Trap (National)" Template is available at the following work unit (share site):

Username: ISISDesigns Password: password

This work unit was created as a "Sand Box" work unit, for all users to have access to pre-designed ISIS templates. Users can access the work unit using the above username and password and "share" the template they want to their home work unit(s). If users have any questions regarding this procedure, please contact the ISIS help desk.

# National Support

Email: ISIS.Support@aphis.usda.gov 1-866-910-9091



### Appendix 4. Light Brown Apple Moth Screening and Identification Aid

# **Light Brown Apple Moth (LBAM)**

Epiphyas postvittana (Walker) Screening and Identification Aid

S. Passoa<sup>1</sup>, M. Epstein<sup>2</sup>, T. Gilligan<sup>3</sup>, J. Brambila<sup>4</sup>, M. O'Donnell<sup>2</sup>

The light brown apple moth (LBAM) is a member of the Tortricidae, a large family of moths (Lepidoptera) that includes many pest species. In North America there are approximately 1200 species of tortricids, which are often referred to as "leafrollers" because the larvae of some species feed inside a rolled leaf. Most tortricid moths are small and brown with a wingspan of approximately 10-30 mm. Although wing pattern can be used to identify some tortricids, the forewings of LBAM are extremely variable and wing pattern should not be used for identification.

This aid is designed to assist in the screening and identification of LBAM adults collected from sticky traps in the United States. It covers basic sorting of traps, first and second level screening, and identification based on morphological characters. Due to the extreme variability of LBAM adults, prior knowledge of dissection techniques and Lepidopteran morphology may be necessary to identify suspect LBAM specimens.

#### Sorting

Traps should be initially sorted based on the presence of moths of the appropriate size, color, and shape. Traps that contain moths meeting all of the following requirements should be moved to level 1 screening:

- moths are approximately 7-12 mm long (forewing length) (Fig. 2 & 3)
- moths caught in sticky traps have yellowish-brown to dark brown appearance (Fig. 2)
- moths caught in sticky traps will generally have standard appearance similar to the outline shown in Fig. 1



Figure 1: Outline of a light brown apple moth in resting position.



Figure 2: Examples of LBAM adults caught in a sticky trap.



Figure 3: Actual size (7-12 mm forewing length) of an LBAM adult.

USDA-APHIS-PPQ, Columbus, OH;
 Plant Pest Diagnostics Branch, California Department of Food & Agriculture, Sacramento, CA;
 Colorado State University, Fort Collins, CO;
 USDA-APHIS-PPQ, Gainesville, FL

#### Level 1 Screening

Moths that meet the sorting requirements should be screened for suspect tortricids. Level 1 screening of individuals can be performed without a genitalic dissection and covers couplets 1-4 of the screening key (page 4). Tortricid moths can be identified by the following combination of characters:

- Antennae simple, thread-like, and never pectinate (feathery).
- Tympanum absent. Members of the Pyraloidea may appear similar but have a tympanum at the base of the abdomen.
- Labial palpi pointed and project forward. Some families have labial palpi that curve upwards.
- Maxillary palpi are very reduced and not visible in tortricids. Maxillary palpi may be visible under magnification in some commonly intercepted pyralid species.
- Proboscis (tongue) unscaled. Members of the Gelechioidea and Pyraloidea have a scaled proboscis.
- Chaetosema (patch of bristle-like setae) present above the compound eye. (Chaetosema may be difficult to see without a high-quality microscope.)

Moths meeting the above criteria should be further examined to determine if they are male or female. Males have a single frenulum bristle on the hindwing and a slit where the valves meet on the end of the abdomen. Females have multiple frenulum bristles on the hindwing and hairy ovipositor lobes on the end of the abdomen. If the specimen is determined to be a female tortricid it should be moved to level 2 screening. If the specimen is determined to be a male, the forewing should have a fold at the base of the costal margin (Figs. 4). Males lacking this costal fold can be discarded as not LBAM; males with a costal fold should be moved to level 2 screening. Both male and female LBAM have mottled hindwings (Fig. 6). This faint spider web-like reticulation should be visible in a majority of LBAM specimens; any specimens with mottled hindwings should be moved to level 2 screening.



Figure 4: Costal fold on a male LBAM.



Figure 5: Suspect tortricid on a 2 x 2 cm card cut from a sticky trap and protected for storage or transport.



Figures 6: Spread LBAM adult showing characteristic mottled hindwing.

Suspect tortricids may be sent to level 2 screening on individual 2 x 2 cm cards cut from the sticky trap. Cards can be safely transported in small jars or vials (Fig. 5) either singly or back-to-back to avoid damaging the specimens. If jars or vials are not available, pin the card to a foam bottom mailing box with several insect pins. Screeners that have more than two suspect LBAM adult specimens in a single trap should send the whole trap rather than cut out individual specimens if using a Centralized Identification Laboratory. Samples must be properly labeled with trap number, location, collection date, and any other information required by the LBAM National Survey Guidelines.

#### Level 2 Screening

Suspect tortricids should be cleaned and dissected to identify suspect LBAM specimens. Details on cleaning specimens caught in sticky traps can be found in the following article:

Miller, R. S., S. Passoa, R. D. Waltz & V. Mastro. 1993. Insect removal from sticky traps using a citrus oil solvent. Ent. News 104(4): 209-213.

Cleaned specimens should be pinned and the abdomen removed for dissection. The pinned specimen, and all appropriate data, should be retained as a voucher along with a label that associates the pinned specimen with the separated abdomen. Standard dissection procedures for Lepidoptera are outlined in Clarke (1951) and Robinson (1976). Dissected tortricids can be screened based on the following characters. Level 2 screening covers couplets 4-6 of the screening key (page 4).

#### Males

Male LBAM genitalia (Fig. 7) can be distinguished based on a combination of two characters:

- Uncus spatulate (spoon-shaped) (Fig. 8).
   This character should not be used alone since several common non-target tortricids (Choristoneura rosaceana and many Clepsis species) have a similarly shaped uncus.
- Valva with a membranous lobe on the apex (Fig. 9). This is the best diagnostic character for male LBAM, although the lobe may vary in size and may be difficult to see in some specimens. Questionable specimens should be sent forward for identification.

#### Females

Female LBAM are difficult to screen. LBAM has a long straight ductus bursae and a corpus bursae with a signum, but this combination is not unique. A common non-target in California, Clepsis peritana (garden tortrix), has a spiral ductus bursae; this character can often be seen by brushing scales off the abdomen while the specimen is in alcohol or a cleaning agent. Females with characters similar to those in Figs. 10-11 should be sent forward for identification.

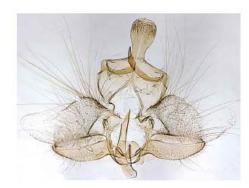


Figure 7: Complete male LBAM genitalia.




Figure 8: Male LBAM spatulate (spoonshaped) uncus (phase contrast image).




Figure 9: Membranous lobe on the apex of the male LBAM valva (phase contrast image)

#### Key to Screen LBAM Suspects in the United States

The following key covers both level 1 and 2 LBAM screening for suspect tortricids. Sticky traps normally capture only males moths, although California LBAM traps capture female tortricids more often than expected. Both sexes of moths are included along with notes to help the identifier with each couplet.

scaled; moths about 7-12 mm long ......2

- 2'. Chaetosema present or condition unknown
- 4. Costal fold absent; uncus tubular ........................ Not LBAM
- 4'. Costal fold present; uncus spatulate......5




Figure 10: Female LBAM papillae anales and sterigma.



Figure 11: Female LBAM hook-shaped signum in corpus bursae.

Notes: 1) In California, crambid moths in the genus Achyra are often captured. Based on previous surveys in the Eastern United States in the 1990's, LBAM traps have commonly captured a species of Pyrausta. Therefore it is particularly important to understand how to separate Crambidae from Tortricidae in any LBAM survey. 2) If the chaetosema are clearly absent, this can be used to rule out LBAM. If chaetosema are present, or the user is unsure of this difficult character, it is best to proceed with LBAM as a possibility. 3) Knowledge of separating males from females is required to effectively use the key. 4) The costal fold is a sexual character in tortricids, found only in the males of some species, including LBAM. The uncus is spatulate (spoonshaped) in the LBAM but also a few common non-target tortricids. 5) It is best to send forward any male specimens with a membranous lobe on the valve. 6) Female LBAM have a long straight ductus bursae and a corpus bursae with a signum, but this combination is not unique. A common nontarget in California, Clepsis peritana (garden tortrix), has a spiral ductus bursae; this character can often be seen through the abdomen if the scales are brushed off while the specimen is in alcohol or a cleaning agent.

#### Identification

Male LBAM can be distinguished by the large membranous lobe extending laterally from the apex of the valve (Dugdale et al. 2005) (Fig. 9). In addition, the base of the uncus is only slightly narrowed (Fig. 8). Powell (1964) reports *Clepsis virescana* as having a weak membranous lobe on the apex of the valve; however, this lobe is much smaller than the lobe found in LBAM and *virescana* males do not have a costal fold. Dugdale et al. (2005) mentions the shape of the costal fold as a potential character, but similarity to other species (like *C. rosaceana*) limits its usefulness by non-specialists. Identification of LBAM based on female genitalia is difficult and best left to specialists. Instructions for submitting suspect LBAM specimens for identification are outlined in the LBAM National Survey Guidelines.

#### References

- Clarke, J. F. G. 1941. The preparation of slides of the genitalia of Lepidoptera. Bulletin of the Brooklyn Entomological Society, 36:149-161.
- Dugdale, J. S., Gleeson, D., Clunie, L. H., and Holder, P. W. 2005. A diagnostic guide to Tortricidae encountered in field surveys and quarantine inspections in New Zealand: Morphological and molecular characters. National Plant Pest Reference Laboratory. 161 pp.
- Freeman, T. N. 1958. The Archipinae of North America (Lepidoptera, Tortricidae). The Canadian Entomologist 90, Suppl. 7:1-89.
- Passoa, S., Gilligan, T., and Epstein, M. 2007. Light Brown Apple Moth (*Epiphyas postvittana*) Screening Aid. http://www.tortricidae.com/lbamscreening.asp.
- Powell, J. A. 1964. Biological and taxonomic studies on tortricine moths, with reference to the species in California. University of California Publications in Entomology. Volume 32. 317 pp.
- Robinson, G. S. 1976. The preparation of slides of Lepidoptera genitalia with special reference to the Microlepidoptera. Entomologist's Gazette. 27:127-132.


#### Acknowledgements

The authors would like to thank all of the coordinators of the LBAM National Survey. Specifically, Richard Brown and John Brown provided helpful comments regarding the identification of LBAM specimens.



M. O'Donnell & M. Epstein, CDFA

Figure 12: Dorsal view of wing pattern variation in LBAM adults.



M. O'Donnell & M. Epstein, CDFA

Figure 13: Lateral view of wing pattern variation in LBAM adults.



Figure 14: LBAM adult on sticky trap. Note partially visible mottled hindwing.

# Appendix 5. Specimen submittal forms.

# PPQ 391: Specimens for Determination.

	This report is authorized by law (7 U.S.C. 147a). Wh your cooperation is needed to make an accurate reco					nd	Se	e re	everse for addition	al OMB inform		M APPROVED NO. 0579-0010
	U.S. DEPARTMENT OF AGRICULTURE ANIMAL AND PLANT HEALTH INSPECTION SERVICE	Instruction when han year, follo	ns: T dwrit wed	Type or pri tten. Item by collecte	int inforr 1 - ass or's initi	ign num	eque	este r for	ed. Press hard and each collection be or's number. Exam	print legibly		IBIII USE
	SPECIMENS FOR DETERMINATION		Sec	tion - Con	nplete li				d 16 or 19 or 20 an was used.	d 21 as	PRIORITY	
	1. COLLECTION NUMBER	2. DATE	2. DATE			3. 5	3. SUBMITTING AGENCY					
		МО		DA	YR			tate oop	erator	PPQ	Other	
Z	4. NAME OF SENDER				Щ	5.	ΓΥP	PE C	OF PROPERTY (Fa	rm, Feedmill,	Nursery, etc.)	
SENDER AND ORIGIN	6. ADDRESS OF SENDER		PTION SITE			7. 1	7. NAME AND ADDRESS OF PROPERTY OR OWNER					
ENDER /					NTERCEPTION							
SS		ZIP									OUNTRY/ OUNTY	
	Biological Control (Target Pest Name	REASON FOR	IDEN	NTIFICATI	ION ("x"	ALL Ap	plic		e Items) Livestock, Dome	stic Animal F	Pest	
OSE	B. Damaging Crops/Plants					F.	Ī	=-	Possible Immigra			
PURPOSE	C. Suspected Pest of Regulatory Concern (Exp	olain in REMA	RK	S)		G.	Ę	=-	Survey (Explain		•	
п.	Stored Product Pest     If PROMPT OR URGENT IDENTIFICATION IS REQUES	TED BLEASE	. DD	OVIDE A S	DOICE	H.	ATI	_	Other (Explain in		)	
	10. HOST INFORMATIO		PR	OVIDEA	BRIEF	ZPLAN	АП	ION		QUANTITY OF	HOST	
ΤA	NAME OF HOST (Scientific name when possible)							ER (	OF _ANTS	PLANTS AI	FECTED (Inser	t figure and
HOST DATA	12. PLANT DISTRIBUTION		13. PLANT PARTS AFFECTED									
-10S	LIMITED Leaves, Upper Su		Н	Trunk/B				Ļ	Bulbs, Tubers	, Corms	Seeds	
_	SCATTERED Leaves, Lower St	итасе	H	Branche				F	Buds Flowers			
	WIDESPREAD Stem			Roots	gpc			Ė	Fruits or Nuts			
	14. PEST DISTRIBUTION 15.	INSECTS				NEM	IAT	OD	ES		MOLLUSKS	
	FEW NUMBER SUBMITTED LARV	/AE PUP/	PUPAE ADULTS		.TS	CAST	CAST SKINS EGGS		EGGS	NYMPHS	JUVS.	CYSTS
ATA	ABUNDANT ALIVE EXTREME DEAD				$\rightarrow$							
PEST DATA		17. TYPE OF TRAP AND			LURE 18.			18. TRAP NU	TRAP NUMBER			
ш	19. PLANT PATHOLOGY – PLANT SYMPTOMS ("X" one a	nd describe syr	mpto	ms)								
	ISOLATED GENERAL  20. WEED DENSITY	21. WEE	D GF	ROWTH S	TAGE							
	FEW SPOTTY GENERAL  22. REMARKS	SEE	DLI	NG _	VEGE	ETATIV	Έ		FLOWERING/	FRUITING	MATURE	
	23. TENTATIVE DETERMINATION											
	24. DETERMINATION AND NOTES (Not for Field Use)										BIII USE	
										DATE	LOLIVED	
										NO.		
										SORTE	D	
										PREPA DATE A	RED CCEPTED	
	SIGNATURE		_	DATE						RR		
	PPQ FORM 391 Previous editions are obsolete.											
T	(AUG 02)	inatod as f	مالم	owe.								
- H	nis is a 6-Part form. Copies must be dissem  PART 1 – PPQ PART 2 – RETURN TO SU				TIFICA	TION	ſ		PART 3 – IIBIII	OR FINAL II	DENTIFIER	
		RT 5 – INTER					Ì	Ī	PART 6 - RETA			

#### **OMB** Information

According to the Paperwork Reduction Act of 1995, no persons are required to respond to a collection of information unless it displays a valid OMB control number. The valid OMB control number for this information collection is 0579-0010. The time required to complete this information collection is estimated to average .25 hours per response, including the time for reviewing instructions, searching existing data sources, gathering and maintaining the data needed, and completing and reviewing the collection of information.

#### Instructions

Use PPQ Form 391, Specimens for Determination, for domestic collections (warehouse inspections, local and individual collecting, special survey programs, export certification).

BLOCK	INSTRUCTIO	DNS					
		umber for each collection beginning the year, followed by the tials and collector's number					
1	EXAMPLE	In 2001, Brian K. Long collected his first specimen for determination of the year. His first collection number is 01-BLK-001					
	2. Enter the o	collection number					
2	Enter date						
3	Check block	to indicate Agency submitting specimens for identification					
4	Enter name of	of sender					
5	Enter type of	property specimen obtained from (farm, nursery, feedmill, etc.)					
6	Enter addres	s					
7	Enter name a	and address of property owner					
8A-8L	Check all app	propriate blocks					
9	Leave Blank						
10	Enter scientif	ic name of host, if possible					
11	Enter quantit	y of host and plants affected					
12	Check block	Check block to indicate distribution of plant					
13	Check appro	Check appropriate blocks to indicate plant parts affected					
14	Check block	to indicate pest distribution					
15		ppropriate block to indicate type of specimen mber specimens submitted under appropriate column					
16	Enter sampling	ng method					
17	Enter type of	trap and lure					
18	Enter trap nu	mber					
19	Enter X in blo	ock to indicate isolated or general plant symptoms					
20	Enter X in ap	propriate block for weed density					
21	Enter X in ap	propriate block for weed growth stage					
22	Provide a brief explanation if Prompt or URGENT identification is requested						
23	Enter a tenta	tive determination if you made one					
24	Leave blank						

#### Distribution of PPQ Form 391

Distribute PPQ Form 391 as follows:

- 1. Send Original along with the sample to your Area Identifier.
- 2. Retain and file a copy for your records.

# **Light Brown Apple Moth National Survey Trap Slip**

If the state does not have a form with the required information for each trap submitted to taxonomist within their state, and a PPQ form 391 is not completed for each trap when submitted, the form below can be used. A PPQ form 391 will still need to be completed if specimens are sent for confirmation by Steve Passoa or a Centralized Identification Location.

	Light Brown Apple Moth National Survey Trap Slip
	Trap number Collection number with two letter state abbreviation
	Number of suspect specimens in trap sample Location (address, coordinates, and State and County)
5.	Nearby host plant genus and species (if applicable)
6.	Trap service dates: c. Date last serviced with lure change d. Date trap or trap insert pulled for sample submission
7.	Sender name, affiliation, phone number, e-mail address

# **Appendix 6** State Risk Categories and Maximum Trap Numbers

Appendix 6 This table shows the maximum number of traps and trapping duration for each state for the National LBAM survey. The total number of traps is reflective of funds sharing and not scientific determination- do the very best you can with what you know about your state and risk potentials.

State / Tier Territory		Number of Traps	Number of Months	Trap Months	Servicings (at once per two weeks)	
		Eastern	Region		,	
Alabama	1	350	5	1750	3675	
Florida	1	350	5	1750	3675	
Georgia	1	350	5	1750	3675	
Kentucky	1	350	5	1750	3675	
Mississippi	1	350	5	1750	3675	
North Carolina	1	350	5	1750	3675	
South Carolina	1	350	5	1750	3675	
Tennessee	1	350	5	1750	3675	
Virginia	1	350	5	1750	3675	
Pennsylvania	2	200	5	1000	2100	
West Virginia	2	200	5	1000	2100	
Connecticut	3	50	3	150	315	
Delaware	3	50	3	150	315	
Illinois	3	50	3	150	315	
Indiana	3	50	3	150	315	
Maine	3	50	3	150	315	
Maryland	3	50	3	150	315	
Massachusetts	3	50	3	150	315	
Michigan	3	50	3	150	315	
Minnesota	3	50	3	150	315	
New	3	50	3	150	315	
Hampshire						
New Jersey	3	50	3	150	315	
New York	3	50	3	150	315	
Ohio	3	50	3	150	315	
Rhode Island	3	50	3	150	315	
Vermont	3	50	3	150	315	
Wisconsin	3	50	3	150	315	
Puerto Rico		80	5	400	840	

Western Region									
State / Territory	Tier	Number of Traps	Number of Months	Trap Months	Servicings (at once per two weeks)				
Arizona	1	350	5	1750	3675				
Arkansas	1	350	5	1750	3675				
Louisiana	1	350	5	1750	3675				
New Mexico	1	350	5	1750	3675				
Oklahoma	1	350	5	1750	3675				
Oregon	1	350	5	1750	3675				
Texas	1	350	5	1750	3675				
Idaho	2	200	5	1000	2100				
Missouri	2	200	5	1000	2100				
Nevada	2	200	5	1000	2100				
Washington	2	200	5	1000	2100				
Alaska	3	50	3	150	315				
Colorado	3	50	3	150	315				
Iowa	3	50	3	150	315				
Kansas	3	50	3	150	315				
Montana	3	50	3	150	315				
Nebraska	3	50	3	150	315				
North Dakota	3	50	3	150	315				
South Dakota	3	50	3	150	315				
Utah	3	50	3	150	315				
Wyoming	3	50	3	150	315				
Hawaii		350	6	2100	4410				

# **Appendix 7 Resources**

# Ordering nematode vials used in packaging suspect LBAM adults cut out of traps:

Taral Plastics container Co. 725 Zwissig Way Union City, CA 94587

510-487-0888 510-487-6646 fax

The jars are  $\frac{1}{2}$  oz. 33 mm clear san jars 1300 per case. The caps are 33 mm lined white metal caps 4700 per case.

These are not one unit (i.e., you must order both to receive both).

# Ordering traps and lures:

Craig Southwick (WR) and Ron Weeks (ER) will coordinate lure and trap orders.