
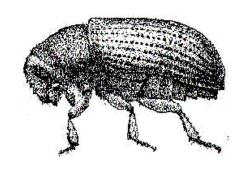
Exotic Wood Borer Bark Beetle National Survey Field Manual





3/10/2006 Prepared by PPQ/EDP/EP Staff

Borer Bark Beetle National Survey Field Manual 2006

Contents

SURVEY GUIDELINES, NATIONAL AND LOCAL COORDINATION	4
INTRODUCTION	4
TARGET INSECTS FOR SURVEY	5
OPERATIONAL INFORMATION	6
TRAPPING PARTS AND SUPPLIES	6
Order Forms	
REORDERS AND SCHEDULES	
TRAP SITESGENERAL SITE CONSIDERATIONS FOR TRAP PLACEMENT	8 o
TRAPS	
Lindgren® Funnel Traps	
Trapping Period	9
Number and Types of Traps	10
Lure Handling, Changing, and Other Information Trap Placement	
Trap Setup	10
Checking Traps	
Processing and Submitting SpecimensLight Trapping	
Description	
Assembly	15
Trap placement	
Service	
REPORTING INFORMATION FLOW	
Interview FormInspection Form	
NAPIS Forms	
Tree Survey Form	
Warehouse Survey Form	
Identification of Specimens	
·	
TARGET PEST INFORMATION	
SCIENTIFIC NAME	
COMMON NAME (S)	30
EMERALD ASH BORER (EAB)	
ROUGH SHOULDERED LONGHORNED BEETLE, CITRUS LONGHORNED BEETLE (CLB)	
ASIAN LONGHORNED BEETLE (ALB)	
BAMBOO LONGHORNED BEETLE/TIGER BAMBOO LONGHORNED BEETLE	
RED-HAIRED PINE BARK BEETLE, GOLDEN-HAIRED BEETLE	
HYLURGOPS PALLIATUS (GYLLENHAL)	
SIX-TOOTHED IPS	
EUROPEAN SPRUCE BARK BEETLE	
JAPANESE PINE SAWYER	
MEDITERRANEAN PINE ENGRAVER	
SPRUCE ENGRAVER	63 64

BROWN SPRUCE LONGHORNED BEETLE	
LESSER PINE SHOOT BEETLE	
COMMON PINE SHOOT BEETLE, JAPANESE PINE ENGRAVER	
TRYPODENDRON DOMESTICUS (LINNAEUS)	
XYLOTRECHUS SPP.	
BANDED ELM BARK BEETLE	
HOST IDENTIFICATION	87
INTERNET KEYS, PHOTOGRAPHIC MATERIALS AND OTHER IDENTIFICATION RESOURCES FOR TREES	90
OUTREACH	91
PUBLIC INFORMATION FOR DISTRIBUTION	91
APHIS FACT SHEETS OF POSSIBLE INTEREST	
USDA Forest Service Publications	
CONTACTS	96
USDA-APHIS, USDA-FS, AND STATES	96
National Contacts	
Southern Area Representatives	
Northeastern Area Representatives	
Western Area Representatives	97
CAPS CONTACTS	98
National CAPS Committee	
Western Region CAPS Committee	
USDA-APHIS-PPQ ENTOMOLOGY SPECIALISTS	
PPQ IDENTIFIERS AND COLATERAL NATIONAL SPECIALISTS	106
REFERENCE MATERIALS	115
FORMS FOR REPRODUCTION	115
SELECTED REFERENCES	119

SURVEY GUIDELINES, NATIONAL AND LOCAL COORDINATION

This document provides standardized guidelines for conducting woodborer and bark beetle surveys in the U.S. The elements of the survey were selected by consensus of the National Cooperative Agricultural Pest Survey (CAPS) committee in cooperation with the USDA Forest Service (FS). Surveys are planned and coordinated through each Plant Protection and Quarantine State Plant Health Director's office. The goals of the national survey are to obtain information about:

- The presence, distribution, or absence of the target species,
- The advent of new exotic species,
- Patterns of distribution throughout the U.S. and possible pathways for introduction,
- The phenology of target exotic species in the U.S. and their selection of hosts.
- The characteristics of high risk habitats or sites,
- The survey methods, themselves.

INTRODUCTION

The Animal and Plant Health Inspection Service (APHIS) continues to expand its survey activities to detect non-indigenous woodborer and bark beetle species. The following elements are pivotal to the success of the National Survey:

- Interviews, inspection and trapping activities in and around:
 - Warehouses near major air and sea ports of entry
 - Dunnage storage and disposal areas,
 - o Firewood storage areas and dealers,
 - Mulch operators
 - Nurseries and dealers in live woody plants (including nursery and dealer facilities receiving shipments of bonsai)
 - Pallet manufacturers
 - o Sawmills
- Timely and accurate data reporting,
- Public outreach programs that create an awareness of wood pests, and encourage reporting from warehouse personnel and the public.

TARGET INSECTS FOR SURVEY

Scientific Name	Common Name (s)
Agrilus planipennis (Fairmaire)	Emerald ash borer (EAB)
Anoplophora chinensis (Forster) (=	Rough shouldered longhorned beetle,
Anoplophora malasiaca Thompson)	Citrus longhorned beetle (CLB)
Anoplophora glabripennis (Motchulsky)	Asian longhorned beetle (ALB)
Callidiellum rufipenne (Motchulsky)	Lesser Japanese cedar longhorned beetle
Chlorophorous annularis (Fabricius)	Bamboo longhorned beetle/tiger
Harris and Carlotte Control	bamboo longhorned beetle
Hesperophanes (Trichoferus) campestris (Faldermann)	Chinese longhorned beetle
Hylurgops (Hylurgus) palliatus	No common English name;
(Gyllenhal)	(German common name, "Bastkaefer")
Hylurgus ligniperda (Fabricius)	Red-haired bark beetle, golden-haired beetle
Ips sexdentatus (Boerner)	Six-toothed bark beetle
Ips typographus (Linneaus)	European spruce bark beetle
Monochamus alternatus (Hope)	Japanese pine sawyer
Orthotomicus erosus (Wollaston)	Mediterraneran pine engraver beetle
Pityogenes chalcographus (Linnaeus)	Spruce engraver
Sirex noctilio	Sirex woodwasp
Tetropium castaneum (Linnaeus)	No common English name
Tetropium fuscum (Fabricius)	Brown spruce longhorned beetle (BSLB)
Tomicus minor (Hartig)	Lesser pine shoot beetle
Tomicus piniperda (Linnaeus)	Pine shoot beetle, Japanese pine engraver (PSB)
Trypodendron domesticus (Linnaeus)	No common English name, (German common name, "Borkenkaefer")
Xyloborus spp.	,
Xylotrechus spp.	

OPERATIONAL INFORMATION

Trapping Parts and Supplies

Known Commercial Suppliers	Phone	Fax	Types of Supplies Available
PheroTech, Inc. Attn: Bruce Thomson 7572 Progress Way Delta, British Columbia CN V4G 1E9 www.pherotech.com	(888) 665-0076	(604) 940-9433	Lindgren Funnel Traps Alpha-pinene lure IPS lure (I. typographus) IPS lure holders Ethanol lure, UHR
El Tech Technology Attn: David Stein 7 Woodland Avenue Larchmont, NY 10534	(914) 834-8865	(914) 834-8903	Chaloprax lure Pheroprax lure Theysohn bark beetle traps (PSB traps)
	(747) 704 4400	(747) 704 5044	
Hercon Environmental Attn: Andrea Martinez Aberdeen Road Emigsville, PA 17318 www.herconenviron.com	(717) 764-1192 x2261	(717) 764-5211	Pheromone lures (various)
	(2.4.7) 222 272	(0=1)	
Advanced Pheromone Technologies P. O. Box 417 Marylhurst, OR 97036-0417 Attn: Philip Kirsch aptsales@comcast.net	(315) 299-2598	(971) 327-8407	Pheromone lures (various) Traps (bark beetles, wood wasps, cerambycids)
ICCA Tankanalagian Inc	(054) 000 5000	(045) 046 4700	Dharamana kuras
ISCA Technologies, Inc. P. O. Box 5266 Riverside, CA 92517 Attn: Annlok Yap info@iscatech.com	(951) 686-5008	(815) 346-1722	Pheromone lures (various) Traps (forest and agric pests including Sirex)
Diaguia	(240) 007 0000	(240) 007 0000	
Bioquip 2321 E. Gladwick Street Rancho Dominguez, CA 90220 www.bioquip.com	(310) 667-8800	(310) 667-8808	Universal black light

Send your request with your approving official's signature to the address below, and then fax your request and it will be entered into the system; or, you can email your order through the approving official.

Contact: Martha Garza, PPQ National Trap Coordinator, (956) 580-7222, 22675 N. Moorfield Road, Moore AFB 6407, Edinburg, TX 78539. Request PPQ Trap Supplies Database icon for availability and ordering database.

Order Forms

If ordering from the PPQ Trap Supplies Database, you can simply fill in the form (select quantities of lures under column in "Miscellaneous Pest") and submit it online. This is the format for ordering from the database:

Trapping Supplies Ordering Form								
Contact Name:	Approving Official's Name							
Phone:								
Fax:								
Inside Delivery Required?								
Comments:								
Status:								
Location: Product Description: Name Pic Abbreviation I	Price	Quantity	Date Needed	Date Shipped				

Reorders and Schedules

Lure trap maintenance typically follows a 2-3 month rotation, depending on environmental conditions. With insecticidal strips, you can just add a new strip.

TRAP SITES

General Site Considerations for Trap Placement

- Establishments and environs around sites:
 - Where exotic woodborers/bark beetles were discovered in previous surveys or inspections.
 - In the Emergency Action Notification (PPQ 523) database that received cargo treated for pests or bark at ports of entry. All PPQ personnel can gain access to this database to search existing EAN through Lotus Notes Workplace EANS Database.
 - Handling high risk cargo and SWPM, identified from contacts and leads during previous surveys.
 - Where dunnage is removed from ships, stored, and disposed of.
 - Where large amounts of urban tree and branch debris are collected, stored, and eventually disposed of (e.g. green wood waste recyclers, landfills, firewood dealers and repositories, sawmills, and incinerators) (New York handlers are specifically listed, because these handles waste in a particular manner that causes concern for the spread of ALB).
 - Near major seaports or airports of entry, especially those in close proximity to sites handling dunnage, wooden cable spools, wooden crating, and having arrivals of bulk cargo of steel, stone, heavy machinery, and other wood packed items.
 - Container de-vanning areas, etc. should be visited and evaluated as possible survey sites.

Nurseries and dealers :

- Receiving shipments of foreign bonsai or other living woody plants.
- That have received ash trees from areas near Detroit and around the Great Lakes.
- Urban forests, urban parks and arboretums.
- Native production and non-production forested areas outside the immediate port environs, and within a given mile radius that is determined at the outset of the survey by availability of personnel and resources.

TRAPS



Lindgren 12-funnel trap. Photo: Phero-Tech

Lindgren® Funnel Traps

Trapping Period

The trapping period will be throughout the approximate adult activity period from mid-March through mid-October, depending on local climate. Traps should be placed in the field as soon as adult activity periods begins, and remain through approximately mid-October or later. Actual trapping periods could vary by location. The following checklist contains examples of bulk items that can be ordered ahead.

 Bulk Supplies
Traps, trap hangers, lures
70-75% ethanol
Preservative: 50:50 water to propylene glycol (Sierra
brand or other lower toxicity propylene glycol based
antifreeze) with a few of drops of liquid detergent
added to break up surface tension
Disposable latex gloves
"Locking zipper" type plastic bags
Labels and data sheets
Mailing tubes or boxes

Number and Types of Traps

Typically, three, eight or 12 -funnel Lindgren traps are placed at each site. Each trap is baited with one of the lures listed below, or with a combination of the listed lures that is appropriate for the habitat.

Lure Handling, Changing, and Other Information

- Store lures in a freezer until used.
- Replace lures (typically) every 6 to 12 weeks.
 - UHR alpha-pinene and ethanol lures have a field-life of approximately 90days at 70-75° F.
 - Direct sunlight reduces lure lifespan and may make traps less attractive to target species.
 - Exotic *lps* EBB lures have a field-life of approximately 60 days at 70-75° F. These lures should be changed approximately every 8 weeks, or as lures become depleted.
 - Lures may become depleted more rapidly at higher temperatures.
 The amount of attractant remaining in the lures should be monitored biweekly when the traps are checked.
- Record the change date for each lure on the trap card. This will provide information on the longevity of the attractants.
- Add kill strips every 2 months.
- Transport and store lures separately in a large sealable plastic container to prevent breakage and contain leaks.

Trap Placement

The criteria are listed in approximate order of importance.

- 1. Place traps within 100m of potential host trees.
- 2. Set traps at least 25m apart when possible—but never closer than 10m apart.
- 3. Place traps out of direct sunlight, or in partial shade. E.g., at the margin of a stand of host trees.
- 4. Place traps with EBB lures 25-50m from possible host conifer trees.
- 5. Avoid placing traps near obviously injured or fallen potential hosts, which could compete for target species.
- 6. Place traps upwind (based upon prevailing winds) of potential sources of target species.
- 7. Place traps in line-of-sight from potential sources of target species (e.g. piles of SWPM, possible host trees etc.).
- 8. Make sure traps are not obscured by vegetation. Clip or remove any such vegetation.

Trap Setup

Traps can be set up on stands, hung from rope, or suspended from a branch or other object. In all cases, traps should be hung so that the collecting container is at least 12" above the ground and any ground cover or other vegetation. Then:

1. Attach lures using nylon cable ties or the hangers provided.

- 2. Use disposable latex gloves and change them between lure types to prevent cross-contamination.
- 3. Ensure that the rubber stopper is secure inside the bottom of the collecting cup with the large end of the stopper on the inside of the cup to prevent it from falling out.
- 4. Fill the collecting cup 1/3 to 1/2 full with preservative BEFORE attaching it to the trap.
- 5. Be sure that all the flanges on the bottom funnel and collecting cup engage properly.
- 6. Record the trap site data on the trap card.

 Supplies for Placing Traps
8- or 12- funnel Lindgren trap with "wet" style collecting cup
Lures: UHR alpha-pinene (blue pouch), UHR ethanol (black pouch), 3-
component exotic lps EBB lures (2 bubble caps, 1 pouch).
Sealable plastic container with tight-fitting lids to store and transport lures
(one container per lure type).
Lure holders (nylon cable ties or lure holders provided)
Disposable latex gloves
Hammer (for pounding in rebar)
2-3' length of rebar (for pilot hole for trap hanger)
Small twine, rope or twist ties to secure trap to hanger
Gallon jug of preservative (see below)
Trap tags
Trap cards or data sheets
Water or other hand cleaner for washing up
Paper towels

Checking Traps

- 1. Check traps every two weeks.
- 2. Examine trap for damage.
- 3. Remove any debris blocking funnels, including leaves, twigs, spider webs etc.
- 4. Ensure that all lures are still in place and still have fluid in them.
 - The fluid levels in the transparent bubble caps are visible.
 - Vapor pressure may make empty UHR ethanol and UHR alphapinene pouches appear full. These UHR lures are particularly prone to leaking.
- 5. Remove the cup from the bottom of the trap and remove all debris with a pair of long forceps (leaves, twigs etc.).
- 6. Flush cup contents with water through a paint filter to collect any entangled specimens.
- 7. Strain filtrate into a wide mouth container (e.g., a quart-size yogurt or cottage cheese container).
- 8. Check thoroughly for insects.
- 9. Rinse filter contents with a small amount of alcohol to rinse off antifreeze (ethanol)
- 10. Again, remove any large debris, rinsing it off into the filter first to ensure no insects are adhering to it.

 Supplies for Checking Traps - tote box containing the following supplies
Paint filter for straining trap contents
Wide mouth container to strain fluid into (e.g., quart-size cottage cheese or
yogurt container)
Small empty can (e.g. tuna fish can) to place collecting cup on to avoid
tipping over
Quart and gallon size "locking zipper" type plastic freezer bags
Plastic squeeze bottle with 70-75% alcohol
Small paint brush for manipulating small specimens
Forceps
Empty gallon container (e.g. milk jugs) for used antifreeze
Wire cutters
Small funnel
Lubricant (bar soap or wax for collecting cup rims)
Adhesive labels for specimen cups
Permanent marker
Water or other hand cleaner for washing up
Paper towels

Processing and Submitting Specimens

- 1. Place the filter and its insect contents into a quart-size "locking zipper" plastic freezer bag.
- 2. Saturate the sample with ethanol, but not to the extent that ethanol floats throughout the bag.
- 3. Place one or two paper towels in the bag and saturate them with ethanol.
- 4. Complete and place one of the paper labels in the bag. The label should contain the following information:
 - a. Date sample was collected.
 - b. City where sample was collected.
 - c. Type of site (urban forest, SWPM importer or recycler).
 - d. Lure type (i.e., Ips EBB, UHR a-pinene/ethanol, UHR ethanol).
 - e. Collector's name.
- 5. Remove all air inside possible, and zip the bag shut.
- 6. Complete and place an adhesive sample label on the outside of the bag.
- 7. Place the bag inside a one-gallon "locking zipper" plastic freezer bag.
- 8. Place the rest of the sample bags for a sample period in the gallon bag, following the preceding directions. When all the samples for a period are in the gallon bag, remove the air, and zip it shut.
- 9. Place that bag inside another gallon bag, remove the air, and zip it shut.
- 10. Place the packet of "locking zipper" bags inside an inexpensive small, flat, rectangular (dimensions of around 6-8 inches long, 4-5 inches wide, and 2-3 inches high) plastic opaque airtight.
- 11. Send the package via overnight mail or Federal Express to the person(s) designated by the SPHD to sort trap contents.
- 12. Pour preservative back into the collection cup and top up to 1/3 or 1/2 full with fresh preservative if necessary.
- 13. Record on the trap card the date the traps were set, checked or serviced, and removed.
- 14. Record on the provided data sheet whether a trap yielded specimens. Use indelible ink to complete the data sheet.

 Supplies for Submitting and Processing Specimens
70-75% ethanol
Forceps
Sample data labels and data sheets
Indelible ink pens
"Locking zipper" type plastic bags
Mailing tubes or boxes

	NATIONAL EXOTIC WOOD BORER AND BARK BEETLE SURVEY TRAP CARD Change lures at least every 2-3 ,months, tri-lure may need to be changed more frequently; add additional insect kill strip every 2 months														
					•									4	
GPS (if available): Name. Address and Phone Number Your Name and contact point Contact Name and Phone Number Best contact for trapping infoprmation							hosts i	ı main n vicin	feature	ovide h	neight	nabitat from g eemed	round	d,	
		Trap													
Disal	المايم: ا	Set E	ate												
	Light	` '	el Trap		ATE	←Check lure used; note									
(L#) 	_Fullil	ет пар	` <u>-</u>	AIL		any	details	3.						
\	Lure														
		Set D	_												
UHR	ethand	ol (E)													
-	-pinen														
	Lure														
Otner	(spec	іту)													
Dat e	Initi als	Tra p	Е	A	3		Oth er	Dat e	Initi als	Tra p	Е	Α	3	Oth er	TOTAL DAYS
		•													
						<u> </u>		4-1-							
							rvice, ainten		numbe	ers, iur	e cnar	ige,			
1										1		1	1		1

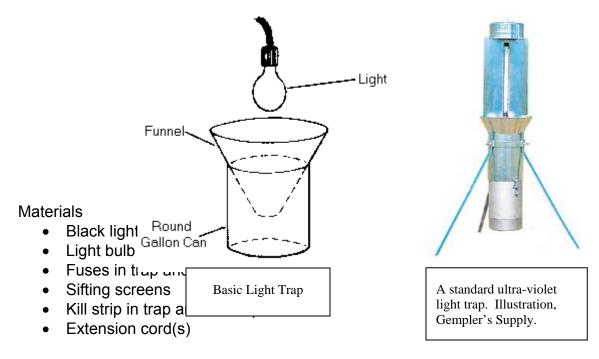
When completed, this card should be forwarded to the SPHD and to the local US Forest Service RapDet coordinator.

Light Trapping

Description

The attractant is a 22-watt black light tube mounted on clear acrylic vanes. The collection container is a 5-gallon polypropylene bucket with an aluminum funnel that fits the lip of the bucket. Commercial traps come equipped with ballast, photo switch, aluminum lid, and attaching cords. Some are equipped with a power cord with alligator clips for 12-volt DC operation, or the light setup may be purchased to operate on 110/115 V AC household type current.

Attracted insects are stunned when they strike the acrylic vanes. They fall through the funnel, and drop into a collection container. Some include another small funnel and two screens that sift the insects by size and minimize specimen damage. The size of the lamp is less of a consideration in trap efficiency than the intensity of the lamp. Ultra-violet ("black light") lamps are of higher intensity than incandescent lamps; mercury quartz lamps combine ultra-violet and visible light to provide a broader light spectrum than either type alone. Light traps using a 125 W mercury-vapor bulb have been used to indiscriminately capture multiple moth spp. (and other insects). An ultra violet light trap fitted with a transparent trap may catch a number of moths, but seem to capture fewer Coleoptera.



Assembly

- 1. Assemble the trap according to manufacturer's instructions.
- 2. Hang a kill strip on the inside of the collection container. Be sure to avoid direct contact with the chemical and avoid breathing the vapors.
- 3. Replace the strip every 2 months or sooner if insects are not dead in a reasonable time. An additional kill strip in the trap may increase

- effectiveness. Always handle kill strips with gloves or with the foil pouch in which it is delivered.
- 4. Place the small screen (1/4 inch mesh) in the bottom part of the collection container, allowing at least an inch between the screen and the bottom for the smallest insects to fall. Place the large screen (1/2 inch mesh) above the bottom screen, separated by at least an inch to allow sifting out of larger insects.
- 5. Secure the collection container to the black light trap.

Trap placement

Most insects are attracted to black light traps that are no more than 200 feet away. The best results occur when traps are placed with a 180 degree arch of visibility within 200 feet of a host.

Outdoor Placement

- 1. Place the trap in an area with minimal interference from other light sources. If possible, place it 500 feet away from other light sources.
- 2. When possible, place near a light reflective surface to increase its visibility.
- 3. Place close to the potential host trees adjacent to areas where foreign host materials have been stored or handled.
- 4. Try to place the trap in an unobscured area. Placing the trap in the center of a clump of trees or in an area that is closely surrounded by buildings may drastically reduce its effective range.
- 5. Place the trap some distance from the edge of a clump of trees and raise the light off the ground to at least eye level for increased effectiveness. An example of a good location is a flat roof top of a poorly lighted warehouse.

Indoor Placement

- 1. Place one black light trap per building.
- 2. Place in an area where there is minimal interference from other light sources. When possible have the warehouse lights turned off at night.
- 3. The black light trap should be placed at least at eye level height. If possible, place the black light trap on the flat roof of an indoor office, restroom, or similar structure.
- 4. When possible, place near a light reflective surface to increase the visibility of the light.
- 5. Do not block the trap's range by screening it with interfering structures or other materials. Locate the trap so that it does not interfere with the facility's daily operations.

Service

- 1. Service the trap at least weekly.
- 2. Battery operated traps may require daily servicing to keep the battery charged.
- 3. Replace the collection container by unhooking the attaching.

- 4. Routinely check for leaves, insects, and other debris in the rain catch pan. If the drains in the catch pan become blocked, water can flood the collection container.
- 5. Empty the collection container using the following steps:
 - Remove the funnel
 - Remove the top screen, then the bottom screen
 - Remove any remaining insects and debris from the bottom of the container.
 - Put back the insecticidal strip that may fall out of the container.

If you are unable to empty the collection container and search for suspect specimens at the trap site, you must replace the collection container. If you remove a collection container from the trap site, be sure to label the specimen container with site, time and date information.

	NΙΛ	TIONA	I EVO		ו מסטי	BORER	VNID B	VDK BI	EETLE	SI ID//	EV TD/	۱D	\sim	\DD
Chanc		_	_	_		s, tri-lure							_	
			strip ev				- ,			J				3 ,
GPS (if availa	able):	-	•										*
Name	. Addre	ess and	Phone	Numl	per	SITE D	IAGRA	M						
			tact po			01 - 1 - 1			no area	Carlo ala				
			⊃hone I		er	Sketch			•					
Trap		for tran	nina in	fonrm	ation Set	hosts in orientat						u,		
Пар	Type	Da	te		SEL	timed, a			•			ant	ŀ	
Black	Light (E			DA	ATE		y			accinic	, a , e, e, e			
	en # I		Trap											
(L#)														
Lure					Set									
Date														
UHR ethanol (E)					_									
alpha-pinene (A) Triple Lure (3)														
	(specif													
Otrici	(Spccii	у)				1								
Date	Initia	Trap	Е	Α	3	Othe	Date	Initia	Trap	E	Α	3	0	TOTAL
	Is					r		ls					t	DAYS
													h	
													е	
													r	
								_						
									_		_			
			ch num	ibers,	lure ch	nange,		l I			ımbers,	lui	re	change,
maintenance.							ma	aintena	nce.					
								L						
			1							1		1		İ

When completed, this card should be forwarded to the SPHD and to the local US Forest Service RapDet coordinator.

MaintenanceIf the black light trap stops operating for no apparent reason:

$\sqrt{}$	Black Light Troubleshooting Checklist
	The power cord on the trap is connected and tight.
	Both power connections at the bulb are secure.
	The power source end of the power cord is connected properly to the
	battery.
	The trap fuse beneath the electrical box is intact.
	The bulb is not burnt out.
	For traps with reset buttons, press this button to restart the light
	Replace the starter in the electrical box.
	Replace light with a functional black light trap.

REPORTING INFORMATION FLOW

Information flow is fundamental to the value of the survey. Use the following forms:

- 1. Interview Form
- 2. Inspection Form
- 3. Trap Card
- 4. NAPIS Form

All forms except the NAPIS online data entry forms are attached in a format that may be reproduced (at the end of the Manual). You must have a NAPIS-generated user ID and password to access the NAPIS entry database. Request these from Jim Pheasant at: pheasant@ceris.purdue.edu

The survey person designated by the SPHD should:

- Record results of surveys using the NAPIS Data Entry Sheets and enter into the NAPIS database on a continuous basis.
 - Enter negative summaries annually, at the conclusion of the survey.
 - Enter positive detections within 48 hours after the confirmed identification has been reported to the SPRO.
- Maintain records of establishment interviews using the Interview Form or any form that includes the same information.
- Report results to the SPHD.

The report results are collated by region, and then are reported to the PPQ National Survey Coordinator, Rapid Detection Coordinator for the US Forest Service; the State CAPS Survey Coordinator and the State Forestry Official in charge of the "Forest Health Program."

Contact your CAPS coordinator if you have difficulty entering NAPIS data. A list of national and regional CAPS Committee members is included in the contacts section.

Survey Forms
A checklist on how to process survey forms

	What information is	From	То	When
V	transmitted	1 10111	10	VVIICII
		CDUD	NADIC	Caratinavalla
	Positive trap data	SPHD	NAPIS	Continually
		Designated		
	Negative trap data	SPHD	NAPIS	End of
		Designated		season
	Trap Card	Survey	SPHD	When card
		personnel		is
				completed
	Trap Card	SPHD	USFS RapDet*	End of
	•		'	season
	Interview Forms	SPHD	SPHD	Weekly or
	 ALB Survey Forms 	Designated	•	at regular
	7 ALB Garvey Forms	200.9.14.04		intervals
	Interview Forms	SPHD	PPQ Regional	End of
	 Survey Forms 	01112	Office	season
	•		Forest Health	0000011
	 Summaries 		Program State	
			Official	
	Tran Data Cummarias	SPHD		End of
	Trap Data Summaries	SPHD	PPQ Regional	
		DDO	Office	season
	Interview Form, Survey	PPQ	• CAPS	End of
	Form and Trap Data	Regional	National	Season
	Summary Report	Office	Survey	
			Coordinator*	
			USFS	
			RapDet	
			Coordinator*	

Interview Form

Example of fields for content, only (reproducible forms at end of manual)

	orer/Bark Beetle Multiple Purpose Reporting Form nt Interview Recording Form
Inspector: Name and contact	Date:
Establishment Name and Address:	Initial Contact Person: Person at establishment most familiar with activities Phone Number:
Type of Business:	
Please include brief description of the	types of items:
 ♦ Wood Products ♦ Landfill, ♦ Wood Mulching ♦ Pallet, crate recycle ♦ Tools/Machinery ♦ Raw Materials ♦ Construction ♦ Electronics ♦ Imports, Miscellaneous ♦ Consumer Goods ♦ Manufactured ♦ Other 	Check one of the categories and list materials more specifically if possible
Cargo Inspected (list):	Country or Countries of Origin:

NATIONAL EXOTIC WOODBORER/BARK BEETLE SURVEY 2006

Updated: November 5, 2003

Inspection Form

Example of fields for content, only (reproducible forms at end of manual)

IF INSPECTION OR PEST SURVEY IS CONDUCTED, PLEASE COMPLETE THE FOLLOWING SECTION					
Asian Longhorned Beetle/Woodborer/Bark Beetle Premises/Solid Wood Packing and Other Material Inspection Form					
If inspection wa		at materials on si		d? Plea	se
	•	of wood, note of a	•		
, , , , , , , , , , , , , , , , , , ,	VPM do you rec	eive?			
♦ Crates					
♦ Pallets					
♦ Spools				., .	
♦ Dunnage		e as specific as p		_	
♦ Spacers		nd damage. Wha	_		
)i iiiseci
♦ Skidders♦ Chips/Shavi		amage.			
♦ Wood Waste	•				
		aste			
♦ Utility /Landscaper Wood Waste♦ Other					
Were specimens found?					
N					N
Were specimens forwarded?					-
N					N
If yes, to whom?					
On what date?					
Are windows or any other light sources that may attract insects present?					
N					
Are host trees, or potential host trees, on or near property:					Υ
N N					
If yes, complete table, below:					
Host Size of Host Approximate Distance Sign of Insect Number Damage					

NAPIS Forms

New pest detections should be entered in the National Agricultural Pest Information System (NAPIS) database within forty-eight hours of confirmed identification, and survey results should be entered into the NAPIS database on a continuous basis (but in any case, not more than six months after the annual survey has ended. Worksheets used for the Exotic Wood Borer/Bark Beetle National Survey are listed on the site as "Asian Longhorned Beetle Survey Forms." The data entry worksheets for this survey are available at the web site: http://ceris.purdue.edu/caps/dentry.html Request NAPIS user ID and password from: pheasant@ceris.purdue.edu

NOTE: Use forms for EITHER the Lindgren funnel trap OR the black light trap. Do not combine trap types on the same data sheet. Note the different trap type in the NOTES field.

Tree Survey Form

```
October, 1999
              NAPIS DATA ENTRY WORKSHEET
          ASIAN LONGHORNED BEETLE TREE SURVEY
(Complete 1 record /year /data source /county for negatives.)
(However NEW STATE or COUNTY positives should be reported immediately.)
_____|
                    Observation Date
 Observation Number
                   ( YEAR )(month)(day ) | Source
(Assigned locally) Date when negative survey 11=USDA-APHIS
                  was completed in county. 13=STATE AG Dept
                                    15=PRIVATE/COMMERCIAL
 create your own record
                   or
 identifier
                  For positive finds enter 16=Joint State/Federal
                   exact date.
                                   41=General Public
                    [ YYYYMMDD ]
|-----|----|-----|
State-County | EPA Site Code | Crop Life | Crop Situation
                       Stage
State & county Tree Species code LEAVE FIPS codes CROP-REF file BLANK
                              70000 = shipping point
           for positive OR
                              77004 = commercial storage
                              77000 = industrial property
           99999-UNKNOWN
           for negative survey
Location Coordinates
--|--|--|--|--|--|--|--|--|--|--|
LEAVE BLANK , LEAVE BLANK , I N A L Q C A ,
Longitude
Latitude
                            Asian Longhorned Beetle
Pest | Pest Status | Survey
                            | Quantification
Life
                  Method
Stage
Adult -=no beetles General Pest # of beetles +=beetles found Observation collected or
     2=new state record
                               # of positive trees
     3=new cnty record
     ADD [A - Established or
       B - Not known to be established]
```

Descriptor Total Units Units Checked	Units ,	Duration L - , - Number of days between beginning & end of	ab - - Refer to lab reference file for code
! ! -	 ve no microscope	- , LEAVE BLAN	- K ,
 	Notes 	-	 -

Comments in English or prearranged code about optional information Field now can contain up to 40 characters.

Warehouse Survey Form

```
May, 2001
               NAPIS DATA ENTRY WORKSHEET
           ASIAN LONGHORNED BEETLE WAREHOUSE SURVEY
(Complete 1 record /year /data source /county for negatives.)
(However NEW STATE or COUNTY positives should be reported immediately.)
_____|
                   Observation Date Data
Observation Number
Date when negative survey 11=USDA-APHIS
was completed in county. 13=STATE AG Dept
or 15=PRIVATE/COMMERCIAL
  (Assigned locally)
 create your own record
                   For positive finds enter 16=Joint State/Federal exact date. 41=General Public
 identifier
                    [YYYYMMDD]
_____|
State-County | EPA Site Code | Crop Life | Crop Situation
                       Stage
--|--|--|--|--|--|--|--|--|--|--|
        , | 9 9 9 9 , | , |
State & county Unknown
                       LEAVE
FIPS codes
                       BLANK
                                70000 = shipping point
                                77004 = commercial storage
                                77000 = industrial property
                        see reference file for more options
Location Coordinates
                              EPA Pest Code
LEAVE BLANK , LEAVE BLANK , I N A L Q C A ,
Latitude
                       Asian Longhorned Beetle
             Longitude
      Pest Status Survey
                             Quantification
Pest
Life
                 Method
-=no beetles General Pest # of positive
Adult
     +B=beetles found Observation
                                properties
       NOT established
      2=new state record (if first positive for state)
      3=new cnty record (if first positive in a county other than
                  the new state record)
-----|-----|------|
Descriptor | Total Units | Positive | Observation | Diagnostic Units | Checked | Units | Duration | Lab
· ', j ' ' ' ' ' ' ' '
| 3 7 1 , |
```

Comments in English or prearranged code about optional information Field now can contain up to $40\ \mathrm{characters}$

Identification of Specimens

Field sorting should only be performed by trained personnel. Immediately forward trap catches to the local identifier (i.e., local cooperator, APHIS, FS). Identifiers submit any significant detections to a national specialist for confirmation.

Reporting a New Detection

 What information is transmitted	From whom	To Whom	When
 Detection of suspected new exotic Specimen, properly preserved 	Survey personnel	Local Identifier	Immediately
Preliminary ID	Local Identifier	USDA- recognized taxonomist	When specimen is preliminarily determined to be suspect
Confirmed ID	USDA- recognized taxonomist	Local Identifier	ID is confirmed
New Pest Detection	Local Identifier	SPROSPHDState Forest Health Program Official	Immediately after ID is confirmed
New Pest Detection	Local Identifier	NAPIS	Within 48 hours after SPHD/SPRO notification
New Pest Detection	Local Identifier	 CAPS National Survey Coordinator FS RapDet Coordinator PPQ Emergency Programs PPQ Taxonomic Group 	Within 48 hours after confirmation
New Pest Detection	PPQ SPHD	PPQ Regional Office	Immediately after confirmation

TARGET PEST INFORMATION

Scientific Name	Common Name (s)
Agrilus planipennis (Fairmaire)	Emerald ash borer (EAB)
Anoplophora chinensis (Forster) (=	Rough shouldered longhorned beetle,
Anoplophora malasiaca Thompson)	Citrus longhorned beetle (CLB)
Anoplophora glabripennis	Asian longhorned beetle (ALB)
(Motchulsky)	
Callidiellum rufipenne (Motchulsky)	Lesser Japanese cedar longhorned
	beetle
Chlorophorous annularis (Fabricius)	Bamboo longhorned beetle/tiger bamboo
	longhorned beetle
Hesperophanes (Trichoferus)	Chinese longhorned beetle
campestris (Faldermann)	
Hylurgops (Hylurgus) palliatus	No common English name;
(Gyllenhal)	(German common name, "Bastkaefer")
Hylurgus ligniperda (Fabricius)	Red-haired bark beetle, golden-haired
	beetle
Ips sexdentatus (Boerner)	Six-toothed bark beetle
Ips typographus (Linneaus)	European spruce bark beetle
Monochamus alternatus (Hope)	Japanese pine sawyer
Orthotomicus erosus (Wollaston)	Mediterraneran pine engraver beetle
Pityogenes chalcographus (Linnaeus)	Spruce engraver
Sirex noctilio (Fabricius)	Sirex woodwasp
Tetropium castaneum (Linnaeus)	No common English name
Tetropium fuscum (Fabricius)	Brown spruce longhorned beetle
Tomicus minor (Hartig)	Lesser pine shoot beetle
Tomicus piniperda (Linnaeus)	Pine shoot beetle, Japanese pine
	engraver (PSB)
Trypodendron domesticus (Linnaeus)	No common English name, (German
	common name, "Borkenkaefer")
Xyloborus spp.	
Xylotrechus spp.	
Trypodendron domesticus (Linnaeus)	No common English name, (German
	common name, "Borkenkaefer")

Agrilus planipennis (Fairmair) Emerald Ash Borer (EAB)

Insect	Host(s)	Host(s)	Survey Method(s)	Lure(s)
Agrilus planipennis	Fraxinus	Ash	Visual	UHR Ethanol?
			Purple sticky panel	

At a Glance:

EAB Life Cycle (pictures courtesy of PPQ Officer Brian Sullivan and PPQ Identifier James Zablotny, Ph.D)

EAB breeding pair



EAB laying egg



Egg EAB



EAB larva



EAB pupae



Newly-eclosed adult preparing to exit from pupal cell



Adult







EAB Adult dorsal and ventral perspectives, Photos by James Zablotny, Ph.D







Cappaert, Michigan State University



Canadian Food Inspection Agency

Photos of EAB damage to ash trees by David McKay, SPHD, Michigan and Gerald Wheeler, Domestic Programs Coordinator, Michigan

Thinning crowns



D-shaped exit hole



Symptoms of EAB: yellowing leaves, galleries (often in areas where branches arise), split bark, sometimes with sprouted branchlets (epicormic shoots or "witches' brooms").







Survey Considerations for Emerald Ash Borer (EAB)

Ash appears to be the exclusive host for EAB, regardless of ash species. Visual assessment of ash tree stands, and closer inspections of unhealthy ash trees, allows personnel to survey a sizeable area throughout the season. Girdled detection trees have proven to be more effective than visual surveys.

When possible, collect information on the ultimate destination(s) of imported possible host material and follow up by contacting those destinations for possible surveys. If the final destination is in another state, contact the SPHD in the destination state and provide information on the host or commodity transported.

Sites

Designated sites

Sawmills

Pallet manufacturers

Nurseries (check on reshipped imported bonsai and other live woody material; determine destination)

Firewood vendors/dealers (may have been sold to individuals or wholesalers; check on destinations, if possible)

Additional sites

Any site with ash trees exhibiting symptoms of decline.

Seek out and examine ash trees in and around survey sites for symptoms of ash borer infestation. Compared with some woodborers, EAB attacks progress quickly and outward symptoms may appear within one to two years unless the founder population was extremely small (e.g., a few "hitchhikers" transported from a distance).

Examine symptomatic trees at close range to determine if EAB, or damage characteristic of EAB, is present.

For areas where the beetle is not known to occur, identification of specimens of the insects, themselves, by an identifier with discard authority will usually be necessary.

Landfills

If SWPM was disposed of at a landfill, survey according to guidelines, below Visit and evaluate any recycling companies that receive host material as possible survey sites.

General Survey Procedure

Conduct ground based visual surveys of 75 to 100 ash trees (i.e., any species) surrounding the site for EAB.

Include trees that are within 1.25 miles of the site.

Conduct close visual inspection if symptoms of decline are noted in ash trees.

Symptoms of EAB infestation include:

thinning foliage and crowns

branch dieback

yellowing foliage

cracks in the bark

callused sapwood tissue at sites of larval galleries

longitudinal bark splits (5-10 cm long)

epicormic branches (i.e., branches that grow out of the main stem of a tree from buds produced under the bark) which turn brown prematurely.

D-shaped exit holes

By the third year after an infestation, the ash tree may have few viable branches, little foliage, and many bark splits and epicormic branches (esp. at lower trunk and ground line).

Remove tree bark. Damage typical of EAB includes D-shaped exit holes and frass-packed, serpentine galleries beneath the bark.

Look for typical EAB damage or active adults on standing, live, dying or dead trees.

Obtain wood samples from suspect, damaged trees to extract larvae or other EAB life stages.

Look for D-shaped exit holes on the lower trunk, especially in late stage infestations

Submit larval or adult insect specimens for identification to the appropriate PPQ Area Identifier or State diagnostic lab, depending on local arrangements. Submit any insect survey samples identified by the state or PPQ taxonomists as EAB (or any other suspect exotic pest) to the ARS Systematic Entomology Laboratory (SEL) for final determination.

For additional images of Emerald Ash Borer and its damage, please visit:

http://www.invasive.org/browse/subject.cfm?sub=7171

http://www.news.uiuc.edu/news/03/08ashborerphotos.html

 $\underline{\text{http://www.inspection.gc.ca/english/plaveg/protect/pestrava/ashfre/agrplaphotoe.}} \\ \text{shtml}$



Figure 5. Ash tree showing epicormic branches. Photo: Dave Roberts, Michigan State Extension Service.



Figure 6. Symptoms of ash decline include thinning foliage. Photo: Michigan Department of Agriculture.

Special Trapping Considerations for Emerald Ash Borer (High Risk areas):

Constructing "traps" by girdling ash trees (which can enhance their attractiveness to EAB) is more effective than visual survey. These "detection trees" should have an application of a sticky substance onto an impermeable membrane wrapped as a band around the tree trunk. Girdling, however, may result in injury or death of the tree. A less intrusive alternative is placement of a purple panel coated with an "insect glue." In initial studies, these traps were demonstrably attractive to some populations of EAB when placed at approximately 1.5 meters off the ground. (Francese, et al., 2004). They may be hung from branches of ash trees or on poles in the immediate vicinity of ash trees.

The Michigan EAB populations have spawned a number of "outlier" populations or isolated infestations in other states, all of which are associated with movement of nursery stock, firewood, or ash logs from the main infested area Regardless of state or location, each survey planner may wish to consider risk from interstate introduction when identifying routine survey activities.










Figure . Serpentine gallery of emerald ash borer larvae. Photo: US Forest Service

Anoplophora chinensis (Forster) (= A. malasiaca Thompson) Rough shouldered longhorned beetle, Citrus longhorned beetle (CLB)

At a Glance:

Insect	Host(s)	Survey Method
Anoplophora	Aceraceae,	Visual
chinensis	Anacardiaceae,	
	Araliaceae,	
	Betulaceae,	
	Eleagnaceae,	
	Fagaceae,	
	Lauraceae,	
	Oleaceae,	
	Polygonaceae,	
	Styracaceae,	
	Rutaceae,	
	Rosaceae,	
	Salicaceae,	
	Ulmaceae,	
	Moraceae,	
	Meliaceae,	
	Leguminosae,	
	Juglandaceae,	
	Aquifoliaceae,	
	Platanaceae,	
	Euphorbiaceae,	
	Casuarinaceae,	
	Verbenaceae,	
	Sapindaceae,	
	Theaceae,	
	Taxodiaceae.	
	These families include commercially important	
	genera as:	
	Citrus	
	Acer	
	Alnus	
	Populus	
	Salix	
	Prunus	
	Quercus	

General Appearance: The beetle is large, stout, and approximately 21 to 37 mm (~1 - 1.5 inch) long with shiny black elytra marked with 10 to 12 white round spots (Lingafelter and Hoebeke 2002). Males are generally smaller than females, and have their abdomen tip entirely covered by the elytra, in contrast to the partially exposed abdomen of females (Lieu 1945). Also, the male elytra are narrowed distally compared to the rounded female elytra. Another difference between males and females is antennal size. The male's antennae are approximately twice as long as the body when compared to the female's antennae which are only slightly longer than the body. Each segment of the long, 11-segmented antennae is basally marked with white or light blue bands. The anteriorly and posteriorly narrowed pronotum has a pair of stout spines extending from its sides.



Citrus longhorned beetle (left) is also called the rough-shouldered longhorned beetle, and this character separates the two species to visual inspection, as illustrated by two photos at right (A. chinensis, near right and A. glabripennis, far right). Photos above by Jeff Lotz and M.C. Thomas



Washington State Department of Agriculture

Archives;



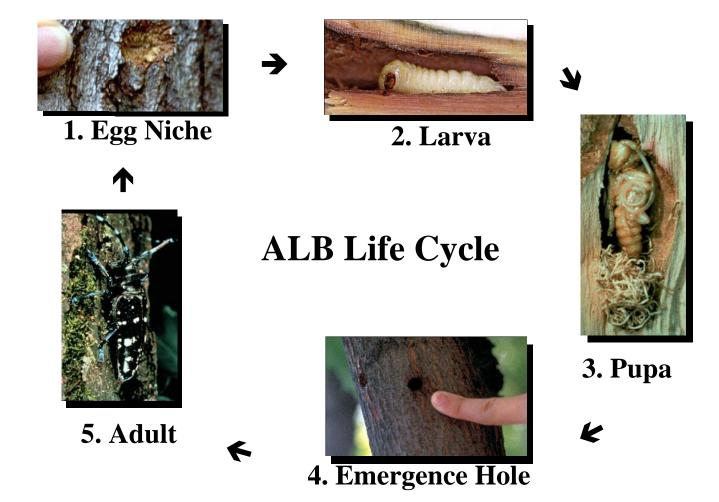
Adult emergence hole in maple Photo by Washington State Department of Agriculture



Trident maple bonsai with exit hole. Photo by PPQ's L. Cruse

For additional information and images of this insect see: http://agr.wa.gov/PlantsInsects/InsectPests/CLHB/default.htm http://edis.ifas.ufl.edu/IN633 http://www.forestryimages.org

Anoplophora glabripennis (Motchulsky) Asian longhorned beetle (ALB)



Photos by USDA/APHIS



At a Glance:

Insect	Host(s)	Host(s)	Survey Method
Anoplophora glabripennis	Acer, Aesculus, Salix, Betula, Populus, Ulmus, Albizia, Celtis, Fraxinus, Platanus, Sorbus	Maple, boxelder; Horse chestnut, buckeye; Willow Birch; Poplar (apparently excluding cottonwood); Elm Mimosa, silk tree; Hackberry Ash (especially green ash, F. pennsylvanica); Plane tree, sycamore Mountain-ash	Visual



Figure 2. Asian longhorned beetle with egg pits. Photo: Ken Law, USDA/APHIS



Figure 3. Asian Longhorned beetle with galleries. Photo: Charles Harrington, USDA

<u>Survey Considerations for Asian Longhorned Beetle (ALB)</u>

General Procedure:

- Conduct ground based visual surveys of 50 to 100 potential host trees surrounding the site for ALB. Managers may choose to use bucket trucks and tree climbers based on the availability of resources. Include trees that are within 1.25 miles of the site. Concentrate on preferred hardwood hosts, e.g. maple, horse chestnut, poplar, elm, willow.
- Look for typical ALB damage or active adults on standing, live or dying (but not dead) trees. Surveyors should use binoculars at the very least. If available, "bucket trucks", "cherry pickers" and other mechanisms for putting surveyors into the upper parts of trees increase the chances of detecting an infestation. Consider contracting with tree care businesses to do this work.
- Obtain wood samples from suspect, damaged trees to extract larvae or other ALB life stages.
- Submit larval or adult insect specimens for identification to the appropriate PPQ Area Identifier or State diagnostic lab depending on local arrangements.
- Submit any suspect insect survey samples identified by the state or PPQ taxonomists as ALB (or any other suspect exotic pest) to the ARS Systematic Entomology Laboratory (SEL) for final determination.

Survey Sites:

- Importing establishments
 - If significant amounts of the SWPM were shipped to a consignee with the commodity, contact the second establishment, collect essential information, and conduct a survey, as above.
 - For FY 06, it is recommended that survey is performed at high risk establishments/entities, such as pallet makers, green industry businesses, bonsai nurseries, or other companies for which documentation is available that demonstrates a higher risk of infestation.
- Landfills, if the importing establishment disposed of SWPM at a landfill
- Recycling companies should be visited and evaluated as possible survey sites.
- Nurseries and individuals that have, or have reshipped imported bonsai and other live woody material.
 - Gather trace forward information during the initial interview with establishment personnel.
 - When possible, collect information on the ultimate destination(s) of imported bonsai and other woody plants
 - o Contact those destinations for possible follow up surveys.
 - If the final destination is in another state, contact the SPHD in the destination state and provide the host material information for follow-up.





United States
Department of Agriculture

Forest Service

Animal and Plant Health Inspection Service

NA-PR-01-99GEN Revised September 2002

Asian Longhorned Beetle (Anoplophora glabripennis): A New Introduction The Asian longhorned beetle (ALB) has been discovered attacking trees in the United States. Tunneling by beetle larvae girdles tree stems and branches. Repeated attacks lead to dieback of the tree crown and, eventually, death of the tree. ALB probably travelled to the United States inside solid wood packing material from China. The beetle has been intercepted at ports and found in warehouses throughout the United States.

This beetle is a serious pest in China where it kills hardwood trees in roadside plantings, shelterbelts, and plantations. In the United States the beetle prefers maple species (Acer spp.), including boxelder, Norway, red, silver, and sugar maples. Other known hosts are alders, birches, elms, horsechestnut, poplars, and willows. A complete list of host trees in the United States has not been determined. Currently, the only effective means to eliminate ALB is to remove infested trees and destroy them by chipping or burning. To prevent further spread of the insect, quarantines are established to avoid transporting infested trees and branches from the area. Early detection of infestations and rapid treatment response are crucial to successful eradication of the beetle.

General Information

The ALB has one generation per year. Adult beetles are usually present from July to October, but can be found later in the fall if temperatures are warm. Adults usually stay on the trees from which they emerged or they may disperse short distances to a new host to feed and reproduce. Each female is capable of laying up to 160 eggs. The eggs hatch in 10-15 days and the larvae tunnel under the bark and into the wood where they eventually pupate. The adults emerge from pupation sites by boring a tunnel in the wood and creating a round exit hole in the tree. For more information about Asian longhorned beetle in the United States, visit these U.S. Department of Agriculture web sites: http://www.na.fs.fed.us/spfo/alb, http://www.aphis.usda.gov/lpa/issues/alb/alb.html

If you suspect an Asian longhorned beetle infestation, please collect an adult beetle in a jar, place the jar in the freezer, and immediately notify any of these officials or offices in your State:

State Department of Agriculture:

State Plant Regulatory Official

State Entomologist

U.S. Department of Agriculture:

Animal and Plant Health Inspection Service, Plant Protection and Quarantine Forest Service

County Extension Office

State Forester or Department of Natural Resources

WHAT TO LOOK FOR:



1. Adult beetles. Individuals are $\frac{3}{4}$ to $\frac{1}{4}$ inches long, with jet black body and mottled white spots on the back. The long antennae are $\frac{1}{2}$ to $\frac{2}{2}$ times the body length with distinctive black and white bands on each segment. The feet have a bluish tinge.



3. Oozing sap. Sap may flow from egg niches, especially on maple trees, as the larvae feed inside the tree.



2. Oval to round pits in the bark. These egg-laying sites or niches are chewed out by the female beetle, and a single egg is deposited in each niche.



4. Accumulation of coarse sawdust around the base of infested trees, where branches meet the main stem, and where branches meet other branches. This sawdust is created by the beetle larvae as they bore



5. Round holes, 3/8 inch in diameter or larger, on the trunk and on branches larger than 1½ inches in diameter. These exit holes are made by adult beetles

into the tree.
Photo Sources:

- USDA Animal and Plant Health Inspection Service
 USDA is an equal opportunity provider and employer.



Prepared by: USDA Forest Service Northeastern Area State and Private Forestry, Radnor, PA Callidiellum rufipenne (Motchulsky)

Lesser Japanese Cedar Longhorned Beetle

At a Glance:

•				
	Insect	Host(s)	Host(s)	Survey
				Method
	Callidiellum	Cupressaceae	Cypress	Baited log
	rufipenne	Taxodiaceae	species	traps
			Yew species	Visual

Body length: 9 - 15 mm. Life cycle: 2 - 3 years. Adults in: June - August.

Host plant: polyphagous in coniferous trees (Cryptomeria, Pinus, Abies,

Chamaecyparis).

Distribution: introduced from North-East Asia (Japan or China) to South Europe

(Italy, Spain

Visual Inspection

These inspection procedures have been suggested by USDA APHIS PPQ and the Connecticut Agricultural Experiment Station:

All stages can be found in stems as small as 1" diameter, or as large as basal multi-trunks near the root ball.

Adult beetles are typically found at the base of the crotch where two branches join.

Look for any small puckering, 1" or larger incisions, or mined corkscrews or sinuses (bark may have healed over these tunnels).

Frass can often be seen in these openings.

With a sharp knife, gently scrape the upper bark to expose tunneling below the surface.

The opening of one of these tunnels and/or pupal chambers often has a frass/sawdust plug.

Examine all sides of each branch; some may have damage on one side of the arborvitae that cannot be seen from the other side.

Listen for snapping of the branches as arborvitae are spread open for examination. They are very brittle and the branches often break readily when there are multiple beetles in a stem. As many as 10 beetles have been found in one branch.

For additional images or information on this insect see:

http://www.uochb.cas.cz/~natur/cerambyx/calidruf.htm

http://www.invasive.org/browse/subimages.cfm?sub=2255

http://www.in.gov/dnr/entomolo/pestinfo/callid.htm

All images by J.M. Fengler, CT Agr. Exp. Sta.

Larva in cell



Pupa in cell



Moderate feeding damage



Adult in pupal cell prior to emergence



Adult beetles



Adult female



Chlorophorous annularis (Fabricius) Bamboo longhorned beetle/tiger bamboo longhorned beetle

At a Glance:

Insect	Host(s)	Host(s)	Survey Method
Chlorophorus annularis	Bambusa spp. Shorea sp. Tectona sp. Spondias sp. Gossypium sp. Liquidambar sp. Citrus sp. Pyrus sp. Vitis sp. Dipterocarpus sp.	Bamboo	Visual





Photo and Illustration, USDA/APHIS

Trapping Considerations for the Bamboo longhorned tiger beetle

The beetle infests bamboo, especially dried bamboo that are often warehoused, or stocked in garden stores as poles, stakes or lumber.

Visually inspect the exterior of bamboo poles for exit holes.

Exit holes are 2-3 mm, circular to oval

General Description

Head: pitchy with dense, very much narrower than prothorax; labrum and clypeus combined triangular- shaped; antennae shorter than broad, extended to half of elytra; scape cylindrical; 3 as long as scape; 4 - 11 gradually shorter.

Prothorax as long as wide; base acutely constricted; apex narrower than base. Scutellum large; wider at base; apex semicircular.

Elytron 5 X as long as broad; parallel-sided, gradually curved from 1/4 of apex; truncate at apex, yellowish marking denser compared to fuscous stripes

Measurement: Length 10.0 - 15.0 mm; breadth 2.2 - 4.0 mm

Exerpted from: ASEAN Review of Biodiversity and Environmental Conservation

For additional images or information on this insect see: http://www.inbar.int/publication/txt/tr13/Long-

horned%20Beetles136.htm#Tiger%20longicorn

http://www.arbec.com.my/cerambycinae/Clytini/n4.htm

Hesperophanes (Trichoferus) campestris (Faldermann) Chinese longhorned beetle

At a Glance:

Insect	Host(s)	Host(s)	Survey
			Method
Hesperophanes (Trichoferus)	Salix	Willow	Visual
campestris	Ulmus	Elm	Blacklight
		Poplar	_
		Honey	
		locust	
		Mulberry	



Survey Considerations for the Chinese longhorned beetle U.S. detections have been at warehouses in imported wood products.

Some literature suggest that black lights attract adults.

Ethanol and triple lure were used in traps that caught these beetles.

These beetles are very tolerant of dry conditions and often infest dead wood as well as live.

Hesperophanes sericeus (Fabricius) is pictured as an example of general type. Photo, http://www.uochb.cas.cz/~natur/cerambyx/hespser.jpg
For additional information on this insect see:

http://ceris.purdue.edu/napis/pests/barkb/hespcfs.html

Hylurgus ligniperda (Fabricius)

Red-haired pine bark beetle, golden-haired beetle

At a Glance:

Insect	Host(s)	Host(s)	Survey Method
Hylurgus	Pinus	Pine	Lindgren with UHR alpha-pinene
ligniperda	spp.	species	and UHR ethanol

Survey Considerations for Hylurgus ligniperda

A recent study by the USDA Forest Service found Lindgren funnel traps with high release alpha-pinene (625 mg/day = 5 standard lures) + high release ethanol (1000 mg/day) to be the most effective of the trap-lure combinations they tested. Other lures tested in this study also proved effective, but to a lesser degree. Intercept panel traps and Theysohn traps may be used in conjunction with high release alpha pinene + high release ethanol. Lindgren funnel traps should be hung from a trap rod with top of trap approx.imately 6 feet from the ground, with the ethanol attract and hung from the top funnel down through the inside of the funnels below. The alpha pinene should be attached below the ethanol, and these attractants should not touch each other.

For additional images or information on this insect see:

http://www.ento.csiro.au/aicn/system/c 799.htm

http://www.barkbeetles.org/exotic/hlignprd.html (screening aid)



Adult, larva, and pupae in pine log William M. Ciesla, Forest Health Management International



A Theysohn trap (left) combines a lure with an interception frame. Lindgren traps provide visual and olfactory attraction.


Photo, Auburn University "Something to Grow On" ornamental newsletter.

Adult beetle, Photo by Steve Passoa

Hylurgus ligniperda magnified

approximately 7.5X Courtesy of David Mausel, University of WA





Hylurgops palliatus (Gyllenhal)

At a Glance:

Insect	Host(s)	Host(s)	Survey Method
Hylurgops palliatus	Pinus spp.	Pine Species	Window traps
			Ethanol Spruce blend

General Appearance in a Sample. Hylurgops palliatus superficially resembles other scolytids in the subfamily Hylesininae. Some of the more obvious characters are:

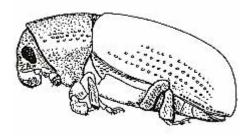
elytral apex rounded, not excavated, and without marginal teeth.

elytral basal margin raised with series of marginal flattened granules (crenulations) (Fig. 1).

pronotum usually unarmed and with an anterior constriction (Fig. 6: Anderson 1989).

head usually visible from above.

In addition, H. palliatus has red-brown elytra, pronotum and legs; and a black underside.



From: Cavey, J., Passoa, S. and Kucera D. 1994, Screening Aids for Exotic Bark Beetles in the Northeastern United States. NA-TP-11-94. Northeastern Area:

U.S. Department of Agriculture, Forest Service.

For additional images and information on this insect see:

http://barkbeetles.org/exotic/hplltus.html (screening aid)

http://www.forestryimages.org/browse/detail.cfm?imgnum=2130080

Ips sexdentatus (Boerner) Six-toothed Ips

At a Glance:

Insect	Host(s)	Host(s)	Survey Method
sexdentatus	Pinus spp. P. sylvestris, P. nigra, P. pinaster, P. brutia and P. heldrichii (=P. leucodermis). In Thailand, P. merkusii and P. caribaea (exotic) are hosts. Other conifer hosts in Europe and Asia include: Abies alba, A. normanndiana, Larix decidua, L. sibirica, Picea abies , P. orientalis and Douglas-fir, Pseudotsuga menzeisii.		Ips lure

General Appearance in a Survey Sample.

At 5.5-8.2 mm in length, I. sexdentatus would be one of the largest scolytids found in a survey sample from the northeastern U.S. This brown species has an excavated elytral declivity armed laterally with spines. Viewed from above, erect yellow hairs protrude from the body perimeter.

Recognizing the Genus. In general, Ips differs from other North American scolytids in having the following combination of characters (from Wood 1982, 1986):

Elytral declivity widely excavated and armed laterally with 3 or more teeth, the teeth arising from the summit (ridge) of the lateral margins.

Pronotum asperate on the anterior half.

Antennal funicle 5-segmented.

Antennal club strongly flattened, with two sutures on the anterior face bisinuate or procurved (curved forward).

Members of the most similar genera, Orthotomicus and Acanthotomicus, are much smaller in size than I. sexdentatus.

Recognizing I. sexdentatus: This species is named for the six spines or teeth found on each lateral margin of the elytral declivity (Fig. 3).

From: Cavey, J., Passoa, S. and Kucera D. 1994, Screening Aids for Exotic Bark Beetles in the Northeastern United States. NA-TP-11-94. Northeastern Area: U.S. Department of Agriculture, Forest Service.

For additional images or information on this insect see:

http://www.forestpests.org/hungary/weevilsis.html

http://barkbeetles.org/exotic/ipsxdnts.html (screening aid)

http://www.eppo.org/QUARANTINE/insects/Ips_sexdentatus/IPSXSE_images.html



W. Billen - Pflanzenbeschaustelle, Weil am Rhein (DE)

Ips typographus L.
European Spruce Bark Beetle
At a Glance:

Insect	Host(s)	Host(s)	Survey Method
lps	Picea spp.,	Spruce	lps lure in
typographus	including		Lindgren Funnel
	Picea abies,		Trap
	Picea jezoensis,		
	Picea orientalis and		
	Picea obovata.		
	Other members of	Firs	
	the Pinaceae	Pines	
	Abies spp.,	Larches	
	Pinus spp.		
	Larix spp.		

General Appearance in a Sample.

This moderate to large (4.2-5.5 mm), cylindrical, brown bark beetle has an excavated elytral declivity armed laterally with 4 spines on each side. from above, erect yellow hairs protrude from the body perimeter and margins of the declivity.

Recognizing the Genus. In general, Ips differs from other North American scolytids in having the following combination of characters (from Wood 1982): Elytral declivity widely excavated, armed laterally with 3 or more teeth, the teeth arising from the summit (ridge) of the lateral margins.

Pronotum asperate on the anterior half.

Antennal funicle 5-segmented.

Antennal club strongly flattened, with two sutures on the anterior face bisinuate or procurved (curved forward).

Recognizing *I. typographus*. Whittle and Anderson (1985) gives adult characters and illustrates this species. Color and SEM photographs of I. typographus are available in the Forest Service Pest Alert (Cavey and Passoa 1993).

Superficially, this species might be confused with other *Ips* having 4 teeth on the elytral declivity. It is most like the *I. plastographus* group (Whittle and Anderson 1985), but none in that group are known to occur in the NER (Wood 1982).

From: Cavey, J., Passoa, S. and Kucera D. 1994, Screening Aids for Exotic Bark Beetles in the Northeastern United States. NA-TP-11-94. Northeastern Area: U.S. Department of Agriculture, Forest Service.

Adult beetle . Photo: barkb4.jpg



Egg galleries, http://www.entom.slu.se/images/ http://www.bio.ic.ac.uk/bawbilt/annila.htm



Adult beetle Photo, Steve Passoa



For additional images or information on this insect see: http://www.barkbeetles.org/exotic/htypgrph.html (screening aid) http://www.wcrl.ars.usda.gov/cec/insects/ipst.htm http://www.inspection.gc.ca/english/sci/surv/data/ipstype.shtml

Monochamus alternatus (Hope) Japanese Pine Sawyer

At a Glance:

Monochamus alternatus Pinus spp., Pinus elliottii Species (17) Slash pine Japanese red pine Japanese (Japan), Pinus massoniana (China), Picea spp. Pinus spp., Pine Species (17) Slash pine Japanese red pine Japanese Iuchu pine Mason pine Spruce Commercial lures are available for the Japanese pine sawyer	Insect	Host(s)	Host(s)	Survey Method
Abies sp. Cedrus sp. Larix sp. Under laboratory conditions, adults preferred to feed on pines, Cedrus deodara and Larix leptolepis. Metasequoia, Cryptomeria, Gingko biloba and Fagus were accepted but not attractive.	Monochamus	Pinus elliottii Pinus densiflora;, Pinus thunbergiana, , Pinus luchensis (Japan), Pinus massoniana (China), Picea spp. Abies sp. Cedrus sp. Larix sp. Under laboratory conditions, adults preferred to feed on pines, Cedrus deodara and Larix leptolepis. Metasequoia, Cryptomeria, Gingko biloba and Fagus were accepted but	species (17) slash pine Japanese red pine Japanese black pine luchu pine Mason pine Spruce species Fir species (1) True cedar	available for the

General appearance:


Adult. Length: 15-28 mm, width: 4.5-9.5 mm. Orange to brown, antenna dark brown. The base part of the 1st, 2nd and 3rd segment of male antenna has grayish hairs. Male antenna is about 2 times of body length, while female antenna is about one third longer than its body. There are two longitudinal orange stripes on the protergum. The two orange stripes are interlaced with three narrower black strips. Each elytra has 5 longitudinal bands consists of black and gray rectangular spots

Egg. 4 mm long, milk-white, sickle shaped

Larva. Opaque, Narrow cylindrical. Mature larva can reach 43 mm. Head, dark brown. Protergum is brown with wavy strips.

Pupa. Opaque, cylindrical. 20-26 mm long.





Photo, http://www.news.cornell.edu/photos/ Jamestown_beetle.300.JPEG

Photo, http://www.wrass.co.jp/log/2002/2002_pict3/ 020805_matuM1.jpg

For additional images or information on this insect see:

http://www.people.umass.edu/baodew/monochamusA.htm http://www.invasive.org/browse/subject.cfm?sub=4532

Orthotomicus erosus (Wollaston) Mediterranean pine engraver

At a Glance:

Insect	Host(s)	Host(s)	Survey Method
Insect Orthotomicus erosus	Pinus spp., i.e., Pinus canariensis;, Pinus brutia; Pinus nigra and Pinus nigra ssp. pallasiana;, Pinus pinaster; Pinus pinea; Pinus pinea; Pinus sylvestris, Pinus mugo subsp. uncinata. Pinus radiate Pinus coulteri Pinus caribaea Pinus echinata Pinus patula Pinus strobus and others Occasionally, maturing beetles feed in Pseudotsuga menziesii, Picea spp.;	Pine Species Calabrian pine Austrian pine, Black pine maritime pine Italian stone pine, Scotch pine, a form of mugo pine Monterey pine Caribbean pine Shortleaf pine Mexican weeping pine Eastern white pine	Survey Method Alpha- pinene and UHR ethanol n Lindgren Funnel Trap
	Abies spp.; and	Spruce,	
	Abies spp.; and Cedrus spp.	Spruce, Fir,	
		Cedar	
	However Orthotomicus erosus does not breed in hosts other than pines.		

This Eurasian bark beetle, commonly called the Mediterranean pine engraver, is native to the pine (Pinus)growing areas of Europe, northern Africa, and Asia. It has also been introduced to Chile, Fiji, South Africa, and Swaziland.

Cavey *et al.* (2004) reports that the length of *O. erosus* is generally between 2.7 and 3.5 mm. It is reddish brown in color. The anterior portion of the pronotum (the region of an insects body immediately behind the head) on this species is asperate (rough with points or projections). The elytral declivity (downward slope of the modified forewings of beetles serving as protective coverings for the hindwings) is also moderately concave with lateral spines or teeth on it.

See screening aid at: http://barkbeetles.org/exotic/oreross.html

For additional information or images for this insect see: http://issg.appfa.auckland.ac.nz/database/species/ecology.asp?si=787&fr=&sts=t

http://www.forestryimages.org/browse/imagesthumb.cfm?sub=4071&area=5&sta rt=1





Detail of elytron

Louis-Michel Nageleisen

Louis-Michel Nageleisen



Galleries

William M. Ciesla

Pityogenes chalcographus (Linneaus) Spruce Engraver

At a Glance:

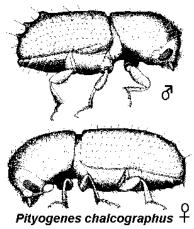
Insect	Host(s)	Host(s)	Survey Method
Pityogenes	Picea	Norway	Chalcogran or Chalaprax in
chalcographus	abies	Spruce	Lindrgren Funnel TRap

General Appearance in a Sample. A small species, 1.6-2.9 mm, with a moderately excavated elytral declivity bearing 3 conical teeth (males) or 3 smaller teeth (females). Color either black or often bicolored, black in front and red-brown on the latter half.

From: Cavey, J., Passoa, S. and Kucera D. 1994, Screening Aids for Exotic Bark Beetles in the Northeastern United States. NA-TP-11-94. Northeastern Area: U.S. Department of Agriculture, Forest Service.



Pityogenes chalcographis, Photo from USDA/APHIS John Beyers, PhD. www.wcrl.ars.usda.gov/ cec/bbec.jpg



The scanned drawing is from http://www.wcrl.ars.usda.gov/cec/insects/pitychal.htm, who credits S.L. Wood (1982) who got it from Blackman (1915).

For additional images and information on this insect see: http://www.bugwood.org/hungary/weevilspc.html
http://www.wcrl.ars.usda.gov/cec/insects/pc-lit.htm

Sirex noctilio (Fabricius) Sirex woodwasp

At a Glance:

lethod
the high ease

General Appearance: 25-40 mm metallic blue-black "horntail" wasp with orange legs.

Female: Head and body completely metallic blue; legs orange. Typically over 20 mm

long, some females reach 45 mm in length, including the ovipositors. Females bear a long, non-retractable ovipositor that is adapted for piercing wood.

Male: Head and thorax metallic blue; abdomen orange at center, black at base and apex; legs with femora orange, hind tibia black.

Sirex noctilio hind tibiae are characterized by two apical spurs. Apical two tarsal segments are blackish. Antennae always black.

The sirex woodwasp is considered a secondary pest of trees in its native range. However, it is a major pest in exotic pine plantations in the Southern Hemisphere. Females carry a fungus, *Amylostereum areolatum*, that they deposit in trees when laying their eggs. This fungus and the mucus injected by the wasp rapidly weaken and kill host trees, and the developing larvae feed on the fungus. This pest is attracted to stressed trees that are often used to make solid wood packing material (SWPM). Since the life cycle can take a year or more, the insect is transported easily in pallets or other SWPM and not readily detected at a port. <u>Visual Survey Guide</u>

Surveying for *Sirex noctilio* is primarily visual inspection of hosts (e.g., any pine species).

There are three types of inspection:

1. Forest--this survey requires observant persons on the ground to search for damage.

- 2. Ground-check--a fine-grained inspection of trees that have been identified as potentially infested by aerial or forest surveillance. Ground checks may require stripping the tree to inspect for galleries and fungus.
- 3. Aerial--a coarse-grained survey, using observers in an aircraft to plot evidence of damage.

General symptoms of *Sirex noctilio* infestation (best observed by survey type) include:

- 1. Beads of resin are visible on the bark. These arise from oviposition drills. (forest, ground-check)
- 2. Exit holes (3-8 mm diameter). (forest, ground-check)
- 3. The fungus arising from drills eventually creates a stain in the cambial layer. Stains are long, narrow brown bands along the grain. In later infestations, the fungal staining indicates that it has invaded all tree tissue. (ground-check)
- 4. Larvae in cambial tissue, or deep in drills. (ground-check)
- 5. Frass-filled serpentine galleries in cambium. Galleries may turn inward towards heartwood and then turn back toward the bark, as the time for pupation draws near. Pupae are typically found within 5 cm of the bark. (ground-check)
- 6. Tree crowns turning light green to yellow to reddish brown in the spring. (aerial, forest)

Auxilliary forest surveillance: Train persons with intimate knowledge of the forest or working in the forest (e.g., naturalists, foresters, loggers, sawmill personnel) to be alert for signs of *Sirex noctilio* activity (e.g., adult insects, oviposition drills, exit holes, larval galleries, cambial staining). Use handouts that describe *Sirex noctilio* and

provide contact information.

Aerial surveys can assist planning by locating habitats that have large areas of pine trees. For a detection survey in areas that are not known to be infested with *Sirex noctilio*, a sampling frame will not have been determined, and quadrant sampling will allow surveyors to work within a structure and quantify results.

Quadrant Sampling: Follow a similar sampling pattern for each area surveyed. Local terrain will dictate the shape of the quadrant sample unit (e.g., square, rectangle, circle).

Forest surveys supplement observations of persons working in forested areas. These consist of individuals walking units of forest that contain hosts and checking hosts for signs of *Sirex noctilio* infestation. Determine unit size and sampling frequency based on the level of risk presented by the area. As a reference point, for mature forest trees over 4m, use one hundred square meter plots (i.e. 10m x 10m or 7.07m x 14.14m). Inspect at least 10 host trees from each quadrant. Since injured, dead or fallen trees are those most likely to be infested by *Sirex noctilio*, these should be inspected preferentially. Preferentially inspect pines that appear diseased or stressed and have resin flow or beads of resin on the bark.

Look for the following life stages:

Eggs: Look for drills. Drills are grouped in five or six sites with one site being empty of eggs but containing a cache of fungus.

Larvae: Check cambial tissue beneath the bark for larvae or serpentine larval galleries. Tissue may be stained and dry from activities of the fungus. Collect eggs and larvae with sufficient host material (i.e., wood and fungus) for rearing purposes.

Delimiting Survey Decision Table

If you find:	In an area that is:	Take this action:	And supplement with
One or more adults	Apparently in the original infestation*	Initiate delimiting survey in a 25-hectare area	Aerial survey; 1, 10-tree plot
One or more (any stage)	Within a 25- hectare area	Extend delimiting survey to 225 hectares by adding a 25-hectare blocks around original area	Visual survey 100 hosts per hectare in each 25-hectare area. Aerial survey; 9, 10-tree plots
One or more (any stage)	Within a 225- hectare area	Extend delimiting survey to 625 hectares by adding 25-hectare blocks around previously surveyed area	Visual survey 100 hosts per hectare in the 25-hectare block. Aerial survey; 25, 10-tree plots

^{*}Conservatively determined by the presence of larvae, detections of number of sufficiently dispersed adults, backtracking, or other means

Trapping Guide

Trapping period

Traps should be deployed by early June and removed at the end of September. Sirex noctilio flight period may vary from one region to another. In New York activity occurs from June through September.

Trap type

Until trap efficacy studies are conducted, it is difficult to recommend one trap type over another. Several trap types have been deployed in New York for the *S. noctilio* detection/delimitation effort including cross-vane, IPM Tech intercept

panel, log traps, and Lindgren funnel traps. *Sirex noctilio* was captured with all these trap types.

Because of their widespread availability, Lindgren funnel traps have made up the majority of the trapping effort. Traps should be fitted with the "wet option" for collecting insects. Preservative used in the traps should be low toxicity antifreeze (i.e., propylene glycol).

Recommendation: 12-unit Lindgren funnel traps (Figure 1), or IPM Tech intercept panel trap (Figure 2); see below.

Trap lure

Research is currently being conducted on an optimal lure for *S. noctilio*. Until further research is completed, a lure consisting of alpha-pinene (70%) and beta-pinene (30%) is suggested.

Trap placement

Stand selection: Priority should be placed on locating declining pine stands that contain potential host trees (i.e., hard pines). Overstocked pine plantations or smaller patches of declining pines should be the focus of trapping efforts. State or federal lands often provide the easiest access for trap placement.

<u>Trap placement:</u> Traps should be hung from a host tree or placed adjacent to the nearest host tree. An attempt should be made to get the bottom of traps (i.e., collecting cups) at least 6 feet off the ground (Figure 1). A rope with a light weight tied to one end can be tossed over a low hanging branch and then tied to the trap hanger. The trap can then be hoisted to the desired height and securely fastened. While hanging traps is optimal, traps placed at or near ground level have successfully captured *S. noctilio* and native Siricidae. Depending on the effort required to hang traps and the total number of traps deployed, surveyors should use their discretion for placement.

Collections

Trap collections should be made once every two weeks. After two weeks in preservative, insects begin to break down and are more difficult to sort/identify. Also, large numbers of carrion beetles are often attracted to traps that have been left out for extended periods of time.






Figure 1. A 12-unit Lindgren funnel trap intercept deployed for *Sirex noctilio* detection.

Figure 2. IPM Tech panel trap

Sirex noctilio female oviposition photo, Paula Klasmer, Instituto Nacional de Tecnologia Agropecuaria





Sirex noctilio larva and galleries
William M. Ciesla, Forest Health Management International,
www.forestryimages.org
For additional images or information on this insect see:
http://www.aphis.usda.gov/ppq/ep/emerging_pests/sirexnoctilio.html
http://www.forestryimages.org/images/384x256/...

Sirex larvae bear characteristic posterior "spike" of horntail William M. Ciesta, Forest Health Management Int'l





Tree damage showing typical symptoms of wilting and discoloration; photo by Paula Klasmer, Instituto Nacional de Tecnologia Agropecuaria

Tetropium castaneum (Linnaeus) Black Spruce Beetle

At a Glance:

Insect	Host(s)	Host(s)	Survey Methods
Tetropiuym	Picea,	Spruce	Alpha-pinene and UHR ethanol in
castaneum	Pinus,	Pine	Lindgren Funnel Traps
	Abies	Fir	



Photo M.Hoskovec, http://www.uochb.cas.cz/~natur/cerambyx/tetcas3.jpg



Photo M.Hoskovec, http://www.uochb.cas.cz/~natur/cerambyx/tetcas3.jpg



Larval feeding tunnel, Photo, Michael Henn, www.faunistik.net/.../IMAGES/tetropium.castaneum_da01s.jpg

Body length: 10-18 mm Life cycle: 1-2 years Adults in: May-June

Distribution: Europe, Crimea, Russia

For additional images or information on this insect see: http://www.forestpests.org/hungary/longhorntc.html
http://www.zin.ru/Animalia/Coleoptera/eng/tetrob.htm
http://www.uochb.cas.cz/~natur/cerambyx/tetcas.htm

Tetropium fuscum (Fabricius) Brown spruce longhorned beetle

At a Glance

Insect	Host(s)	Host(s)	Survey Method
Tetropium fuscum	Picea,	Spruce	Visual
	Pinus	Pine	

Body length: 8 - 17 mm. Life cycle: 1 year. Adults in: June - July.

Distribution: Europe, Russia



Photo © M.Hoskovec

Photo, http://www.chebucto.ns.ca/.../FPPP/ Images/Tetropium_fuscum.jpg



Photo, http://biotype.biology.dal.ca/biotype/2001/jun01/cmajka.html

Survey Considerations for brown spruce longhorned beetle (BSLB)

Designated sites

Sawmills

Nurseries

When possible, collect information on the destination(s) of imported bonsai and other woody plants and follow up by contacting those destinations for possible surveys. If the final destination is in another state, contact the SPHD in the destination state and provide the host material information.

Firewood dealers

Additional Sites

Landfills

If the SWPM was disposed of at a landfill, conduct survey as below.

If significant amounts of the SWPM were shipped to another consignee with the commodity, contact the second establishment, collect essential information and survey, as above.

Visit and evaluate any recycling companies that receive host material as possible survey sites.

Damage caused by BSLB may be similar to that caused by native species; therefore, it is essential to investigate more closely if suspected damage is observed. The primary symptom of an infestation is abnormally heavy sap flow, scattered streams of resin the length of the trunk from (usually) lower areas on the trunk. The needles turn progressively yellow to brown and are lost



Abnormally heavy resin flow may indicate the presence of the brown spruce longhorned beetle. Photo: Canadian Food Inspection Service.

from portions of the crown. When the tree dies, the remaining foliage turns reddish brown. Exit holes are round to oval in the bark (approx. 4 mm diameter), and L-shaped feeding tunnels wind through the wood under the bark (up to 6 mm diameter).

Conduct ground based visual surveys of a maximum sample of 50 to 100 potential host trees (i.e., any species of spruce, with special attention to red, black and Norway spruce, and to white pine in the vicinity) surrounding the site for BSLB.

Include trees that are within 1.25 miles of the site. If symptoms of infestation are noted, conduct closer visual inspections.

Remove bark to inspect for winding feeding galleries.

Obtain wood samples from suspect, damaged trees to extract larvae or other BSLB life stages.

Submit larval or adult insect specimens for identification to the appropriate PPQ Area Identifier or State diagnostic lab, depending on local arrangements. Submit any suspect insect survey samples identified by the state or PPQ taxonomists as BSLB (or any other suspect exotic pest) to the ARS Systematic Entomology Laboratory (SEL) for final determination.

For additional images or information on this insect see:

http://www.inspection.gc.ca/english/sci/surv/data/tetfuse.shtml

http://www.uochb.cas.cz/~natur/cerambyx/tefus.htm

http://www.invasive.org/browse/subject.cfm?sub=4117

Tomicus minor (Hartig) Lesser pine shoot beetle

At a Glance:

Insect	Host(s)	Host(s)	Survey Methods
Tomicus	Pinus	Pine	Trap logs innoculated with blue stain fungus (s)- and (R)-trans verbenol and 3-carene-10-ol Alpha-pinene in Lindrgren funnel trap
minor	spp.	species	



Adult beetle on host,
Photo:http://www.aragob.es/ambiente/05mednat/
08sf/mn 80 9904.htm



Galleries, Photo: http://www.faunistik.net/.../IMAGES/ blastophagus.minor_da01m.jpg

For additional images or information on this insect:

http://www.forestpests.org/hungary/weevilstmh.html

http://www.invasive.org/browse/subject.cfm?sub=4160

http://www.forestryimages.org/browse/subimages.cfm?SUB=4160

Tomicus piniperda (Linneaus)

Common pine shoot beetle, Japanese pine engraver

At a Glance

Insect	Host(s)	Host(s)	Survey Methods
Tomicus	Pinus spp.	Pine	Alpha-pinene in
piniperda	Pseudotsuga	species	Llindrgren funnel
	spp.	Fir	trap
	Picea spp.	species	
		Spruce	
		species	

Survey Considerations:

Non-target information which may help future survey efforts.

Other scolytids found in pine shoots in the northeastern USA with T. piniperda include:

Pityophthorus spp. (3 species)

Orthotomicus caelatus

Other insects found in pine shoots during the T. piniperda survey in the

Northeastern USA;

Dioryctria spp. (Lepidoptera: Pyralidae)

Pissodes spp. (Coleoptera: Curculionidae)

Native scolytids that resemble T. piniperda include:

Hylastes salebrosus

Hylurgopsspp. (various)

Scolytids which do not yet occur in the USA that resemble T. piniperda are:

Tomicus spp., for example T. minor

Hylurgus ligniperda

From: Cavey, J., Passoa, S. and Kucera D. 1994, Screening Aids for Exotic Bark Beetles in the Northeastern United States. NA-TP-11-94. Northeastern Area:

U.S. Department of Agriculture, Forest Service.

From Bugwood, http://www.barkbeetles.org/other/fspsb.html

The common (or larger) pine shoot beetle, *Tomicus* (*Blastophagus*) *piniperda* (L.), was discovered near Cleveland, Ohio in July 1992. As of this writing, it is now in six states: Illinois, Indiana, Michigan, New York, Ohio, and Pennsylvania. Adults of the common pine shoot beetle are cylindrical and range from 3 to 5 mm in length (about the size of a match head). Their head and thorax are shiny black while the wing covers are reddish-brown to black. Eggs are 1 mm long, oval, smooth, and shiny white. Larvae are legless, slightly curved, have a white body and brown head, and can reach 1/4 inch (5 mm) in length when fully grown.




Figure 1.Adult Beetle (Scale line=1mm)

Figure 2. Mined shoots on Scotch Pine. (Arrow indicates entrance gallery)



Damaged shoots on Scotch Pine

Tomicus piniperda completes one generation per year throughout its native range of Europe and Asia. Overwintering adults initiate flight on the first warm $(50-54^{\circ} \text{ F})$ days of spring which probably occurs in February or March in the Lake States in the northeastern United States. Adults quickly colonize either recently cut pine stumps, logs, or, at times, infest the trunks of severely weakened trees. If necessary, adults can fly ½ mile (1 km) or more in search of host material. Pine is the principal host tree. When populations are high, adults may breed in spruce, fir, and larch logs that occur in stands mixed with pine. Various species of blue stain fungi are associated with this bark beetle.

Adults use host volatiles such as alpha-pinene to locate suitable host material for breeding. *T. piniperda* does not appear to produce an aggregation pheromone (sex attractant). Females initiate gallery systems and soon one male joins each

female. After mating, females construct individual vertical egg galleries within the inner bark and outer sapwood. Egg galleries extend 4 to 10 inches (10 - 25 cm) in length. Females lay eggs singly in niches that are cut into both sides of the egg gallery. After hatching, larvae construct horizontal feeding galleries that are 1.5 to 3.5 inches (4 - 9 cm) long. Most larvae complete development, pupate, and transform to adults in May and June.

The newly formed adults tunnel through the outer bark, creating circular exit holes about 2mm in diameter. They then fly to the crowns of living, healthy pine trees of all ages, but prefer the taller trees in any particular area. Adults feed primarily inside lateral shoots, mostly in the upper half of the crown from May through October. During this period of maturation-feeding, each adult may destroy 1 to 6 shoots. Scotch pine is preferred, but other pine species have been infested in the Lake States including Austrian pine, eastern white pine, red pine, and jack pine.

Adults usually enter shoots in the one-year old or current year's growth. Normally, one beetle infests each shoot. They tunnel into the center and bore outwards, hollowing out 1 to 4 inches of the shoot. After several weeks, adults often emerge and enter other shoots. Infested shoots generally bend near the point where the beetles entered, turn yellow to red, eventually break off, and fall to the ground.

In the Lake States, adults exit twigs soon after the first frosts in October and November and enter the thick bark at the base of pine trees to spend the winter. Adults typically overwinter at the base of the same pine tree that supported their maturation feeding. A few beetles may pass the winter inside twigs in the crown.

Damage

The most severe damage caused by *T. piniperda* is the destruction of shoots during maturation feeding. When shoot feeding is severe, tree height and diameter growth are reduced.

Generally, the reproduction phase of this beetle in pine stumps and slash causes little economic damage. However, in China and Poland, *T. piniperda* has attacked and killed apparently healthy pine trees.

Prepared by Bob Haack USDA FS NCFES, Dan Kucera USDA FS NA, Technical Advisor Steven Passoa USDA/APHIS/PPQ

For additional images or information on this insect see: http://www.forestpests.org/hungary/weevilstp.html
http://spfnic.fs.fed.us/exfor/data/pestreports.cfm?pestidval=124&langdisplay=english

Trypodendron domesticus (Linnaeus)


At a Glance:

Insect	Host(s)	Host(s)	Survey Methods
Trypodendron	Pinus	Pine	UHR ethanol in
domesticus	spp.	species	Llindrgren funnel trap
			UHR etrhanol in
			Theysohn trap placed in
			Scots pine trees



Tryptodendron sp. As example of type. Photo: http://www.ulb.ac.be/.../images/coleopteres/trypodendron.jpg

Staining around bore hole, Photo: http://www.fs.fed.us/r6/nr/fid/ ento/fg1-1-1.jpg



Galleries and staining caused by Trytodendron, Photo: http://www.faunistik.net/.../trypodendron.domesticum_da01s.jpg

Xyloborus spp. Ambrosia beetles

At a Glance:


Insect	Host(s)	Survey Methods
Xyloborus spp.	Conifers and hardwoods	Alpha-pinene and UHR ethanol in Lindrgren funnel trap





Xyleborus dispar ♂ (Fabricus), Photo, Coutin R. / OPIE), http://www.inra.fr/Internet/Produits/HYPPZ/RAVAGEUR/6xyldis.htm

Xyleborus dispar (Fabricus) forming a gallery. Photo, Coutin R./ PIE). http://www.inra.fr/Internet/Produits/HYPPZ/RAVAGEUR/6xyldis.htm




Maternal galleries, Photo, Coutin R. / OPIE), http://www.inra.fr/Internet/Produits/ HYPPZ/RAVAGEUR/6xyldis.htm

Xylotrechus spp.

At a Glance:

Insect	Host(s)	Survey Methods
Xylotrechus	Both conifers	UHR ethanol, lps lure,
spp.	and hardwoods	UHR Alpha-pinene in
		Llindrgren funnel trap






Nautical borer, Xylotrechus nauticus; adult and larva, as example of type. Photo, http://www.entomology.ucr.edu/ebeling/figures/fig124.jpg

Xylotrechus, Photo: http://www.probertencyclopaedia.com/j/Xylotrechus.jpg

This page intentionally left blank

Insect	Host(s)	Host(s)	Survey Methods
Scolytus	Ulmus spp.	Elm	UHR
schevyrewi	Elaeagnus	Russian	ethanol?
-	spp.	olive	Visual
	<i>Salix</i> spp.	Willow	
	Caragana	Peashrub	
	spp.		
	Prunus spp.		

This is a newly introduced species in the western US. It has been found on elm, caragana, and Russian olive. Identification key, developed by Jim LaBonte:



5. Spine narrowly conical and pointed at apex. Last abdominal sternite with transverse carinae distant from anex. Elvtra unicolorous brown... ..Not S. schevyrewi. Spine variable, from almost absent to strong, but most often broadly conical and blunt at apex. Last abdominal sternite with transverse carinae at apex. Elytra almost always with dark median band and pale bases and apices..... ...Scolytus schevyrewi.

HOST IDENTIFICATION Known Hosts

Insect	Host(s)	
	Genus	Common Name
Agrilus planipennis	Fraxinus	Ash
Anoplophora		
chinensis		
Anoplophora	Acer,	Maple, boxelder;
glabripennis	Aesculus,	Horse chestnut,
	Salix,	buckeye;
	Betula,	Willow
	Populus,	Birch;
	Ulmus,	Poplar (apparently
	Albizia,	excluding
	Celtis,	cottonwood);
	Fraxinus, Platanus,	
	Sorbus	Mimosa, silk tree; Hackberry
	Solbus	Ash (especially
		green ash, F.
		pennsylvanica);
		Plane tree,
		sycamore
		Mountain-ash
Callidiellum		
rufipenne		
Chlorophorus	Bambusa spp.;	
annularis	Shorea sp;	
	Tectona sp.;	
	Spondias sp.;	
	Gossypium sp.;	
	Liquidambar sp.;	
	Citrus sp.;	
	Pyrus sp.;	
	Vitis sp.;	
11	Dipterocarpus sp.	\ \ \ \ \ \ \ \ \ \ \ \ \ \ \ \ \ \ \
Hesperophanes		Willow
(Trichoferus)		Elm
campestris		Poplar
		Honey locust Mulberry
Hygurlops		
(Hylurgus) palliates		
Hylurgus ligniperda		

Ips sexdentatus		
lps typographus		
Monochamus alternatus	Pinus spp., Pinus elliottii Pinus densiflora;, Pinus thunbergiana, , Pinus luchensis (Japan), Pinus massoniana (China), Picea spp. Abies sp. Cedrus sp. Larix sp. Under laboratory conditions, adults preferred to feed on pines, Cedrus deodara and Larix leptolepis. Metasequoia, Cryptomeria, Gingko biloba and Fagus were accepted but not attractive.	Pine species (17) slash pine Japanese red pine Japanese black pine luchu pine Mason pine Spruce species Fir species (1) True cedar larch
Orthotomicus erosus	Pinus spp., i.e., Pinus canariensis;, Pinus brutia; Pinus nigra and Pinus nigra ssp. pallasiana;, Pinus pinaster; Pinus pinea; Pinus sylvestris, Pinus mugo subsp. uncinata. Pinus radiate Pinus caribaea Pinus caribaea Pinus echinata Pinus patula Pinus strobus and others Occasionally, maturing beetles feed in Pseudotsuga menziesii, Picea spp.; Abies spp.; and Cedrus spp. However Orthotomicus erosus does not breed in hosts other than pines.	Pine Species Calabrian pine Austrian pine, Black pine maritime pine Italian stone pine, Scotch pine, a form of mugo pine Monterey pine Coulter pine Caribbean pine shortleaf pine Mexican weeping pin Eastern white pine Douglas-fir, Spruce, Fir, Cedar,

Pityogenes		
chalcographus		
Sirex noctilio	Pinus spp.	Pine species
Tetropiuym	Picea,	•
castaneum	Pinus,	
	Abies	
Tetropium fuscum	Picea,	Pine species
	Pinus	
Tomicus minor		
Tomicus piniperda		
Tryptodendron		
domesticus		
Xyloborus spp.		Apple,
		<u>pear</u> ,
		apricot; but also
		develops on
		peach,
		<u>cherry</u> ,
		sweet chestnut,
N. 1. 1		plum
Xylotrechus spp.	Quercus,	Oak
	Carpinus,	Apple
	Fagus,	Elm
	Malus,	Walnut
	Ulmus,	Poplar
	Crataegus,	Mountain Ash
	Juglans,	
	Populus,	
	Tilia,	
	Morus,	
	Sorbus,	
	Prunus,	
	(Larvae feed in dead wood of the	
	hosts)	

INTERNET KEYS, PHOTOGRAPHIC MATERIALS AND OTHER IDENTIFICATION RESOURCES FOR TREES

Providing an identification key for host trees is beyond the scope of this job aid. Field guides are available, and the internet has many useful sites that provide keys, information and photographs for identifying trees. Listed is a sampling of sites:

Leaf Keys:

Virginia Tech: http://www.fw.vt.edu/dendro/dendrology/idit.htm

Ohio Historical Society/Public Library: http://www.oplin.lib.oh.us/products/tree/

Twig Keys:

Virginia Tech: http://www.fw.vt.edu/dendro/dendrology/idit.htm

Ohio Historical Society/Public Library: http://www.oplin.lib.oh.us/products/tree/

Fruit Keys:

Ohio Historical Society/Public Library: http://www.oplin.lib.oh.us/products/tree/

Name Keys:

Virginia Tech: http://www.fw.vt.edu/dendro/dendrology/idit.htm

Ohio Historical Society/Public Library: http://www.oplin.lib.oh.us/products/tree/

Online Interactive Keys:

Virginia Tech: http://www.fw.vt.edu/dendro/dendrology/idit.htm

Ohio Historical Society/Public Library: http://www.oplin.lib.oh.us/products/tree/

Oregon State: http://oregonstate.edu/trees/dk/index.html

Iowa State Extension: http://www.exnet.iastate.edu/pages/tree/

Photos:

National Wildlife Federation Online Field Guide: search can be limited by

location: http://www.enature.com/
University of Wisconsin Dendrology:

http://botit.botany.wisc.edu:16080/courses/dendrology/

US Geological Survey Southern Wetlands:

http://www.npwrc.usgs.gov/resource/1999/soutflor/species.htm#group5

OUTREACH

PUBLIC INFORMATION FOR DISTRIBUTION

All relevant publications are available over the APHIS Legislative and Public Affairs (LPA) website: http://www.aphis.usda.gov/lpa/pubs.html and may be requested from PPQ Public Affairs in Riverdale or from the Regions.

Headquarters

Ed Curlett - APHIS LPA Public Affairs Specialist

Riverdale, MD 20737 Phone: (301) 734-3256 Fax: (301) 734-5221

Western Region Larry Hawkins Public Affairs Specialist Sacramento, California Phone: (916) 930-5509 Fax: (916) 930-5521

Colorado

Teresa Howes Public Affairs Specialist Fort Collins, Colorado Phone: (970) 494-7410 Fax: (970) 494-7455

Eastern Region Nolan Lemon Public Affairs Specialist Raleigh, North Carolina Phone: (919) 855-7008 Fax: (919) 855-7016

Michigan – Emerald Ash Borer Program Sharon Lucik Public Affairs Specialist Phone: (810) 844-2713

Fax: (810) 844-0583

APHIS Fact Sheets of Possible Interest

Selected APHIS Publications, reviewed and updated, March 2006:

Amended Solid Wood Packing Material Interim Rule, Q&A's

Asian Longhorned Beetle

Asian Longhorned Beetle Q&A's

Asian Longhorned Beetle Control Treatments, Q&A's About

<u>Preguntas y respuestas sobre los tratamietos para el control del escarabajo</u> asiatico de cuernos largos

Civil Penalties Increased for Violations of Agricultural Regulations

Information for Commercial and Non-Commercial Importers of Nursery Stock,

Plants, Roots, Bulbs, Seeds, and Other Propagative Plant Products

Interim Rule on Solid Wood Packing Material from China Q&A's

Invasive Species

Especies invasoras

Pine Shoot Beetle

Plant Protection Act, The

Plant Protection Act, The: Q & A's

Plant Protection and Quarantine Permits, Q & A's

Protecting America's Plant Resources and Ecosystems

Surveillance to Safeguarding America's Agricultural Plant Health, The

Significance of

Other APHIS Publications, Pictures, Posters and Identity Cards available through respective agency public affairs or on the Internet

The following are available at http://www.aphis.usda.gov/oa/pubs/bproglist.html

Asian Longhorned Beetle, Be on the Alert for the (doorhanger) PDF

Asian Longhorned Beetle, Identifying the (id card) PDF

Asian Longhorned Beetle, Wanted: The PDF

(ALB) Have You Seen This Beetle? PDF

(ALB) Save Trees! PDF

Detecting Plant Pests and Weeds Through a National Survey Program PDF

Inland Inspection Program: Safeguarding American Agriculture Against Invasive Species PDF

Emerald Ash Borer, The Green Menace, Program Aid No. 1769

Japanese Cedar Longhorned Beetle in the Eastern United States PDF
National Smuggling Interdiction and Trade Compliance Program
Not All Alien Invaders are from Outer Space (poster and individual cards)
Plant Protection & Quarantine: Safeguarding American Agriculture, Fighting Invasive Species, & Facilitating Trade

USDA Forest Service Publications National Headquarters USDA Forest Service PO Box 96090 Washington, DC 20090-6090 (202) 205-8333

Or you can locate the appropriate regional contact by consulting the webpage: http://svinet2.fs.fed.us/contactus/regions.shtml

America's Forests: 2003 Health Update (pdf, 1.67mb) Available: http://svinet2.fs.fed.us/publications/

Selected Forest Service Pest Alerts:

http://www.fs.fed.us/na/morgantown/fhp/palerts/palerts.htm

Asian Longhorned Beetle (Anoplophora glabripennis): A New Introduction

Spanish version

Common Pine Shoot Beetle

Emerald Ash Borer pdf version

Hemlock Borer pdf version

Nun Moth--Potential New Pest

Red-Haired Bark Beetle

Scarlet Oak Sawfly pdf version

Sudden Oak Death - Eastern pdf version

Sudden Oak Death - Western pdf version

Selected Forest Service Forest Insect and Disease Leaflets:

http://www.na.fs.fed.us/spfo/pubs/fidl.htm

FIDL #				<u>T</u>	itl	e
470	^	1				-

- 170 Ambrosia Beetles of Western Conifers
- 116
- Arizona Five-Spined Ips
 Black Turpentine Beetle 12
- 111 Bronze Birch Borer (revised: 2000) (250 KB) №₩!
- 4 California Five-Spined Engraver Beetle *** superseded by FIDL #102 ***
- 102 California Five-Spined Ips
- 24 California Flatheaded Borer
- 132 The Columbian Timber Beetle
- Douglas-fir Beetle " 5
- Eastern Larch Beetle 175
- Eastern Pineshoot Borer (68.7 KB) NEW 134
- 142 Elm Sawfly
- 98 **European Pine Sawfly**
- Fir Engraver 13
- 115 Fir Tree Borer
- 109 The Hemlock Borer
- Hemlock Sawfly 31
- Introduced Pine Sawfly (36 KB) 99
- 129 Ips Bark Beetles in the South (356KB) № 101
- 11 Jeffrey Pine Beetle
- 8 Larch Sawfly
- 71 The Locust Borer (117 KB)
- 56 Monterey Pine Ips
- Mountain Pine Beetle (280 KB) 2
- 104 Pales Weevil (172 KB) №₩
- 122 Pine Engraver, Ips pini, in the Western United States
- Pine Reproduction Weevil 15

- 39 Pine Root Collar Weevil
- 105 Pine Sawfly
- 121 Poplar-and-Willow Borer
- 14 Redheaded Pine Sawfly (131 KB)
- 14 Redheaded Pine Sawfly
- 163 Red Oak Borer
- 55 Red Turpentine Beetle
- 155 Roundheaded Pine Beetle
- 3 Saratoga Spittlebug (69 KB)
- 60 Silver Fir Beetle
- 47 Sitka Spruce Weevil
- 141 Six-Spined Engraver Beetle
- 49 <u>Southern Pine Beetle</u> (178 KB)
- 127 The Spruce Beetle
- 160 Spruce Budworm
- 160 Spruce Budworm in the Eastern United States
- 108 Sugar Maple Borer
- 112 The Sugar Pine Cone Beetle
- 168 <u>Twolined Chestnut Borer</u>
- 1 <u>Western Pine Beetle</u> (174 KB)
- 83 White-Pine Cone Beetle
- 21 White Pine Weevil (226 KB)
- 74 White-Spotted Sawyer (62 KB)
- 69 Yellow-Headed Spruce Sawfly
- 125 Yellow-Poplar Weevil

Other USDA/FS Publications: The following are available at:

http://www.na.fs.fed.us/spfo/alb/pubs/pubs.htm

Pest Alert - Asian Longhorned Beetle — (In Spanish/Español)

Wanted Poster - Be On The Lookout for The ALB Attacking Trees

Asian Longhorned Beetle vs. Whitespotted Sawyer

Asian Longhorned Beetle vs. Cottonwood Borer

CONTACTS USDA-APHIS, USDA-FS, and STATES

	Organization	Address	Phon	Email	
	J		е		
National Contacts					
Mary Ellen	USFS, FER,	Arlington,	703-605-	mdix@fs.fed.us	
Dix	VMPR	VA	5260		
Coanne	USDA APHIS	Riverdale	301-734-	Coanne.E.O'hern@aphis.	
O'Hern		, MD	8717	usda.gov	
Joe Cavey	USDA APHIS	Riverdale	301-734-	Joseph.F.Cavey@aphis.u	
		, MD	8547	<u>sda.gov</u>	
Paul Dunn	USFS, Asst. Sta.	Portland,	503-808-	pdunn@fs.fed.us	
	Dir, PNW	OR	2115		
Jonathan	USDA APHIS	Riverdale	301-734-	Jonathan.M.Jones@aphis	
Jones		, MD	5038	<u>.usda.gov</u>	
David Lance	e USDA APHIS	Otis, MA	508-563-	David.R.Lance@aphis.us	
			9303	<u>da.gov</u>	
			ext. 223		
Steve	USDA Systematic	Washingt	202-382-	slingfe@sel.barc.usda.gov	
Lingafelter	Entomology Lab.	on, DC	1793		
Vic Mastro	USDA APHIS	Otis, MA	508-563-	Vic.Mastro@aphis.usda.g	
			9303	<u>ov</u>	
			ext. 212	2	
	rea Representatives	T	T		
Don Duerr	FS,Forest Health	Atlanta,	404-347-	dduerr@fs.fed.us	
	Protection, Reg. 8	GA	3541		
	Regional Office				
Philip D. Be	II APHIS	Raleigh,	919-855-		
		NC	7312	gov	
Robert	Forest Health	Arlington,	703-605-	Brabaglia@fs.fed.us	
Rabaglia	Protection, USFS	VA	5338		
Brian Sulliva		Pineville.	318-473-	bsullivan@fs.fed.us	
N. (1)	Research Station	LA	7206		
	rn Area Representativ		00400=		
Robert	FS Forest Health	Morganto	304-285-	racciavatti@fs.fed.us	
Acciavatti	Protection	wn, WV	1547	who a als Of a family a	
Bob Haack	FS Northcentral	East	517-355-		
	Research Station	Lansing,	7740 x10)8	
C Diobord	Cornell University	MI	607.055	Erb2@oorpoll odu	
E. Richard	Cornell University	Ithaca,	607-255-	Erh2@cornell.edu	
Hoebeke	CC Northagat	NY	6530	mlmomonus@fo fod	
Mike	FS Northeast	Hamden,	203-230-	mlmcmanus@fs.fed.us	
McManus	Research Station	CT	4321	noohnoohorgar@fa.fad.::a	
Noel	FS Forest Health	Newtown	610-283-	nschneeberger@fs.fed.us	
Schneeberg	jer Protection	Square, PA	7545; 610-557-		
		FA	010-557-		

			4121	
Kathleen	FS Northeast	Hamden,	203-230-	kshields@fs.fed.us
Shields	Research Station	CT	4320	
Western Area	Representatives			
Dave	FS, Pacific	Portland,	503-808-	dbridgewater@fs.fed.us
Bridgwater	Northwest Region	OR	2666	
Kathleen	Oregon Dept. of	Salem,	503-986-	kjohnson@oda.state.or.us
Johnson	Agriculture	OR	4662	
Jim LaBonte	Oregon Dept. of	Salem,	503-986-	jlabonte@oda.state.or.us
	Agriculture	OR	4749	
Alan Mudge	Oregon Dept. of	Salem,	503-986-	amudge@oda.state.or.us
	Agriculture	OR	4665	
Iral	FS, Pacific	Portland,	503-808-	iragenovich@fs.fed.us
Ragenovich	Northwest Region	OR	2915	

CAPS Contacts

National CAPS Committee

Member	Organization	Phone Number
Coanne O'Hern – Chair	USDA, APHIS, PPQ	(301) 734-8717
Dan Williams – Asst.	USDA, APHIS, PPQ	(301) 734-8723
NSC		
Lou Bjostad	Colorado State University	(970) 491-5987
Kitty Cardwell	CSREES	(202) 401-1790
Dan Feiselmann	USDA-CPHST	(919) 855-7415
Benny Graves	MS BPI, Southern PB	(662) 325-7773
Steve Johnson	USDA, APHIS, PPQ	(402) 471-2345
Bill Kaufman	USDA, APHIS, PPQ	(970) 494-7571
Jeff Knight	NVDA, Western PB	(775) 688-1182 x 245
Randy McWhorter	Clemson University	(843) 856-9411
Joe Messineo	USDA, APHIS, PPQ	(304) 372-8590
Billy Newton	Eastern Regional Coord.	(919) 855-7335
Jim Pheasant	Purdue University	(765) 494-9853
Robin Pruisner	lowa Dept. Ag, Central PB	(515) 281-6323
Vicki Smith	Connecticut Agr. Expt. Sta; SPRO designee	(203) 974-8474
John Stewart	USDA, APHIS, PPQ	(506) 290-4548

Please see http://www.ceris.purdue.edu/napis/names/natcaps.html for a complete list of addresses, phone numbers, and email contact information.

Regional CAPS Committees
Western Region CAPS Committee

Bill Kauffman	PHD, CAPS Program Manager	(970) 494-7571
Barbara	State Plant Health Director,	(206) 592-9057
Chambers	PPQ Washington	
Barry Brennan	University of Hawaii, Manoa	(808) 956-8139
John Jackman	Texas A & M University	(409) 845-7026
Joel Bard	State Plant Health Director,	(501) 324-5258
	PPQ Arkansas	
Robin Pruisner	Iowa Dept. of Agriculture	(515) 281-6323
Jeff Knight	Nevada Dept. of Agriculture	(775) 688-1180 x245
Lou Bjostad	Colorado State University	(970) 491-5987
Jeanetta Cooper	Oklahoma Dept. of Agriculture	(405) 522-5971
Phil Mason	Pest Survey Specialist	(701) 250-4473
Rich Hansen	PHD, CPHST	(970) 494-7511
Jim Pheasant	NAPIS Data Base Manager	(765) 494-9853

Please see http://www.ceris.purdue.edu/napis/names/wr-comm.html for a complete list of address, fax, and email information.

Eastern Region CAPS Committee

Eastern Region CAPS	Committee	
Dick Bean – Chairperson	Plant Protection & Weed Management Section, Maryland Dept. of Agriculture	(410) 841-2743
Tom Denholm*	New Jersey Department of Agriculture, Plant Industry	(609) 292-6590
Dr. Wayne Dixon	Florida Department of Agriculture and Consumer Services, Department of Plant Industry	(352) 372-3505
Keith Douce*	University of Georgia	(912) 386-3424
Geir Friisoe	State Plant Regulatory Official; Minnesota Department of Agriculture	(651) 297-7174
Ann Gibbs	Maine Department of Agriculture, Plant Industry	(207) 287-3891
William Glenn	USDA-APHIS, S. Carolina	(803) 788-7980
E. Richard Hoebeke*	Cornell University, New York	(607) 255-6530
Dr. Bill Kaufman	USDA-APHIS, Ft. Collins, CO	(970) 494-7571
Gary King*	Michigan Department of Agriculture	(517) 373-9747
Dr. Brian Kopper	USDA-PPQ, Regional Program Manager, Eastern Region, North Carolina	(919) 855-7318
Dave Lance	USDA-CPHST, Otis, MA	(508) 563-9303 x223
Mary Mahaffey	USDA-PPQ, Regional Program Manager, Eastern Region, North Carolina	(919) 855-7297
Randy McWhorter	Clemson University, South Carolina	(843) 856-9411
Mark Michaelis	State Plant Health Director, USDA-APHIS-PPQ, Vermont	(802) 828-4490
William Moore, Jr.	State Plant Health Director, USDA-APHIS-PPQ, Alabama	(334) 358-8568
Robert Mungari	State Plant Regulatory Official Division of Plant Industry, New York Department of Agriculture & Markets	(518) 457-2087
Billy Newton	USDA-PPQ, Regional Program Manager, Eastern Region, North Carolina	(919) 855-7335
Dr. Steve Passoa*	PPQ National Identifier, Columbus, OH	(614) 688-4471
Dr. Christopher Pierce	Purdue University, Indiana	(765) 494-9522

Jim Pheasant	NAPIS Database Manager	(765) 494-9853
Dr. David	PPQ National Identifier,	
Robinson*	Philadelphia, PA	
Vicki Smith	Eastern Plant Board Rep, CT	(203) 974-8474
Ed Varona	Plant Survey Specialist, USDA-	(305) 986-4407
	APHIS-PPQ	

^{*}ad hoc members

Please see http://www.ceris.purdue.edu/napis/names/er-comm.html for a complete list of addresses, fax numbers, and email contact information.

CAPS State Survey Coordinators

STATE	SSC Contact / Location	Phone	FAX	E-Mail Address
AK	Charles Knight, Fairbanks	(907) 451-2762	(907) 745-7112	charles knight@.dnr.state.ak.us
AL	Travis Taylor, Montgomery	(334) 240-7225	(334) 240-7168	ttaylor@agi.state.al.us
AR	Jim Lee Wallace, Little Rock	(501) 225-1598	(501) 225-3590	jim.wallace@aspb.ar.gov
AZ	Mike Wallace, Phoenix	(602) 542-0950	(602) 542-1004	mike.wallace@agric.state.az.us
CA	Kevin Hoffman, Sacramento	(916) 654-1211	(916) 654-0555	khoffman@cdfa.ca.gov
СО	Kara Hempymeyer, Lakewood	(303) 239-4131	(303) 239-4177	kara.hempymeyer@ag.state.co.us
СО	Louis Bjostad, Ft.Collins	(970) 491-5987	(970) 491-3862	lbjostad@lamar.colostate.edu
СТ	Donna Ellis, Storrs	(860) 486-6448	(860) 486-0534	dellis@canr.uconn.edu
DE	Randolph Ciurlino, Dover	(302) 739-4811	(302) 697-6287	Randolph.Ciurlino@state.de.us
FL	Wayne Dixon, Gainesville	(352) 372- 3505x118	(352) 334-0737	dixonw@doacs.state.fl.us
FL	Adam Silagyi, Gainesville	(352) 372- 3505x452	(352) 334-0737	silagya@doacs.state.fl.us
GA	Keith Douce, Tifton	(229) 386-3298	(229) 386-3352	kdouce@arches.uga.edu
GA	Mike Evans, Atlanta	(404) 651-9486	(404) 65603644	mevans@agr.state.ga.us
Guam	Russell Campbell, Tiyann	(671) 386-3298	(671) 477-9487	rcampbell@netpci.com
НІ	Ron Heu, Honolulu	(808) 973-9528	(808) 973-9533	Ron.A.Heu@hawaii.gov
IA	Kelly Mitchell, Waverly	(515) 306-0754	(515) 251-1471	kelly.sailer@idals.state.ia.us
ID	Ben Simko, Boise	(208) 332-8627	(208) 332-2283	bsimko@agri.state.id.us

IL	Charles Helm, Champaign	(217) 333-1005	(217) 265-5110	cghelm@uiuc.edu
IN	Christopher Pierce, West Lafayette	(765) 494-9522	(765) 494-0535	cpierce@purdue.edu
KS	Tom Sanders, Topeka	(785) 862-2180	(785) 862-2182	tsanders@kda.state.ks.us
KY	Pat Dillon, Lexington	(859) 257-3571	(859) 323-1120	pdillon@uky.edu
LA	Allen Fabre, Baton Rouge	(225) 922-1337	(225) 925-7742	allen f@ldaf.state.la.us
MA	Julie Callahan, Amherst	(413) 577-0809	(413) 545-5858	julie.callahan@state.ma.us
MD	Dick Bean, Annapolis	(410) 841-2743	(410) 841-5835	beanra@mda.state.md.us
ME	Karen Coluzzi, Augusta	(207) 287-7551	(207) 287-7548	karen.l.coluzzi@maine.gov
MI	Mike Philip, Lansing	(517) 335-0730	(517) 335-4540	philipm@michigan.gov
MN	Valerie Cervenka, St. Paul	(651) 201-6590	(651) 201-6108	Valerie.cervenka@state.mn.us
МО	Anastasia Becker	(573) 522-9948	(573) 751-0005	anastasia.becker@mda.mo.gov
MS	Kenneth Calcot, MS State	(662) 325-8488	(662) 325-8397	calcot@mdac.state.ms.us
МТ	Kimberely Merenz, Bozeman	(406) 444-3730	(406) 444-7336	kmerenz@state.mt.us
NC	Ken Ahlstrom, Raleigh	(919) 733-6932 x236	(919) 733-1041	Ken.Ahlstrom@ncmail.net
ND	Dave Nelson, Bismarck	(701) 328-4765	(701) 328-4567	danelson@state.nd.us
NE	Vickilee Wohlers, Lincoln	(402) 471-2394	(402) 471-3252	vickibw@agr.state.ne.us
NH	John Weaver, Concord	(603) 271-7384	(603) 271-3692	iweaver@agr.state.nh.us
NJ	Saul Vaiciunas, Trenton	(609) 292-5441	(609) 292-4710	saul.vaiciunas@ag.state.nj.us
NM	Brad Lewis, Las Cruces	(505) 646-3207	(505) 646-5977	blewis@nmda.nmsu.edu

NV	John O'Brien, Reno	(775) 688-1182	(775) 688-1178	iobrien@govmail.state.nv.us
NY	Ken Carnes, Albany	(518) 457-2087	(518) 457-1204	kennoth.carnes@agmkt.state.ny.us
ОН	Rob Fisher	(614) 995-1489	(614) 728-6453	rfisher@odant.agri.state.oh.us
ОК	Jeanetta Cooper, Oklahoma City	(405) 522-5971	(405) 522-4584	icooper@oda.state.ok.us
OR	Kathleen Johnson, Salem	(503) 986-4662	(503) 986-4786	kjohnson@oda.state.or.us
PA	Nancy Richwine, Harrisburg	(717) 772-5223	(717) 705-6518	nrichwine@state.pa.us
PR	Elaine Molina, Hato Rey	(787) 771-3611	(787) 771-3613	Elaine.molina@usda.gov
RI	Sara Rondeau, Providence	(401) 949-1770	(401) 949-0344	jacaps@hotmail.com
SC	Christel Harden, Pendleton	(864) 646-2135	(864) 646-2178	charden@clemson.edu
SD	Dale Anderson, Pierre	(605) 773-3796	(605) 773-3481	dale.anderson@state.sd.us
TN	Elizabeth Long, Knoxville	(865) 974-7138	(865) 974-8868	ealong@utk.edu
TX	Dale Scott, PPQ Austin	(512) 463-7619	(888) 215-5384	dale.scott@agr.state.tx.us
UT	Jay Karren, Logan	(435) 797-2514	(435) 797-1575	jayk@ext.usu.edu
VA	Debra D. Martin, Richmond	(804) 786-3515	(804) 371-7793	dmartin@vdacs.state.va.us
VT	Bonnie MacCulloch, Montpelier	(802) 828-1246	(802) 828-2361	bmac@agr.state.vt.us
WA	Tom Sandoe, Yakima	(509) 225-2607	(509) 454-7858	tsandoe@agr.wa.gov
WI	Adrian Barta, Madison	(608) 224-4592	(608) 224-4656	adrian.barta@datcp.state.wi.us
WV	Terry Carrington, Charleston	(304) 558-2212	(304) 558-2435	tcarrington@ag.state.wv.us
WY	Margaret Rayda, Laramie	(307) 766-5278	(307) 766-6403	caps@uwyo.edu

USDA-APHIS-PPQ ENTOMOLOGY SPECIALISTS

Name	Specialty	Address	Telephone	Fax
Susan Broda	National Thysanoptera Specialist	2200 Broening Hwy. Suite 140 Baltimore, MD 21224	(410)-631- 0076	(410)-631- 0083
Charles Brodel	National Coleoptera Specialist	USDA, APHIS, PPQ Miami Plant Inspection Station 3500 NW 62nd Avenue P.O. Box 59-2136 Miami, FL 33159	(305) 526- 2825	(305) 871-1562
Thomas (Tad) Dobbs	National Heteroptera Specialist	USDA, APHIS, PPQ Miami Plant Inspection Station 3500 NW 62nd Avenue P.O. Box 59-2136 Miami, FL 33122	(305) 526- 2825	(305) 871-4205
John Dooley	Homoptera Specialist: Aleyrodidae Diaspididae	USDA, APHIS, PPQ, Plant Inspection Station 389 Oyster Point Boulevard, Suite 2A, South San Francisco, CA 94080	(650) 876- 9093	(650) 876-0915
Eric McDonald	National Acarology Specialist	USDA, APHIS, PPQ, Plant Inspection Station 19581 Lee Road, Humble, TX 77338	(281) 230- 7204	(281) 230-7203
Steven Passoa	National Lepidoptera Specialist	The Ohio State University, Museum of BioDiversity, 315 Kinnear Road Columbus, OH 43212-1192	614-688-4471	614-688-4487

PPQ Identifiers and Colateral National Specialists

(E) = Entomology, (P) = Plant Pathology, (B) = Botany

EASTERN REGION

	Coverage Area	Preclearance
BALTIMORE, MD		
SUSAN BRODA (E)	MD	
NATIONAL THYSANOPTERA		
SPECIALIST USDA-APHIS-PPQ		
2200 Broening Hwy. Suite 140		
Baltimore, MD 21224		
(410) 631-0073 or 74 FAX: (410) 631-0069		
Home (240) 568-9040		
Fax (240) 568-0433		
BOSTON, MA	MA	Montreal, Toronto, Canada
JONATHAN BRUSCH (E)		
USDA-APHIS-PPQ 10 Causeway Street, Suite 516		
Boston, MA 02222		
(617) 565-7034		
FAX: (617) 565-6933		
PHILADELPHIA, PA	DE, PA, VA, WV	Chile (except
		Coleoptera &
FRANK SALANTRI (E)		Hemiptera), Brazil
USDA-APHIS-PPQ `		
PNBC, Building 6, Suite 320 4900 South Broad Street		
Philadelphia, PA 19112		
(215) 334-0300 or 334-0777		
FAX: (215) 334-9799		
CHICAGO, IL	IL, IN, MN, OH, WI	
RAMONA PARK (E)		
WILLIAM WINNIE (E)		
USDA-APHIS-PPQ		
O'Hare Int'l Arrivals P.O. Box 66192		
Chicago, IL 60666		
(773) 894-2920 x5000; 2921,2,3,4		
FAX: (773) 894-2935		<u> </u>

	T	T
DETROIT MI		
JAMES ZABLOTNY (E)	MI	
USDA-APHIS-PPQ	IVII	
11200 Metro Airport Center Drive,		
Suite 140		
Romulus, MI 48174		
(734) 942-9005		
FAX: (734) 941-7691		
1754 (151) 511 7551		
LINDEN, NJ PLANT INSPECTION	STATION	
BOB TRACEY (E)	Port of Brooklyn, CT, ME, NH,	Chile, Argentina,
(=,	RI, VT, NJ	Brazil
M. FEINSTEIN (P)	IL, IN, MI, MN, NJ, OH, WI, Port	-
	of NY	
USDA-APHIS-PPQ		
Francis Krim Memorial Insp. Station		
2500 Brunswick Ave., Bldg. G		
Linden, NJ 07036		
(908) 862-2012		
FAX: (908) 862-2095		
KEITH CLANCY (B)	Covers: NJ, Port of Brooklyn, DE,	
USDA, APHIS, PPQ	OH, MI, PA, WI, IL, MN, IN, KY,	
230-59 International Airport	VA, MD	
Centers Blvd.		
Bldg. C, Suite 100-Room 109		
Jamaica, NY (718) 553-1413		
FAX (718) 553-0060		
FAX (718) 555-0000		
JFK INT'L AIRPORT, NY PLANT INS	L SPECTION STATION	l
HARRY F. RASMUSSEN (E)	JFKIA, NY (ex. Brooklyn)	Middle East
LEON PRAETORIUS (E)	JFKIA, NY (ex. Brooklyn)	Middle East
DAN LEE (E)	JFKIA, NY (ex. Brooklyn)	Middle East
ALAN J. TOWSON (P)	JFKIA, CT, MA, ME, NH, NY (ex.	Europe, Africa,
	Brooklyn) RI, VT	Middle East
JOHN ARCERY (B)	JFKIA, CT, MA, ME, NH, NY (ex.	
- (-)	Brooklyn) RI, VT	
	EASTERN CITIES SPECIALIST	
KEITH E. CLANCY (B)	JFKIA, CT, MA, ME, NH, NY (ex.	
, ,	Brooklyn) RI, VT	
USDA-APHIS-PPQ		
Plant Inspection Station		
230-59 Int'l Airport Centers Blvd.		
Bldg. C-Suite 100, Room 109		
Jamaica, NY 11413		
(718) 553-1732,1733		
FAX: (718) 553-0060		

	T	
OLIABI FOTONI OO		
CHARLESTON, SC	NO. 00	
GLENN LANDAU (E)	NC, SC	Europe, Africa, Near
USDA-APHIS-PPQ		East
4600 Goer Drive Suite 104		
North Charleston, SC 29406		
(843) 746-2950		
FAX: (843) 746-2954		
MIAMI, FL PLANT INSPECTION STATION, AIRPORT AND SEAPORT		
TAD DOBBS (E)	Miami Plant Inspection Station	Colombia, Ecuador,
NATIONAL HETEROPTERA		Venezuela, Peru,
SPECIALIST		Guatemala, Costa
		Rica, Nicaragua
		, ,
MARGARITA VEGAS (E)	same as above	
FERNANDO LENIS (E)		
RONALD G. LEE (E)		
CHARLES F. BRODEL (E)		
NATIONAL COLEOPTERA		
SPECIALIST		
0. 202.0		
LEO CASTANEDA (B)	TN, GA, AL, MS, FL, PR, NC, SC	
FRED ZIMMERMAN (P)	NC, SC, Miami	Colombia, Ecuador,
Covers: (Inspection Station, Airport		Venezuela, Peru,
& Seaport)		Guatemala, Costa
a scaperty		Rica, Nicaragua
HERNAN RUIZ (P)	same as above	
USDA-APHIS-PPQ		
Plant Inspection Station		
3500 NW 62nd Avenue, P.O. Box		
59-2136		
Miami, FL 33122		
(305) 526-2825		
FAX: (305) 871-1562 RAMON A. DONES (E)	Miami (Airport)	
(305) 526-4147	ivilaitii (Aliport)	
· ·		
FAX: (305) 526-2797	Miami (Soaport)	
WILLIE TANG (E)	Miami (Seaport)	
(305) 536-4051 (Miami Seaport)		
ODLANDO EL DIANTINODE	CTION STATION	
ORLANDO, FL PLANT INSPE	ECTION STATION	
META/ALV CHETA /D\	El (event Miemi) DA MD MA	
METWALY SHETA (P)	FL (except Miami), PA, MD, WV,	
USDA-APHIS-PPQ	DE	
9317 Tradeport Drive		
Orlando, FL 32827		
(407) 648-6858		
FAX: (407) 648-6859		

SAN JUAN, PR PLANT INSPE	CTION STATION	
LIONEL PAGAN (E)	PR, USVI	Jamaica, Bahamas, Bermuda, Haiti, Aruba
WILFREDO GARCIA (P)	PR, USVI	Jamaica, Bahamas, Bermuda, Haiti, Aruba
USDA-APHIS-PPQ Luis Munoz Marin Intl. Airport Foreign Arrivals Wing Isla Verde, PR 00913 or: P.O. Box 37521 Airport Station San Juan, PR 00937-0521 (787) 253-4699 FAX: (787) 253-7837		
FORT LAUDERDALE, FL		
SHAWRON WEINGARTEN (E)	FL (ex Miami)	
PATRICK SULLIVAN (E) USDA-APHIS-PPQ 1800 Eller Drive, Suite 110 P.O. Box 13033, Port Everglades Station Ft. Lauderdale, FL 33316 (954) 356-7072 FAX: (954) 356-7110	FL (except Miami)	Chile (Coleoptera & Hemiptera)
GULFPORT, MS		
RANDALL PINGEL (E) USDA, APHIS, PPQ 3505 25 th Avenue Building 16, Room 5 Gulfport, MS 39501 (228) 822-3134 FAX (228) 822-3132	TN, KY, MS, AL, Cinncinnati, OH	Argentina
ATLANTA, GA		
CHARLES OLSEN (E)	GA, VA	
CESAR CALDERON (P)	AL, GA, KY, MS, TN, VA	
USDA-APHIS-PPQ Atlanta Perishables Bldg. 1270 Woolman Place Atlanta, GA 30354 (404) 564-2165 (E) (404) 564-2142 (P) FAX: (404) 564-2316		

WESTERN RESIGN	I	
WESTERN REGION		
DALLAS/FT. WORTH, TX	-	
RICHARD P. ELLIOTT (E)	Dallas, San Antonio, Austin	
USDA-APHIS-PPQ		
P.O. Box 610063		
Dallas/Forth Worth Airport, TX		
75261		
(972) 574-2344		
Fax (972) 574-2344		
LOO INDICO TY DI ANT INODE	OTION OTATION	
,	CTION STATION	
DAVID MCCOY (E)	Brownsville, Los Indios,	
	Harlingen, Hidalgo, Progresso,	
	Pharr, Roma, Rio Grande City	
DUSTIN R. GRANT (P) (B)	Brownsville, Los Indios,	
USDA-APHIS-PPQ	Harlingen, Hidalgo, Progresso,	
Plant Inspection Station	Roma, Pharr, Rio Grande City	
P.O. Box 399		
100 Los Indios Blvd.		
Los Indios, TX 78567		
(956) 399-2085, 2086		
FAX: (956) 399-4001		
EL PASO, TX		
FRANKLIN DAVIS (E)	El Paso, Presido, Fabens, Santa Teresa, NM	
HARALD GRIEB (P)	El Paso, Presido, Fabens, Santa	
	Teresa, NM	
USDA-APHIS-PPQ		
Cordova Border Station		
Rm. 104-D		
3600 East Paisano		
El Paso, TX 79905		
(915) 872-4204		
FAX: (915) 313-9644		
LAREDO, TX		
DONALD J. PROVENCHER (E)	Laredo, Eagle Pass, Del Rio	
WILLIS E. GENTRY (E)	Laredo, Eagle Pass, Del Rio	
BILL GRAVES (P)		
USDA-APHIS-PPQ		
120 San Francisco		
Bridge II Complex		
Bldg. 5, Room 505		
Laredo, TX 78040		
(956) 726-2225		
Donald x25, Willis x26,		
·		

Bill x27 Fax (956) 726-2322									
NEW ORLEANS, LA PLANT INSPECTION STATION									
ERIC WHITE (E)	NB, KS, IA, MO, AR, LA, OK, ND, SD								
TONY DI VITTORIO (P)	NB, KS, IA, MO, AR, LA, OK, ND, SD and Dallas, Austin, San Antonio								
USDA-APHIS-PPQ P.O. Box 20114 900 East Airline Highway									
Service Road A Kenner, LA 700063 (504) 464-8863, 464-0430									
FAX: (504) 465-0968									
HOUSTON, TX PLANT INSPECTION	L STATION								
ERIC MCDONALD (E) NATIONAL									
ACAROLOGY SPECIALIST	Houston, Galveston, Port Arthur, Corpus Christi								
MARK SEGALL (E)	Houston, Galveston, Port Arthur, Corpus Christi								
NORMA DIAZ (B)	TX, NB, KS, IA, MO, AR, LA, OK, ND, SD								
MARIA PEREZ (P)	Houston, Galveston, Port Arthur, Corpus Christi								
USDA-APHIS-PPQ Plant Inspection Station 19581 Lee Road Houston, TX 77032 (281) 230-7204 FAX: (281) 230-7203									
NOGALES, AZ PLANT INSPE	CTION STATION								
GERALD D. EHNI (E)	AZ, NM								
MICHAEL PETRILLO (P)	AZ, NM								
USDA-APHIS-PPQ 9 North Grand Avenue Room 120									
Nogales, AZ 85621 (520) 287-6463									
FAX: (520) 397-0138									
LOS ANGELES PLANT INSPE	CTION STATION								
GREG BARTMAN (E)	Los Angeles, Las Vegas, Port Hueneme	Ontario, Canada, New Zealand							
BERTRAM LINDSEY (E)	Los Angeles, Las Vegas, Port Hueneme	Ontario, Canada, New Zealand							
NABIL ARMANIOUS (E)	Los Angeles, Las Vegas, Port Hueneme	Ontario, Canada, New Zealand							
ANDY LEE (B)	Los Angeles, Las Vegas, Port	Ontario, Canada							

	Hueneme			
JAMAL AL-HENAID (B)	Los Angeles, Las Vegas, Port	Ontario, Canada		
,	Hueneme	,		
MUSA ABDELSHIFE (P)	Los Angeles, Las Vegas, Port	Ontario, Canada,		
	Hueneme	New Zealand,		
		Philippines		
TESFAYE TEDLA (P)	Los Angeles, Las Vegas, Port	Ontario, Canada,		
, ,	Hueneme	New Zealand,		
		Phillippines		
USDA-APHIS-PPQ				
11840 South La Cienega Blvd.				
Hawthorn, CA 90250				
(310)725-1923				
FAX: (310) 725-1922				
x218 (pathologist/nematologist)				
x213 (botanist)				
x216 (entomologist) [extension to				
phone #]				
LONG BEACH, CA				
LIANA MALLER (E)		Phillipines		
USDA-APHIS-PPQ		ļ		
11 Golden Shore #200				
Long Beach, CA 90802				
(562) 628-8980				
FAX: (562) 499-6062				
SAN FRANCISCO, CA PLANT	INSPECTION STATION			
PHIL JOHNSON (E)	San Francisco, Travis AFB,	Japan, Korea		
	Reno, San Jose, Port of Oakland	, ,		
JOHN DOOLEY (E)	San Francisco, Travis AFB,			
HOMOPTERA SPÉCIALIST	Reno, San Jose, Port of Oakland			
FENGRU ZHANG (P)	San Francisco, Travis AFB,	Japan, Korea		
	Reno, San Jose, Port of Oakland	, ,		
TIM TORBETT (B)	Except 10 southernmost counties			
WESTERN CITIES SPECIALIST	·			
USDA-APHIS-PPQ				
Plant Inspection Station				
389 Oyster Pointer Blvd.,				
Suite 2				
South San Francisco, CA 94080				
(650) 876-9093				
FAX: (650) 876-9008				
SAN DIEGO, CA PLANT INSPE	CTION STATION			
CAIN GAONA (E)	San Diego, Calexico	Australia		
VICKIE BREWSTER (P)	San Diego, Calexico			
USDA-APHIS-PPQ				
	<u> </u>	ļ		

	T	
Plant Inspection Station		
9777 Via De La Amistad		
Room 140		
San Diego, CA 92154		
(619) 661-3316		
FAX: (619) 661-3047		
HONOLULU, HI PLANT INSPE	CTION STATION	
THOMAS WATANABE (E)	HI and Guam	
REYNOLD I. ITO (E)	HI and Guam	
Vacant (P)	HI and Guam	
KEN CHING (B)	HI and Guam	
USDA-APHIS-PPQ	The and Gaani	
Honolulu Int'l Airport		
300 Rodgers Blvd. #58		
Honolulu, HI 96819-1897		
(808) 861-8494		
FAX: (808) 861-8500		
1 AX. (000) 801-0300		
CEATTLE MA DLANT INCDE	CTION STATION	
	CCTION STATION	Vanaguuar Canada
PATRICK MARQUEZ (E)	AK, CO, ID, OR, MT, UT. WA.	Vancouver, Canada
	WY	
GAYLE VAN de KERCKHOVE (P)	AK, CO, ID, MT, UT, WA, WY	
MARGARET SMITHER-KOPPERL	AK, CO, ID, OR, MT, UT, WA,	
(B)	WY	
USDA-APHIS-PPQ		
Plant Inspection Station		
835 S. 192 nd Street, Suite 1600		
Seatac, WA 98148-2394		
(206) 878-6600		
FAX: (206) 878-8043		
PORTLAND, OR		
KEN BALL (P)	OR	
USDA-APHIS-PPQ		
6135 NE 80th Avenue, Suite A-5		
Portland, OR 97218		
(503) 326-2814		
FAX: (503)326-2969 or		
(503) 326-5899		
BLAINE		
WILLIAM H. CARLSON	Blaine	
USDA, APHIS, PPQ	2.5	
100 Peace Portal Drive, Room 222		
Peace Arch Border Station		
Blaine, WA 98230		
(360) 332-1766		
FAX (360) 332-1395		
1707 (000) 002-1000		

OTHER CONTACTS

National Identification Services (N.I.S.)

Joe Cavey

301-734-8547, 8896 and 301-734-3621

FAX 301-734-4300

USDA, APHIS, PPQ, NIS

4700 River Road, unit 133

Riverdale, MD 20737

Hawaii Dept of Agriculture:

Bernarr Kumashiro (Entomologist)

808-973-9534 bernarr_r_kumashiro@exec.state.hi.us@i@gw

Ronald Heu (Survey Entomologist)

808-973-9528 ron a heu@exec.state.hi.us@i@gw

Hawaii State Dept of Agriculture

1428 South King Street

Honolulu, Hi 96814

Darcy Oishi (Plant Quarantine Entomologist)

808-832-0581

Hawaii State Dept of Agriculture

1849 Auiki Street

Honolulu, Hawaii 96819

DOMESTIC IDENTIFIERS

Eastern Region:

Julietta Barmbila (E)

USDA, APHIS, PPQ

1911 SW 34th Street

Gainesville, FL 32608

(352) 372-3505 x 438

FAX (352) 494-5841

Western Region:

Craig A. Webb (P)

USDA, APHIS, PPQ

Department of Plant Pathology, Kansas University

4024 Throckmorton Plant Sciences

Manhattan, KS 66506

(785) 532-1349

FAX 785) 633-9117

REFERENCE MATERIALS

Forest Pest Control

Douce, G.K., Moorhead, D.J., and Bargeron, C.T.. Forest Pest Control. The University of Georgia, College of Agricultural and Environmental Sciences, Special Bulletin 16, Revised January 2002.

The Bugwood Network:

http://www.bugwood.org/pestcontrol/pat.pdf

http://www.forestpests.org/

Insect Images:

http://www.forestryimages.org/

FORMS FOR REPRODUCTION

Interview Form Inspection Form Trap Card

Asian Longhorned Beetle/Woodborer/Bark Beetle Multiple Purpose Reporting Form Establishment Interview Recording Form							
Inspector:	Date:						
Establishment Name and Address:	Initial Contact Person:						
	Phone Number:						
Type of Business:							
Please include brief description of the types of ite	ms:						
Wood Products Landfill, Wood Mulching Pallet, crate recycle Tools/Machinery Raw Materials Construction Electronics Imports, Miscellaneous Consumer Goods Manufactured Other							
Cargo Inspected (list):	Country(ies) of Origin:						

NATIONAL EXOTIC WOORDBORER/BARK BEETLE SURVEY 2004, Updated : November 5, 2003

	OR PEST SURVE ETE THE FOLLO		D,					
_	d Beetle/Woodbor		pection Recording	ı Form				
If inspection was any details of cor	conducted, what radition of wood, no PM do you receive	naterials on site w te of any signs of	ere inspected? Pl		rovic	le		
Were specimens	found?				Y	N		
Were specimens	forwarded?				Υ	N		
If yes, to whom?								
On what date?								
Are windows or a	ny other light sour	ces that may attra	ct insects present	?	Υ	N		
Are host trees, or	Are host trees, or potential host trees, on or near property: Y N							
If yes, complete t	able, below:							
Host Tree/Shrub Potential host	Size of Host Approximate Distance Sign of Insect Damage							

NATIONAL EXOTIC WOOD BORER AND BARK BEETLE SURVEY TRAP CARD														
Change lures at least every 2-3 ,months, tri-lure may need to be changed more														
frequently; add additional insect kill strip every 2 months														
GPS ((if availal	ole):											*	
Name. Address and Phone					SITE D	IAGRA	M							
Numb		o ana i	1101	110										
TAGITIDO														
	ct Name	and P	hon											
Trap	• •													
Set D														
	Light (B)													
_	ren #_Fi	unnel 1	rap											
(L#)													
Lure														
Set Date														
	ethanol (
	-pinene (
	Lure (3)													
Other	(specify)												
	T						T		T		_	_		
Date	Initials	Trap	Е	Α	3	Other	Date	Initials	Trap	Е	Α	3	Other	TOTAL
														DAYS

When completed, this card should be forwarded to the SPHD and to the local US Forest Service RapDet coordinator.

SELECTED REFERENCES

Amman GD, Cole WE, 1983. Mountain pine beetle dynamics in lodgepole pine forests. Part II: Population dynamics. General Technical Report, Intermountain Forest and Range Experiment Station, USDA Forest Service, No. INT-145, v + 59 pp.; 2 col. pl.; 5 pp.

Anderson WC, Guldin RW, Vasievich JM, 1987. Assessing risk to plantation investments from insect attacks. Research-Paper -Southern-Forest-Experiment-Station,-USDA-Forest-Service. 1987, No. SO-231, 6 pp.

Arguedas Gamboa M, Scorza Reggio F, 1991. Observations on the biology of Scolytodes alni Wood (Coleoptera: Scolytidae) alder (Alnus acuminata) bark beetle. Manejo-Integrado-de-Plagas. 1991, No. 20-21, 23-25.

Barclay HJ, Safranyik L, Linton D, 1998. Trapping mountain pine beetles Dendroctonus ponderosae (Coleoptera: Scolytidae) using pheromone-baited traps: effects of trapping distance. Journal-of-the-Entomological-Society-of-British-Columbia. 1998, 95: 25-31.

Belanger RP, Hedden RL, Lennartz MR, 1988. Potential impact of the southern pine beetle on red-cockaded woodpecker colonies in the Georgia Piedmont. Southern-Journal-of-Applied-Forestry. 1988, 12: 3, 194-199.

Berisford CW, Brady UE, Fatzinger CW, Ebel BH, 1986. Evaluation of a repellent for prevention of attacks by three species of southern pine bark beetles (Coleoptera: Scolytidae). Journal-of-Entomological-Science. 1986, 21: 4, 316-318.

Berisford CW, Dalusky MJ, Bush PB, Taylor JW Jr, Berisford YC, 1991. Efficacy, persistence, ground deposition, and human exposure of polymer-encapsulated lindane and chlorpyrifos used for control of the southern pine beetle. Phytoprotection. 1991, 72: 1, 15-20.

Berisford CW, Payne TL, Berisford YC, 1990. Geographical variation in response of southern pine beetle (Coleoptera: Scolytidae) to aggregating pheromones in laboratory bioassays. Environmental-Entomology. 1990, 19: 6, 1671-1674.

Berrios C, Menendez JM, Rodriguez M, 1987. Presence of lps on new species of pines in the north of Matanzas province. Revista-Forestal-Baracoa. 1987, 17: 2, 113-115.

Berti Filho E, 1979. Coleoptera of forestry importance. 1. Scolytidae. [Coleopteros de importancia florestal: 1 - Scolytidae.] IPEF, recd. 1981, No. 19, 39-43.

Byers JA, Zhang QingHe, Schlyter F, Birgersson G, Zhang QH, 1998. Volatiles from nonhost birch trees inhibit pheromone response in spruce bark beetles. Naturwissenschaften. 1998, 85: 11, 557-561.

Cameron RS, DeBarr GL, 1989. Responses of Dioryctria clarioralis, D. disclusa and D. merkeli to pheromone baits in Georgia and Texas. Proceedings of the 3rd Cone and Seed Insects Working Party Conference, held in Victoria, British Columbia, Canada, on 26-30 June 1988. 1989, 174-180.

Cook SP, Hain FP, 1988. Toxicity of host monoterpenes to Dendroctonus frontalis and Ips calligraphus (Coleoptera: Scolytidae). Journal-of-Entomological-Science. 1988, 23: 3, 287-292.

Cook SP, Hain FP, 1992. The influence of self-marking with fluorescent powders on adult bark beetles (Coleoptera: Scolytidae). Journal-of-Entomological-Science. 1992, 27: 3, 269-279.

Cook SP, Hain FP, Nappen PB, 1990. Inability to rear bark beetles (Coleoptera: Scolytidae) on tissue-cultured host pine callus. Journal-of-Entomological-Science. 1990, 25: 1.

Craighead FC, 1950. Insect enemies of eastern [U.S.] forests. Misc. Publ. U.S. Dep. Agric. 1950. No. 657 pp. 679.

DeAngelis JD, Nebeker TE, Hodges JD, 1986. Influence of tree age and growth rate on the radial resin duct system in loblolly pine (Pinus taeda). Canadian-Journal-of-Botany. 1986, 64: 5, 1046-1049.

Dunn JP, Lorio PL Jr, 1992. Effects of bark girdling on carbohydrate supply and resistance of loblolly pine to southern pine beetle (Dendroctonus frontalis Zimm.) attack. Forest-Ecology-and-Management. 1992, 50: 3-4, 317-330.

Duelli P, Zahradnik P, Knizek M, Kalinova B, 1997. Migration in spruce bark beetles (Ips typographus L.) and the efficiency of pheromone traps. Journal-of-Applied-Entomology. 1997, 121: 6, 297-303.

Fee DJ, Putwain PD, Walmsley TJ, 1996. The establishment of naturalistic woodland plant communities on colliery spoil. Vegetation management in forestry, amenity and conservation areas: managing for multiple objectives, 19 and 20 March 1996, University of York, York, UK. Aspects-of-Applied-Biology. 1996, No. 44, 351-356.

Ferrell GT, 1978. Moisture stress threshold of susceptibility to fir engraver beetles in pole-size white firs. Forest Science, 24(1):85-92; 3 fig.

Ferrell GT, Smith RS Jr, 1976. Indicators of Fomes annosus root decay and bark beetle susceptibility in sapling White Fir. Forest Science, 22(3):365-369.

Fielding NJ, Evans HF, Williams JM, Evans B, 1991. Distribution and spread of the great European spruce bark beetle, Dendroctonus micans, in Britain - 1982 to 1989. Forestry Oxford, 64(4):345-358.

Flamm RO, Coulson RN, Beckley P, Pulley PE, Wagner TL, 1989. Maintenance of a phloem-inhabiting guild. Environmental-Entomology. 1989, 18: 3, 381-387.

Flamm RO, Pulley PE, Coulson RN, 1993. Colonization of disturbed trees by the southern pine bark beetle guild (Coleoptera: Scolytidae). Environmental-Entomology. 1993, 22: 1, 62-70.

Garraway E, 1986. The biology of Ips calligraphus and Ips grandicollis (Coleoptera: Scolytidae) in Jamaica. Canadian Entomologist, 118(2):113-121; 2 fig.

Grodzki W, 1998. Field trial on the use of pheromone traps in the monitoring of the double-spined bark beetle lps duplicatus C.R. Sahlb. (Col.: Scolytidae) populations. Prace-Instytutu-Badawczego-Lesnictwa. 1998, No. 843-851, 95-109; Prace No. 846.

Groot P de, DeBarr GL, de Groot P, 1998. Factors affecting capture of the white pine cone beetle, Conophthorus coniperda (Schwarz) (Col., Scolytidae) in pheromone traps. Journal-of-Applied-Entomology. 1998, 122: 6, 281-286.

Groot P de, MacDonald LM, de Groot P, 1999. Green leaf volatiles inhibit response of red pine cone beetle Conophthorus resinosae (Coleoptera: Scolvtidae) to a sex pheromone. Naturwissenschaften. 1999, 86: 2, 81-85.

Haack, R.A. 2002. Intercepted Bark and Wood-Boring Insects in the United States:1985-2000. Newsltr. Mich. Entom. Soc.. Sept.,V.47(3&4).

Jakus R, 1998. A method for the protection of spruce stands against Ips typographus by the use of barriers of pheromone traps in north-eastern Slovakia. Anzeiger-fur-Schadlingskunde,-Pflanzenschutz,-Umweltschutz. 1998, 71: 8, 152-158.

Kegley S, 1998. Using pheromone traps to protect pine stands from pine engraver (Ips pini (Say)) infestation. Forest-Health-Protection-Report -Northern-Region,-USDA-Forest-Service. 1998, No. 98-3, 3 pp.

Lakatos F, 1997. Applicability of pheromone baited traps in forest practice. Novenyvedelem. 1997, 33: 4, 165-172.

Lanier GN, Hendrichs JP, Flores JE, 1988. Biosystematics of the Dendroctonus frontalis (Coleoptera: Scolytidae) complex. Annals-of-the-Entomological-Society-of-America. 1988, 81: 3, 403-418.

Lanier GN, Teale SA, Pajares JA, 1991. Biosystematics of the genus Ips (Coleoptera: Scolytidae) in North America: review of the Ips calligraphus group. Canadian-Entomologist. 1991, 123: 5, 1103-1124.

Lemperiere G, Bailley D, 1986. Comments on the outbreaks of spruce bark beetle in Limousin. [Limousin: observation sur les manifestations du dendroctone de l'epicea.] Forets de France, No. 290, 18-22.

Lovelady CN, Pulley PE, Coulson RN, Flamm RO, 1991. Relation of lightning to herbivory by the southern pine bark beetle guild (Coleoptera: Scolytidae). Environmental-Entomology. 1991, 20: 5, 1279-1284.

Lyytikainen Saarenmaa P, Anderbrant O, Lofqvist J, Hedenstrom E, Hogberg HE, 1999. Monitoring European pine sawfly population densities with pheromone traps in young pine plantations. Forest-Ecology-and-Management. 1999, 124: 2-3, 113-121.

Macias Samano JE, Borden JH, Pierce HD Jr, Gries R, Gries G, 1997. Aggregation pheromone of Pityokteines elegans. Journal-of-Chemical-Ecology. 1997, 23: 5, 1333-1347.

McPheron LJ, Seybold SJ, Storer AJ, Wood DL, Ohtsuka T, Kubo I, 1997. Effects of enantiomeric blend of verbenone on response of lps paraconfusus to naturally produced aggregation pheromone in the laboratory. Journal-of-Chemical-Ecology. 1997, 23: 12, 2825-2839.

Niu MD, Lu N, Zhao MG (ed), Shi JL (ed), Pan HY (ed), Wang YY, 1992. Brief report on the diffusion and damage and control of Tomicus piniperda L. Collection-of-achievements-on-the-technique-cooperation-project-of-P.-R.-China-and-F.-R.-Germany. 1992, 160-164.

Nord JC, Hastings FL, Jones AS, 1990. Field tests of pine oil as a repellent for southern pine bark beetles. Research-Note -Southeastern-Forest-Experiment-Station,-USDA-Forest-Service. 1990, No. SE-355, 8 pp.

Ohmart CP, 1982. Destructive insects of native and planted Pinus radiata in California, and their relevance to Australian forestry. Australian Forest Research, 12(2):151-161.

Paine TD, Stephen FM, 1987. Fungi associated with the southern pine beetle: avoidance of induced defense response in loblolly pine. Oecologia. 1987, 74: 3, 377-379.

Paine TD, Stephen FM, Cates RG, 1988. Phenology of an induced response in loblolly pine following inoculation of fungi associated with the southern pine beetle. Canadian-Journal-of-Forest-Research. 1988, 18: 12, 1556-1562.

Paine TD, Stephen FM, Cates RG, 1993. Within- and among-tree variation of the induced response of loblolly pine to a fungus associated with Dendroctonus frontalis Zimmermann (Coleoptera: Scolytidae) and sterile wounding. Canadian-Entomologist. 1993, 125: 1, 65-71.

Payne TL, Billings RF, 1989. Evaluation of (S)-verbenone applications for suppressing southern pine beetle (Coleoptera: Scolytidae) infestations. Journal-of-Economic-Entomology. 1989, 82: 6, 1702-1708.

Riley MA, Goyer RA, 1988. Seasonal abundance of beneficial insects and Ips spp. engraver beetles (Coleoptera: Scolytidae) in felled loblolly and slash pines in Louisiana. Journal-of-Entomological-Science. 1988, 23: 4, 357-365.

Ross DW, Daterman GE, 1997. Using pheromone-baited traps to control the amount and distribution of tree mortality during outbreaks of the Douglas-fir beetle. Forest-Science. 1997, 43: 1, 65-70.

Ross DW, Gibson KE, Thier RW, Munson AS, 1996. Optimal dose of an antiaggregation pheromone (3-methylcyclohex-2-en-1-one) for protecting live Douglas-fir from attack by Dendroctonus pseudotsugae (Coleoptera: Scolytidae). Journal-of-Economic-Entomology. 1996, 89: 5, 1204-1207.

Safranyik L, Shore TL, Linton DA, 1998. Effects of baiting lodgepole pines naturally attacked by the mountain pine beetle with lps pini (Coleoptera: Scolytidae) pheromone on mountain pine beetle brood production. Journal-of-the-Entomological-Society-of-British-Columbia. 1998, 95: 95-97.

Savoie A, Borden JH, Pierce HD Jr, Gries R, Gries G, 1998. Aggregation pheromone of Pityogenes knechteli and semiochemical-based interactions with three other bark beetles. Journal-of-Chemical-Ecology. 1998, 24: 2, 321-337.

Scholz D, Tchabi A, Markham RH, Poehling HM, Borgemeister C, 1998. Factors affecting pheromone production and behavioral responses by Prostephanus truncatus (Coleoptera: Bostrichidae). Annals-of-the-Entomological-Society-of-America. 1998, 91: 6, 872-878.

Serez M, 1987. Use of the aggregation pheromone preparation 'Ipslure' against the Mediterranean pine bark-beetle Ips (Orthotomicus) erosus (Woll.) (Col., Scolytidae). [Verwendung des Aggregationspheromon-Praparats 'Ipslure' gegen den mediterranen Kiefernborkenkafer, Ips (Orthotomicus) erosus (Woll.) (Col.,

Scolytidae).] Anzeiger fur Schadlingskunde, Pflanzenschutz, Umweltschutz, 60(5):94-95.

Svestka M, Wiesner CJ, 1997. Development and use of pheromone dispenser in forest protection against Ips acuminatus. Zpravy-Lesnickeho-Vyzkumu. 1997, 42: 2, 23-25.

Targamadze KM, Shavliashvili IA, Mukhashavria AL, Murusidze BV, Zedginidze AA, 1975. Determining the economic effectiveness of forest pest (European spruce beetle) control expenditure. VIII International Plant Protection Congress, Moscow, 1975. Volume II. Papers at sessions I ... II ... IV .., 23-27.

Taylor AD, Hayes JL, Roton L, Moser JC, 1992. A phloem sandwich allowing attack and colonization by bark beetles (Coleoptera: Scolytidae) and associates. Journal-of-Entomological-Science. 1992, 27: 4, 311-316.

Thistle H, Shea P, Holsten E, Quilici D, 1999. Pheromone dispersion in a canopy trunk space analysis of plume data. ASAE-CSAE-SCGR Annual International Meeting, Toronto, Ontario, Canada, 18-21 July, 1999. 1999, 14 pp.; ASAE Paper No. 991013.

Thistle HW, Shea P, Holsten E, Quilici D, 1998. Pheromone dispersion in the canopy trunk space. Brighton Crop Protection Conference: Pests & Diseases - 1998: Volume 2: Proceedings of an International Conference, Brighton, UK, 16-19 November 1998. 1998, 669-674.

Tillman JA, Holbrook GL, Dallara PL, Schal C, Wood DL, Blomquist GJ, Seybold SJ, 1998. Endocrine regulation of de novo aggregation pheromone biosynthesis in the pine engraver, Ips pini (Say) (Coleoptera: Scolytidae). Insect-Biochemistry-and-Molecular-Biology. 1998, 28: 9, 705-715.

United States.

http://www.aphis.usda.gov/newsroom/hot_issues/alb/swpm/china/swpm-to-china.html. USDA APHIS PPQ 1998. Solid Wood Packing Material From China: Initial Pest risk Assessment on Certain Woodborer Beetles Known toBe Associated With Cargo Shipments: Asian Longhorned Beetle (Anoplophora glabripennis), Ceresium, Monochamus and Hesperophanes.

USDA APHIS PPQ 2000. Pest Risk Assessment for Importation of Solid Wood Packing Materials into the USDA APHIS PPQ 2001. Pest Risk Assessment on Certain Woodborer Beetles Known to Be Associated With Artificially Dwarfed Plants (ADP): Citrus Longhorned Beetle (CLB), (Anoplophora chinensis), The White Spotted Longhorned Beetle (WSLB), (Anoplophora malasiaca), and Chlorophorus diadema.

Vaupel O von, Zimmermann G, Von Vaupel O, 1996. Preliminary trials on the combination of pheromone traps with the entomopathogenic fungus Beauveria bassiana (Bals.) Vuill. against the bark beetle species Ips typographus L. (Col., Scolytidae). Anzeiger-fur-Schadlingskunde,-Pflanzenschutz,-Umweltschutz. 1996, 69: 8, 175-179.

Waters WE, Stark RW, Wood DL, Waters WE (ed), Stark RW (ed), Wood DL, 1985. The pine-bark beetle ecosystem: a pest management challenge. Integrated-pest-management-in-pine-bark-beetle-ecosystems. 1985, 1-48; 4 fig.

Zhao BoGuang, Jing ZhiGao, Wang KeShan, Li YaoSan, Song GongDe, Zhao BG, Jing ZG, Wang KS, Li YS, Song GD, 1996. Field tests of the feasibility of sex pheromone plus virus dispenser technique. Scientia-Silvae-Sinicae. 1996, 32: 4, 348-353.