United States Department of Agriculture

# New Pest Response Guidelines

Marketing and Regulatory Programs

Animal and Plant Health Inspection Service

## Cooperating State Departments of Agriculture

February 24, 2005

## Spodoptera



## **New Pest Response Guidelines**

**Spodoptera** 

February 25, 2005

*New Pest Response Guidelines: Spodoptera* was revised and prepared by Susan E. Ellis, USDA APHIS PPQ PDMP and edited by Patricia S. Michalak, USDA APHIS PPQ Manuals Unit.

Site this report as follows: Ellis, S. E. 2004. *New Pest Response Guidelines: Spodoptera*. USDA/APHIS/PPQ/PDMP. http://www.aphis.usda.gov/ppq/manuals/

Samble

Richard L. Dunkle, Deputy Administrator USDA/APHIS/PPQ

USDA/APHIS/PPQ Pest Detection and Management Programs Planning and Preparedness Joel Floyd, Director 4700 River Road Unit 137 Riverdale, MD 20737 Telephone: 310/734-4396 Joel.P.Floyd@aphis.usda.gov

Cover image: *Spodoptera* spp. Image courtesy of Department for Environment, Food and Rural Affairs, UK

## Credits

*New Pest Response Guidelines Noctuidae: Spodoptera* was revised and prepared by Susan E. Ellis, PPQ/PDMP and edited by Patricia S. Michalak, PPQ/PDMP.

Site this report as follows: Ellis, S. E. 2004. *New Pest Response Guidelines: Noctuidae: Spodoptera* USDA APHIS PPQ PDMP. (http://www.aphis.usda.gov/ppq/manuals/)

Jeffrey N. L. Stibick, Ph.D., researched and prepared the original Action Plan for exotic spodoptera. Dr. Stibick acknowledges the following persons for their assistance in creating the Action Plan for exotic spodoptera, on which this document is based:

Alvin Ashorn Texas Department of Agriculture P.O. Box 12847, Capital Station Austin, Texas 78711

Don Henry California Department of Food and Agriculture 1220 N. Street A-350 Sacramento, California 95814

Johnny L. Bernhardt, Ph.D. Rice Research and Extension CTR University of Arkansas P.O. Box 351 Stuttgart, Arkansas 72160 Nick Poscano, Ph.D. Department of Entomology University of California Riverside, California 92521

H. T. Dulmage, Ph.D. Cotton Insects Research, USDA Agricultural Research Service P.O. Box 1033 Brownsville, Texas 78520

Milton C. Holmes PPQ, APHIS, USDA Federal Building, Rm 643 6505 Belcrest Road Hyattsville, Maryland 20782

Frank Carter, Ph.D. Cotton, Incorporated P.O. Box 30067 Raleigh, North Carolina 27622 Ms. Ellis acknowledges the following individuals for their assistance:

Robert C. Venette, Ph.D. Department of Entomology University of Minnesota St. Paul, MN 55108

Erica E. Davis Department of Entomology University of Minnesota St. Paul, MN 55108

Steven C. Passoa, Ph.D. USDA/APHIS/PPQ Ohio Department of Agriculture 8995 East Main Street Building 3, Room 109 Reynoldsburg, OH 43068

David R. Lance, Ph.D. USDA/APHIS/PPQ/ CPHST Pest Survey Detection and Exclusion Laboratory Building 1398 Otis ANG, MA 02542

William J. Grefenstette USDA/APHIS/PPQ National Coordinator, Boll Weevil Eradication 4700 Riverdale Road Riverdale, MD 20737

Susan J. O'Toole USDA/APHIS/PPQ Environmental Services 4700 River Road Riverdale, MD 20737

Ronald G. Berger USDA/APHIS/PPQ Environmental Services 4700 River Road Riverdale, MD 20737

Special thanks and acknowledgements for photographic material are due:

Patrick R. Marquez USDA/APHIS/PPQ Entomology Identifier Seatac International Airport 16215 Air Cargo Road, Ste 112 Seattle, WA 98158

## **Table of Contents**

Credits	i
Table of Contents	. ii
Chapter 1. Introduction Purpose Pest status Disclaimers and document comprehension Contacts Initiating an emergency pest response program Program safety Support for program decision making	1 1 1 2 3
Chapter 2. Pest Information Classification History and distribution Ecological range Potential range Economic impact and host range Damage Biology Life cycle Development Behavior	5 7 7 7 9 10 11
Chapter 3. Identification Introduction Authorities Pre-identification Microscopic identification Similar species Collection, rearing and preparation of specimens Pertinent references	13 13 13 16 16 16
Chapter 4. Survey Procedures. Introduction Traceback investigation Visual inspection of plants Sweep-net sampling Trapping. Soil survey Orientation of survey personnel Survey records.	19 21 22 23 23 26 26
Chapter 5. Regulatory Procedures. Instructions to officers. Issuing an emergency action notification. Regulated articles. Quarantine actions. Regulated establishments. Use of pesticides	28 28 28 28 29 29 29

Principal activities	
Removing quarantines Regulatory personnel	
Regulatory records	
Chapter 6. Control	
Introduction	
Defining the treatment area	
Treatment options Sanitation and destruction of hosts	
Application of recommended insecticides	
Application of other cultural controls	
Application of biological controls	
Sterile insect technique	
Orientation of control personnel	
Records	
Monitoring	. 39
Chapter 7. Environmental Concerns	11
Introduction	. <del>-</del> - 1 
Disclaimer	
Chapter 8. Pathways	
Introduction	
Countries of origin Destinations	
Chapter 9. Definitions	.44
Chapter 10. Resources	.48
Beneficial organisms	
Pest management supplies	.48
USDA/APHIS/Environmental Services and Monitoring	.49
Other	. 50
Chapter 11. References	.51
Appendix A. Hosts of spodoptera	.64
Appendix B. Field guide	.13

## **Chapter 1. Introduction**

#### **Purpose**

Use *New Pest Response Guidelines: Spodoptera* as a guide when designing a program to detect, monitor, control, contain, or eradicate an infestation of spodoptera. If the pest is detected in the U.S., PPQ personnel and state cooperators will produce a site-specific Action Plan based on this document. We hope that state personnel and others concerned with developing local survey or control programs for this pest may find this document useful.

PPQ develops each *New Pest Response Guidelines* through discussion, consultation, or agreement with staff at Animal and Plant Health Inspection Service (APHIS), Agricultural Research Service (ARS), and with university advisors.

#### Pest status

The species reported are pests or show promise of being pests. Most species are polyphagous and may utilize new hosts in a new environment. For that reason, unrecognized species could also prove to be pests, especially if established in a new environment.

#### **Disclaimers and document comprehension**

This document provides a foundation to assist further work. Some key articles were not available at the time of writing, and not all specialists and members of the research community were consulted for their advice. For the most current information on this pest, consult with agricultural experts. Conduct your own literature search. Search websites frequently, since material is updated periodically.

#### Commercial suppliers or products

References to commercial suppliers or products should not be construed as an endorsement of the company or product by the U.S. Department of Agriculture.

#### Contacts

When an emergency program for this pest has been implemented, its success depends on the cooperation, assistance, and understanding of other involved

groups. The appropriate liaison and information officers should distribute news of program progress and developments to interested groups, including:

- Other federal, state, county, and municipal agricultural officials
- Grower groups (such as specific commodity or industry groups)
- Commercial interests
- Academic entities with agricultural interests
- Land-grant universities with Cooperative Extension Services
- State and local law enforcement officials
- Public health agencies
- Foreign agricultural interests
- National, state and local news media, and
- The public

#### Initiating an emergency pest response program

An emergency pest response program or incident response consists of detection and delimitation, and may be followed by programs in regulation, containment, eradication and/or control.

If a newly detected exotic or imminent pest threat does not have a current New Pest Response Guidelines document for reference, the New Pest Advisory Group (NPAG) evaluates the pest. After assessing the risk to U.S. plant health and consulting with experts and regulatory personnel, NPAG makes a recommendation to PPQ management for a course of action.

Follow this sequence when initiating an emergency pest response program:

- 1. A new or reintroduced pest is discovered and reported.
- 2. The pest is examined and pre-identified by regional or area identifier (see <u>chapter 3</u>).
- 3. Pest identity is confirmed by national taxonomic authority (see <u>chapter 3</u>).
- 4. New Pest Response Guidelines are consulted or NPAG is assembled to evaluate the pest.
- 5. Depending on the urgency, official notifications are made to the National Plant Board, cooperators, or trading partners.
- A delimiting survey is conducted at site of detection (see <u>chapter</u> <u>4</u>).
- 7. An Incident Assessment Team may be sent to evaluate the site.

- 8. A recommendation is made, based on the assessment of surveys, other data, and recommendations of the Incident Assessment Team and/or an NPAG, as follows (see <u>chapter 6</u> and <u>chapter 5</u>):
  - Take no action
  - Regulate the pest
  - Contain the pest
  - Suppress the pest
  - Eradicate the pest
- 9. State Departments of Agriculture are consulted.
- 10. If appropriate, a control strategy is selected.
- 11. A PPQ Deputy Administrator authorizes a response.
- 12. A command post is selected and the Incident Command System is implemented.
- 13. Further detection surveys are conducted (see chapter 4).
- 14. Field identification procedures are standardized (see chapter 3).
- 15. Data reporting is standardized.
- 16. Environmental assessments are completed as necessary.
- 17. Treatment is applied for required pest generational time (see <u>chapter 6</u>).
- 18. Environmental monitoring is conducted if appropriate.
- 19. Pest monitoring surveys are conducted to evaluate program success (see <u>chapter 4</u> and <u>chapter 6</u>).
- 20. Programs are designed for eradication, containment or long-term control of the pest (see <u>chapter 6</u>).

### **Program safety**

Safety of the public and the program personnel has priority in pre-program planning and training, and throughout operations. Safety officers and supervisors must enforce on-the-job safety procedures.

### Support for program decision making

The USDA/APHIS/PPQ Center for Plant Health, Science and Technology (http://www.cphst.org/) provides technical support to emergency pest response program directors concerning risk assessments, survey methods, control strategies, regulatory treatments, and other aspects of pest response programs.

## **Chapter 2. Pest Information**

## Classification

- Phylum: Arthropoda
- Class: Insecta
- Order: Lepidoptera
- Family: Noctuidae
- Genus: Spodoptera
- Previously known as: Xylomyges, Laphygma, Prodenia

## History and distribution

The genus *Spodoptera* includes 25 species and contains some of the most economically important insect pests of cultivated crops. Some species have cosmopolitan distribution. Some are widespread in Africa and South America, where most of the species are concentrated. Currently recognized species of economic importance are listed in Table 2.1.

#### Table 2.1. Economically important spodoptera.

Prevalent in the continental U.S.	
S. eridania (Stoll)	Southern armyworm
<i>S. exigua</i> (Hubner)	Beet armyworm
S. frugiperda (J. E. Smith)	Fall armyworm
S. ornithogalli (Guenee)	Yellowstriped armyworm
S. praefica (Grote)	Western yellowstriped armyworm
Absent from the U.S.	
S. exempta (Walker)	Nutgrass armyworm <sup>2</sup>
S. littoralis (Boisduval)	Egyptian cotton leafworm <sup>1</sup>
S. litura (Fabricus)	Rice cutworm <sup>2</sup>
S. mauritia (Boisduval)	Lawn armyworm <sup>2</sup>
<sup>1</sup> Not established in the U.S.	
<sup>2</sup> Established in Hawaii	

#### Spodoptera littoralis

Establishment of S. littoralis would have devastating consequences on the quantity and quality of food and fiber crops in the U.S. (Lightfield 1996; CABI/EPPO 1997). In the late 1930's, S. littoralis lowered yields of cotton by as much as 75% (USDA 1982).

According to CABI/EPPO (1997), this pest remains "one of the most destructive agricultural lepidopterous pests within its subtropical and tropical range. It can attack numerous economically important crops all the year round." S. littoralis is particularly problematic on vegetables, ornamentals, and leguminous forage in the Mediterranean (Inserra and Calabretta 1985, CABI/EPPO 1997) and on cotton in Egypt (Inserra and Calabretta 1985, CABI/EPPO 1997).

The economic consequences of establishment by S. littoralis would not be limited to its direct effects on production agriculture: S. littoralis could adversely affect access to foreign markets. The pest has guarantine status with the following organizations (CABI/EPPO 1997, EPPO 1999):

- European and Mediterranean Plant Protection Organization (EPPO) Caribbean Plant Protection Commission (CPPC)
- Organismo Internacional Regional de Sanidad Agropecuaria (OIRSA)
- North American Plant Protection Organization (NAPPO)

#### **Ecological range**

Many of the economically important exotic spodoptera are found in Africa and Asia (Table 2.2). Of the minor pests, S. pecten is found in Asia, S. ochrea is found in Peru, and S. marima occurs in Brazil. S. cilium and S. triturata are found in Africa.

Table 2.2. Current range of economically important exotic spodoptera.		
Species	Ecological range	
S. littoralis (Boisduval)	Africa, southern Europe, Near East	
S. exempta (Walker)	Africa, Australia, Hawaii	
S. litura (Fabricus)	Australia, Pacific Islands, Asia	
<i>S. mauritia</i> (Boisduval)	Madagascar, Saudi Arabia, Asia, Pacific Islands, Hawaii	

----~ . . . ..

#### **Potential range**

The potential U.S. range of most spodoptera may be limited to the west coast through the lower southwestern and southeastern U.S., reaching as far north as Maryland (Figures 2.1, 2.2). Migratory species may be capable of periodic spread into northern states and even Canada by late summer or early fall.



Figure 2.1. Predicted distribution of *Spodoptera littoralis* in the continental U.S. Southern Florida is enlarged for detail. Images courtesy of Venette and Davis (2003).

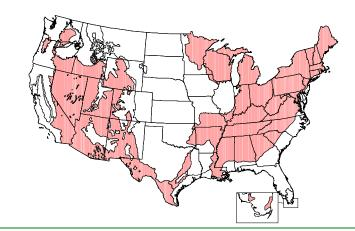


Figure 2.2. Predicted distribution of *Spodoptera litura* in the continental U.S. Southern Florida is enlarged for detail. Images courtesy of Venette and Davis (2003).

#### Economic impact and host range

Spodoptera are a potential threat to a wide variety of U.S. crops, including vegetable, field, oil, ornamental and fruit crops (Appendix A). Medicinal

plants on which leaves are important for essence can suffer great economic damage. On grapes, larvae skeletonize leaves or eat stalks and grapes. Grape vines may suffer so severely that development is retarded in the following year.

In deciduous orchards, larvae may cause severe damage to trees by feeding on leaves and terminal growing points. Young orchards suffer great damage. Larvae can completely defoliate ornamental plants and fruit trees in nurseries. If food is in short supply, large numbers of larvae may migrate *en masse* to new cropland. On pasture, some spodoptera prefer to feed on legumes over grasses.

#### Spodoptera exempta

*S. exempta* is limited to feeding on grasses in the families Gramineae and Cyperacease. Other grasses may prove to be hosts if *S. exempta* became established in North America.

#### Spodoptera littoralis

*S. littoralis* is a general feeder on hosts belonging to 44 families including crucifers, deciduous fruit trees, grasses, legumes, medicinal crops, ornamentals, and many vegetables. Eight families constitute more than 50 percent of the known hosts: Leguminosae, Solanaceae, Malvaceae, Moraceae, Compositae, Gramineae, Chenopodiaceae, and Cruciferae.

#### Spodoptera litura

*S. litura* is a general feeder on over 100 hosts, including crucifers, legumes, millets, deciduous fruit trees, and various ornamentals and vegetables.

#### Spodoptera mauritia

*S. mauritia* is limited to feeding on members of the families Gramineae, Cyperaceae, and Typhaceae. Other species may prove to be hosts in North America.

#### Spodoptera pectin

This species is restricted to feeding on members of the families Gramineae and Cyperaceae.

#### Damage

Spodoptera larvae prefer to feed on young, tender leaves. They may also feed on growing points, young shoots, stalks, bolls, buds, and fruits, often gnawing holes which allow disease or rot to enter the host. On newly infested hosts, young larvae feed at numerous small feeding points that eventually spread over the entire leaf. Older instars chew large holes or wholly consume leaves, or mine their way into young shoots or bare sections on young stalks, bolls, and buds. They may destroy fruit such as tomatoes and peppers. If larvae feed on a young plant heavily, the plant's development is retarded and it may only produce small or late fruit.

#### Biology

#### Spodoptera littoralis

Adults emerge over a brief period in warm weather and mate immediately. In cold areas, adults may wait 2 to 11 days before mating (El-Sayes 1977). The female moth lays eggs in batches of 30 to 300, shedding hairs from her abdomen onto the eggs. She may lay eggs on any part of a plant, but seems to prefer the lower surface of leaves in the upper third of the plant. In her lifetime, the female moth lays an average of 1,000 eggs, but may lay up to 3,700 eggs.

Natural mortality of eggs is very low; a larva hatches from almost every egg. This species may have up to eight generations each year, with some overlapping of generations. In colder areas, there may be only three generations per year.

Typically, larvae in the first two instars cluster on the upper third of herbaceous plants, where they feed in small groups on the undersurfaces of leaves. Larvae feed throughout the day and night. They are extremely sensitive to climatic conditions, especially combinations of high temperature and low humidity. Temperatures above 104 °F (40 °C) or below 55 °F (13 °C) may cause mortality to increase.

Natural mortality of larvae is high, and most succumb to one of many parasites or diseases. Unfavorable climatic conditions such as rain, falling temperatures, and short days serve to increase mortality and prolong the larval period.

The digestive system of larvae is remarkably adapted to food scarcity. If food is scarce, their digestive systems retain and process the nutrients efficiently. When food is abundant, food passes quickly and inefficiently and the larvae consume far more food than their subsistence requires. In field crops where host material is plentiful and dense, larvae are profligate consumers and the damage they can cause is extensive.

This species overwinters best as late instar larvae. The larvae develop slowly during the winter and pupate in the spring.

Natural mortality of the pupae is high, especially in areas with a cold winter period. Soil temperatures of 78.8 °F or greater cause over 50 percent mortality. Short days can also increase mortality and prolong the pupal period.

In some areas, pupae appear to be more tolerant of cold conditions than larvae.

#### Spodoptera litura

Female moths of *S. litura* lay eggs at night, leaving batches of up to 300 eggs on the undersurface of host leaves. Sometimes, females lay eggs on other flat surfaces such as the walls of houses (Bishara 1934).

Newly hatched larvae are very susceptible to dry heat, usually staying on lower leaf surfaces during the day and feeding at night. In their last two instars, they feed only at night and seek shelter during the day under the lowest leaves or in the soil at the base of the host. Males can fly up to 3.1 miles per night when temperatures exceed 68 °F. Males mate once each night and avoid previously-mated females (Brown and Dewhurst 1975).

#### Life cycle

Members of the genus *Spodoptera* undergo complete metamorphosis and pass through the following stages:

- Egg
- Larva (caterpillar)
- Pupa
- Adult (moth)

Spodoptera over-winter as adults or pupae in plant debris. In spring, adults emerge at dusk in search of mates.

#### Spodoptera littoralis

The life cycle of *S. littoralis* requires from 19 to 144 days. Host plant species may influence the length of time necessary for development.

Incubation of eggs requires from 2 days (in warm weather) to 26 days (in cold weather). Larvae develop through five or six instars. Larval development requires from 12 days (during hot summer months) to 85 days (in winter). Pupation takes place in cells 1 to 2 inches below the soil surface and varies from 5 days (in summer) to 31 days (in winter).

Newly emerged moths are active from dusk to dawn. Females begin calling within 1 hour of dusk. Females mate once or twice at most, while males may mate up to six times. Females live for periods of 2 days (in summer) to 22 days (in winter). Females live longer than males (Miller 1977).

#### Spodoptera litura

Adults emerge between 11 p.m. and 3 a.m. Female moths do not mate until the day after emergence. They lay eggs 2 to 3 days after mating. Within her average lifetime of up to 7 days, a female moth may deposit six to nine egg batches. Eggs hatch in 4 days at 80°F.

Larvae pass through six instars. At 83.5°F, the larval stage lasts 13 days. Pupation occurs within earthen cells in the soil. At a soil temperature of 83.5°F, pupation requires 7.3 days (males) or 6.1 days (females).

#### **Development**

The development of a pest will guide program actions and influence the selection and success of eradication treatments, the duration of trapping activities, and regulatory functions. Many factors influence the development of insects, including host availability, pest population densities, photoperiod, rainfall, and temperature.

Temperature is one of the most important factors influencing the development of all insect life stages. Scientists use site-specific temperature data, along with knowledge of insect development, to predict when pests will be most abundant and likely to damage plants at a particular location. Scientists use temperature data in a tool known as the degree day value.

Degree day values are useful for the following:

- Predicting emergence of adults
- Determining the time to begin trapping
- Monitoring cycles of generation during a season
- Monitoring the effect of eradication or suppression measures

Degree day values are based on the threshold temperature of an insect, and are species specific. Threshold temperatures may represent either upper or lower limitations, and may be measurements of air or soil temperature, depending on where the insect lives. For example, the female moth *S. littoralis* develops above ground and has a lower threshold air temperature of 55.4 °F, and requires approximately 840 degree days to develop from the egg to adult stages (Miller 1977). The female moth *S. litura* has a lower threshold air temperature of 50 °F (Rauga Rao et al 1989).

Accumulated degree day values that reflect local conditions may be available from local sources, such as your local Cooperative Extension Service or state university. Or, calculate accumulated degree days using the three-step process that follows.

<u>Step 1.</u> Use thermometers or soil probes to determine the average daily temperature for a 24-hour period:

Average daily temperature = (Maximum temperature – minimum temperature)/2.

<u>Step 2.</u> Calculate the degree days by subtracting the threshold temperature from the average daily temperature:

Daily degree-days = Average daily temperature – Threshold temperature.

<u>Step 3.</u> To monitor development of spodoptera, begin accumulating daily degree days once the average air temperature reaches 42.8 °F. Degree days will accumulate less quickly at lower temperatures, and more quickly at higher temperatures.

Or, use the DDU (Degree-day Utility) available online from University of California, Integrated Pest Management Programs (http://www.ipm.ucdavis.edu/MODELS/DDU/)

For sources of information on predicting insect development, and on collecting local temperature data, see chapter 10.

#### Behavior

#### Spodoptera exempta

*S. exempta* moths usually migrate immediately after emergence. Mating and oviposition may be delayed until both sexes have traveled ten to hundreds of miles, generally downwind. Dense population concentrations tend to occur in areas where winds converge. This behavior appears to be a major difference between *S. exempta* and other exotic spodoptera. Other migratory spodoptera already in North America include: *S. exigua, S. frugiperda, S. dolichos*, and *S. eridania* (Rose 1985).

#### Spodoptera littoralis

Scientists have not observed migration of *S*.*littoralis*. This pest tends to spread from overwintering sites at the rate of 2 to 5 miles per generation. A possible explanation for the expansion rate may be that females first mate and lay at least one batch of eggs before they begin to wander and lay more eggs. Females usually lay eggs on the first night after emerging.

Males emigrate many miles from their local area, sometimes in great numbers soon after sunset, in search of females. Successful males remain for the night in the area where they have mated, probably to maximize their mating opportunities.

At sundown, older females release pheromone. Females 24 hours old or less release pheromone later in the night. Females can attract males from as far as 98 yards downwind. The attractive radius is about 11 yards (El-Sayes 1977; Ellis 1980).

## **Chapter 3. Identification**

#### Introduction

Accurate identification of the pest is pivotal to assessing its potential risk, developing a survey strategy, and determining the level and manner of control.

#### Authorities

Qualified local personnel may perform pre-identification and screening of suspected spodoptera specimens. Before survey and control activities are initiated in the U.S., a USDA APHIS PPQ/National Identification Service (NIS)-recognized authority must verify the first detection of spodoptera. For verification, contact NIS personnel specializing in Lepidoptera at the following address:

Systematic Entomology Laboratory, USDA U. S. National Museum of Natural History Washington, DC. 20560-0168 Telephone: 202-382-1806

#### **Pre-identification**

Use this section as a guide to pre-identification of the pest.

Find a two-page Field Guide in Appendix B. Make copies of the Field Guide for use when identifying the pest in the field.

Classification of spodoptera is currently under revision (Pogue 2002). Pertinent revisions will be incorporated into this document as necessary.

#### Eggs

Egg masses with the following characters are **likely** members of the genus *Spodoptera*:

- Round shape AND
- Upright with a small pore on top AND
- Scales cover the eggs AND
- Outer membrane with about 40 to 50 longitudinal ribs

Scales are from the female's body and may be black, cream, or gray (Figures 3.1 and 3.2).



Figure 3.1. Eggs of *S. eridania*. Scales from the female's body cover the egg mass. The clear chorion indicates the eggs are about to hatch. Intercepted from Jamaica at John F. Kennedy International Airport, New York. Photo courtesy of P. Marquez.



Figure 3.2. *S. litura* larvae hatching from an egg mass. Image courtesy of the Macleay Museum, University of Sydney.

#### Adults

Adults (Figures 3.3 and 3.4) with the following characters are **likely** members of the genus *Spodoptera*:

- White v-shaped forewing marking that resembles a narrow two pronged fork pointed away from the body, AND
- White, glossy hind wing

Adults with the previous AND following characters are **very likely** members of the genus *Spodoptera*, especially if the moth was found on an appropriate host:

- White patch on the highest point of the forewing, AND
- Oblique whitish band, extending from mid-costa to mid-forewing cell, AND
- Forewings with circular and kidney-shaped spots (could be partially hidden by the oblique band), AND
- Wingspan of 16-44 mm



Figure 3.3. Adult spodoptera. Image courtesy of Department for Environment, Food and Rural Affairs, UK.



Figure 3.4. Adult *S. litura*. Image courtesy of Crop Protection and Plant Quarantine Division, Department of Agriculture, Malaysia.

## **Microscopic identification**

#### Adults

Todd and Poole (1980) provided a list of characters to separate adult spodoptera from similar noctuids in other subfamilies:

- Eyes **not** hairy under moderate magnification (about 100x)
- Tibia of the prothoracic legs without spines
- No lashes (long thin scales) above the eye below the antenna
- Hind wing venation of the trifid type (3 branches in the medial vein)
- Last tarsal segment with two rows of strong spines

Use the following criteria to identify spodoptera if the specimen is in good condition and the identifier has experience preparing slides of Lepidoptera genitalia:

- Male genitalia with cornuti of aedeagus in a dense patch (Pogue 2002)
- Male genitalia with tip of valve broad and divided, slightly membranous, with a clasper at the apex (Todd and Poole 1980)
- Female with a dense patch of fine scales on A8 which may be colored black, cream, or white (Todd and Poole 1980; Pogue 2002).

Consult Miller et al. (1993) for information on preparing genitalia slides of moths in sticky traps using non-toxic citrus oil solvents. Holloway et al. (1987) summarized the standard procedure for making traditional genitalia slides from pinned moths. To identify *S. litura* and *S. littoralis* using male genitalia, see the illustrations in USDA/APHIS/PPQ (1986).

### Similar species

Adults of *S. litura* are very similar in size and coloration to *S. ornithogalli* (USDA 1982). *S. litura* and *S. littoralis* are morphologically similar and were erroneously considered a single species in historical literature (Hafez and Hassan 1969, CABI/EPPO 1997). The species are difficult to distinguish without close examination of the genitalia (Mochida 1973, Brown and Dewhurst 1975, DEFRA 1999).

## Collection, rearing and preparation of specimens

#### Labeling

Label samples with the following information:

• Location

- Host
- Date of sampling
- Survey method used to obtain the sample
- Name of the sampler
- Temperature and habitat

#### Rearing

If possible, collect eggs, larvae and pupae with sufficient host material for rearing. Adult specimens that were raised from eggs or larvae are easier to identify, compared with specimens collected from traps. Consult with identifiers for instructions on artificially rearing insects. Facilities must meet the security standards for rearing of quarantined insects.

#### <u>Eggs</u>

Collect eggs carefully by cutting the substrate around the mass. Do not try to lift the eggs off their resting site. Scraping the eggs into a vial, or putting pressure on them, will kill the developing larvae because the chorion is relatively soft. Always rear suspect spodoptera eggs in a quarantine facility.

Maintain humidity at approximately 50%. Before hatching, the eggs will appear black because the head of the developing larvae show through the eggshell. Parasitized eggs also may turn black.

#### <u>Larvae</u>

Most spodoptera larvae are easy to rear on bean leaves, artificial diet or snap bean pods. Corn leaves or grasses are other favored hosts.

#### Preserving

#### Larvae and pupae

Preserve larvae and pupae in 70% ethanol.

#### Reared adults and captured adults

Do **not** place moths in alcohol, since it makes them difficult to identify to the level of species. Pin moths to a block of foam but do **not** spread the wings. Spreading delays shipment and makes specimens more fragile. Save the pupal and larval cast skins with the moth in a dry vial.

#### Captured adults on sticky traps (domestic survey)

Cut out the portion of the trap with the moth and pin it in a foam bottom box. Use enough pins to prevent the moth from shaking loose in the mail.

#### Shipping

Double-box and ship the specimens with at least 2 inches of padding around the sample.

Include PPQ Form 391 (Specimens for Determination) marked "Urgent". See the Airport Maritime Operations Manual for instructions on completing the form.

Send samples to the following address:

Leader, Taxonomic Services Unit USDA, ARS, BA, PSI Building 046, Room 101A BARC-EAST Beltsville, MD 20705-2350

## **Pertinent references**

Andrews 1980 Balachowsky 1972 Barlow 1982 Brown 1962 Brown and Dewhurst 1975 Campion 1975 Capinera and Schaefer 1983 Covell 1984 Ford 1988 Handfield 1999 Heppner 1995 Heppner 1995 Heppner 1998 Holloway et al. 1987 King and Saunders 1984 Miller et al. 1993 Mochida 1973 Niann-Tai 1981 OTIS 1986 Pinhey 1975 Pogue 2002 Rings 1977 Stibick 1991 Todd and Poole 1980 USDA/APHIS/PPQ. 1986. USDA/APHIS/PPQ/BATS. 1982 USDA/APHIS/PPQ/NPAG 1986

## **Chapter 4. Survey Procedures**

#### Introduction

The purpose of a survey is to determine the extent and means of pest spread. Surveys are also used to identify pest-free areas. Human and natural means of dispersal should be considered. Surveys for spodoptera can take place any time during the growing season while plants are actively growing.

Use three survey types for spodoptera: detection, delimiting, and monitoring surveys (Table 4.1).

Table 4.1. Methods of surveying for spodoptera.		
IF:	THEN use this type of survey:	
You are uncertain that the pest is present	Detection or monitoring survey. Use visual inspection, sweep net sampling,	
OR	and/or traps to capture specimens. Place traps or inspect plants at suspect locations. Consult with a Lepidoptera	
You have applied a control and need to measure its effectiveness	specialist to confirm your identification.	
You know the pest is present and you need to define its geographic location	Delimiting survey. Use traps at specific locations and densities to capture specimens according to the plan outlined below. Consult with a Lepidoptera specialist to confirm your identification.	

#### Detection survey

Use a detection survey to detect the presence of the pest. Conduct a detection survey by using a combination of survey tools, including visual inspection of plants, sweep net sampling of vegetation, and/or trapping. In your survey, consider human and natural means of dispersal.

Positive results indicate that the moth is present. However, based strictly on a detection survey, it is not valid to claim that a pest does **not** exist in an area if the trapping results are negative. Negative results are valuable clues to pest movement, particularly when considered with positive trapping results from similar areas. Once you have detected the moth in an area, conduct a traceback investigation to locate the source of the moth.

#### Delimiting survey

Once you have detected the pest, use a delimiting survey to gather sufficient information about the pest population to facilitate containment, suppression or eradication. Sticky traps with a pheromone lure are efficient tools to use for a delimiting survey of the spodoptera. If necessary, supplement trapping with visual surveys.

Use the delimiting survey decision table (Table 4.2) and the trapping scheme (Figure 4.1) as a guide when conducting a delimiting survey.

Table 4.2. Delimiting survey decision table for spodoptera.			
IF you find:	In an area that is:	THEN take this action:	AND supplement with:
One or more adults	Apparently in the original infestation site	Set 36 traps per square mile at or near the original infestation site	
One or more	Within a 1 square mile area	Set 36 traps per square mile in 9 square miles around the original area	Visual survey of 100 hosts per square mile in the 9 square mile area
(any stage)	Within a 6 square mile area	Set 36 traps per square mile in 25 miles around the original area	Visual survey of 100 hosts per square mile in the 25 square mile area

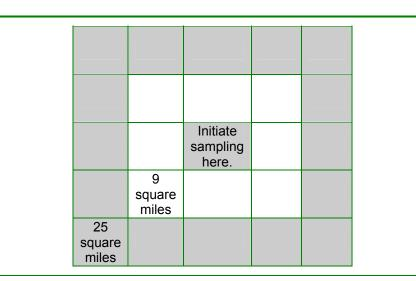


Figure 4.1.Trapping scheme. Begin by setting 36 traps per square mile where spodoptera have been detected. Each block represents one square mile.

#### Monitoring survey

Use a monitoring survey to evaluate the effectiveness of an action taken to contain, suppress or eradicate the pest. Use the same survey tools as detection and delimiting surveys.

#### **Traceback investigation**

Use a traceback investigation to locate the source of an introduction after spodoptera has been detected. Tracebacking helps to determine if an isolated detection is spurious—for example, the moth was conveyed into an area by air currents—or if it is evidence of an established population. Typically, if a single adult spodoptera is found in an area far removed from a port of entry, it is likely that it was transported to the site. The same is true for isolated detections during cool seasons.

Use wind field maps to plot the possible path of the moth. Calculate the estimated day and time of arrival (based on the circumstances at the site and likely air mass movements) and work backward in time and space to construct a logical path.

Site circumstances that provide clues to the estimated time of arrival include the following detections:

- Associated with the arrival of a weather system
- Of adults with no evidence of larval feeding

- Located in inland locations away from obvious ports of entry
- That end abruptly
- Of a new generation or stage in the life cycle
- Of sudden outbreaks or increases in numbers not associated with local breeding populations

Once the path of the moth is plotted, carry out surveys along the path until the likely introduction site is located. Likely origins include port environs, areas where over-wintering is possible, or agricultural areas where hosts are abundant. Allowing for the imprecision of this method, surveys add weight to conjecture about the origin of an introduction.

Computer generated atmospheric trajectory analyses are available to help identify potential sources of infestation and to trace the probable movement of plant pests with air masses. One such program is the Branching Atmospheric Trajectory (BAT) available from:

National Climatic Center Data Base Administration Box 34, Federal Building Asheville, North Carolina 28801 http://www.ncdc.noaa.gov/oa/ncdc.html

### Visual inspection of plants

Select plants that are at approximately equal distances, unless damaged plants are observed. Give priority to plants with partly or completely eaten leaves or flowers, gnawed shoots, fallen stalks, fallen or rotting fruit, gnawed heads, or that exhibit poor growth. After checking the cropped area, examine field borders, fencerows, and ditch banks for hosts. If hosts are found, take a separate survey, particularly if the location is within the core area.

Follow a similar sampling pattern for each field surveyed (Figure 4.2). Collect samples at least 75 feet from the edge of five different locations in the field.

At each sample location, inspect at least 10 plants from three adjoining rows (or at equivalent distances apart). Collect eggs and larvae with sufficient host for rearing purposes, if necessary.

#### Eggs

Visual inspection is the best method to use when looking for eggs. Look for clusters of 30 to 300 eggs covered with scales, on the underside of leaves near growing points of the host.

#### Larvae

Check leaves and flowers for young larvae and signs of feeding. Early instars are likely to be found on lower leaf surfaces during the day. Look at fruit or heads for gnawed, shallow holes or plant decay. Stir up the soil around the base of the plant to find larvae and pupae in the soil. In grassy areas, look for brown patches of grass with blades that have been eaten and appear ragged. Find later instars (4<sup>th</sup>-6<sup>th</sup>) and pupae of *S. littoralis* by sieving soil samples (Abul-Nasr and Naguib 1968, Abul-Nasr et al. 1971).

#### Adults

Look for adults on the underside of leaves, on tree bark, or in herbaceous growth. Tapping foliage with an insect net or similar object will often flush insects out of hiding places in brush. Retain and preserve adults for identification.

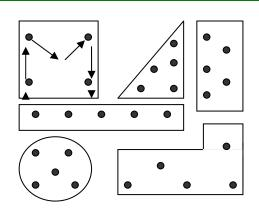


Figure 4.2. Sampling pattern for visual inspection of plants. At each sample location, inspect at least 10 plants from three adjoining rows (or at equivalent distances apart).

#### Sweep-net sampling

Sweeping plants with an insect net is a useful method for collecting larvae from the undersides of leaves. Sweeping at dusk or dawn will produce the best yield. Perform sweeping in tandem with a visual survey, if necessary.

Sweeping requires a minimum of skill and coordination. Rapid movement of the net in a long series of sweeps (a typical sample unit is 25 sweeps) seems to be most effective. While walking forward through plants, move the net from side to side in front of your path, in a horizontal "figure-8" pattern. Pass the handle from hand to hand at the body mid-point during the down stroke.

## Trapping

Use active traps (either pheromone- or light-based) to monitor densities of adult spodoptera (DEFRA 1999).

#### Pheromone trapping

Use sticky wing traps baited with a pheromone lure to catch spodoptera spp. Pherocon 1C (Figure 4.3) traps work best since their open design facilitates the dispersal of pheromones. Set traps in host plants at the focal point and in each square mile in the first and second buffer areas in a standard grid array (Figure 4.1). Or, hang traps from stakes at the approximate height of the host. Adjust trap height as plants grow. Maintain the traps through three estimated generations of spodoptera after the last detection.



Figure 4.3. Sticky wing trap Pherocon 1C.

Use manufactured pheromone lures whenever possible (Table 4.3) (see chapter 10). If manufactured pheromones are unavailable, you can make your own. Use a plastic stopper or rubber septum injected with 1 milligram of the appropriate mixture of pheromones.

Species	Lure compounds	Ratio of compounds
S. exigua	Z, E-9, 12-tetradecenyl acetate : Z-9-tetradecenol : Z-11- hexadecenyl acetate	87.2 : 2.5 : 10
S. frugiperda	Z-9-tetradecenyl acetate : Z-7 dodecenyl : Z-11-hexadecenyl acetate	80.3 : 0.5 : 19.2
S. littoralis	Z,E-9,11-tetradecenyl acetate : Z,E-9,12-tetradecenyl acetate	1.99 mg/lure: 0.01 mg/lure
S. litura	Z,E-9,11-tetradecenyl acetate : Z,E-9,12-tetradecenyl acetate	1.76 mg/lure : 0.24 mg/lure

Table 4.3. Laminate pheromone lures used to attract spodoptera; manufactured by Hercon Environmental Corporation.

#### Spodoptera littoralis

The synthetic sex pheromone cis 9-trans-11-tetradecadien-1-y1 acetate is highly effective at trapping male moths of *S. littoralis* (Salem and Salama 1985). Delta traps baited with sex-pheromone remain attractive for approximately 2 weeks, but effectiveness declines after 3 to 4 weeks of use (Ahmad 1988).

#### Spodoptera litura

Use a mixture of ZE 9, 11-tetradecadienyl acetate and ZE 9,12tetradecadienyl acetate for monitoring populations of *S. litura* (Yushima and Tamaki 1974). The compounds are most effective in a ratio between 4:1 to 39:1 (Yushima and Tamaki 1974). Rubber septa impregnated with the sex attractant were equally attractive to males for up to 4 weeks (Ranga Rao et al. 1991). Although more moths were captured at a trap density of 4-5 traps per hectare, moth capture per trap was greatest at one trap per hectare (Ranga Rao et al. 1991). In areas where *S. litura* is well established, trap catches have been correlated with larval densities and feeding damage in cotton (Muthukrishnan and Balasubramanian 1992).

#### Light trapping

Noctuidae are highly attracted to ultra-violet light. They are large, fast fliers and are unable to avoid entering the trap once they have flown sufficiently close for the light to repel them (Southwood 1978). Light traps using a 125-watt mercury-vapor bulb have been used to non-discriminately capture spodoptera (and other insects as well) (Blair 1974; Pawar and Srivastava 1986). Shrivastava et al. 1987 found that capture of *S. litura* moths was affected by the stage of the moon. Traps were least effective during the full moon and most effective during the new moon.

A standard, unadorned light trap is sufficient for trapping spodoptera. An ultra violet light trap fitted with a transparent trap may catch a similar number of moths, but seems to capture fewer beetles, thus eliminating much of the damage the beetles inflict on trapped moths.

#### Soil survey

Use a survey to locate larvae and pupae in soil and turf.

#### Sampling soil

Collect samples from soil within a 200-yard radius of detection of a spodoptera larva or egg.

#### **Procedure**

Collect at least four soil samples under the host plant. Sample size is 20square inches (less than a square measuring 4.5-inch on each side). Use a golfhole borer, soil corer, or metal tube to collect samples. Place each sample in a sealable container; keep samples cool. Label the container immediately.

Place each soil sample in a 4-mm (0.15-inch) sieve and wash with water until all lumps are broken and only solid objects remain in the sieve. Identify and/or rear the collected larvae.

#### Sampling turf grass

This sampling technique is useful primarily for spodoptera that use grasses as host material.

#### Procedure

Sample at least one site within 200 yards of detecting a larva, pupa, or egg. Select sites with brownish patches or where the grass has been eaten and looks ragged. Drive a steel cylinder (8-inches in diameter by 8-inches high) into the soil. Treat the sample with 1 gallon of 0.25 percent liquid dish detergent in water by volume. Observe the area continuously for 10 minutes, and collect and hold any larvae that come to the surface. Identify and/or rear the collected larvae.

Note: Soil and turf samples collected from a regulated area require certification prior to removal from the area.

### **Orientation of survey personnel**

Experienced personnel should train their replacements. Adequate training on survey techniques and procedures will likely require three working days.

## Survey records

Survey records and data recording formats should be standardized. Maintain survey records, noting the areas surveyed, sites trapped, dates, locations, and hosts.

## **Chapter 5. Regulatory Procedures**

#### Instructions to officers

Regulatory actions are required until this pest is **eradicated**. Officers must follow instructions for regulatory treatments or other procedures when authorizing the movement of regulated articles. Understanding the instructions and procedures is essential when explaining procedures to persons interested in moving articles affected by the quarantine and regulations. Only authorized treatments may be used in accordance with labeling restrictions.

Find instructions for regulatory treatments in the **PPQ Treatment Manual**.

#### Issuing an emergency action notification

An Emergency Action Notification may be issued pending positive identification and/or further instruction from the USDA, APHIS, PPQ Deputy Administrator.

If necessary, the Deputy Administrator will issue a letter directing PPQ field offices to initiate a specific emergency action under the Plant Protection Act of 2000 until emergency regulations can be published in the Federal Register.

The Plant Protection Act of 2000 provides authority for emergency quarantine action. This provision is for interstate regulatory action only. Intrastate regulatory action is provided under state authority. However, if the Secretary of Agriculture determines that an extraordinary emergency exists and that the measures taken by the state are inadequate, USDA can take intrastate regulatory action provided that the governor of the state has been consulted and a notice has been published in the Federal Register. If intrastate action cannot or will not be taken by a state, the PPQ may find it necessary to quarantine an entire state.

PPQ works with state departments of agriculture to conduct surveys, enforce regulations, and take control actions. PPQ employees must have permission of the property owner before accessing private property. If a declared extraordinary emergency is declared or if a warrant is obtained, PPQ may enter private property without owner permission. PPQ prefers to work with the state to facilitate access when permission is denied; each state government has varying authorities regarding accessing private property. A General Memorandum of Understanding exists between PPQ and each state. PPQ officers must have permission of the owner before accessing private property. For clarification, check with the State Plant Health Director (SPHD) in the affected state.

#### **Regulated articles**

Regulated articles include the following:

• Fresh fruits, nuts, vegetables, and berries listed as hosts (Append A) that exist in the regulated area

- Soil within the drip area of host plants
- Any other product, article, or means of conveyance of any type when an inspector determines that it presents a hazard of spread of spodoptera

Persons in control or possession of the article must be notified that the article is regulated.

#### **Quarantine actions**

Regulatory action will be required if:

- More than one moth is found in an area less than 6 square miles within one estimated life cycle; or
- One mated female, or a larva, or a pupa are detected; or
- A single moth is detected that is determined to be associated with a current eradication project

### **Regulated establishments**

Field personnel will attempt to detect the pest within the regulated area at all establishments where regulated articles are sold, grown, handled, moved, or processed. Establishments that might be involved are airports, landfill sites, processing plants, farmer's associations, produce and flea markets, nurseries, flower shops, and any other establishments that handle regulated articles. Surveys may be set up at establishments deemed to be at risk by project personnel. Two pheromone traps or two black light traps per establishment are set and serviced by survey personnel. Service traps weekly if catches of insects are high; or every two weeks if trap catches are low.

### Use of pesticides

#### Both the PPQ Treatment Manual

and this document identify the authorized pesticides, and describe the methods and rates of application, and special application instructions. Concurrence by PPQ is necessary before using any other pesticide or procedure for regulatory purposes.

### Approved regulatory treatments

Approved regulatory treatments appropriate for this pest are determined by program management and/or a Technical Advisory Committee in conjunction with the Center for Plant Health, Science, and Technology. Check the PPQ Treatment Manual for current recommendations.

Treatment options include:

- Fumigation (application of an approved fumigant as a treatment)
- Fumigation/cold treatment (application of an approved fumigant in conjunction with cold treatment procedures)
- Sanitation (removal and destruction of leaves, flowers, stems, stalks, rotting or fallen fruit, vegetables, and other host material)
- Insecticide treatment (an approved ovicide/larvicide treatment applied to above ground parts of hosts)
- Soil treatment (an approved insecticide applied to the soil within the drip line of host plants)

Hold plants for one life cycle after treatment before certifying for movement.

#### **Principal activities**

The degree of regulatory activity required depends, among many other factors, on the degree of the infestation. For example, it may not be necessary to safeguard vegetable stands throughout the regulated area if they are engaged in local retail activity only and the infestation is limited. However, if the infestation is severe, mandatory checks of passenger baggage (i.e., for host material) at airports and road patrols and roadblocks may be necessary.

Principle activities for conducting a regulatory program to contain spodoptera include:

- Advise regulated industry(ies) of required treatment procedures
- Supervise, monitor, and certify commodity treatments of commercial lots of regulated articles
- Make regulatory visits to the following:
  - Security and airline personnel
  - Vegetable stands
  - Flower stands
  - Local growers, packers, and processing plants
  - Farmer's associations, produce markets, and flea markets
  - Commercial haulers of regulated articles
  - Public transportation; and
  - Post offices
- Visit canneries and other processing establishments

- Monitor the movement of waste material to and from landfills to ensure adequate disposal of regulated articles
- Monitor the movement of regulated articles through major airports and other transportation centers
- Observe major highways and quarantine boundaries for movement of host materials

### **Removing quarantines**

Project managers identify and remove areas from quarantine requirements after the spodoptera is declared eradicated. Eradication is assumed when sufficient time, equal to three spodoptera life cycles, has passed since the last specimen recovery. At minimum, one life cycle must elapse after control activities have ceased. APHIS will publish a Notice of Quarantine Revocation in the <u>Federal Register</u> when areas are removed from quarantine requirements.

### **Regulatory personnel**

Initially, program personnel will be limited to those already trained or experienced. Experienced individuals train their replacements. A training period of three working days should be sufficient for the orderly transfer of these functions.

### **Regulatory records**

Maintain standardized regulatory records and database(s) in sufficient detail to carry out an effective, efficient, and responsible regulatory program.

# **Chapter 6. Control**

### Introduction

Eradication of exotic spodoptera in the continental U.S. is **essential**. Consider all possible methods—biological, cultural or chemical—before beginning a program. Your goal is to eradicate the pest while minimizing negative environmental effects.

### Emergency programs

Plant Protection and Quarantine (PPQ) develops and makes control measures available to involved states. Pesticides must be labeled for use on the site, and within the state, of application.

If treatments selected or proposed are not in conformance with current pesticide labels, an emergency exemption can be requested and obtained under Section 18, or 24(c), special local need (SLH), of FIFRA, as amended. For additional information, see the <u>Emergency Programs Manual, Section 14</u>. It is a federal violation to use any pesticide in a manner inconsistent with its labeling.

#### Environmental documentation

Obtain all required environmental documentation before beginning. Contact Environmental Services staff for the most recent documentation.

#### Treatment guidelines

The treatments suggested below are the minimum recommended to achieve the program goal of eradication. Continue eradication measures for at least two life cycles of spodoptera. After the termination of eradication measures, monitor the success of the program for at least one life cycle of spodoptera.

### Timing of applications

Apply an insecticide immediately upon discovery of an infestation. Apply insecticides in the late afternoon, evening, or at night to coincide with nocturnal habits of adults and most larvae.

Consider delaying applications if weather reports indicate greater than a 50 percent chance of precipitation within 48 hours after application. If rain reduces the effectiveness of an application, retreat as soon as the label permits.

After an estimated two generations of negative trapping and survey, applications may be discontinued.

Treat all plants within the enclosure to eliminate hiding places for the adults and to kill any larvae present on host plants. Direct sprays to the underside of leaves where larvae congregate. Drench the soil beneath each plant/host where older (3<sup>rd</sup> to 4<sup>th</sup> instar) larvae hide during the day.

#### Avoid insecticide resistance

To avoid the development of resistance, rotate the application of recommended insecticides.

### Defining the treatment area

F

Once a decision has been made to eradicate spodoptera, use the decision table (Table 6.1) to define the treatment area.

Table 6.1. Decision table of treatment options for spodoptera.			
IF:	Are detected in an area:	THEN treatment will commence and extend:	
1-5 gravid females, larvae or pupae	less than 6 square miles	200 yards beyond the detection site on host(s)	
2-5 males or virgin females			
6 or more, any stage	greater than 6 square miles	2 <sup>1</sup> / <sub>2</sub> miles beyond the detection site on host(s)	

## Treatment options

Treatment may include:

- Sanitation and destruction of wild and cultivated hosts, and/or
- Application of recommended insecticides (aerial or ground) and/or
- Application of other cultural controls and/or
- Application of biological controls

## Sanitation and destruction of hosts

Carry out sanitation in nurseries, farms, gardens, and other establishments where wild and cultivated hosts are present within the core and buffer areas.

#### Burn debris

Collect, pile and burn host material if local ordinances permit.

#### Feed to animals

Use appropriate host material as animal food, and dispose of residue by burning and/or burial at an approved landfill. Exercise caution when considering this disposal option.

### **Control weeds**

Trim grasses and weeds growing along roadsides, fields, or in row crops. At time of pupation, lightly plow or cultivate to destroy pupae.

### Bag and bury

Collect and transport host material to an approved landfill. Use a plow to bury residue.

#### Inspect and clean vehicles

Inspect vehicles, trucks, wagons, and other vehicles used in host fields or used to transport host material to avoid accidental movement of host material with eggs or larvae.

### Apply herbicides

Use herbicides to control wild and cultivated hosts.

## Application of recommended insecticides

At the initiation of an eradication program, evaluate available insecticides. Select an insecticide after considering environmental consequences, local conditions, survey results, and resistance to pesticides. Consider using an antifeedant or *Bacillus thuringiensis* if spodoptera are resistant to other pesticides, or where chemical control is not feasible. Use the decision table (Table 6.2) to select an insecticide.

Table 6.2. Decision table for selecting an insecticide to control spodoptera.		
WHEN applying an insecticide to control spodoptera in this environment:THEN select from the following insecticides:		
Indoors	Antifeedants <i>Bacillus thuringiensis</i> var. <i>Kurstaki</i> <i>Methomyl</i> Petroleum oil Thiodicarb	
Outdoors	Antifeedants <i>Bacillus thuringiensis</i> var. <i>Kurstaki</i> Chlorpyrifos Cypermethrin Diflubenzuron Esfenvalerate Methomyl Petroleum oil Thiodicarb Trichlorfon	

#### Antifeedants

Two percent neem kernel suspension is effective against spodoptera larvae. It may also be used after applications of other pesticides. However, since it inhibits feeding, do not use it with other controls that require feeding behavior. Do not treat dense populations since it may prompt larvae to migrate.

A crude methanolic extract of *Trichilia americana* (Meliaceae) may have antifeedant and toxic activity on spodoptera. Wheeler and Isman (2001) found that the extract reduced growth, consumption and the ability of the larvae to use food. The toxic effects of the extract were observed after larvae ate treated food, but not when the extract was applied topically or injected in to the hemocoel.

Persin, a component of avocado fruits, has also been investigated for its antifeedant and growth-inhibiting activity on *S. exigua*. Rodriguez-Saona et al.

(1997) found that treating newly-hatched larvae with persin resulted in less weight gain and greater mortality.

#### Bacillus thuringiensis var. Kurstaki

*Bacillus thuringiensis* var. *Kurstaki (BT)* is a bacterium active against the larval stage of many Lepidoptera. It is formulated as an insecticide. When an insect ingests BT, its digestive system fails. Follow these guidelines for successful control when using BT:

- Apply when larvae are small
- Apply when temperatures are mild and larvae are actively feeding
- Apply the proper concentration of formula

## Application of other cultural controls

Cultural controls are not suitable for eradicating this pest. However, a combination of cultural and biological control methods may be useful for managing the pest in non-emergency situations. Cultural control may be subject to obtaining environmental documentation under the National Environmental Policy Act (NEPA) and the Endangered Species Act (ESA). Check with the program manager to make sure documentation is in order.

### Flood fields

Flood a crop field and allow the water to remain for at least 2 days. Pupae will suffocate (El Amin and Ahmed 1991).

#### **Build barriers**

Contain larvae in a severe infestation by plowing a deep furrow around the infested area or field. The furrow should have straight vertical sides to prevent larvae from crawling out. Dig postholes at a depth of least 1-foot and at a distance of 20 feet apart in the furrow. Destroy larvae trapped in the postholes with soapy water or kerosene. Keep furrows clear of rubbish.

### Augment with pheromones

Hang sticky traps baited with slow-release pheromones to interfere with successful mate-seeking (Campion and Murlis 1985).

## Application of biological controls

Biological control agents are useful for suppressing pest populations, but rarely eradicate them. Some biological control agents are effective when integrated with insecticides or cultural controls in a pest control program.

Researchers speculate that baculoviruses, and the entomopathogenic nematode *Steinernema carpocapsae* (Rhabditida), may provide some control against many of the spodoptera mentioned in this document. The following list of biological control organisms may be active against spodoptera. Some organisms may require approval from APHIS and/or state regulatory agencies for importation into the U.S.

Biological control is a promising tool in pest control. However, the subject is beyond the scope of this document. Conduct additional research before considering these organisms for control of spodoptera. Find helpful links to more information on how to design a program using biological controls in chapter 10.

#### Spodoptera exigua

- Orius spp. (Hemiptera: Anthocoridae) (Capinera 1999)
- Geocoris spp. (Hemiptera: Lygaeidae) (Capinera 1999)
- *Nabis* spp. (Hemiptera: Nabidae) (Capinera 1999)
- Podisus maculiventris (Hemiptera: Pentatomidae) (Capinera 1999)
- Solenopsis invicta (Hymenoptera: Formicidae) (Capinera 1999)
- *Noctuidonema guyanense* (Nematoda: Acugutturidae)
- Cotesia marginiventris (Hymenoptera: Braconidae) (Capinera 1999)
- Chelonus insularis (Hymenoptera, Braconidae) (Capinera 1999)
- Meteorus autographae (Hymenoptera: Braconidae) (Capinera 1999)
- Frontina archippivora4 (classification unknown)
- Lespsia archippivora (Diptera: Tachinidae) (Capinera 1999)
- Beauveria bassiana (Fungi: Ascomycota)
- *Erynia* sp. (Entomophthorales: Entomophthoraceae)
- Nomurea rileyi (Fungi: Ascomycota)

#### Spodoptera littoralis

- *Chiracanthium mildei* Koch (Arachnida: Clubionidae) (Fowler and Lakin 2001)
- *Coccinella undecimpunctata* (Coleoptera: Coccinellidae) (Fowler and Lakin 2001)
- *Microplitis rufiventris* (Hymenoptera: Braconidae) (Fowler and Lakin 2001)
- *Spodophagus* spp. (Hymenoptera: Ptermomalidae)

#### Spodoptera litura

- *Exorista japonica* (Diptera: Tachninidae) (Herbison-Evans and Crossley 2004)
- Nomuraea rileyi (Fungi: Ascomycota)
- *Cypovirus* (Viris Reoviridae) (Herbison-Evans and Crossley 2004)

### Sterile insect technique

Sterile insect technique (SIT) is an effective tool in eradication and suppression programs. USDA/APHIS personnel have used SIT to control the following pests:

- Mediterranean fruit fly (*Ceratitis capitata*)
- Screwworm fly (Cochliomyia hominivorax), and
- Pink bollworm (*Pectinophora gossypiella*)

SIT employs radiation to sterilize large numbers of insects. When released, the sterilized insects effectively compete with the target pest species, thereby reducing the reproductive success of the native pest. Many factors determine if a particular insect is a good candidate for SIT, including its competitiveness after irradiation, ability to be reared in large numbers, and the development of a pheromone for monitoring.

*S. frugiperda*, *S. exigua*, *S. litura* and *S. littoralis* exhibit inherited sterility and are good candidates (Carpenter and Wiseman 1992; Carpenter, Hidryani and Sheehan 1996; Seth and Lehgal 1993; Sallam and Ibrahim 1993). Inherited sterility (also known as F1 sterility) is most common in members of the family Lepidoptera. After treatment with radiation, all females will be sterile; and all males will be fertile and carry a gene for sterility that is passed to the next generation.

The release of completely sterile females and partially sterile males (able to produce sterile F1 progeny when mating with feral females) may be an effective strategy to control spodoptera. However, more research is necessary.

## **Orientation of control personnel**

Only trained and experienced personnel will be used initially. These personnel will train replacements. A training period of three working days should be sufficient for the orderly transfer of these functions.

### Records

Program personnel must maintain records and maps noting the locations of all detections, the number and type of treatments, and the materials and formulations used in each treated area.

## Monitoring

Program personnel must implement an effective monitoring program to evaluate program efforts, pesticide use, and environmental impact, including any concerns of the agency or cooperators. Personnel must provide data for assessment of application method. Include the following analyses in any monitoring program:

- Determine pesticide efficacy against the target pest
- Evaluate dye cards to monitor aerial applications for:
  - Droplet size information
  - Droplet distribution information
  - Bait distribution information
  - Identification of wind drift components
  - Verification of spray block boundaries and
  - Identification of skips
- Evaluate environmental impact by sampling:
  - Water, to detect insecticide levels resulting from direct application, leaching, and runoff
  - Soil, to determine insecticide levels and residues
  - Foliage, to identify residues
  - Biological organisms before, during and after applications and post treatments, to determine impact of pesticides on non-target organisms; and

- Air, to determine presence of residual airborne pesticides
- The monitoring program must be a combined effort between PPQ and the state in which the emergency program is being conducted

# **Chapter 7. Environmental Concerns**

## Introduction

Environmental Services (ES) is a unit of APHIS Policy and Program Development Staff. ES manages the preparation of environmental documentation, such as environmental impact statements and environmental assessments, to aid in program operational decisions. ES also coordinates pesticide registration and approvals for APHIS pest control and eradication programs, ensuring that registrations and approvals meet program use needs and conform to pesticide use requirements.

## Disclaimer

All uses of pesticides must be registered or approved by appropriate federal, state, and/or tribal agencies before application. Pesticide labels may not reflect all state or local restrictions. Read and abide by the label, including labeling that has been approved for the particular state or locality. Comply with all federal, state, tribal, and local laws and regulations relating to the use of the pesticide. APHIS program staffs are responsible for their compliance with applicable environmental regulations.

# **Chapter 8. Pathways**

### Introduction

Since 1985, interceptions of spodoptera have been reported over 1,759 times on fruits, vegetables, ornamentals, and other plants and on more than 230 taxa. Interceptions identified as *S. littoralis* have been reported 65 times, and interceptions identified as *S. littoralis* have been reported 279 times. *S. littoralis* and *S. littura* present the greatest approach risk. For the same period, *S. exempta* was intercepted four times, *S. mauritia* was intercepted 13 times, and *S. pectin* was intercepted 14 times (USDA Port Identification Network Database 2003).

#### Commerce

Commerce appears to be the most likely pathway for introduction of spodoptera. The majority of interceptions have been associated with permit cargo (62%) and general cargo (22%).

#### Natural

The lifestyle of exotic spodoptera precludes natural spread through wind, attachment to or transport by another organism or through other natural means. For example, the risk of introduction of *S. littoralis* through natural means is low since eggs are attached to lower regions of plants, the larvae hide in the soil when not feeding, and pupation occurs in the soil. One exotic species, *S. exempta*, has demonstrated only weak migratory abilities (often facilitated by wind currents).

#### Travel

International airline passengers accounted for 16% of interceptions.

## **Countries of origin**

The majority of *S. littoralis* were intercepted in permit cargo flowers from Israel. Interceptions of *S. litura* predominate in orchids entering as permit cargo.

### Destinations

*S. littoralis* has been intercepted at 49 international ports of entry, including ports in Hawaii. The majority of interceptions were reported from JFK

International airport (52%), Honolulu (17%), Miami (8%), Los Angeles (5%), Houston (2%), Atlanta (2%), and San Francisco (2%).

*S. litura* has been intercepted at 49 international ports of entry, including ports in Hawaii. The majority of interceptions have been reported from JFK International airport (47%), Honolulu (17%), Los Angeles (9%), Miami (8%), Houston (2%), and San Francisco (2%).

Cargo or passengers were destined for 34 states (including the District of Colombia). The most commonly reported destinations were New York (45%), California (21%), Florida (10%), Hawaii (4%), Texas (4%), New Jersey (3%), Pennsylvania (2%), Washington (2%), Georgia (2%), and Massachusetts (2%).

Many of the areas are likely to provide a suitable climate, in terms of temperature and moisture. Because of its very broad host range, this genus is likely to find a suitable host.

# **Chapter 9. Definitions**

Aerial treatment Application of insecticide to a treatment area by aircraft.

Array The arrangement of traps within one square mile.

**Array sequence** The layout of traps (arrays) from the core area outward to the perimeter (buffer areas).

**Block** Units (e.g., 1 square mile area) of a detection survey in which all survey activities are conducted.

Buffer area Survey area that is:

- Beyond the core block
- 1-2 miles from the perimeter of a regulated area, or
- 50 miles from the core of a regulated area (in an extended survey)

**Calling** Emission of sex pheromones by the female moth to attract mates.

**Cold treatment** Exposure of a host product to cold temperatures lethal to a target pest. May be used alone or with fumigants.

**Confirmed detection** A positive identification by a recognized expert.

**Containment** Application of phytosanitary measures in and around an - infested area to prevent spread of a pest.

Control Suppression, containment or eradication of a pest population.

Core area An area of 1 square mile surrounding a confirmed detection.

**Crepuscular** Of an organism, active in twilight hours.

**Degree day** A measure of physiological time using the accumulation of heat units (degrees) above an insect's developmental threshold for a 24-hour period.

**Delimiting survey** Determination of the extent of an infestation (e.g., distribution, density) in an area where an exotic species has been detected.

**Delta trap** A five-sided insect trap, configured with three lateral sides arranged triangularly, equipped with a lure (i.e., pheromone), a baffled edge, and an adhesive surface inside to capture and secure attracted insects.

**Detection** The collection of any life stage of an exotic species.

**Detection survey** An activity conducted in a susceptible area not known to be infested with an exotic species to determine its presence.

**Developmental threshold** The minimum and/or maximum temperatures that support physiological development for a species.

Diurnal Of an organism, active during the day.

Eclosion Of an insect, leaving the egg or the terminal molt into an adult.

**Eradication** Application of phytosanitary measures to eliminate a pest from an area.

Epicenter The initial site of an infestation.

**Exotic species** An organism or pest species not native to or historically resident in North America.

**Fumigation** The application of an approved insecticidal chemical that enters the target pest's tracheal system in volatile form.

**Generation** The offspring of a parent population that move through the life cycle together.

**Ground spray** Insecticide application in droplet form, from equipment positioned on the ground or at the vegetation level.

**Host** A species that provides food, shelter or reproductive requirements for another organism.

**Host collection/Holding** The collection and retention of infested host material for the purposes of determining characteristics of a pest's use of the material.

**Infestation** The collection of:

- Two or more of an exotic species
- A pupa, larva, or mated female from an area, or
- The detection of a single adult associated with a current infestation

**Infested area** An area surrounding a single detection site or a group of sites. The standard designated area of 2.5 miles is used, unless biotic or abiotic factors dictate adjustment of this area.

**Migratory species** A species in which individuals habitually move from place to place especially in search of mates or egg-laying sites.

**Monitoring/Evaluation survey** Conducting visual and/or trapping surveys in an area that has been treated with insecticide to evaluate the effectiveness of the treatment.

**Natural enemies** Living organisms found in a natural community that kill, weaken, or inhibit the biological potential of a pest species.

Nocturnal Of an organism, active at night.

**Non-migratory** A species in which individuals typically do not move far from the area of their birthplace.

**Parasites** Parasites live on the host (frequently the adult stage) at one or multiple life stages. Parasites sometimes kill but usually merely debilitate the host.

**Parasitoid** Parasitoids live on the host (often an immature stage) when immature, but are free-living as adults. Parasitoids always kill the host. Like parasites, these organisms are typically host-specific, and some are obligate on certain hosts. They find hosts effectively even when host population numbers are not particularly dense.

**Pathogen** An agent, usually microbial, that induces illness. Entomopathogens induce illness in insects. These include baculoviruses (primarily those in the genus Nucleopolyhedrovirus), nematodes and fungi. Many are species-specific, and cause no collateral infection of other organisms.

**Phenology** The timing of recurrent biological events.

**Predator** Free-living organisms that consume substantial numbers of prey. They generally do not prey exclusively on one target species over the course of a season. However, when the population of one species is dense (e.g., when swarming or aggregating to mate; when larvae cluster on hosts), they can be very efficient.

**PPQ/APHIS/USDA** Plant Protection and Quarantine, Animal and Plant Health inspection Service, U.S. Department of Agriculture.

**Regulated area** An area that extends at least 2 1/2 miles in any direction from the epicenter of an infestation.

**Regulated articles** All known or suspected hosts of a confirmed infestation of an exotic species, including soil and any other suspected product or article.

**Regulatory survey** A trapping or detection program conducted around establishments where regulated articles are sold, handled, processed or moved.

**Sex pheromone** A chemical substance that is secreted by an insect to attract or to advertise reproductive competence to the opposite sex of the same species.

**Soil treatment** The application of an approved insecticide to the soil of nursery stock or within the drip line of host plants.

**Suppression** The application of phytosanitary measures in an infested area to reduce pest populations.

**Sweep net** A survey method in which a mesh net suspended around a hoop is swept through the air or around vegetation to collect insects.

**Trace back investigation** Investigation to determine the source of an infestation.

**Trap survey** Determination of the presence of a pest through the use of randomly or strategically placed devices that capture insects (sometimes aided

by an attractant). These traps are maintained and serviced on a schedule dictated by the goal of the survey.

**Visual survey** Examination of areas for eggs, larvae, pupae, cocoons, or other evidence that a particular insect species is present.

**Wing trap** A disposable, adhesive-coated capture device used primarily for surveying moths.

**Urban/residential** An area containing a number of multiple- or single family dwellings.

# Chapter 10. Resources

## **Beneficial organisms**

<u>Suppliers of Beneficial Organisms in North America.</u> A free 32-page booklet available online at <u>http://www.cdpr.ca.gov/docs/ipminov/bensuppl.htm</u> from: California Environmental Protection Agency Department of Pesticide Regulation Environmental Monitoring and Pest Management Branch 1020 N. Street, Room 61 Sacramento, CA 95814-5604 Telephone (916) 324-4100

Association of Natural Biocontrol Producers 10202 Cowan Heights Drive Santa Ana, CA 92705 Telephone (714) 544-8295 http://www.anbp.org/

Weedon, C.R., A.M. Shelton, Y. Li, and M.P. Hoffmann. Biological Control: A Guide to Natural Enemies in North America. Cornell University. <u>http://www.nysaes.cornell.edu/ent/biocontrol/</u>

*Biological Control Virtual Information Center*. Center for IPM. North Carolina State University. <u>http://cipm.ncsu.edu/ent/biocontrol/</u>

US Environmental Protection Agency. September 2002. *Beauveria bassiana* strain 447 (128815) Fact Sheet. <u>http://www.epa.gov/pesticides/biopesticides/ingredients/factsheets/factsheet\_1</u> 28815.htm

### Pest management supplies

BioQuip Products, Inc. 2321 Gladwick Street Rancho Dominguez, CA 90220 Telephone (310) 667-8800 http://www.bioquip.com/

Wards Natural Science PO Box 92912 Rochester, NY 14692-9012 Telephone 800-962-2660 http://www.wardsci.com/

Carolina Biological Supply Co. 2700 York Road Burlington, NC 27215-3398 Telephone (800)334-5551 http://www.carolina.com/

Hercon Environmental Corporation PO Box 467 Aberdeen Road Emigsville PA 17318-0467 USA Telephone (717) 764-1191 Fax (717) 767-1016 http://www.herconenviron.com/

Cooper Mill Ltd RR3 Madoc, Ontario K0K 2K0 CANADA Telephone (613) 473-4847 Fax (613) 473-5080 http://www.coopermill.com

ISCA Technologies, Inc. P.O. Box 5266 Riverside, CA, 92521 Telephone (909) 686-5008 Fax (815) 346-1722 http://www.iscatech.com/exec/index.htm

Great Lakes IPM, Inc 10220 Church Road Vestaburg, Mi 48891-9746 Telephone (989) 268-5693 or (989) 268-5911 Fax (989) 268-5311 http://www.greatlakesipm.com/index.html

### **USDA/APHIS/Environmental Services and Monitoring**

Susan J. O'Toole USDA/APHIS/PPQ Environmental Services 4700 River Road Riverdale, MD 20737 Telephone (301) 734-5861

Ronald Berger USDA/APHIS/PPQ Environmental Monitoring 4700 River Road Riverdale, MD 20737 Telephone (301) 734-7175

# Other

### Predicting insect development

University of California Statewide Integrated Pest Management Program 2003 (<u>http://www.ipm.ucdavis.edu/WEATHER/ddconcepts.html#Using</u> or <u>http://www.ipm.ucdavis.edu/MODELS/DDU/</u>)</u>

### Collecting local temperature data

- National Oceanic and Atmospheric Administration (<u>NOAA Home Page</u>)
- <u>U.S. Department of Commerce</u>
- Local Cooperative Extension Service
- Private, state, university, or industry sources

# **Chapter 11. References**

- Abdel-Megeed, M.I. 1975. Field observations on the vertical distribution of the cotton leafworm, *Spodoptera littoralis* on cotton plants. Z. Angew Ent. 78(1):597-62.
- Abo-Elghar, M. R., H. Radvan, and I. El-keie. 1977. Effect of certain soil granular pesticides on two major cotton pests in Egypt. *Bull. Ent. Soc. Egypt, Econ. Ser.* 10:137-143.
- Ali, A.M., M.D. Abdallah, M.H. Zaazou, and M.R. Rizkallah. 1972. Interaction of chemical insecticides in susceptible and resistant strains of the cotton leafworm larvae reared under different climatic environments. *Bull. Ent. Soc. Egypt, Econ. Ser.* 10:239-246.
- Andrewartha, H. G. and L. C. Birch. 1973. The History of Insect Ecology. In History of Entomology, ed. R.F. Smith, T.E. Mittler and C.N. Smith, 229-266. California: Annual Reviews Inc., Palo Alto.
- Andrews, K. 1980. The whorl worm, *Spodoptera frugiperda*, in Central America and neighboring areas. *Florida Entomologist*. 63 (4): 465- 467.
- Ascher, K.R.S., and N.E. Nemay. 1984. The effect of CME 134 on *Spodoptera littoralis* eggs and larvae. *Phytoparasitica*. 12(1):13-27.
- Atwal, A.S. 1976. Agricultural pests of India and Southeast Asia. Kalyani Pub., New Delhi, India, 502pp.
- Ayad, F.A., L.L. Guirgis, M.S. El-Sawy, and M.E. Kidis. 1977. Field tolerance spectrum of the cotton leafworm, *Spodoptera littoralis*, to insecticides. *Bull. Ent. Soc. Egypt, Econ. Ser.* 12:39-43.
- Ayad, F.A. and A.M.M. Allam. 1981. A note on the field tolerance spectrum of the cotton leafworm, *Spodoptera littoralis*, to insecticides used in Egypt *in* 1977. Control Season *Bull. Ent. Soc. Egypt, Econ. Ser.* 12:39-43.
- Ayyar, R. 1963. Handbook of Economic Entomology for South India. Controller of Stationery & Print, Madras. xv + 516 pp.
- Balachowsky, A. S. 1972. Entomologie Appliquee a L'Agriculture. Tome II. Lepidopteres. Masson ET Cie. 1634 pp.
- Barlow, H. S. 1982. An Introduction to the Moths of Southeast Asia. Malaysia: Malayan Nature Society. 305 pp.

- Bishara, I. 1934. The cottonworm, *Prodenia litura* in Egypt. *Bull. Soc. Roy. Ent. Egypt. Fas.* 3:288-370.
- Brown, E. S. 1962. The African armyworm *Spodoptera exempta* (Walker) (Lepidoptera, Noctuidae): a review of the literature. CAB. 57 pp.
- Brown, E.S. and E.A.A.F.R.O. Mugaga. 1970. Control of the African armyworm, Spodoptera exempta, an appreciation of the problem. East African Agric. and Forestry J. 35(3): 237-245.
- Brown, E. S. and C. F. Dewhurst. 1975. The genus *Spodoptera* (Lepidoptera, Noctuidae) in Africa and the Near East. *Bull. Ent. Res.* 65: 221-262.
- Campion, D. G. 1975. Sex pheromones and their uses for control of insects of the genus Spodoptera. Mededelingen Faculteit Landbouww Rijksuniversiteit Gent. 40:283-292.
- Campion, D.G. 1974. The use of sex pheromones in the control of *Spodoptera littoralis*. *EPPO Bull*. 4(3):357-362.
- Campion, D.G., L.J. McVeigh and J. Murlis. 1976. Communication disruption of adult Egyptian cotton leafworm *Spodoptera littoralis* in Crete using synthetic pheromones applied by micro encapsulation and dispenser techniques. *Bull.Ent.Res.* 66:335-344.
- Campion, D.G. and B.V. Bettany. 1977. The distribution and migration of *Spodoptera littoralis* in relation to meteorology on Cyprus, interpreted from maps of pheromone trap samples. *Bull. Ent. Res.* 67:501-522.
- Campion, D.G., and B.V. Bettany. 1984. Field studies of the female sex pheromone of the cotton leafworm *Spodoptera littoralis* in Cyprus. *Bull. Ent. Res.* 64:89-96.
- Campion, D.G. and J. Murlis. 1985. Sex pheromones for the control of insect pests in developing countries. *Med. Fac. Landbouww Rijksuniv. Gent.* 50(2a):203-209.
- Capinera, J. L. and R. A. Schaefer. 1983. Field identification of adult cutworms, armyworms, and similar crop pests collected from light traps in Colorado. Colorado State University Cooperative Extension Service Bulletin 514A. 24 pp.
- Capinera, J. 2004. Featured Creatures. University of Florida. Accessed October 2004. http://creatures.ifas.ufl.edu/veg/leaf/bio
- Feakin SD. 1976. Pest control in rice. In: PANS Manual No. 3. London (UK): Centre for Overseas Pest Research. 295 p.
- CABI/EPPO. 1997. Quarantine pests for Europe, 2nd Ed. CAB International. UK: Wallingford.

- Chatterjee, S. N. 1969. The identity of *Spodoptera mauritia agronyctoides, Spodoptera pecten*, and *Spodoptera abyssini* based on a comparative study of the male and female genitalia. *Proc. Nat. Inst. of Sci. of India.* 35 B(1):45-52.
- Chu, H. F. 1963. *Economic Insect Fauna of China. Vol. 7. Noctuidae*. Wanhai Books. 120 pp.
- Covell, C. V. Jr. 1984. Field Guide to the Moths of eastern North America. Peterson Field Guide Series. 496 pp.
- Crop Protection and Plant Quarantine Division. 2003. Department of Agriculture, Malaysia. Date of access unknown. http://agrolink.moa.my/pqnet/
- Crumb, S. E. 1929. Tobacco cutworms. USDA Technical Bulletin 88. 179 pp.
- D'Amico, V. Baculoviruses. In: Biological control: a guide to natural enemies in north America. In: Biological Control: A Guide to Natural Enemies in North America.
   C.Weeden, T. Shelton, Y. Li, and M. Hoffman, eds. Cornell University. Accessed February 14, 2003 http://www.nysaes.cornell.edu/ent/biocontrol/pathogens/baculoviruses.html.
- Davenport, A.P. and D.J. Wright. 1985. Toxicity of chlordimeform and amitraz to the Egyptian cotton leafworm (*Spodoptera littoralis*) and the tobacco budworm (*Heliothis vinescens*). *Pestic. Sci.* 16:1-87.
- Davis, J. M. and C.E. Main. 1986. Applying atmospheric trajectory to problems in Epidemiology. *American Phytopathol. Soc.* 70(6):490-497.
- DEFRA. 1999. Spodoptera species, PB 4641(a), 1999. Department for Environment, Food and Rural Affairs. Central Science Laboratory. www.defra.gov.uk/planth/pestnote/spod.htm.
- Delvare G. and J. Y. Rasplus J.Y. 1994. *Spodophagus*, a new genus of pteromalidae (Hymenoptera), for an important parasite of *Spodoptera littoralis* (Lepidoptera: Noctuidae) in Madagascar. *Bull. Entomol. Res.* 84(2): 191-197.
- Department for Environment, Food and Rural Affairs, United Kingdom. 2001. Spodoptera species. Central Science Laboratory. Accessed October 7, 2004. http://www.defra.gov.uk/
- Dimetry, N.Z. 1972. Further studies on the host plant preferences of *Spodoptera littoralis*. Z. *Angev Ent*. 71(4):350-355.
- Dogheim, S.M.A. and M.A. El-Guindy. 1981. Studies on the metabolism of leptophos in fenitrothion. Susceptible and resistant strains of *Spodoptera littoralis*. *Bull. Ent. Soc. Egypt, ECOR. Ser.* 12:203-214.

- Dong, N., T. C. Carlysle, H. L. Cromroy and D. H. Habeck. 1980. Morphological studies on the beet armyworm. University of Florida Agricultural Experimental Station Bulletin 816. 38 pp.
- Doring, E. 1955. Zur morphologie der Schmetterlingseir. Berlin: Akademie-Verlag. 154 pp.
- Eaghar, M.R., A.M. Shaagan, M.M. Abdel-Hartz and M.A. El-Malla. 1984. Cholinesterase, aliesterase, and nonspecific esterases activity in relation to insecticide resistance of *Spodoptera littoralis. Zeitshrift pflanazenkraniheiten pflanzenschutz*. 95 (5):476-482.
- El Amin, E.T.M. and M. A. Ahmed. 1991. Strategies for integrated cotton pest control in the Sudan. 1. Cultural and legislative measures. *Insect Science and its Application*. 12(5/6): 547-552.
- El-Deeb, W.M., et al. 1984. Pattern of cross-resistance to certain insecticides found in fenvalerate and flucythrinate resistant strains of *Spodoptera littoralis*. *International Pest Control*. July/August:102-105.
- Elder, R.J. 1976. Insecticide control of three grass-feeding Noctuids and *Herpetogramoa licarsisalis*. *Queensland J. Agric. Anim. Sci.* 33(1):125-127.
- El-Guindy, M.A. and S.M. Madi. 1977. Toxic action of synergized insecticides against susceptible and resistant strains of the Egyptian cotton leafworm. *Bull. Ent. Soc. Egypt*, *Econ. Ser.* 10:25-32.
- El-Guindy, M.A., S.M. Madi and M.M. El-Sayed. 1977. The ovicidal action of insecticides and insect growth regulators on eggs at susceptible and resistant strains of the Egyptian cotton leafworm. *Bull. Ent. Soc. Egypt, Econ. Ser.* 10:285-292.
- El-Husseini, M.M. 1981. New approach to control the cotton leafworm *Spodoptera littoralis* by *Bacillus thuringiensis* in Clover fields. *Bull. Ent. Soc. Egypt, Econ. Ser.* 12:1-4.
- El-Sayed, E.I. 1981. Influence of three synergists on the action of some insecticides against parental and resistant strains of the Egyptian cotton leafworm *Spodoptera littoralis*. *Bull. Ent. Soc. Egypt., Econ. Ser.* 12:189-194.
- El-Sayed, E.I. 1981. Effect of diflubenzuron and diflubenzuron combinations on larvae and adults of the Egyptian cotton leafworm. *Bull. Ent. Soc. Egypt, Econ. Ser.* 12:195-201.
- El-Sayed, E.I., et al. 1981. Geographical distribution of organophosphorus insecticides. Resistant strains of the cotton leafworm *Spodoptera littoralis* in the Nile Delta. *Bull. Ent. Soc. Egypt, Econ. Ser.* 12:71-82.
- El-Sayes. M. S. 1977. Courtship behavior and copulation of *Spodoptera littoralis*. *Zool. Beitr*. (New Ser.) 23(1):121-131.

- Ellis, P.E. 1980. The mating behavior of the Egyptian cotton leafworm moth, *Spodoptera littoralis*. *Animal Behavior* 28(4):1239-1248.
- EPPO. 1999. EPPO PQR (Plant Quarantine Report) database (version 3.8). European Plant Protection Organization, Paris.
- Etman, A.A.M. and G.H.S. Hooper. 1979. Developmental and reproductive biology of *Spodoptera litura*. J. Aust. Ent. Soc. 18:363-372.
- Eveleens, K.G. and E.M. El Amin 1978. Status of cotton pests in the Sudan and identification of research needs for development and application of IPC. 8<sup>th</sup> Session of FAO/UNEP Panel of Experts on IPC. Rome.
- Ford, E. J. March 18, 1988. Pathway study for *Spodoptera litura*. USDA/APHIS/PPQ/DEO. Unpublished memo. March 18, 1988.
- Ford, E. J. April 8, 1988. Pathway study for *Spodoptera littoralis*. USDA/APHIS/PPQ/DEO. Unpublished memo. 9 pp.
- Fowler, G.A. and K.R. Lakin. 2001. Final risk assessment: The Cotton Leafworm *Spodoptera littoralis* (Boisduval) (Lepidoptera: Noctuidae). USDA Risk Assessment.
- Gaugler, R. Nematodes (Rhabditida: Steinernematidae & Heterorhabditidae). In: Biological Control: A Guide to Natural Enemies in North America. C.Weeden, T. Shelton, Y. Li, and M. Hoffman, eds. Cornell University. Accessed February 14, 2003. http://www.nysaes.cornell.edu/ent/biocontrol/pathogens/nematodes.html.
- Glazer, I. 1992. Survival and efficacy of *Steinernema carpocapsae* in an exposed environment. *Biocontrol Science and Technology*. 2(2):101-107.
- Grant, M.D. 1982. Feeding preferences of larvae of *Herpetogramma licarsisalis* (Walker) (Lepidoptera: Pyralidae) and *Spodoptera mauritia* (Boisduval) (Lepidoptera: Noctuidae), two lawn pests common about Brisbane. *J. Aust. Ent. Soc.* 21: 201–205.
- Handfield, L. 1999. Le Guide des Papillons du Quebec. Broquet. 982 pp.
- Hassanein, F.A. and A. R. Hamed. 1984. Assessment of the role of larvae Coccinella undecimpunctata L. (Coleoptera: Coccinellidae) as a biological control agent against Spodoptera littoralis Boisd. (Lepidoptera: Noctuidae) in Egypt. A. Angew Entomol. J. Appl. Entomol. 97(5):505-509.
- Heffter, J. L. 1983. Branching atmospheric trajectory (BAT) model. Technical memorandum of the National Oceanic and Atmospheric Administration, ERLARL-121. Silver Spring, MD. 17pp.

- Hegazi,E.M, A. M. El Minshawy and M.A. Shaban. 1984. The relation of parasite density of *Microplitis rufiventris* Kok. (Hymenoptera: Braconidae) to super parasitism and fate of its eggs. Z. Angew Entomol. J. Appl. Entomol. 97(4): 414-418.
- Heppner, J. B. 1995. *Spodoptera* armyworms in North America (Lepidoptera: Noctuidae). *Holarctic Lepidoptera* 2:80.
- Heppner, J. B. 1998. Spodoptera armyworms in Florida (Lepidoptera: Noctuidae). Florida Department of Agriculture and Consumer Services Division of Plant Industry Entomology. Circular 390. 2 pp.
- Holloway. J.D., J.D. Bradley and D.J. Carter, 1987. CIE Guides to Insects of Importance to Man. 1. Lepidoptera. Wallingford: CAB International. 262 pp.
- Hosny, M.M., S.M. Madi, A.S.H. Kansouh and A.M. Ali. 1977. Cross-resistance to certain insecticides of two resistant strains of the cotton leafworm, *Spodoptera littoralis*, at different temperatures and relative humidity. *Bull. Ent. Soc. Egypt, Econ. Ser.* 10:229-237.
- Inserra, S., and C. Calabretta. 1985. Attack by noctuids: a recurring problem in greenhouse crops of the Ragusa coast. *Tecnica Agricola* 37: 283-297.
- Ishaaya, I., N.E. Nemay and K.R.S. Abscher. 1984. The effect of IKI--7899, a new chitin synthesis inhibitor on larvae of *Tribolium, Castaneum*, and *Spodoptera littoralis*. *Phytoparasitica* 12 (3-4):193-197.
- Iss-Hak, R.R. and M. Abdel-Megeed. 1975. Horizontal distribution of egg masses of the cotton leafworm *Spodoptera littoralis* in cotton fields. *Z. Ang. Ent.* 78:56-59.
- Johnson, D.R. 1982. Suppression of *Heliothis* spp. on cotton by using *Bacillus thuringiensis*, *Baculovirus heliothis*, and two feeding adjuvants. *Jour. Econ. Ent.* 75 (2):207-210.
- Jones, K.A., G. Moawad, D.J. McKinley and D. Grzywacz, D. 1993. The effect of natural sunlight on Spodoptera littoralis nuclear polyhedrosis virus. *Biocontrol science and technology 3*. 189-197.
- Kehat, M., A. Genizi and S. Greenberg. 1975. The use of traps baited with live females or synthetic pheromone as a tool for improving control programs of the cotton leafworm, *Spodoptera littoralis* in cotton field in Israel. *Phytoparasitica* 3(1):3-18.
- Khalid, R.A. 1977. Development of resistance in the cotton leafworm, *Spodoptera littoralis* to certain insecticides. *Bull. Ent. Soc. Egypt, Econ.:Ser.* 10:9-17.
- Khalil, F.H. and Rizk, G.A.M. 1972. Laboratory and field evaluation of insecticides for the control of the cotton leafworm. *Bull. Ent. Soc. Egypt, Econ. Ser.* 6:149-156.

- Khasimuddin, S. 1977. On the occurrence of an aestivating/diapausing pheromone in the African armyworm *Spodoptera exempta*. E. African Agric. J. 42(3):350.
- King, A. B. S. and J. L. Saunders. 1984. The invertebrate pests of annual food crops in Central America: a guide to their recognition and control. London: Overseas Development Administration. 166 pp.
- Lightfield, J. 1996. Importation into the United States from Japan of fresh Zingiber mioga flowers, leaves, and stems for consumption: qualitative, pathway-initiated pest risk assessment. USDA/APHIS, Riverdale, MD. Unpublished.
- Luttrell, R.G., S. Y. Young, W.C. Yearian and D.L. Horton. 1982. Evaluation of *Bacillus thuringiensis*—spray adjuvant/viral insecticide combinations against *Heliothis* spp. *Environ. Ent.* 11(4):783-787.
- Macleay Museum. Macleay Insect Collection. July 2004. *Spodoptera litura* (Fabricius, 1775) University of Sydney, NSW 2006, Australia. Accessed October 2004. http://www.usyd.edu.au/macleay/larvae/noct/litura.html
- Mansour, F., D. Rosen and A. Shulov. 1980. Functional response of the spider *Chiracanthium mildei* (Arachnida: Clubionidae) to prey density. Biological control of *Spodoptera littoralis* larvae on apple in Israel. *Entomophaga* 25(3):313-316.
- Meisner, J., K.R.S. Ascher, and C. Eizick. 1984. Effect of the commercial phagostimulants coax and gustol on the toxicity of cypermethrin and deltamethrin against *Spodoptera littoralis*. J. Econ. Ent. 77:1123-1126.
- Miller, G.W. 1977. Mortality of *Spodoptera littoralis* at nonfreezing temperatures. *Bull. Ent. Res.* 67 (1): 143-152.
- Miller, R. S, S. Passoa, R. D. Waltz, and V. Mastro. 1993. Insect removal from sticky traps using a citrus oil solvent. *Ento. News* 104(4): 209-213.
- Mitri, S.H. 1981. Population density of egg-masses of the cotton leafworm *Spodoptera littoralis* following the use of certain insecticides. *Bull. Ent. Soc. Egypt, Econ. Ser.* 12:33-38.
- Mitri, S.H. and A.A.M. Kamel. 1973. Further studies on the effect of certain insecticides on *Spodoptera* egg masses. *Bull. Ent. Soc. Egypt, Econ. Ser.* 7:15-36.
- Mitri, S.H. and A.A.M. Kamel. 1973. Studies on the antifeeding properties of five new compounds against *Spodoptera littoralis*. *Bull. Soc. Ent. Egypt* 7:113-147.
- Mitri, S.H. and A.A.M. Kamel. 1973. Studies on the antifeeding properties of five new compounds against *Spodoptera littoralis*. *Bull. Ent. Soc. Egypt, Econ. Ser.* 7:149-156.

- Mochida, O. 1973. Two important insect pests, *Spodoptera litura* (F.) and *Spodoptera littoralis* (Boisd.) (Lepidoptera: Noctuidae), on various crops--morphological discrimination of the adult, pupal, and larval stages. *App. Ent. Zol.* 8(4): 205-214.
- Mohamed, A.M., W.M. Elyassaki, M.A. Salama and M.S. Hamed. 1998. Development of resistance to *Bacillus thuringiensis* subspecies in cotton leafworm *Spodoptera littoralis* (Boisd). *Ain Shams Science Bull*. 36.
- Moussa, M.A., Zaher, M.A., and Kotby:, F. 1960. Abundance of the cotton leafworm *Prodenia litura* in relation to host plants. *Bull. Soc. Ent. Egypt* 54:241-251.
- Murdoch, C.L. and W.W. Mitchell. 1975. Insecticides and their application schedules for control of lawn caterpillars in Hawaii. J. Amer. Soc. Hort. Sci. 100(6):684-688.
- Muthukrishnan, N., and M. Balasubramanian. 1992. Relationship between the pheromone trap catches of Pectinophora gossypiella and Spodoptera litura their field infestation and larval populations. *Madras Agricultural Journal*. 79: 321-326.
- Nasr, E.A. 1977. Effect of certain recommended insecticides on the population densities of the egg-masses of the cotton leafworm *Spodoptera littoralis* and their efficiency in controlling pink and spring bollworms. *Bull. Ent. Soc. Egypt, Econ. Ser.* 1:127-136.
- Nasr, E.A., A.M. All and M. Tobami. 1972. Effect of petroleum fractions and two emulsifiers on the full-grown larvae and pupae of *Spodoptera littoralis*. *Bull. Ent. Soc. Egypt, Econ. Ser.* 1:127-136.
- Niann-Tai, C. 1981. A review of *Spodoptera* spp. on Gramineae crops. University of Florida term paper to D. Habeck. 51 pp.
- Ogden, S. and E. V. Podleckis. 2000. Importation of pepper (*Capsicum* spp.) fruit from New Zealand into the United States. USDA/APHIS, Riverdale, MD.
- OTIS Methods Development Center. 1986. Exotic Pest Survey Detection Recommendations. *Spodoptera littoralis*. Exotic Pest Detection Manual. USDA/APHIS/PPQ.
- Pedgley, D. 1982. Windborne Pests and Diseases. England: Horwood Publishing, Ltd. 250pp.
- Persson, B. 1975. Dispersal of 32P-treated larvae of *Spodoptera litura* and *Spodoptera mauritia*. *Aust. J. Agric. Res.* 26:985-988.
- Peterson, A. 1964. Egg types among moths of the Noctuidae (Lepidoptera). *Fl. Ent.* 47:71-91.
- Pinhey, E. C. G. 1975. The Moths of South Africa. Tafelburg. 273 pp.

- Pogue, M. G. 2002. A world revision of the genus *Spodoptera guenee* (Lepidoptera: Noctuidae). *Mem. Am. Ent. Soc.* 43. 202 pp.
- Prasad, J. 1975. Growth and development of the tobacco caterpillar. Z. Agnew Ent. 79(1):34-48.
- Radwan, H.S.A., O.M. Assal and M.E. Samy. 1984. Reproductive inhibition activity of certain synthetic pyrethroids and IGRS against the cotton leafworm *Spodoptera littoralis*. Z. Ang. Ent. 97:130-133.
- Rajapakse, R.H.S. and K.W. Jayasena. 1991. Plant resistance and a biopesticide from lemongrass oil for suppressing *Spodoptera litura* in peanut. *Agriculture International* (UK)43(6) p. 166-167.
- Ranga Rao, G. V., J. A. Wightman, and D. V. Ranga Rao. 1989. Threshold temperatures and thermal requirements for the development of *Spodoptera litura* (Lepidoptera: Noctuidae). *Environ. Ent.* 8:548-551.
- Rand, J. 1976. Armyworm outbreaks in pastures. Agric. Gaz. N.S.W. 10:25.
- Rings, R. W. 1977. An illustrated key to common cutworm, armyworm, and looper moths in the North Central States. Ohio Agriculture Research and Development Center Research Circular 227. 60 pp.
- Riskallah, M.R. 1984. Influence of post-treatment temperatures on the toxicity of pyrethroid insecticides to susceptible and resistant larvae of the Egyptian cotton leafworm *Spodoptera littoralis. Experimentia* 40:188-190.
- Riskallah, M.R. 1984. Influence of different synergists on the toxicity of some insecticides to susceptible and resistant larvae of *Spodoptera littoralis*. *Indian J. Agric. Sci.* 54(2):126-130.
- Riskallah, M.R., et al. 1984. Effects of different synergists on the toxicities of fenvalerate and decamethrin to susceptible and pyrethroid resistant larvae of *Spodoptera littoralis*. *International Pest Control*. March/April 38-40.
- Rivnay, E. 1970. Temperature dependence of *Spodoptera littoralis* populations in Israel. *Isr. J. Ent.* 5:103-124.
- Rizk, G.A., H.S.A. Radwan, I.B. Sheta. 1981. Systematic activity of certain soil granular insecticides against the cotton leafworm *Spodoptera littoralis*. *Bull. Ent. Soc. Egypt*, *Econ. Ser.* 12:11-17.
- Rodriguez-Saona, C., J.G. Millar and J.T. Trumble. 1997. Growth inhibitory, insecticidal, and feeding deterrent effects of (12z,15z)-l-acetoxy-2-hydroxy-4-oxo-heneicosa-12,15-

diene, a compound from avocado fruit, to *Spodoptera exigua*. J. Chemical Ecology (23):7.

- Rose, D.J.W. 1985. Downwind migration of the African armyworm moth *Spodoptera exempta* studied by mark and capture and by radar. *Ecological Ent*. 10(3):299-313.
- Rothschild, G.H.L. 1968. Observations on the armyworm *Spodoptera mauritia acronyctoides* in Sarawak. *Bull. Ent. Res.* 59:143-160.
- Salama, H.S. 1971. On the host preference and biology of the cotton leafworm *Spodoptera littoralis*. *Z. Agnew Ent.* 67(3):261-266.
- Salama, H.S. and A. Shoukry. 1972. Flight range of the moth of the cotton leafworm *Spodoptera littoralis. Z. Agnew Ent.* 71(2):181-184.
- Salama, H.S., M.S. Foda, and A. Sharaby. 1984. Novel biochemical avenues for enhancing Bacillus thuringiensis endotoxin potency against Spodoptera littoralis. Ent. 29(2):171-178.
- Salama, H.S., M.S. Foda, F.N. Zaki, F.N., and S. Moawad. 1984. Potency of combinations of *Bacillus thuringiensis* endotoxin against *Spodoptera littoralis*. J. Econ. Ent. 77:885-890.
- Sallam, H. A. and S. M. Ibrahim. 1993. Inherited sterility in progeny of gamma irradiated male cotton leafworm *Spodoptera littoralis*, pp. 81-100. In: Proc. Final Research Coordination Meeting, Radiation Induced F1 Sterility in Lepidoptera for Area-Wide Control. Phoenix, Arizona. 9-13 September 1991. International Atomic Energy Agency, Vienna. 162 pp.
- Santiago-Alvarez, C., Ortiz-Garcia, R. 1992. Influence of host plant on the susceptibility of Spodoptera littoralis (Boisd.)(Lepidoptera: Noctuidae) larvae to Spodoptera littoralis NPV (Baculoviridae, Baculovirus). J. App. Ent. 114:124-130.
- Schmutterer, H. 1969. Pests of crops in northeast and central Africa. University Maintz GMBH, Germany. 296pp.
- Seth, R.K. and V.P. Sharma. 2001. Inherited sterility by sub sterilizing radiation in *Spodoptera litura* (Lepidoptera: Noctuidae): bioefficacy and potential for pest suppression. *Fl. Entomologist* 84:183-192.
- Seth, R. K., and S. E. Reynolds. 1993. Induction of inherited sterility in the tobacco hornworm *Manduca sexta* (Lepidoptera: Sphingidae) by sub sterilizing doses of ionizing radiation. *Bull. Ent. Res.* 83:227-235.
- Seth, R. K., and S. S. Sehgal. 1993. Partial sterilizing radiation dose-effect on the F1 progeny of *Spodoptera litura* (Fabr.): growth, bioenergetics and reproductive competence, pp. 427-440. In: P. Howard-Kitto, R. F. Kelleher, and G. V. Ramesh (eds.). Proc.

Management of Insect Pests: Nuclear and Related Molecular and Genetic Techniques, Vienna. 19-23 October 1992. International Atomic Energy Agency, Vienna. 669 pp.

- Shaaban, A.M., Eighar, M.R., Abdel-Mohymen, M.R., and El-Malla, M.A. 1985. Resistance of the Egyptian cotton leafworm *Spodoptera littoralis* to certain insecticides. *J. Plant Diseases and Protection* 92(1):69-75.
- Sneh B. and Gross, S. 1983. Biological control of the Egyptian leafworm *Spodoptera littoralis* in cotton and alfalfa fields using a preparation of *Bacillus thuringiensis* spp., supplemented with adjuvants.
- Sneh, B., Schuster, S., and Gross, S. 1983. Improvement of the insecticidal activity of *Bacillus thuringiensis var. entomocidus* on larvae of *Spodoptera littoralis* by addition of a chitinolytic bacteria, a phagostimulant, and a UV-protectant. Z. Ang. Ent. 96:77-83.
- Sobelha, A.M.K., Zidan, Z.H., Mahmoud, F.A., and Tantawy, S. 1981. Residual influence of dimilin and bactospaine on the bio-efficacy of certain synthetic pyrethroids against the cotton leafworm *Spodoptera littoralis*. *Bull. Ent. Soc. Egypt, Econ. Ser.* 12:165-170.
- Stibick, J. N. L. 1991. Genus *Spodoptera* exotic to North America. Emergency Programs Manual. Action plan. USDA/APHIS/PPQ.
- Syme, P. D. 1961. The morphology of lepidopterous eggs, with descriptions of two hundred and forty eight species. University of Toronto. Phd. thesis.
- Symmons, P.M. 1978. A model simulating mating behavior of *Spodoptera littoralis*. J. Appl. *Ecol.* 15(2):423-437.
- Tashiro, H., Murdoch, C.L., and Mitchell, V.C. 1983. Development of a survey technique for larvae of the grass webworm and other lepidopterous species in turf grass. *Env. Ent.* 12:1428-1432.
- Todd, E. L. and R. W. Poole. 1980. Keys and illustrations for the armyworm moths of the Noctuidae genus *Spodoptera guenee* from the Western Hemisphere. *Ann. Ent. Soc. Am.* 73:722-738.
- Topper, G., et al. 1984. Field trials with a nuclear polyhedrosis virus against *Spodoptera littoralis* on cotton in Egypt. *Tropical Pest Management* 30(4):372-378.
- USDA/APHIS/PPQ. 1982. Rice cutworm *Spodoptera litura* (F.) not known to occur in the U.S. or of limited distribution. 24:8 pp.
- USDA/APHIS/PPQ. 1986. Pest Recognition Sheets. Exotic Pheromone Trapping Program. U.S. Government Printing Office. 8 pp.

- USDA/APHIS/PPQ/BATS. 1982. Pests not known to occur in the U.S. or of limited distribution. Rice cutworm. Number 24.
- USDA/APHIS/PPQ/BATS. 1982. Pests not known to occur in the U.S. or of limited distribution. Egyptian Cotton worm. Number 25. 14 pp.
- USDA/APHIS/PPQ/NPAG. January 1986. Plant Pest Information Updates. Egyptian Cotton worm detected in the U.S. 1 p. Report on SEL Lot 85-16163 of *S. littoralis* in Ohio greenhouses.
- Van Lenteren, J.C. and V.H.P. Bueno. 2003. Augmentative biological control of arthropods in Latin America. *BioControl* 48: 123–139.

Venette, R.C. and E. E. Davis. 2002. Mini risk assessment.

- Vimala Devi, P.S., Y.G. Prasad, D. Anitha Chowdary, L. Mallikarjuna Rao & K. Balakrishnan. 2003. Identification of virulent isolates of the entomopathogenic fungus *Nomuraea rileyi* (F) Samson for the management of *Helicoverpa armigera* and *Spodoptera litura*; identification of virulent isolates of *N. rileyi*. *Mycopathologia* 156: 365–373.
- Ward, C.R., et al. 1980. Response of the fall armyworm and other lepidopterous pests of Bolivia to synthetic pheromones. *Florida Ent*. 63(1):151-153.
- Wheeler, Deborah A., D.A. & M. B. Isman. 2001. Antifeedant and toxic activity of *Trichilia americana* extract against the larvae *of Spodoptera litura*. *Entomologia Experimentalis et Applicata* 98: 9–16.
- Yasuda, T. 1997. Chemical cues from *Spodoptera litura* larvae elicit prey-locating behavior by the predatory stink bug *Eocanthecona furcellata*. *Entomologia Experimentalis et Applicata* 82: 349–354.
- Yoshida, H.A. and M. P. Parrella. 1985. Beet armyworm on chrysanthemums, gerbera, and bedding plants, pp. 85-89. In: First Conference on Insect and Mite Management on Ornamentals. Growers Division. Society of. American Florists.
- Yushima, T., and Y. Tamaki. 1974. Field evaluation of a synthetic sex pheromone, "Litlure", as an attractant for males of *Spodoptera litura* F. (Lepidoptera: Noctuidae). *Applied Entomology and Zoology*. 9: 147-152.
- Zaazou, M.H., M.P. Abdallah, and M.A. El-Tantawi. 1972. Synergism of different insecticides against *Spodoptera littoralis*. *Bull. Ent. Soc. Egypt.* 6:195-203.
- Zeid, M.M. and M.E. El-Defrawi. 1972. The residual effect of insecticides on the cotton leafworm *Spodoptera littoralis*. *Bull. Ent. Soc. Egypt, Econ. Res.* 6:47-52.

Zidan, Z.H., A.M.K. Sobeiha and S. Tantawy. 1981. Laboratory evaluation of synthetic pyrethroids dimilin and their combinations on mortality and biotic potential of the cotton leafworm *Spodoptera littoralis*. *Bull. Ent. Soc. Egypt*.

# Appendix A. Hosts of spodoptera

Bermuda grass	Cynodon dactylon
Carpet grass	Axonopus fissifolius (Raddi) Kuhlm
Blue couch grass	Digitaria didactyla

A.2. Preferred hosts of Spodoptera exempta.

Acidanthera	Acidanthera laxiflora
Barley	Hordeum vulgare
Hottentot-fig	Carpobrotus edulis
Cotton	Gossypium hirsutum
Finger millet	Eleusine coracana
Crabgrass	Eleusine indica
Maize	Zea mays
Oat	Avena sativa
Oxygonum	Oxygonum sinuatum
Rice	Oryza sativa
Sorghum millet	Sorghum vulgare
Sugarcane	Saccharum officinarum
Tef	Eragrostis tef
Wheat	Triticum aestivum

A.3. Preferred hosts of Spodoptera littoralis		
Beans, French and Kidney	Phaseolus vulgaris	
Beet	Beta vulgaris	
Berseem clover	Trifolium alexandrinum	
Brussels sprouts	Brassica oleracea gemmifera	
Cabbage	Brassica oleracea	
Carrot	Daucus carota sativus	
Castor	Ricinus communis	
Cauliflower	Brassica oleracea	
Cineraria	Cineraria hybrida	
Corn	Zea mays	
Cotton	Gosssypium barbadense	
Eggplant	Solanum melongena	
Finger millet	Eleusine coracana	
Garden pea	Pisum sativum	
Grape	Vitis vinifera	
Guava	Psidium guajava	
Jew's mallow	Corchorus olitorius	
Kidney beans	Phaseolus vulgaris	
Lettuce	Lactuca sativa	
Millet	Pennisetum glaucum	
Okra	Abelmoschus esculentus	
Peanut	Arachis hypogaea	
Potato	Solanum tuberosum	
Radish	Raphanus sativus	
Red pepper	Capsicum annuum	
Sesban	Sesbania sesban	
Spinach	Spinacia oleracea	
Sweet melon	Cucumis melo	
Sweet potato	Ipomoea batatas	
Tomato	Lycopersicon esculentum	
Watermelon	Citrullus lanatus	
White poplar	Populus alba	

A.4. Potential hosts of S	podoptera littoralis.
Amaranth	Amaranthus graecizans
Apple	Malus domestica
Arborvitae	Thuja orientalis
Aster	Callistephus chinensis
Banana	Musa ×paradisiaca
Bindweed	Convolvulus spp.
Blue clitoria	Clitoria ternatea
Сасао	Theobroma cacao
Cassava	Manihot esculenta
Casuarina	Casuarina equisetifolia
Confederate-rose	Hibiscus mutabilis
Chempedak	Artocarpus integer
Chrysanthemum	Chrysanthemum indicum
Citron	Citrus medica
Coconut	Cocos nucifera.
Coffee	Coffea arabica
Colocasia	Colocasia esculenta
Common mallow	Malva sylvestris
Cowpea	Vigna unguiculata
Custard-apple	Annona squamosa
Datura, white	Datura spp.
Date palm	Phoenix dactylifera
Egyptian carissa	Carissa edulis
Eucalyptus	Eucalyptus globulus
Euphorbia	Euphorbia prunifolia
Feather asparagus	Asparagus plumosus
Fenugreek	Trigonella foenum-graecum
Ficus	Ficus spp.
Flowering reed	Canna indica
Gerocorn	Penicillaria spicata
Gum-arabic	Acacia arabica
Hemp	Hibiscus cannabinus
Hollyhock	Alcea rosea
Horseradish tree	Moringa oleifera
Indigo	Indigofera tinctoria
Jute	Corchorus capsularis
Lantana	Lantana salviifolia

A.4.	Potential	hosts	of	Spodo	ptera	littoralis.
------	-----------	-------	----	-------	-------	-------------

Lucerne	Medicago sativa
Mallow, small flowered	Malva parviflora
Mandarin orange	Citrus aurantium
Mango	Mangifera indica
Spearmint	Mentha spicata
Night jasmine	Cestrum nocturnum
Onion	Allium cepa
Oxalis	Oxalis crenata
Рарауа	Carica papaya
Pigeon pea	Cajanus indicus
Plum	Prunus domestica
Pomegranate	Punica granatum
Рорру	Papaver somniferum
Prickly lettuce	Lactuca scariola
Prickly pear	<i>Opuntia</i> spp.
Purslane	Portulaca oleracea
Rice	Oryza sativa
Rose	Rosa spp.
Sacred fig	Ficus religiosa
Sand pear	Pyrus pyrifolia
Sesbania	Sesbania aergyptiacus
Shallots	Allium ascalonicum
Sissoo tree	Dalbergia sissoo
Snakeweed	Polygonum glabrum
Sodum apple	Solanum sodeomeum
Sorrel	Rumex vesicarius
Soybean	Glycine max
Sugarcane	Saccharum officinarum
Sunflower	Helianthus annuus
Sweet-William	Dianthus barbatus
Sycamore fig	Ficus variegate
Теа	Thea sinensis
Tobacco	Nicotiana tabacum
Turnip	Brassica rapa
Turnip rooted celery	Apium graveolens
Violet	Viola odorata
Wall goose-foot	Chenopodium murale
Wheat	Triticum vulgare
Zinnia	Zinnia elegans

A.5. Common hosts of Sp	odoptera litura.
Amaranth, spiny	Amaranthus viridis
Banana	Musa spp.
Beet	Beta vulgaris
Cabbage	Brassica oleracea
Castilloa rubber	Castilla elastica
Castor	Ricinus communis
Cauliflower	Brassica oleracea
Celery	Apium graveolens
Chickenweed	Portulaca quadrifida
Chickpea	Cicer arietinum
Chinese cabbage	Brassica pekinensis
Citrus	<i>Citrus</i> spp.
Clover	Trifolium spp.
Сосо	Erythroxylum coca
Cotton	Gossypium spp.
Cowpea	Vigna unguiculata
Crassocephalum	Crassocephalum crepidioides
Eggplant	Solanum melongena
Eucalyptus	<i>Eucalyptus</i> spp.
Flax	Linum usitatissimum
Gladiolas	Gladiolus spp.
Globe artichoke	Cynara scolymus
Grapes	Vitis spp.
Hemp	Cannabis sativa
Indian bean	Catalpa bignonioides
Zollinger's indigo	Indigofera zollingeriana
Jute	Corchorus capsularis
Lentil	Lens culinaris
Lettuce	Lactuca sativa
Lucerne	Medicago sativa
Maize	Zea mays
Mulberry	<i>Morus</i> spp.
Okra	Abelmoschus esculentus
Onion	Allium cepa
Рарауа	Carica papaya
Peanut	Arachis hypogaea
Pigeon pea	Cajanus cajan

A.5. C	ommon	hosts	of S	Spodop	otera	litura.
--------	-------	-------	------	--------	-------	---------

Potato	Solanum tuberosum
Rose	Rosa spp.
Sorghum	Sorghum bicolor
Soybean	Glycine max
Spinach mustard	Brassica rapa
Sweet potato	lpomoea batatas
Taro	Colocasia esculenta
Теа	Camellia sinensis
Til	Sesamum orientalis
Sesame	Sesamun indicum
Tobacco	Nicotiana tabacum
Tomato	Lycopersicon esculentum
Turmeric	Curcuma domestica
Turnip	Brassica rapa
Tree spinach	Chenopodium amaranticolor
Watermelon	Citrullus lantanus
Zinnia	Zinnia elegans

Alexandra palm	Archontophoenix alexandrae
Arrowroot	Cannas pp.
Bamboo	Bambusa spp.
Barley	Hordeum vulgare
Bermudagrass	Cynodon dactylon
Blackeye pea	Vigna catjang
Blue couch grass	Digitaria didactyla
Buffalo grass	Paspalum conjugatum
Bufflegrass	Cenchrus ciliaris
Cabbage	Brassica oleracea
Cattails	<i>Typha</i> spp.
Cereal rye	Secale cereale
Clover	Trifolium repens
Cluster palm	Actinophloeus macarthuri
Coconut	Cocos nucifera
Cotton	Gossypium barbadensis
Cowpea	Vigna unguiculata
Creeping paspalum	Paspalum scrobiculatum
Cryptomeria	<i>Cryptomeria</i> spp.
Cyperus	Cyperus kyllingia
Dalligrass	Paspalum dilatyatum
Dragon trees	<i>Dracaena</i> spp.
Fescue	<i>Festuca</i> spp.
Finger millet	Eleusine coracana
Foxtail	Setaria sphacelata
Foxtail, Bristly	Setaria verticillata
Garden bean	Phaseolus vulgaris
Garden pea	Pisum sativum
Giant reed	Arundo donax
Goose grass	Eleusine indica
Grasses	Digitaria henryi
Guinea grass	Panicum maximum
Hand-of-Mary	Vitex trifolia
Iris	Iris spp.
Isachne	Isachne globosa
Johnsongrass	Sorghum halepense
Kikuyu grass	Pennisetum clandestinum

#### A.7. Common hosts of Spodoptera mauritia.

Lettuce	Lactuca sativa					
Lovegrass	Eragrostis tenuifolia					
Madagascar palm	Chrysalidocarpus lutescens					
Maize	Zea mays					
Manila grass	Zoysia matrella					
Molasses grass	Melinis minutiflora					
Nutgrass	Kyllinga monocephala					
Nutgrasses	<i>Cyperus</i> spp.					
Nutsedge	Cyperus rotundus					
Oats	Avena sativa					
Рарауа	Carica papaya					
Pearl millet	Pennisetum glaucum					
Perennial ryegrass	Lolium perenne					
Pointed fimbristylis	Fimbristylis acuminata					
Potato	Solanum tuberosum					
Quickgrass	Agropyron repens					
Reeds	Phragmites spp.					
Rhodes grass	Chloris gayana					
Rice	Oryza sativa					
Slender sedge	Cyperus gracilis					
Smilax	Asparagus asparagoides					
Sorghum	Sorghum bicolor					
St. Augustine grass	Stenotaphrum secundatum					
Sugarcane	Saccharum officinarium					
Tobacco	Nicotiana tabacum					
Tomato	Lycopersicon esculentum					
Triodia	Triodia spp.					
Tropical carpetgrass	Axonopus compressus					
Wheat	Triticum aestivum					

A.8. Secondary hosts of *Spodoptera ochrea*.

Alfalfa	Medicago sativa
Beets	Beta vulgaris
Carrots	Daucus carota

A.9. Secondary hosts of *Spodoptera pectin*.

Purple nut sedge	Cyperus rotundus			
Rice	Oryza sativa			
Sugarcane	Saccharum officinarum			

A.10. Secondary hosts of Spodoptera triturata.

Bermuda grass	Cynodon dactylon				
Maize	Zea mays				
Sugarcane	Saccharum officinarum				

# Appendix B. Field guide

### Eggs

Egg masses (Figure B.1) with the following characters are **likely** members of the genus *Spodoptera*:

- Round shape AND
- Upright with a small pore on top AND
- Scales (black, cream or gray) cover the eggs AND
- Outer membrane with about 40 to 50 longitudinal ribs



B 1. Eggs of *S. eridania* (left); larvae of *S. litura* (right) hatching from an egg mass. Images courtesy of P. Marquez and the Macleay Museum, University of Sydney.

#### Adults

Adults (Figure B.2) with the following characters are **likely** members of the genus *Spodoptera*:

- White v-shaped forewing marking that resembles a narrow two pronged fork pointed away from the body, AND
- White, glossy hind wing

Adults with the previous AND following characters are **very likely** members of the genus *Spodoptera* especially if the moth was found on an appropriate host:

- White patch on the highest point of the forewing, AND
- Oblique whitish band, extending from mid-costa to mid-forewing cell, AND
- Forewings with circular and kidney-shaped spots (could be partially hidden by the oblique band), AND
- Wingspan of 16-44 mm





B 2. Top: *Spodoptera* spp. (Courtesy of Department for Environment, Food and Rural Affairs, UK.). Bottom: *S. litura*. (Courtesy of Crop Protection and Plant Quarantine, Dept of Agriculture, Malaysia.)

	This report is authorized by law (7 U.S.C. 147a). While your cooperation is needed to make an accurate record			spond		See re	everse for addition	al OMB informa		M APPROVED NO. 0579-0010
U.S. DEPARTMENT OF AGRICULTURE ANIMAL AND PLANT HEALTH INSPECTION SERVICE SPECIMENS FOR DETERMINATION Pest Data Section – (			vritten. Item 1 - ed by collector's gle): 83-JJD-001 ection – Comple	int information requested. Press hard and print legibly 1 - assign number for each collection beginning with or's initials and collector's number. Example (collector, 001. mplete Items 14, 15 and 16 or 19 or 20 and 21 as ms 17 and 18 if a trap was used. <b>FOR IIBIII USE</b> LOT NO. <b>PRIORITY</b>						
	1. COLLECTION NUMBER	2. DATE MO	DA Y	/R						
	4. NAME OF SENDER						erator		Other	
RIGIN				SITE	5. TYPE OF PROPERTY (Farm, Feedmill, Nursery, etc.)					
SENDER AND ORIGIN	6. ADDRESS OF SENDER				7. N	7. NAME AND ADDRESS OF PROPERTY OR OWNER				
ENDER	<u> </u>					COUNTRY/				
S	21 8 RF		ENTIFICATION	NUTERCEPTION	L Applicable Items)					
	A. Biological Control (Target Pest Name	)			E. Livestock, Domestic Animal Pest					
PURPOSE	B. Damaging Crops/Plants C. Suspected Pest of Regulatory Concern (Expla				F. G.		Possible Immigra Survey <i>(Explain</i>		,	
PUR	D. Stored Product Pest		.NG)		H.		Other <i>(Explain in</i>		)	
	9. IF PROMPT OR URGENT IDENTIFICATION IS REQUEST	ED, PLEASE P	ROVIDE A BRI	EF EX	PLANA	TION	UNDER "REMAR	KS".		
4	10. HOST INFORMATION NAME OF HOST (Scientific name when possible)				11. QUANTITY OF HOST         NUMBER OF         ACRES/PLANTS         PLANTS AFFECTED (Insert figure and indicate Indicat					
DATA	12. PLANT DISTRIBUTION     13. PLANT PARTS AFFECTED									
HOST		Leaves, Upper Surface Trunk/Bark			Bulbs, Tubers, Corms Seeds Buds Flowers Fruits or Nuts					
		INSECTS			NEMA					
	FEW     NUMBER       COMMON     SUBMITTED	E PUPAE ADULTS			CAST SKIN		EGGS	NYMPHS	JUVS.	CYSTS
DATA	ABUNDANT ALIVE									
PEST D/		E OF TRAP AN	ND LURE				18. TRAP NU	JMBER		<u> </u>
	19. PLANT PATHOLOGY – PLANT SYMPTOMS ("X" one and						1			
	20. WEED DENSITY	21. WEED	GROWTH STAU		ATIVE		] FLOWERING/	FRUITING		
	22. REMARKS									
	23. TENTATIVE DETERMINATION									
24. DETERMINATION AND NOTES (Not for Field Use)           FOR IIBIII USE           DATE RECEIVED										
								NO. LABEL SORTEE		
								DATE AC	RED	

SIGNATURE

ſ

DATE

PPQ FORM 391 Previous editions are obsolete. (AUG 02)

This is a 6-Part form. Copies must be disseminated as follows:

PART 1 – PPQ	PART 2 – RETUR	N T	O SUBMITTER AFTER IDENTIFICATION
PART 4 – INTERMED	IATE IDENTIFIER		PART 5 – INTERMEDIATE IDENTIFIER

PART 3 – IIBIII OR FINAL IDENTIFIER

RR

#### **OMB** Information

According to the Paperwork Reduction Act of 1995, no persons are required to respond to a collection of information unless it displays a valid OMB control number. The valid OMB control number for this information collection is 0579-0010. The time required to complete this information collection is estimated to average .25 hours per response, including the time for reviewing instructions, searching existing data sources, gathering and maintaining the data needed, and completing and reviewing the collection of information.

#### Instructions

Use PPQ Form 391, Specimens for Determination, for domestic collections (warehouse inspections, local and individual collecting, special survey programs, export certification).

BLOCK	INSTRUCTIONS			
	1. Assign a number for each collection beginning the year, followed by the collector's initials and collector's number			
1	<b>EXAMPLE</b> In 2001, Brian K. Long collected his first specimen for determination of the vear. His first collection number is 01-BLK-001			
	2. Enter the collection number			
2	Enter date			
3	Check block to indicate Agency submitting specimens for identification			
4	Enter name of sender			
5	Enter type of property specimen obtained from (farm, nursery, feedmill, etc.)			
6	Enter address			
7	Enter name and address of property owner			
8A-8L	Check all appropriate blocks			
9	Leave Blank			
10	Enter scientific name of host, if possible			
11	Enter quantity of host and plants affected			
12	Check block to indicate distribution of plant			
13	Check appropriate blocks to indicate plant parts affected			
14	Check block to indicate pest distribution			
15	<ul> <li>Check appropriate block to indicate type of specimen</li> <li>Enter number specimens submitted under appropriate column</li> </ul>			
16	Enter sampling method			
17	Enter type of trap and lure			
18	Enter trap number			
19	Enter X in block to indicate isolated or general plant symptoms			
20	Enter X in appropriate block for weed density			
21	Enter X in appropriate block for weed growth stage			
22	Provide a brief explanation if Prompt or URGENT identification is requested			
23	Enter a tentative determination if you made one			
24	Leave blank			

#### **Distribution of PPQ Form 391**

Distribute PPQ Form 391 as follows:

1. Send Original along with the sample to your Area Identifier.

2. Retain and file a copy for your records.