

# **2002 Census of Agriculture County Profile**

# Posey, Indiana



396 farms in 2002, 482 farms in 1997, down 18 percent.

#### Land in farms

191,886 acres in 2002, 197,781 acres in 1997, down 3 percent.

#### Average size of farm

485 acres in 2002, 410 acres in 1997, up 18 percent.

#### **Market Value of Production**

\$50,440,000 in 2002, \$60,134,000 in 1997, down 16 percent. Crop sales accounted for \$42,629,000 of the total value in 2002. Livestock sales accounted for \$7,811,000 of the total value in 2002.

# Market Value of Production, average per farm

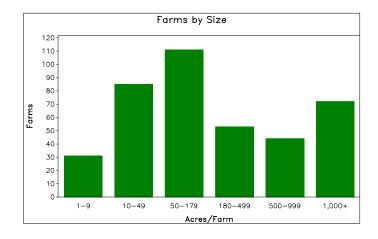
\$127,373 in 2002, \$124,759 in 1997, up 2 percent.

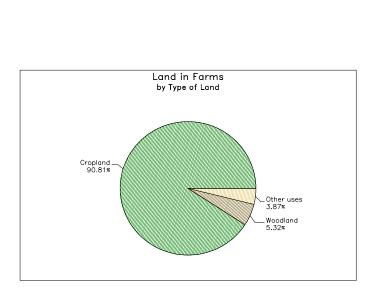
#### **Government Payments**

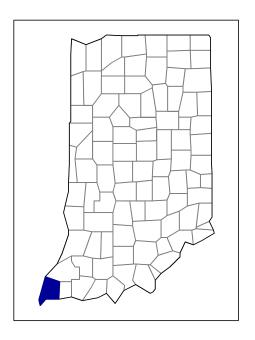
\$2,773,000 in 2002, \$2,647,000 in 1997, up 5 percent.

#### Government Payments, average per farm receiving payments

\$13,207 in 2002, \$9,127 in 1997, up 45 percent.







# 2002 Census of Agriculture **County Profile**

## United States Department of Agriculture, Indiana Agricultural Statistics Service

#### Posey, Indiana

Ranked items among the 92 state counties and 3,078 U.S. counties, 2002

Item	Quantity	State Rank	Universe 1	U.S. Rank	Universe 1
MARKET VALUE OF AGRICULTURAL PRODUCTS SOLD (\$1,000)					
Total value of agricultural products sold Value of crops including nursery and greenhouse Value of livestock, poultry, and their products	50,440 42,629 7,811	43 30 58	92 92 92	1,158 582 2,063	3,075 3,070 3,070
VALUE OF SALES BY COMMODITY GROUP (\$1,000)					
Grains, oilseeds, dry beans, and dry peas Tobacco Cotton and cottonseed Vegetables, melons, potatoes, and sweet potatoes Fruits, tree nuts, and berries Nursery, greenhouse, floriculture, and sod Cut Christmas trees and short rotation woody crops Other crops and hay Poultry and eggs Cattle and calves Milk and other dairy products from cows Hogs and pigs Sheep, goats, and their products Horses, ponies, mules, burros, and donkeys Aquaculture	40,834 - (D) 130 (D) (D) 176 2,389 573 1,702 3,084 (D) 58 (D)	27 (D) 35 (D) (D) 78 30 85 40 55 (D) 73 (D)	92 35 - 88 86 91 73 92 91 92 87 92 92 92	337 (D) 1,119 (D) (D) 2,586 788 2,717 1,100 603 (D) 2,269 (D)	2,871 560 656 2,747 2,638 2,708 1,774 3,046 2,918 3,053 2,493 2,919 2,997 3,014 1,520
Other animals and other animal products	(D)	(D)	88	(D)	2,727
TOP LIVESTOCK INVENTORY ITEMS (number)					
Turkeys Hogs and pigs Cattle and calves Ostriches Horses and ponies	(D) 21,229 2,850 (D) 313	11 52 79 1 84	77 92 92 17 92	(D) 505 2,723 (D) 2,593	2,328 2,926 3,059 685 3,065
TOP CROP ITEMS (acres)					
Soybeans Corn for grain All Wheat for grain Forage - land used for all hay and haylage, grass silage, and greenchop Sorghum for grain	86,289 74,103 30,222 2,089 1,910	23 26 1 83 1	92 92 92 92 92 30	333 329 361 2,722 376	2,076 2,592 2,517 3,059 1,307

## **Other County Highlights**

<b>Economic Characteristics</b>	Quantity	<b>Operator Characteristics</b>	Quantity
Farms by value of sales		Principal operators by primary occupation:	
Less than \$1,000	69	Farming	256
\$1,000 to \$2,499	24	Other	140
\$2,500 to \$4,999	30		
\$5,000 to \$9,999	21	Principal operators by sex:	
\$10,000 to \$19,999	38	Male	367
\$20,000 to \$24,999	11	Female	29
\$25,000 to \$39,999	20		
\$40,000 to \$49,999	16	Average age of principal operator (years)	53.3
\$50,000 to \$99,999	39		
\$100,000 to \$249,999	55	All operators <sup>2</sup> by race:	
\$250,000 to \$499,999	49	White	571
\$500,000 or more	24	Black or African American	-
		American Indian or Alaska Native	-
Total farm production expenses (\$1,000)	42,552	Native Hawaiian or Other Pacific Islander	-
Average per farm (\$)	107,185	Asian	-
		More than one race	_
Net cash farm income of operation (\$1,000)	12,412		
Average per farm (\$)	31,265	All operators 2 of Spanish, Hispanic, or Latino Origin	_

<sup>(</sup>D) Cannot be disclosed. (Z) Less than half of the unit shown. See "Census of Agriculture, Volume 1, Geographic Area Series" for complete footnotes.

<sup>1</sup> Universe is number of counties in state or U.S. with item.

<sup>2</sup> Data were collected for a maximum of three operators per farm.