# Conflict of Interest and Clinical Re\$earch:

Ethical and Regulatory Aspects of Clinical Research
Sep 26th, 2007

Cary P. Gross, M.D.
Yale University School of Medicine

# Disclosure

- Research Support:
  - Boehringer-Ingelheim
  - Glaxo Smith Klein

# Disclosure

- Research Support:
  - Boehringer-Ingelheim
  - Glaxo Smith Klein

Use Plavix!

Use Plavix!

Use Plavix!

# Disclosure

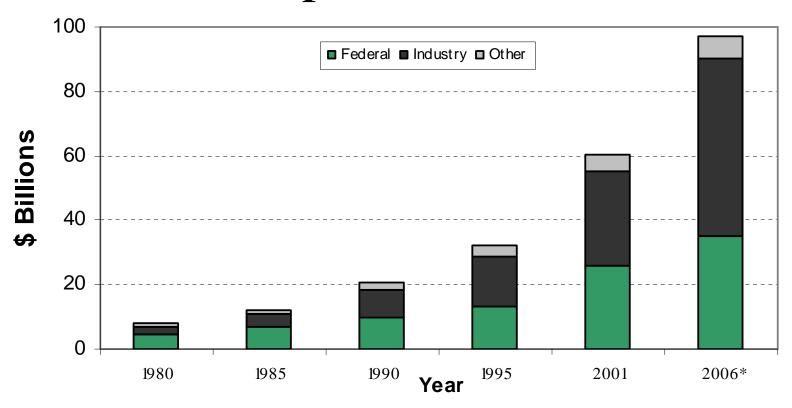
- Research Support:
  - Boehringer-Ingelheim
  - Glaxo Smith Klein

# Conflict of Interest and Clinical Research Objectives

- Evolution of the medical research landscape
- How financial conflicts bias science, scientists, and institutions
- Repairing the system

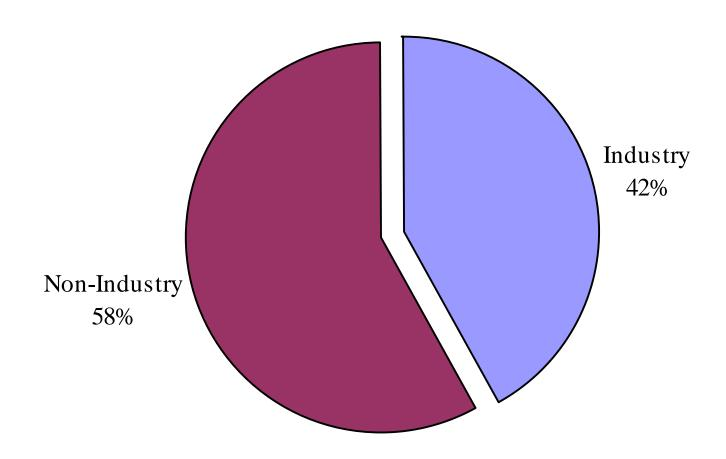
# I - Evolution of the Research Landscape

# National Biomedical Research Expenditures



Source: PhRMA Industry Profile 2007; Moses et al. JAMA 2005. \* Estimated

# Sponsorship of published RCTs



Gross et al. *BMJ*, 2002.

## Prevalence of financial conflicts

- 22% of community internists participated in industry trials in 2003
- 28% of faculty received industry research funds (1996)
- 124 academic institutions held equity in businesses engaged in research at the same institution
- 36% of IRB members (2006)

# Financial Conflict of Interest

"Situations in which financial considerations may compromise, or have the appearance of compromising, an investigator's judgement in conducting or reporting research."

# Many types of conflicts

## • Non-financial

- Desire to prove prior hypotheses were correct
- Self-promotion/peer recognition
- Political agendas
- Religious beliefs

## • Financial

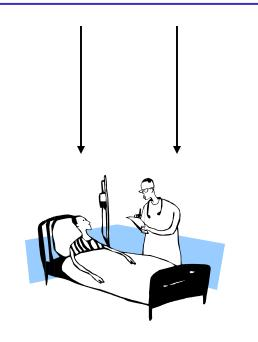
- Study support
- Investigator support to conduct a study
- Other:
  - Royalties/patents
  - Expert Witness
  - "Insider" Information

# II - How COI Can Promote Bias




# Bench to Bedside

Scientific Evidence

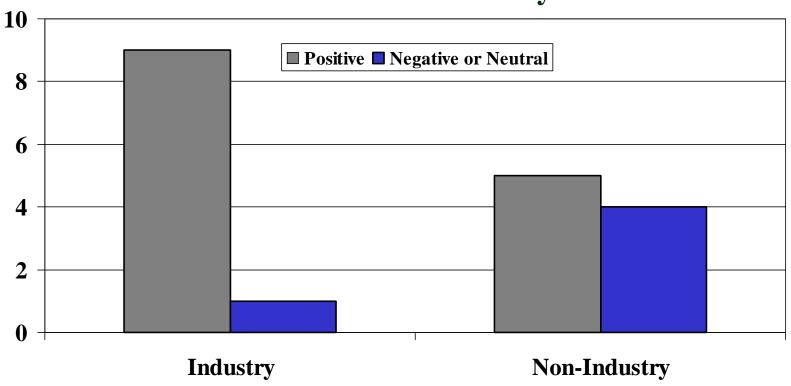


# Bench to Bedside



# Suppressing dissemination of evidence: SSRI RCTs in Children

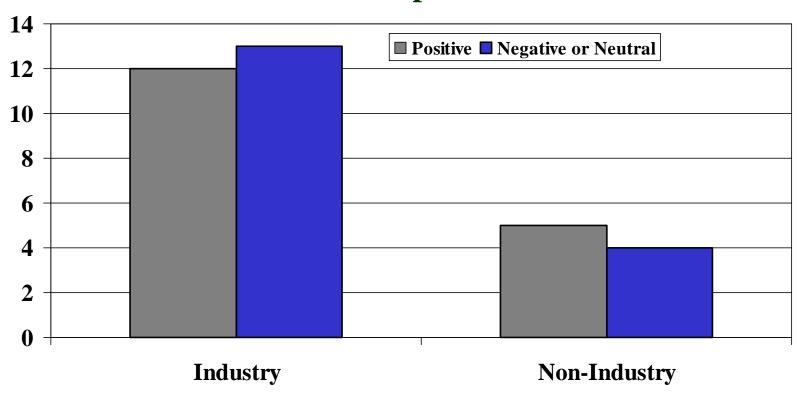
## **Published Studies Only**



Source: Goozner et al, Center for Science in the Public Interest, 2004

# Suppressing dissemination of evidence: SSRI vs. Placebo in Children

## **Published and Unpublished Studies**



Source: Goozner et al, Center for Science in the Public Interest, 2004

# Bayer and Cerivastatin

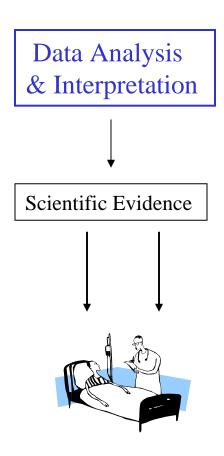
- July 1999 trial data:
  - High Dose Cerivastatin → CPK <sup>†††</sup> in 12%
  - No further study of high dose cerivastatin

# Bayer and Cerivastatin

- July 1999 trial data:
  - High Dose Cerivastatin → CPK † in 12%
  - No further study of high dose cerivastatin
- August 1999 Bayer internal document:

"The large percentage of patients experiencing CK elevations led to a consensus not to publish the results of this study"

# Bench to Bedside

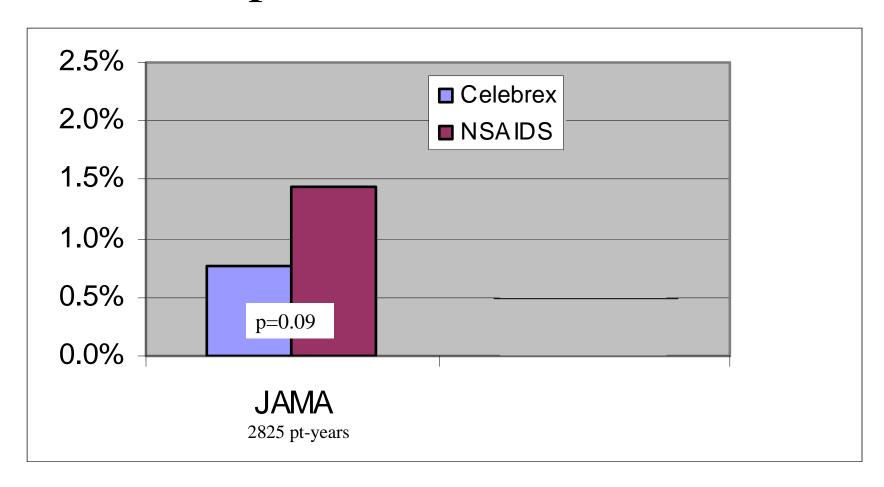


Celecoxib
Long-term
Arthritis
Safety
Study

# CLASS Design

- RCT
- Celecoxib Vs. NSAIDS
- 1° Endpoint: Complicated Ulcer

# CLASS Study: Incidence of ulcer complications at 6 months



Sources: Silverstein et al, JAMA; 2000; 284; 1247-55 FDA Arthritis Advisory Panel, February 7, 2001

# Study Conclusions in JAMA

## Manuscript:

"Celecoxib associated with lower incidence of symptomatic and ulcer complications combined"

Silverstein et al, JAMA; 2000; 284; 1247-55

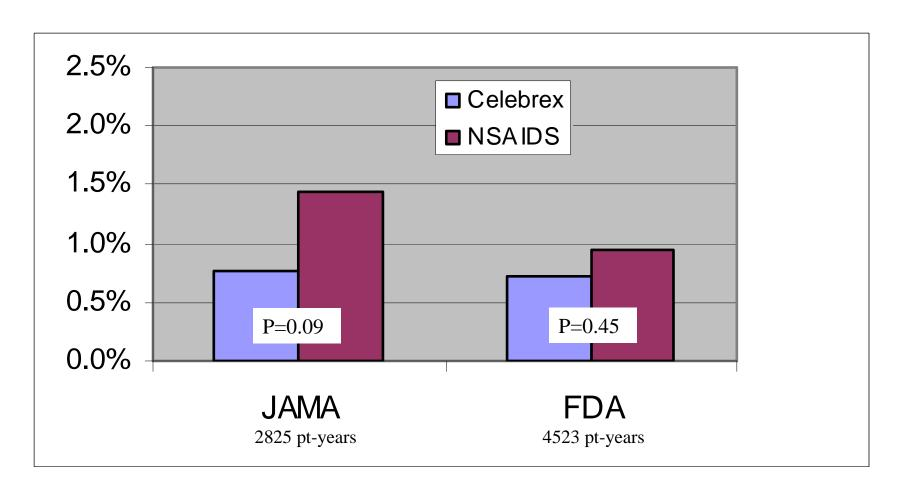
## **Editorial**:

"....suggests that Celecoxib is effective at reducing the risk of symptomatic ulcers.....However, because this prospective analysis was limited to six months, careful future analysis will be required...."

M Wolfe, JAMA; 2000; 284; 1297-9

# CLASS Study:

## JAMA 6 month vs. complete 12 month follow-up



Sources: Silverstein et al, JAMA; 2000; 284; 1247-55 FDA Arthritis Advisory Panel, February 7, 2001 "I am furious...I wrote the editorial. I looked like a fool - but all I had available to me was the data presented in the article."

M Wolfe, Washington Post, August 2001

"We are functioning on a level of trust that was....broken."

C. DeAngelis, Washington Post, August 2001

# (rofecoxib)

vioxx.com



CLAIRE BOMBARDIER, M.D., LOREN LAINE, M.D., ALISE REICIN, M.D., DEBORAH SHAPIRO, DR.P.H.,
RUBEN BURGOS-VARGAS, M.D., BARRY DAVIS, M.D., PH.D., RICHARD DAY, M.D., MARCOS BOSI FERRAZ, M.D., PH.D.,
CHRISTOPHER J. HAWKEY, M.D., MARC C. HOCHBERG, M.D., TORE K. KVIEN, M.D.,
AND THOMAS J. SCHNITZER, M.D., PH.D., FOR THE VIGOR STUDY GROUP

#### **ABSTRACT**

Background Each year, clinical upper gastrointestinal events occur in 2 to 4 percent of patients who are taking nonselective nonsteroidal antiinflammatory drugs (NSAIDs). We assessed whether rofecoxib, a selective inhibitor of cyclooxygenase-2, would be associated with a lower incidence of clinically important upper gastrointestinal events than is the nonselective NSAID naproxen among patients with rheumatoid arthrifis.

Methods We randomly assigned 8076 patients who were at least 50 years of age (or at least 40 years of age and receiving long-term glucocorticoid therapy) and who had rheumatoid arthritis to receive either 50 mg of rofecoxib daily or 500 mg of naproxen twice daily. The primary end point was confirmed clinical upper gastrointestinal events (gastroduodenal perforation or obstruction, upper gastrointestinal bleeding, and symptomatic gastroduodenal ulcers).

Results Rofecoxib and naproxen had similar efficacy against rheumatoid arthritis. During a median follow-up of 9.0 months, 2.1 confirmed gastrointestinal events per 100 patient-years occurred with rofecoxib, as compared with 4.5 per 100 patient-years with naproxen (relative risk, 0.5; 95 percent confidence interval, 0.3 to 0.6; P<0.001). The respective rates of complicated confirmed events (perforation, obstruction, and severe upper gastrointestinal bleeding) were 0.6 per 100 patient-years and 1.4 per 100 patient-years (relative risk, 0.4; 95 percent confidence interval, 0.2) to 0.8; P=0.005). The incidence of myocardial infarction was lower among patients in the naproxen group than among those in the refecoxib group (0.1 percent vs. 0.4 percent; relative risk, 0.2; 95 percent confidence interval, 0.1 to 0.7); the overall mortality rate and the rate of death from cardiovascular causes were similar in the two groups.

Conclusions In patients with rheumatoid arthritis, treatment with rofecoxib, a selective inhibitor of cyclooxygenase-2, is associated with significantly fewer clinically important upper gastrointestinal events than treatment with naproxen, a nonselective inhibitor. (N Engl J Med 2000;343:1520-8.)

©2000, Massachusetts Medical Society.

ONSTEROIDAL antiinflammatory drugs (NSAIDs) are among the most commonly used medications in the world.¹ A major factor limiting their use is gastrointestinal toxicity. Although endoscopic studies reveal that gastric or duodenal ulcers develop in 15 to 30 percent of patients who regularly take NSAIDs,² the chief concern is clinically important gastrointestinal problems, such as bleeding. It has been estimated that more than 100,000 patients are hospitalized and 16,500 die each vear in the United States as a result of NSAID-associated gastrointestinal events.³,4

Most NSAIDs inhibit both cyclooxygenase-1 and cyclooxygenase-2, isoenzymes involved in the synthesis of prostaglandins.<sup>5</sup> Cyclooxygenase-1 is constitutively expressed and generates prostanoids involved in the maintenance of the integrity of gastrointestinal mucosa and platelet aggregation,<sup>6</sup> whereas at sites of inflammation, cyclooxygenase-2 is induced to generate prostaglandins that mediate inflammation and pain.<sup>7</sup> The antiinflammatory effects of nonselective NSAIDs (those that inhibit both cyclooxygenase-1 and cyclooxygenase-2) therefore appear to be mediated through the inhibition of cyclooxygenase-2,<sup>8</sup> whereas their harmful effects in the gastrointestinal tract as well as their antiplatelet effects are believed to occur primarily through the inhibition of cyclooxygenase-1.<sup>5</sup>

Agents that selectively inhibit cyclooxygenase-2 have antiinflammatory and analgesic effects that are simi-

From the Institute for Work and Health, Mount Sinai Hospital, and the University Health Network, Toronto (C.B.); the Gastrointestinal Division Department of Medicine, University of Southern California School of Medicine, Los Angeles (L.L.); Merck, Rahway, N.J. (A.R., D.S.); the Faculty of Medicine and Research Division, Universidad Nacional Autonoma de Mexico, and Hospital General de Mexico, Mexico City, Mexico (R.B.-V.); University of Texas-Houston School of Public Health, Houston (B.D.): the Department of Clinical Pharmacology, University of New South Wales and St. Vincent's Hospital, Sydney, Australia (R.D.); the Division of Rheumatology, Department of Medicine, Escola Paulista de Medicina, Universidade Federal de São Paulo, São Paulo, Brazil (M.B.F.); the Division of Gastroenterology, School of Medical and Surgical Sciences, University Hospital, Nottingham, United Kingdom (C.I.H.); the Division of Rheumatol ogy and Clinical Immunology, University of Maryland, Baltimore (M.C.H.); Oslo City Department of Rheumatology, and Diakonhiemmet Hospital, Oslo, Norway (T.K.K.); and the Office of Clinical Research and Training, Northwestern University School of Medicine, Chicago (T.J.S.). Address reprint requests to Dr. Bombardier at the Institute for Work and Health, 250 Bloor St. E., Suite 702, Toronto, ON M4W 1E6, Canada, or at claire.bombardier@

# VIGOR results:

# vigorously reported?

Outcome (9-months f/u)	Rofecoxib (n=4,047)	Naproxen (n=4,029)	Relative Risk	P-value
Arthritis Disability Score Δ	-0.11	-0.12	-	NS
GI Bleeds*				
Total	2.1	4.5	0.5	< 0.001
Complicated	0.6	1.4	0.4	0.005
Myocardial Infarction	0.4%	0.1%	4.0	< 0.05

<sup>\* (</sup>per 100 pt-year)

# Internal Merck Correspondence

"It is a shame but it is a low incidence and it is mechanism based as we worried it was."

Ed Scolnick, Chief Scientist, Merck

Email correspondence, March 9, 2000 Krumholz et al. BMJ, 2007

# Publication of Results

- Cardiac follow-up data terminated 1 month early
  - 3 cardiac events not counted (all in Vioxx group)
- Absolute number of events not reported

CLAIRE BOMBARDIER, M.D., LOREN LAINE, M.D., ALISE REICIN, M.D., DEBORAH SHAPIRO, DR.P.H.,
RUBEN BURGOS-VARGAS, M.D., BARRY DAVIS, M.D., PH.D., RICHARD DAY, M.D., MARCOS BOSI FERRAZ, M.D., PH.D.,
CHRISTOPHER J. HAWKEY, M.D., MARC C. HOCHBERG, M.D., TORE K. KVIEN, M.D.,
AND THOMAS J. SCHNITZER, M.D., PH.D., FOR THE VIGOR STUDY GROUP

#### **ABSTRACT**

Background Each year, clinical upper gastrointestinal events occur in 2 to 4 percent of patients who are taking nonselective nonsteroidal antiinflammatory drugs (NSAIDs). We assessed whether rofecoxib, a selective inhibitor of cyclooxygenase-2, would be associated with a lower incidence of clinically important upper gastrointestinal events than is the nonselective NSAID naproxen among patients with rheumatoid arthritis

Methods We randomly assigned 8076 patients who were at least 50 years of age (or at least 40 years of age and receiving long-term glucocorticoid therapy) and who had rheumatoid arthritis to receive either 50 mg of rofecoxib daily or 500 mg of naproxen twice daily. The primary end point was confirmed clinical upper gastrointestinal events (gastroduodenal perforation or obstruction, upper gastrointestinal bleeding, and symptomatic gastroduodenal ulcers).

Results Rofecoxib and naproxen had similar efficacy against rheumatoid arthritis. During a median follow-up of 9.0 months, 2.1 confirmed gastrointestinal events per 100 patient years occurred with refecoxib, as compared with 4.5 per 100 patient-years with naproxen (relative risk, 0.5; 95 percent confidence interval, 0.3 to 0.6; P<0.001). The respective rates of complicated confirmed events (perforation, obstruction, and severe upper gastrointestinal bleeding) were 0.6 per 100 patient-years and 1.4 per 100 patient-years (relative risk, 0.4; 95 percent confidence interval, 0.2) to 0.8; P=0.005). The incidence of myocardial infarction was lower among patients in the naproxen group than among those in the refecoxib group (0.1 percent vs. 0.4 percent; relative risk, 0.2; 95 percent confidence interval, 0.1 to 0.7); the overall mortality rate and the rate of death from cardiovascular causes were similar in the two groups.

Conclusions In patients with rheumatoid arthritis, treatment with rofecoxib, a selective inhibitor of cyclooxygenase-2, is associated with significantly fewer clinically important upper gastrointestinal events than treatment with naproxen, a nonselective inhibitor. (N Engl J Med 2000;343:1520-8.)

©2000, Massachusetts Medical Society.

ONSTEROIDAL antiinflammatory drugs (NSAIDs) are among the most commonly used medications in the world.¹ A major factor limiting their use is gastrointestinal toxicity. Although endoscopic studies reveal that gastric or duodenal ulcers develop in 15 to 30 percent of patients who regularly take NSAIDs,² the chief concern is clinically important gastrointestinal problems, such as bleeding. It has been estimated that more than 100,000 patients are hospitalized and 16,500 die each year in the United States as a result of NSAID-associated gastrointestinal events.³,4

Most NSAIDs inhibit both cyclooxygenase-1 and cyclooxygenase-2, isoenzymes involved in the synthesis of prostaglandins. Cyclooxygenase-1 is constitutively expressed and generates prostanoids involved in the maintenance of the integrity of gastrointestinal mucosa and platelet aggregation, whereas at sites of inflammation, cyclooxygenase-2 is induced to generate prostaglandins that mediate inflammation and pain. The antiinflammatory effects of nonselective NSAIDs (those that inhibit both cyclooxygenase-1 and cyclooxygenase-2) therefore appear to be mediated through the inhibition of cyclooxygenase-2, whereas their harmful effects in the gastrointestinal tract as well as their antiplatelet effects are believed to occur primarily through the inhibition of cyclooxygenase-1.5

Agents that selectively inhibit cyclooxygenase-2 have antiinflammatory and analgesic effects that are simi-

From the Institute for Work and Health, Mount Sinai Hospital, and the University Health Network, Toronto (C.B.); the Gastrointestinal Division Department of Medicine, University of Southern California School of Medicine, Los Angeles (L.L.); Merck, Rahway, N.J. (A.R., D.S.); the Faculty of Medicine and Research Division, Universidad Nacional Autonoma de Mexico, and Hospital General de Mexico, Mexico City, Mexico (R.B.-V.); University of Texas-Houston School of Public Health, Houston (B.D.): the Department of Clinical Pharmacology, University of New South Wales and St. Vincent's Hospital, Sydney, Australia (R.D.); the Division of Rheumatology, Department of Medicine, Escola Paulista de Medicina, Universidade Federal de São Paulo, São Paulo, Brazil (M.B.F.); the Division of Gastroenterology, School of Medical and Surgical Sciences, University Hospital, Nottingham, United Kingdom (C.I.H.); the Division of Rheumatol ogy and Clinical Immunology, University of Maryland, Baltimore (M.C.H.); Oslo City Department of Rheumatology, and Diakonhiemmet Hospital, Oslo, Norway (T.K.K.); and the Office of Clinical Research and Training, Northwestern University School of Medicine, Chicago (T.J.S.). Address reprint requests to Dr. Bombardier at the Institute for Work and Health, 250 Bloor St. E., Suite 702, Toronto, ON M4W 1E6, Canada, or at claire.bombardier@

CLAIRE BOMBARDIER, M.D., LOREN LAINE, M.D., ALISE REICIN, M.D., DEBORAH SHAPIRO, DR.P.H.,
RUBEN BURGOS-VARGAS, M.D., BARRY DAVIS, M.D., PH.D., RICHARD DAY, M.D., MARCOS BOSI FERRAZ, M.D., PH.D.,
CHRISTOPHER J. HAWKEY, M.D., MARC C. HOCHBERG, M.D., TORE K. KVIEN, M.D.,
AND THOMAS J. SCHNITZER, M.D., PH.D., FOR THE VIGOR STUDY GROUP

#### **ABSTRACT**

Background Each year, clinical upper gastrointestinal events occur in 2 to 4 percent of patients who are taking nonselective nonsteroidal antiinflammatory drugs (NSAIDs). We assessed whether rofecoxib, a selective inhibitor of cyclooxygenase-2, would be associated with a lower incidence of clinically important upper gastrointestinal events than is the nonselective NSAID naproxen among patients with rheumatoid arthrifis.

Methods We randomly assigned 8076 patients who were at least 50 years of age (or at least 40 years of age and receiving long-term glucocorticoid therapy) and who had rheumatoid arthritis to receive either 50 mg of rofecoxib daily or 500 mg of naproxen twice daily. The primary end point was confirmed clinical upper gastrointestinal events (gastroduodenal perforation or obstruction, upper gastrointestinal bleeding, and symptomatic gastroduodenal ulcers).

Results Rofecoxib and naproxen had similar efficacy against rheumatoid arthritis. During a median follow-up of 9.0 months, 2.1 confirmed gastrointestinal events per 100 patient-years occurred with rofecoxib, as compared with 4.5 per 100 patient-years with naproxen (relative risk, 0.5, 95 percent confidence interval, 0.3 to 0.6; P<0.001). The respective rates of complicated confirmed events (perforation, obstruction, and severe upper gastrointestinal bleeding) were 0.6 per 100 patient-years and 1.4 per 100 patient-years relative risk, 0.4; 95 percent confidence interval, 0.2 to 0.8; P=0.005). The incidence of myocardial infare tion was lower among patients in the naproxen group than among those in the referexib group (0.1 percent vs. 0.4 percent; relative risk, 0.2; 95 percent confidence interval, 0.1 to 0.7); the overall mortality rate and the rate of death from cardiovascular causes were similar in the two groups.

Conclusions In patients with rheumatoid arthritis, treatment with rofecoxib, a selective inhibitor of cyclooxygenase-2, is associated with significantly fewer clinically important upper gastrointestinal events than treatment with naproxen, a nonselective inhibitor. (N Engl J Med 2000;343:1520-8.)

©2000, Massachusetts Medical Society.

ONSTEROIDAL antiinflammatory drugs (NSAIDs) are among the most commonly used medications in the world.¹ A major factor limiting their use is gastrointestinal toxicity. Although endoscopic studies reveal that gastric or duodenal ulcers develop in 15 to 30 percent of patients who regularly take NSAIDs,² the chief concern is clinically important gastrointestinal problems, such as bleeding. It has been estimated that more than 100,000 patients are hospitalized and 16,500 die each vear in the United States as a result of NSAID-associated gastrointestinal events.³,⁴

Most NSAIDs inhibit both cyclooxygenase-1 and cyclooxygenase-2, isoenzymes involved in the synthesis of prostaglandins.<sup>5</sup> Cyclooxygenase-1 is constitutively expressed and generates prostanoids involved in the maintenance of the integrity of gastrointestinal mucosa and platelet aggregation,<sup>6</sup> whereas at sites of inflammation, cyclooxygenase-2 is induced to generate prostaglandins that mediate inflammation and pain.<sup>7</sup> The antiinflammatory effects of nonselective NSAIDs (those that inhibit both cyclooxygenase-1 and cyclooxygenase-2) therefore appear to be mediated through the inhibition of cyclooxygenase-2,<sup>8</sup> whereas their harmful effects in the gastrointestinal tract as well as their antiplatelet effects are believed to occur primarily through the inhibition of cyclooxygenase-1.<sup>5</sup>

Agents that selectively inhibit cyclooxygenase-2 have antiinflammatory and analgesic effects that are simi-

From the Institute for Work and Health, Mount Sinai Hospital, and the University Health Network, Toronto (C.B.); the Gastrointestinal Division Department of Medicine, University of Southern California School of Medicine, Los Angeles (L.L.); Merck, Rahway, N.J. (A.R., D.S.); the Faculty of Medicine and Research Division, Universidad Nacional Autonoma de Mexico, and Hospital General de Mexico, Mexico City, Mexico (R.B.-V.); University of Texas-Houston School of Public Health, Houston (B.D.): the Department of Clinical Pharmacology, University of New South Wales and St. Vincent's Hospital, Sydney, Australia (R.D.); the Division of Rheumatology, Department of Medicine, Escola Paulista de Medicina, Universidade Federal de São Paulo, São Paulo, Brazil (M.B.F.); the Division of Gastroenterology, School of Medical and Surgical Sciences, University Hospital, Nottingham, United Kingdom (C.I.H.); the Division of Rheumatol ogy and Clinical Immunology, University of Maryland, Baltimore (M.C.H.); Oslo City Department of Rheumatology, and Diakonhiemmet Hospital, Oslo, Norway (T.K.K.); and the Office of Clinical Research and Training, Northwestern University School of Medicine, Chicago (T.J.S.). Address reprint requests to Dr. Bombardier at the Institute for Work and Health, 250 Bloor St. E., Suite 702, Toronto, ON M4W 1E6, Canada, or at claire.bombardier@

CLAIRE BOMBARDIER, M.D., LOREN LAINE, M.D., ALISE REICIN, M.D., DEBORAH SHAPIRO, DR.P.H.,
RUBEN BURGOS-VARGAS, M.D., BARRY DAVIS, M.D., PH.D., RICHARD DAY, M.D., MARCOS BOSI FERRAZ, M.D., PH.D.,
CHRISTOPHER J. HAWKEY, M.D., MARC C. HOCHBERG, M.D., TORE K. KVIEN, M.D.,
AND THOMAS J. SCHNITZER, M.D., PH.D., FOR THE VIGOR STUDY GROUP

#### **A**BSTRACT

Background Each year, clinical upper gastrointestinal events occur in 2 to 4 percent of patients who are taking nonselective nonsteroidal antiinflammatory drugs (NSAIDs). We assessed whether rofecoxib, a selective inhibitor of cyclooxygenase-2, would be associated with a lower incidence of clinically important upper gastrointestinal events than is the nonselective NSAID naproxen among patients with rheumatoid arthritis.

Methods We randomly assigned 8076 patients who were at least 50 years of age (or at least 40 years of age and receiving long-term glucocorticoid therapy) and who had rheumatoid arthritis to receive either 50 mg of rofecoxib daily or 500 mg of naproxen twice daily. The primary end point was confirmed clinical upper gastrointestinal events (gastroduodenal perforation or obstruction, upper gastrointestinal bleeding, and symptomatic gastroduodenal ulcers).

Results Rofecoxib and naproxen had similar efficacy against rheumatoid arthritis. During a median follow-up of 9.0 months, 2.1 confirmed gastrointestinal events per 100 patient-years occurred with rofecoxib, as compared with 4.5 per 100 patient-years with naproxen (relative risk, 0.5; 95 percent confidence interval, 0.3 to 0.6; P<0.001). The respective rates of complicated confirmed events (perforation, obstruction, and severe upper gastrointestinal bleeding) were 0.6 per 100 patient-years and 1.4 per 100 patient-years (relative risk, 9.4; 95 percent confidence interval, 0.2 to 8.8; P=0.005). The incidence of myocardial infarction was lower among patients in the naproxen group than among those in the refecoxib group (0.1 percent 0.4 percent; relative risk, 0.2; 95 percent confidence interval, 9.1 to 0.7); the overall mortality rate and the rate of death from cardiovascular causes were similar in the two groups.

Conclusions In patients with rheumatoid arthritis, treatment with rofecoxib, a selective inhibitor of cyclooxygenase-2, is associated with significantly fewer clinically important upper gastrointestinal events than treatment with naproxen, a nonselective inhibitor. (N Engl J Med 2000;343:1520-8.)

©2000, Massachusetts Medical Society.

ONSTEROIDAL antiinflammatory drugs (NSAIDs) are among the most commonly used medications in the world.¹ A major factor limiting their use is gastrointestinal toxicity. Although endoscopic studies reveal that gastric or duodenal ulcers develop in 15 to 30 percent of patients who regularly take NSAIDs,² the chief concern is clinically important gastrointestinal problems, such as bleeding. It has been estimated that more than 100,000 patients are hospitalized and 16,500 die each year in the United States as a result of NSAID-associated gastrointestinal events.³⁴

Most NSAIDs inhibit both cyclooxygenase-1 and cyclooxygenase-2, isoenzymes involved in the synthesis of prostaglandins.<sup>5</sup> Cyclooxygenase-1 is constitutively expressed and generates prostanoids involved in the maintenance of the integrity of gastrointestinal mucosa and platelet aggregation,<sup>6</sup> whereas at sites of inflammation, cyclooxygenase-2 is induced to generate prostaglandins that mediate inflammation and pain.<sup>7</sup> The antiinflammatory effects of nonselective NSAIDs (those that inhibit both cyclooxygenase-1 and cyclooxygenase-2) therefore appear to be mediated through the inhibition of cyclooxygenase-2,<sup>8</sup> whereas their harmful effects in the gastrointestinal tract as well as their antiplatelet effects are believed to occur primarily through the inhibition of cyclooxygenase-1.<sup>5</sup>

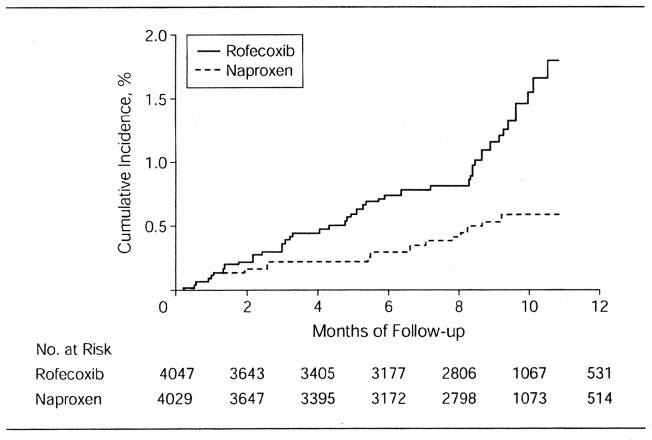
Agents that selectively inhibit cyclooxygenase-2 have stiinflammatory and analgesic effects that are simi-

From the Institute for Work and Health, Mount Sinai Hospital, and the University Health Network, Toronto (C.B.); the Gastrointestinal Division Department of Medicine, University of Southern California School of Medicine, Los Angeles (L.L.); Merck, Rahway, N.J. (A.R., D.S.); the Faculty of Medicine and Research Division, Universidad Nacional Autonoma de Mexico, and Hospital General de Mexico, Mexico City, Mexico (R.B.-V.); University of Texas-Houston School of Public Health, Houston (B.D.): the Department of Clinical Pharmacology, University of New South Wales and St. Vincent's Hospital, Sydney, Australia (R.D.); the Division of Rheumatology, Department of Medicine, Escola Paulista de Medicina, Universidade Federal de São Paulo, São Paulo, Brazil (M.B.F.); the Division of Gastroenterology, School of Medical and Surgical Sciences, University Hospital, Nottingham, United Kingdom (C.J.H.); the Division of Rheumatology and Clinical Immunology, University of Maryland, Baltimore (M.C.H.); Oslo City Department of Rheumatology, and Diakonhjemmet Hospital, Oslo, Norway (T.K.K.); and the Office of Clinical Research and Training, Northwestern University School of Medicine, Chicago (T.J.S.). Address reprint requests to Dr. Bombardier at the Institute for Work and Health, 250 Bloor St. E., Suite 702, Toronto, ON M4W 1E6, Canada, or at claire.bombardier@

## **General Safety**

The safety of both rofecoxib and naproxen was similar to that reported in previous studies.<sup>20,21</sup> The mortality rate was 0.5 percent in the rofecoxib group and 0.4 percent in the naproxen group. The rate of death from cardiovascular causes was 0.2 percent in both groups. Ischemic cerebrovascular events occurred in 0.2 percent of the patients in each group. Myocardial infarctions were less common in the naproxen group than in the rofecoxib group (0.1 percent vs. 0.4 percent; 95 percent confidence interval for the difference, 0.1 to 0.6 percent; relative risk, 0.2; 95 percent confidence interval, 0.1 to 0.7). Four percent of the study subjects met the criteria of the Food and Drug Administration (FDA) for the use of aspirin for secondary cardiovascular prophylaxis (presence of a history of myocardial infarction, angina, cerebrovascular accident, transient ischemic attack, angioplasty, or coronary bypass)<sup>22</sup> but were not taking low-dose aspirin therapy. These patients accounted for 38 percent of the patients in the study who had myocardial infarctions. In the other patients the difference in the rate of myocardial infarction between groups was not significant (0.2 percent in the rofecoxib group and 0.1 percent in the naproxen group). When the data showing a reduction in the rate of myocardial infarction in the naproxen group became available after the completion of this trial, Merck, the manufacturer of rofecoxib, notified all investigators in ongoing studies of a change in the exclusion criteria to allow patients to use low-dose aspirin. There was no association between hypertension and myocardial infarction; only a single patient (in the rofecoxib group) had both hypertension and a myocardial infarction as adverse events.

**Figure 1.** Time to Cardiovascular Adverse Event in the VIGOR Trial



Relative risk (95% confidence interval) = 2.38 (1.39-4.00); P < .001. VIGOR indicates Vioxx Gastrointestinal Outcomes Research.

## **Clinical Investigations and Reports**

## Cardiovascular Thrombotic Events in Controlled, Clinical Trials of Rofecoxib

Marvin A. Konstam, MD; Matthew R. Weir, MD; Alise Reicin, MD; Deborah Shapiro, DrPh; Rhoda S. Sperling, MD; Eliav Barr, MD; Barry J. Gertz, MD, PhD

Background—In comparing aspirin, nonselective nonsteroidal antiinflammatory agents (NSAIDs), and cyclooxygenase (COX)-2 inhibitors, variation in platelet inhibitory effects exists that may be associated with differential risks of cardiovascular (CV) thrombotic events. Among the randomized, controlled trials with the COX-2 inhibitor rofecoxib, one study demonstrated a significant difference between rofecoxib and its NSAID comparator (naproxen) in the risk of CV thrombotic events. A combined analysis of individual patient data was undertaken to determine whether there was an excess of CV thrombotic events in patients treated with rofecoxib compared with those treated with placebo or nonselective NSAIDs.

Methods and Results—CV thrombotic events were assessed across 23 phase IIb to V rofecoxib studies. Comparisons were made between patients taking rofecoxib and those taking either placebo, naproxen (an NSAID with near-complete inhibition of platelet function throughout its dosing interval), or another nonselective NSAIDs used in the development program (diclofenac, ibuprofen, and nabumetone). The major outcome measure was the combined end point used by the Antiplatelet Trialists' Collaboration, which includes CV, hemorrhagic, and unknown deaths; nonfatal myocardial infarctions; and nonfatal strokes. More than 28 000 patients, representing >14 000 patient-years at risk, were analyzed. The relative risk for an end point was 0.84 (95% CI: 0.51, 1.38) when comparing rofecoxib with placebo; 0.79 (95% CI: 0.40, 1.55) when comparing rofecoxib with non-naproxen NSAIDs; and 1.69 (95% CI: 1.07, 2.69) when comparing rofecoxib with naproxen.

Conclusions—This analysis provides no evidence for an excess of CV events for rofecoxib relative to either placebo or the non-naproxen NSAIDs that were studied. Differences observed between rofecoxib and naproxen are likely the result of the antiplatelet effects of the latter agent. (Circulation. 2001;104:2280-2288.)

Key Words: rofecoxib ■ anti-inflammatory agents, nonsteroidal ■ cardiovascular diseases ■ thrombosis

Nonselective, nonsteroidal anti-inflammatory agents (NSAIDs), such as ibuprofen, diclofenac, nabumetone, naproxen, indomethacin, and aspirin inhibit both cyclooxygenase isoforms (COX-1 and COX-2) over their clinical dosr range. In contrast, rofecoxib is highly selective for only the COX-2 isoform over its clinical dose range. In the gastro-intestinal system, nonselective NSAIDs have been associated with gastroduodenal mucosal injury, whereas selective COX-2 inhibitors have demonstrated improved gastrointestinal safety and tolerability. In COX-1 inhibition has been associated with decreased synthesis of platelet-derived thromboxane, a vasoconstrictor and potent inducer of platelet aggregation.

In comparing aspirin, nonselective NSAIDs, and COX-2 inhibitors, variation in platelet inhibitory effects may result in

different influences on the rates of cardiovascular (CV) thrombotic events. <sup>11</sup> Sustained inhibition of COX-1-mediated thromboxane synthesis underlies the efficacy of aspirin in significantly reducing the incidence of CV death, myocardial infarction (MI), and stroke in high-risk patients. <sup>11-14</sup> Aspirin produces irreversible inhibition of platelet COX-1: this inhibition is near-complete and is sustained for at least 48 hours after a single dose. <sup>14</sup> In contrast to aspirin, nonselective NSAIDs are reversible inhibitors of COX-1: the extent and duration of inhibition closely follows their potency and systemic plasma drug concentrations, and the effect is reversible as a function of drug elimination. <sup>14</sup> Some evidence suggests that nonselective NSAIDs that mediate near-complete inhibition of platelet function throughout their entire dosing interval may be similar to aspirin and also

Received October 2, 2001; accepted October 3, 2001.

From the Division of Cardiology, New England Medical Center, Boston, Mass (M.A.K.); the Nephrology Division, University of Maryland Hospital. Baltimore (M.R.W.); and Merck Research Laboratory, Merck, Whitehouse Station, NJ (A.R., D.S., R.S.S., E.B., B.J.G.).

Drs Konstam and Weir have been paid consultants to Merck and Co and Pharmacia, and Dr Konstam also has been a paid consultant to Pfizer Inc. Neither has been compensated for work on this article. Drs Reicin, Shapiro, Sperling, Barr, and Gertz are employees of Merck Research Laboratories, Merck and Co, Inc. As such, they receive financial compensation that includes stock ownership and stock options.

This article originally appeared Online on October 15, 2001 (Circulation. 2001;104:r15-r23).

Correspondence to Dr Marvin A. Konstam, New England Medical Center, Division of Cardiology, 750 Washington Street, Boston, MA 02111-1533. E-mail MKonstam@Lifespan.org

<sup>© 2001</sup> American Heart Association, Inc.

#### **Clinical Investigations and Reports**

#### Cardiovascular Thrombotic Events in Controlled, Clinical Trials of Rofecoxib

Marvin A. Konstam, MD; Matthew R. Weir, MD; Alise Reicin, MD; Deborah Shapiro, DrPh; Rhoda S. Sperling, MD; Eliav Barr, MD; Barry J. Gertz, MD, PhD

Background—In comparing aspirin, nonselective nonsteroidal antiinflammatory agents (NSAIDs), and cyclooxygenase (COX)-2 inhibitors, variation in platelet inhibitory effects exists that may be associated with differential risks of cardiovascular (CV) thrombotic events. Among the randomized, controlled trials with the COX-2 inhibitor rofecoxib, one study demonstrated a significant difference between rofecoxib and its NSAID comparator (naproxen) in the risk of CV thrombotic events. A combined analysis of individual patient data was undertaken to determine whether there was an excess of CV thrombotic events in patients treated with rofecoxib compared with those treated with placebo or nonselective NSAIDs.

Methods and Results—CV thrombotic events were assessed across 23 phase IIb to V rofecoxib studies. Comparisons were made between patients taking rofecoxib and those taking either placebo, naproxen (an NSAID with near-complete inhibition of platelet function throughout its dosing interval), or another nonselective NSAIDs used in the development program (diclofenac, ibuprofen, and nabumetone). The major outcome measure was the combined end point used by the Antiplatelet Trialists' Collaboration, which includes CV, hemorrhagic, and unknown deaths; nonfatal myocardial infarctions; and nonfatal strokes. More than 28 000 patients, representing >14 000 patient-years at risk, were analyzed. The relative risk for an end point was 0.84 (95% CI: 0.51, 1.38) when comparing rofecoxib with placebo; 0.79 (95% CI: 0.40, 1.55) when comparing rofecoxib with non-naproxen NSAIDs; and 1.69 (95% CI: 1.07, 2.69) when comparing rofecoxib with naproxen.

Conclusions—This analysis provides no evidence for an excess of CV events for rofecoxib relative to either placebo or the non-naproxen NSAIDs that were studied. Differences observed between rofecoxib and naproxen are likely the result of the antiplatelet effects of the latter agent. (Circulation. 2001;104:2280-2288.)

Key Words: rofecoxib ■ anti-inflammatory agents, nonsteroidal ■ cardiovascular diseases ■ thrombosis

Nonselective, nonsteroidal anti-inflammatory agents (NSAIDs), such as ibuprofen, diclofenac, nabumetone, naproxen, indomethacin, and aspirin inhibit both cyclooxygenase isoforms (COX-1 and COX-2) over their clinical dose range. In contrast, rofecoxib is highly selective for only the COX-2 isoform over its clinical dose range. In the gastro-intestinal system, nonselective NSAIDs have been associated with gastroduodenal mucosal injury, whereas selective COX-2 inhibitors have demonstrated improved gastrointestinal safety and tolerability. 4-10 COX-1 inhibition has been associated with decreased synthesis of platelet-derived thromboxane, a vasoconstrictor and potent inducer of platelet aggregation. 11

In comparing aspirin, nonselective NSAIDs, and COX-2 inhibitors, variation in platelet inhibitory effects may result in

different influences on the rates of cardiovascular (CV) thrombotic events. <sup>11</sup> Sustained inhibition of COX-1-mediated thromboxane synthesis underlies the efficacy of aspirin in significantly reducing the incidence of CV death, myocardial infarction (MI), and stroke in high-risk patients. <sup>11-14</sup> Aspirin produces irreversible inhibition of platelet COX-1: this inhibition is near-complete and is sustained for at least 48 hours after a single dose. <sup>14</sup> In contrast to aspirin, nonselective NSAIDs are reversible inhibitors of COX-1: the extent and duration of inhibition closely follows their potency and systemic plasma drug concentrations, and the effect is reversible as a function of drug elimination. <sup>14</sup> Some evidence suggests that nonselective NSAIDs that mediate near-complete inhibition of platelet function throughout their entire dosing interval may be similar to aspirin and also

Received October 2, 2001; accepted October 3, 2001.

From the Division of Cardiology, New England Medical Center, Boston, Mass (M.A.K.); the Nephrology Division, University of Maryland Hospital, Baltimore (M.R.W.); and Merck Research Laboratory, Merck, Whitehouse Station, NJ (A.R., D.S., R.S.S., E.B., B.J.G.).

Drs Konstam and Weir have been paid consultants to Merck and Co and Pharmacia, and Dr Konstam also has been a paid consultant to Pfizer Inc. Neither has been compensated for work on this article. Drs Reicin, Shapiro, Sperling, Barr, and Gertz are employees of Merck Research Laboratories, Merck and Co, Inc. As such, they receive financial compensation that includes stock ownership and stock options.

This article originally appeared Online on October 15, 2001 (Circulation. 2001;104:r15-r23).

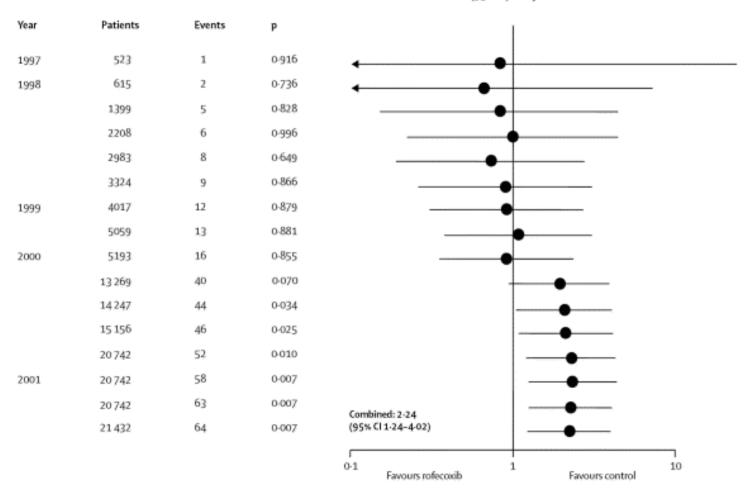
Correspondence to Dr Marvin A. Konstam, New England Medical Center, Division of Cardiology, 750 Washington Street, Boston, MA 02111-1533. E-mail MKonstam@Lifespan.org

© 2001 American Heart Association, Inc.

Circulation is available at http://www.circulationaha.org

# Risk of cardiovascular events: cumulative meta-analysis

Relative risk (95% CI) of myocardial infarction

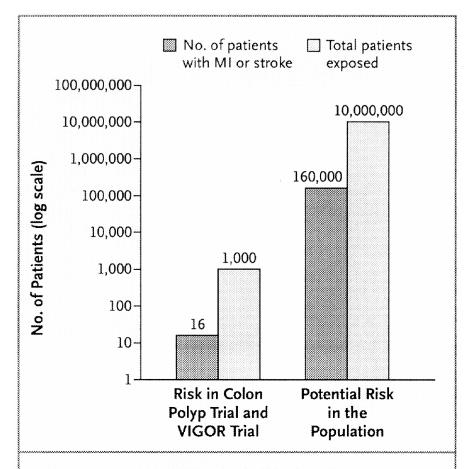


#### Vioxx: 2001-4

- Several large epidemiologic studies suggest risk
- Annual sales: \$1B
- Annual DTC advertising: >\$100M

#### Vioxx: 2001-4


- Several large epidemiologic studies suggest risk
- Annual sales: \$1B
- Annual DTC advertising: >\$100M
- APPROVe study analysis:
  - 2600 patients (none with known CAD)
  - Incidence of MI/Stroke:
    - Vioxx 3.5%
    - Placebo 1.9%



Risk of Myocardial Infarction (MI) or Stroke Associated with Rofecoxib Use.

Data are from Mukherjee et al.<sup>2</sup> and the Adenomatous Polyp Prevention on Vioxx (APPROVe) study.

#### Bench to Bedside

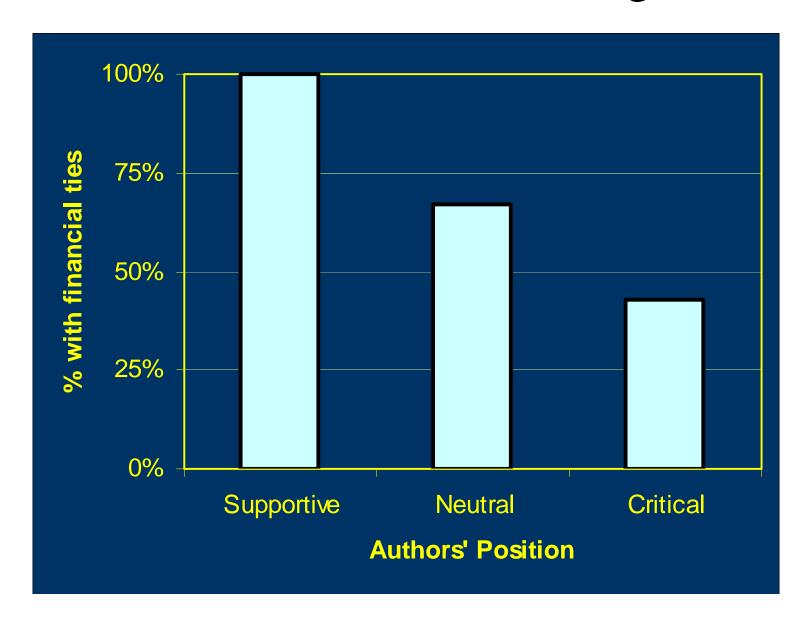


# Conflicts of Interest and Interpretation

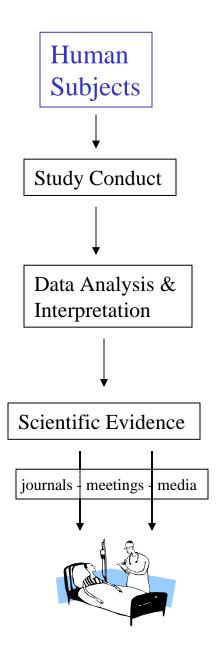
• 1995-1996 articles on the safety of Ca channel blockers.

- 70 articles
  - 5 original research papers
  - 32 reviews
  - 33 letter to the editor

# Authors' published opinions were related to their financial arrangements



#### Bench to Bedside



# Jesse Gelsinger case

- Phase I gene therapy trial
- Treated-related death
- FDA investigation found:
  - lapses in notifying FDA re: 4 prior adverse reactions
  - Informed consent forms changed (omitting mention of animal deaths)
  - Gelsinger's ammonia was above acceptable level
- COI U Penn, Dr. James Wilson (PI) both had equity in Genovo, Inc.





What patients at 'The Hutch' weren't told about the experiments in which they died

A five-part Seattle Times investigative series by Duff Wilson and David Heath

# UNINFORMED CONSENT

Copyright 2001 The Seattle Times

Patients died prematurely in two failed clinical trials at Seattle's Fred Hutchinson Cancer Research Center — experiments using drugs in which the center and its doctors had a financial interest.

The patients and their families were never told about those connections, nor were they fully and properly informed about the risks of the experiments, an investigation by The Seattle Times has found.

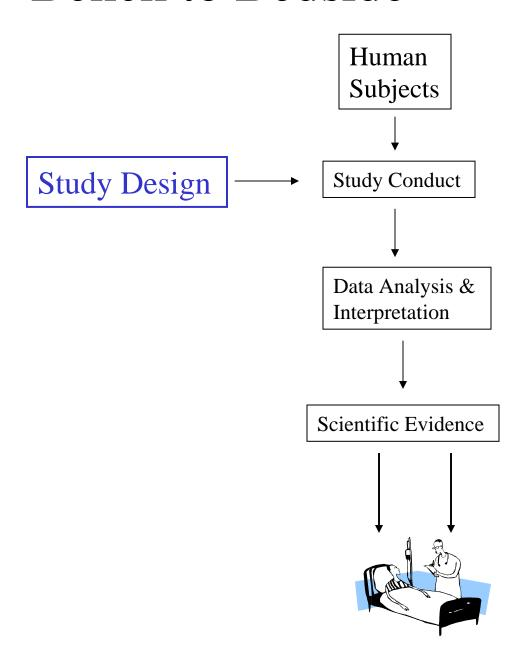
At any given time, about 100 clinical trials are under way at "The Hutch," one of the most respected cancer research centers in the world. Over the past year, The Times looked closely at two experiments testing drugs owned by companies in which Hutch doctors — including a Nobel Prize winner — held stock, advisory positions and, in some cases, jobs.

# PART 1: THE BLOOD-CANCER FXPFRIMENT

Both trials were sustained for long periods — a blood-cancer experiment from 1981 to 1993, a breast-cancer experiment from 1991 to 1998 — despite clear evidence they were failing.

In the blood-cancer trial, at least 20 patients died from causes attributable to the experiment. In the

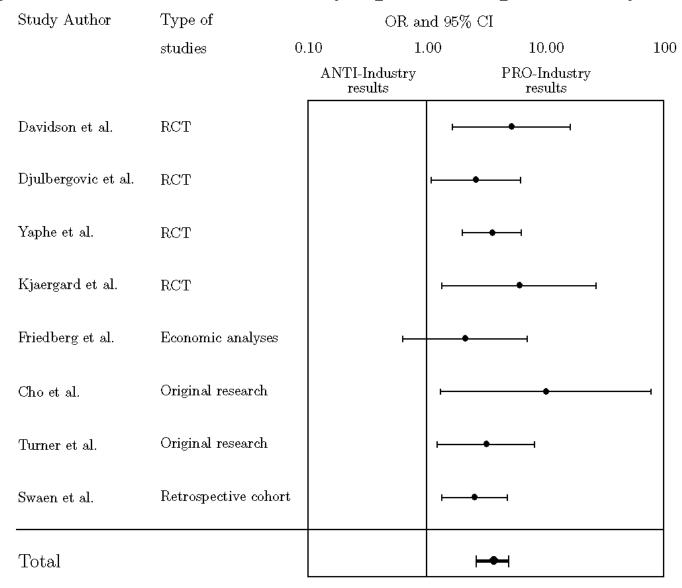
#### Bench to Bedside



# Study design bias

- Example: inferior comparison agents
- Fluconazole vs. amphotericin B
  - 92% of patients were in trials supported by the manufacturer of fluconazole.
  - oral amphotericin B used as comparison agent
    - poorly absorbed
    - rarely used for systemic infections
- Fluconazole looks like wonder-drug!

#### Systematic Review: Industry Sponsorship vs. Study Outcome



# Part II Summary: Financial Conflicts in Research are....

- Pervasive
- Powerful
- Clinically Hazardous
- A threat to scientific integrity

# Part III: "Repairing" the Clinical Research System: Who is doing what?

- Societies
- Journals
- Government
- IRBs

#### **Journals**

- Author Independence
- Publication Bias
- Objective Data Analysis

# International Committee of Medical Journal Editors, 2001

- "Editors may choose not to publish an article unless the authors":
  - Have full access to study data
  - Take responsibility for
    - Data integrity
    - Data analysis.
  - Were free to publish results

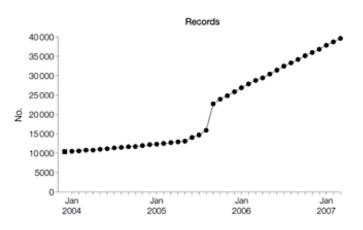
### Trial Registration

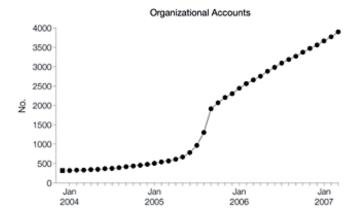
(required by ICMJE for trials as of July, 2005)

- Hypothesis
- Interventions
- Endpoints
- Eligibility criteria
- Funding Source

ClinicalTrials.gov

#### Number of ClinicalTrials.gov Accounts and Records Since January 1, 2004, by Month





Zarin, D. A. et al. JAMA 2007;297:2112-2120.



#### **Journals**

- Author Independence
- Publication Bias
- Objective Data Analysis

### JAMA Policy Regarding Data Analysis

Industry-sponsored studies in which the data analysis has been conducted only by statisticians employed by the sponsor:

- Independent statistician must be identified and given:
  - Entire raw data set
  - Study protocol and analytic plan
- Statistician must confirm analysis and findings, and report such in manuscript.

# Part III: "Repairing" the Clinical Research System: Who is doing what?

- Societies
- Journals
- Government
- IRBs

# Part III: "Repairing" the Clinical Research System: Who is doing what?

- Societies
- Journals
- Government
- IRBs

# Prospective Trial Participants are concerned about COI

	Heart Disease	Breast Cancer	Depression
Want to know financial arrangement	58%	69%	56%
Want researcher's information on informed consent form	68%	74%	64%
If researcher has financial interest, patient is less inclined to participate	22%	31%	28%

# Disclosure to Participants

- AAMC: consent forms should disclose:
  - Presence of any COI
  - Oversight by COI committee
- Survey of 120 IRBs in 2004
  - 48% suggested disclosure of financial conflicts as a potential strategy
  - Only 4% mentioned COI committee oversight

# But what about actual study participants?

- Are they aware of COI as an issue?
- Are they worried about COI?
- Would COI's have affected their decision to enroll?

# In the past six months, how much have you heard about financial ties related to clinical research studies in the news?

"A lot"	7%
"Moderate Amount"	16%
"Little/None"	77%

Sometimes <u>doctors</u> running clinical research studies have financial ties .... How worried, if at all, are you about your doctor at having these financial ties?

	RESEARCHER FINANCIAL TIES (Number=253)	CANCER CENTER FINANCIAL TIES (Number =253)  1%	
Very worried	1%		
Somewhat Worried	6%	7%	
A Little Worried	11%	21%	
Not Worried at All	80%	70%	

### Would COI have changed your decision?

	Stock	Consulting	Honoraria	Patent Royalty
No Effect on Participation	76%	75%	82%	70%
Stop Participation	11%	12%	9%	14%
Encourage Participation	1%	6%	4%	7%
Other*	11%	7%	6%	9%





# Thank You!

#### Financial Conflicts at the NIH

- Prior to 2004, many NIH officials were permitted to keep consulting income confidential.
- Some high level officials, collected secondary income and stock options from biomedical companies.
- On December 7, 2003, the LA Times published an expose describing conflicts of interest among NIH employees.
   Some individuals reportedly collected \$500K and more in consulting fees.

Willman, David. "Stealth Merger: Drug Companies and Government Medical Research." NY Times 7 Dec. 2003.

"Conflict of Interest Information and Resources." 31 Aug. 2005. NIH. 20 Sept. 2005 <a href="http://www.nih.gov/about/ethics\_COI.htm">http://www.nih.gov/about/ethics\_COI.htm</a>.

# NIH Ban on Financial Conflicts *Feb, 2005*

- Intramural Investigators
- Extremely Strict
  - What is Prohibited
    - Consulting
    - Speaking
    - Investments
  - Types of Entities
    - Industry
    - Hospitals
    - Insurers
    - Societies....

# NIH Revised Ethics Regulations

- The top 200 NIH executives: biomedical stock holdings < \$15,000.
- Roughly 6,000 other employees must submit their stock holdings for review for potential conflicts.
- NIH scientists permitted to:
  - hold fiduciary positions in medical societies
  - deliver medical education lectures paid for by drug companies.
  - Obtain outside employment involving interests unrelated to NIH duties