# PART II—A "DO THE MATH"

## WHERE WILL WE FIND ENOUGH COPS TO ARREST ALL THE 'JOHNS'?

ACCORDING TO "FULL TIME LAW ENFORCEMENT EMPLOYEES BY STATE 2014," (FBI CRIME IN THE US TABLE #77) THERE ARE 626,796 STATE AND LOCAL LAW ENFORCEMENT AGENTS WITH THE AUTHORITY TO MAKE ARRESTS (SWORN OFFICERS).

AS YOU WILL SEE IN THE SPREADSHEET BELOW (SEE PAGE #10 TOTALS), THE FBI "persons arrested" says that OFFICERS MADE 11,205,833\* ARRESTS IN 2014, BUT ONLY 18.41% OF THOSE ARRESTS WERE FOR CRIMES WHERE A VICTIM FILED A CRIMINAL REPORT, WHILE THE REMAINING ARRESTS (81.59%) WERE FOR 'CRIMINAL ACTIVITIES' OBSERVED BY A LAW ENFORCEMENT OFFICER; 'CRIMES' SUCH AS 'DISORDERLY CONDUCT,' 'PROSTITUTION,' 'GAMBLING,' 'DRUG ABUSE,' 'DRUNKENNESS,' VIOLATION OF LIQUOR LAWS, 'SUSPICION,' ETC.

IN 2014, MILLIONS OF CRIME VICTIMS (9,475,816) ASKED FOR HELP BUT NO HELP WAS AVAILABLE FOR MOST OF THEM... WHY? BECAUSE COPS WERE TOO BUSY ARRESTING PROSTITUTES AND DRUG USERS TO LOOK FOR MURDERERS, RAPISTS AND BURGLARS... THE QUESTION IS, THEREFORE, WHICH OF THE VICTIMS WHO HAVE ASKED FOR HELP SHALL WE IGNORE IN ORDER TO 'RESCUE' ADULT WOMEN WHO HAVE NOT ASKED FOR HELP?

THE IRONY IS THAT DESPITE THE CLAIMS THAT 'HUMAN (SEX) TRAFFICKING IS THE FASTEST GROWING CRIMINAL ENTERPRISE' - THE NUMBER OF ARRESTS FOR PROSTITUTION HAS STEADILY DECLINED FROM 1981 TO 2014, FROM A HIGH IN 1983 FEMALES: 88,132 MALES: 37,468 TO A LOW IN 2014 FEMALES: 24,678 MALES: 12,544 (TABLE #45- BOTH SETS OF NUMBERS INCLUDE MINORS). ACCORDING TO TABLE #69, THERE WERE A TOTAL OF 40,578 ADULTS AND 6007 MINORS ARRESTED IN 2014. WERE THE DECLINING NUMBER OF ARRESTS DUE TO LACK OF LAW ENFORCEMENT OFFICERS, OR TO A DECLINING NUMBER OF 'SEX TRAFFICKING VICTIMS' AND THE NUMBER OF 'JOHNS,' OR A COMBINATION OF BOTH? PERHAPS IT IS BECAUSE LOCAL COMMUNITIES NO LONGER HAVE UNLIMITED RESOURCES TO SQUANDER ON THE ENFORCEMENT OF "MORAL/ SOCIAL" VALUES-BASED VICE LAWS? (THE NUMBER OF ARRESTS FOR PROSTITUTION VARIES FROM TABLE TO TABLE- WE SHOW THE STATS FROM TABLE #69 - CLICK HERE TO VIEW DOCUMENT)

OF THE 2014 ARRESTS OF MALES (TOTAL WAS 10,261 SEE TABLE 45/ 2014 MALE ARRESTS FOR PROSTITUTION), 107 WERE UNDER AGE 18 (MOST LIKELY MALE PROSTITUTES) AND 10,160 WERE OVER 18. OF THESE, NO DOUBT MOST WERE 'JOHNS' - THOSE WHO WERE OLD ENOUGH AND PERHAPS HAD THE FINANCIAL WHEREWITHAL TO AFFORD TO HIRE A SEX WORKER. BUT ACCORDING TO THE 'MATH' OF THE 'VICTIM PIMPS' THERE MUST BE HUNDREDS OF MILLIONS OF 'JOHNS' OUT THERE...

IF EACH OF THE ALLEGED "100,000 TO 300,000 CHILD SEX TRAFFICKING VICTIMS" WHO ARE FORCED INTO PROSTITUTION EACH YEAR, AND ARE, SUPPOSEDLY, SERVICING BETWEEN 10 AND 15 MEN PER DAY- (SEE PART IV-FAST FACTS I) - AT THE LOW END, IF THERE ARE 100,000 MINORS PER YEAR TRAFFICKED INTO PROSTITUTION, AND EACH HAS 10 UNIQUE 'JOHNS' PER DAY, AND ARE FORCED TO WORK 200 DAYS PER YEAR, THAT WOULD BE 200,000,000 'JOHNS' PER YEAR HIRING MINORS (THIS NUMBER DOES NOT INCLUDE THE ADULT SEX WORKERS WHO FAR OUT NUMBER THOSE UNDER 18)- WHICH IS MORE THAN THE ENTIRE US POPULATION OF MALES OVER 18... (107,965,933 MALES AGED 20 TO 79 PER THE 2010 CENSUS)

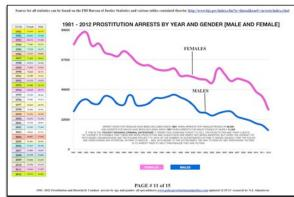
WITH POTENTIALLY 200,000,000 CRIMINAL "JOHNS" OUT THERE (INCLUDING THE COPS WHO SOLICIT SEX WORKERS) HIRING MINORS FOR SEX, AND IF EACH COP, ON AVERAGE, CAN ONLY MAKE 15.41 ARRESTS PER YEAR, WHERE WILL WE FIND ENOUGH COPS TO ARREST ALL THE 'JOHNS'? HOW WOULD THESE PALTRY NUMBERS OF ARRESTS OF CLIENTS 'END THE DEMAND" FOR COMMERCIAL SEX?




014 TABLE #77 FULL TIME LAW ENFORCEMENT AGENTS: 626,796



1981- 2014 SPREADSHEET OF ALL PROSTITUTION AND DISORDERLY CONDUCT ARRESTS- MALE AND FEMALE



1981- 2014 GRAPH OF PROSTITUTION ARRESTS



THIS SECTION CONTAINS THE COMBINED SPREADSHEETS FROM FBI TABLES # 5 AND # 69- 2014 FROM THEIR ANNUAL "CRIME IN THE UNITED STATES" REPORT PLUS OTHER STATS AND INFO FROM VARIOUS GOVERNMENT REPORTS AND PUBLICATIONS. SEE COVER PAGE/ TABLE OF CONTENTS FOR A LIST OF AND LINK TO ALL DOCUMENTS AND REPORTS USED IN THIS PRESENTATION

## **OVERVIEW OF THIS SPREADSHEET (PART II-A):**

THE SUMMARY OF DATA FOR THIS SECTION AND FOR PART II-B COMBINED SPREADSHEETS IS BEST SEEN IN THE SUMMARY COVER PAGE FOR PART II-B.

THIS SPREADSHEET (PART II-A) HAS POPULATION INFORMATION AND OTHER STATS RELATED TO NUMBERS OF LAW ENFORCEMENT AGENTS (BY STATE) AND THE INDIVIDUAL NUMBER OF STATE AND LOCAL COPS IN EACH STATE (PER 2014 FBI Table # 77), AS WELL AS THE STATE BY STATE AVERAGE NUMBER OF ARRESTS MADE BY EACH LAW ENFORCEMENT ANNUALLY (THE AVERAGE IN 2014 IS 15.41 ARRESTS PER LAW ENFORCEMENT AGENT PER YEAR)

IT APPEARS THAT EVEN IN STATES WITH A SIGNIFICANT NUMBER OF LAW ENFORCEMENT AGENTS, THEIR AVERAGE ARREST RATE IS LOW. FOR THOSE ENGAGING IN CONSENTING ADULT ACTIVITY, THAT'S A GOOD THING, BECAUSE THERE IS NO WAY ON EARTH THAT THERE ARE OR EVER WILL BE ENOUGH COPS TO MAKE A DENT IN THE NUMBER OF "SINNERS."

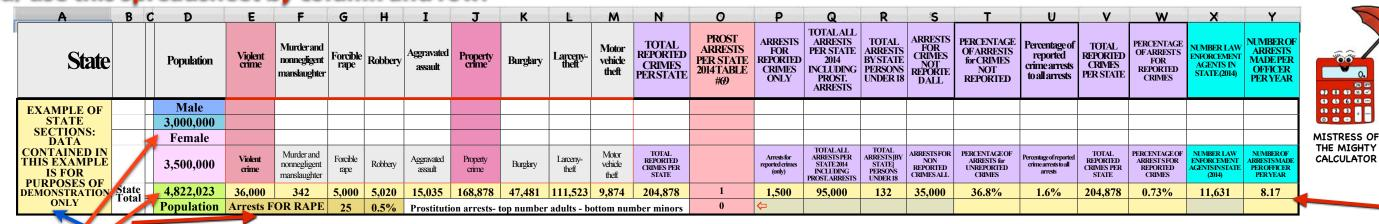
HOWEVER, WITH \_9,475,816 REPORTED CRIMES (IN 2014) AND ONLY 1,777,909 ARRESTS (18.41%) FOR THOSE REPORTED CRIMES, PEOPLE WHO ARE VICTIMS OF A CRIME AND WHO GO TO THE POLICE, FILE A CRIMINAL REPORT AND ASK FOR HELP- ARE NOT LIKELY TO GET ANY JUSTICE WHATSOEVER. NEITHER IS ANYONE ELSE...

THERE ARE TOO MANY SPECIAL INTEREST GROUPS FROM THE LEFT AND THE RIGHT WITH POLITICAL/ MORAL/ SOCIAL AGENDAS FOR THERE TO BE ANY HOPE OF SOLVING THE BACK-LOG OF MURDERS. VIOLENT RAPES. ROBBERIES, ASSAULTS, CAR THEFTS AND OTHER REAL CRIMES WHICH HAD REAL VICTIMS WHO SIMPLY DID NOT HAVE THE CLOUT TO PERSUADE POLITICIANS TO DEMAND THAT LAW ENFORCEMENT AGENTS PRIORITIZE ENFORCEMENT FOR THOSE CRIMES WHERE A REPORT WAS FILED. THE PSYCHOLOGICAL IMPACT ON VICTIMS WHO ASK FOR HELP AND WHO DO NOT RECEIVE IT, MUST BE FAR, FAR GREATER THAN THE ALLEGED "PSYCHOLOGICAL HARM" SUPPOSEDLY INFLICTED ON ADULT WOMEN WHO SELL WHAT THEY COULD OTHERWISE LEGALLY GIVE AWAY. IT IS HARMFUL JUST KNOWING THAT COPS AREN'T EVEN GOING TO BOTHER LOOKING FOR THE RAPISTS-ESPECIALLY WHEN THE RAPIST IS A COP ... (LAPD OFFICERS JAMES NICHOLS AND LUIS VALENZUELA - TWO COPS, AMONG MANY HUNDREDS, WHO RAPE PROSTITUTES AND ARE STILL EMPLOYED AS COPS).

YET ANTI- PROSTITUTION ACTIVISTS WANT TO ARREST AND SEVERELY PUNISH THE NON VIOLENT, NON ABUSIVE CLIENTS, EMPLOYERS AND ASSOCIATES OF ADULT SEX WORKERS... AGAINST WHOM NO CRIMINAL COMPLAINT HAS BEEN FILED.

THE MONEY WASTED LOOKING FOR ALLEGED 'VICTIMS' OF 'SEX SLAVERY' COULD HAVE BEEN SPENT PURSUING AND PROSECUTING RAPISTS, SPOUSAL ABUSERS AND THE 96% OF ALL PREDATORS OF CHILDREN WHO ARE NOT SEEKING TO "BUY" THE SERVICES OF THEIR VICTIMS. INSTEAD WE HAVE MILLIONS OF ARRESTS FOR 'CRIMES' SUCH AS "SUSPICION" "DISORDERLY CONDUCT" AND "DRUG ABUSE..."

# How to read/ use this spreadsheet by column and row:



PLEASE NOTE: THE STATE TOTAL POPULATION AND THE MALE AND FEMALE POPULATION MAY NOT ADD UP - TAKEN FROM TWO DIFFERENCE STATE TOTAL **POPULATION** INFORMATION IS FROM TABLE #5/ STATE BY STATE POPULATION BY GENDER IS FROM THE 2010 ENSUS CAN BE FOUND HERE: http:// www.factmonster.com/ipka/ A0004986.html

NOTE: Each state has its own individual section which is colorized by state to make the information distinguishable from information in other states. Each state section has several different information components with data from the two tables noted (#5 and #69) to give an overview of crimes reported, arrests made and the population of each state. It also has totals for various statistics . which can be found on the Part II– B spreadsheet and of course from the FBI tables as noted.

NOTE- BOTTOM ROW- THE NUMBER OF ARRESTS FOR RAPE (G) AND THE PERCENTAGE OF ARRESTS (H) TO NUMBER OF REPORTED RAPES

By letter above the description of information:

- A- STATE
- D- POPULATION BY GENDER AND TOTAL POPULATION- FROM TWO DIFFERENT SOURCES SO THEY MAY NOT ADD UP TO THE SAME NUMBER- SEE NOTE LEFT

#### FROM COLUMNS E TO M- ALL REPORTED CRIMESL

- E- TOTAL NUMBER OF REPORTED VIOLENT CRIMES (ADDED F,G,H,I)
- F- REPORTED MURDER / NON NEGLIGENT MANSLAUGHTER

- G- REPORTED NUMBER OF FORCIBLE RAPES (DOES NOT INCLUDE VIOLENT UNLESS VAGINAL PENETRATION BY PENIS)
- **H-** REPORTED ROBBERIES
- I- REPORTED AGGRAVATED ASSAULT
- J- TOTAL REPORTED PROPERTY CRIMES K,L, M
- K- REPORTED BURGLARY
- L- REPORTED LARCENY/ THEFT
- M- MOTOR VEHICLE THEFT

#### FROM COLUMNS N TO Y- TOTALS AND PERCENTAGES OF ARRESTS

- N-TOTAL REPORTED CRIMES PER STATE
- Q- PROSTITUTION ARRESTS PER STATE INCLUDING MINORS (TOP) ROW ALL ARRESTS FOR PROST. BOTTOM ROW MINORS ARRESTED FOR PROSTITUTION)
- P- ARRESTS FOR REPORTED CRIMES ONLY
- Q- TOTAL ALL ARRESTS -(INCLUDING PROSTITUTION)

- **R-** TOTAL ARRESTS BY STATE OF MINORS ALL CRIMES
- 5- TOTAL ARRESTS FOR 'CRIMINAL ACTIVITY' WITH NO CRIMINAL COMPLAINT - UNREPORTED 'CRIMES'
- T- PERCENTAGE OF ARRESTS UNREPORTED 'CRIMES'
- U- PERCENTAGE OF ARRESTS FOR REPORTED CRIMES TO ALL ARRESTS

0000

CALCULATOR

- V- TOTAL REPORTED CRIMES PER STATE (SAME AS "N")
- W- PERCENTAGE OF ARRESTS FOR REPORTED CRIMES BY STATE
- X- NUMBER OF LAW ENFORCEMENT AGENTS IN STATE AS OF 2014 PER FBI LAW ENFORCEMENT CENSUS
- Y- AVERAGE NUMBER OF ARRESTS MADE PER YEAR PER LAW **ENFORCEMENT OFFICER BY STATE**

\*PLEASE NOTE: THE STATE TOTAL POPULATION AND THE MALE AND FEMALE POPULATION MAY NOT ADD UP - TAKEN FROM TWO DIFFERENCE SOURCES: STATE POPULATION FROM 2014 TABLE # 5 STATE BY STATE POPULATION BY GENDER IS FROM THE 2010 CENSUS CAN BE FOUND HERE:

http://www.factmonster.com/ipka/A0004986.html

Psychiatic   Psy	A	ВС	D	E	F	G	H	I	J	К	L.	M	N	0	Р	Q	R	S	Т	U	V	W	×	Y
ALABAM  ARKANNS    2,299,188	State		Population	Violent erime	Murder and nonnegigent manslaughter	Forcible rape	Robbery	Aggravated assault	Property crime	Burgkuy	Larceny- theft	Motor vehicle theft	REPORTED CRIMES	ARRESTS PER STATE 2014TABLE	ARRESTS FOR REPORTED CRIMES	ARRESTS PERSTATE 2014 INCLUDING PROST.	ARRESTS BY STATE PERSONS UNDER	FOR CRIMES NOT REPORTED	OFARRESTS for CRIMES NOT	reported crime arrests	REPORTED CRIMES	OFARRESTS FOR REPORTED	LAW ENFORCE MENT AGENIS IN STATE	OF ARRESTS MADE PER OFFICER
ALASAM   Fig.   Female   Fig.   Fig			Male																			<b>_</b>		
ALABAM   Part			2,320,188																			$\Delta$		$\Delta \Delta$
ALAISANA    \$\frac{2}{\text{Start}} \frac{1}{\text{Start}} \frac{1}{			Female																			V		
Population   Propulation   P	ALABAMA		2,459,548		nonnegligent		Robbery			Burglary	1	vehicle	REPORTED CRIMES PER	ARRESTS PER STATE 2014 FROM	reported crimes	ARRESTS PER STATE 2014 INCLUDING	ARRESTS [BY STATE] PERSONS	NON REPORTED	ARRESTS for UNREPORTED	crime arrests to all	REPORTED CRIMES PER	ARREST S FOR REPORTED	ENFORCEMENT AGENTSINSTATE	ARRESTS MADE PEROFFICER
ALASKA    Male   Male   Mac		State	4,849,377	20,727	276	2,005	4,701	13,745	154,094	39,715	104,238	10,141	174,821	0	728	1,815	144	1,087	59.9%	40.1%	174,821	0.42%	7,698	0.24
ARIZON		1 Otal	Population	Arrests F	OR RAPE	1	0.05%	Prostituti	on arrests-	top number	adults - b	ottom nun	nber minors	0	<b>\</b>									
ARIZINA    Female			Male																					
Alakka			369,628																			<b>7</b>		$\nabla$
ARIZONA  ARI			Female																					
Name	ALASKA		340,603		nonnegligent		Robbery			Burglary		vehicle	REPORTED CRIMES PER	ARRESTS PER STATE 2014 FROM	reported crimes	ARRESTS PER STATE 2014 INCLUDING	ARRESTS [BY STATE] PERSONS	NON REPORTED	ARRESTS for UNREPORTED	crime arrests to all	REPORTED CRIMES PER	ARREST S FOR REPORTED	ENFORCEMENT AGENTSINSTATE	ARRESTS MADE PEROFFICER
Population   Arrests FOR RAPE   87   1,28%   Prostretion arrests - top number adults - bottom number minors   0   C		State	736,732	4,684	41	771	629	3,243	20,334	3,150	15,445	1.739	25,018	36	5,028			20,907	80.6%	19.4%	25,018	20.10%	1,258	21
ARIZONA  ARI		Total –		,				/	/					0	<b>⇔</b>	20,500	1,000	20,507	000070	12,11,0	20,010	2001070	1,200	
ARIZONA    3_315,823			Male																					
ARIZONA   Female   Fe																						7		
ARIZONA																								
Population   Arrests FOR RAPE   303   9.0%   Prostitution arrests-top number adults - bottom number minors   6   C2	ARIZONA				nonnegligent		Robbery			Burglary	1 -	vehicle	REPORTED CRIMES PER	ARRESTS PER STATE 2014 FROM	reported crimes	ARRESTS PER STATE 2014 INCLUDING	ARRESTS [BY STATE] PERSONS	NON REPORTED	ARRESTS for UNREPORTED	crime arrests to all	REPORTED CRIMES PER	ARRESTS FOR REPORTED	ENFORCEMENT AGENTSINSTATE	ARRESTS MADE PEROFFICER
Population   Arrests FOR RAPE   303   9.9%   Prostitution arrests—top number adults—bottom number minors   6   C   C   C   C   C   C   C   C   C		State	6,731,484	26,916	319	3,378	6,249	16,970	215,240	43,562	154,091	17,587	242,156	849	50,149		26,173	211,299	80.8%	19.2%	242,156	20.71%	12,663	21
ARKANSAS    Male		Total							-) -				)	6	<b>⇔</b>				000070	27.2.70			,	
ARKANSA   Female   III		İ	Male																					
ARKANSA   Female   III			1,431,637																			7		abla
ARKANSAS    1,484,281   Vinit on the control of the																								
Population   Arrests FOR RAPE   243   13.8%   Prostitution arrests top number adults - bottom number minors   1	ARKANSAS				nonnegligent		Robbery			Burglary		vehicle	REPORTED CRIMES PER	ARRESTS PER STATE 2014 FROM	reported crimes	ARRESTS PER STATE 2014 INCLUDING	ARRESTS [BY STATE] PERSONS	NON REPORTED	ARRESTS for UNREPORTED	crime arrests to all	REPORTED CRIMES PER	ARREST S FOR REPORTED	ENFORCEMENT AGENTSINSTATE	ARRESTS MADE PEROFFICER
Population   Arrests FOR RAPE   243   13.8%   Prostitution arrests- top number adults - bottom number minors   1   C   No.		State	2,966,369	14,243	165	1,763	2,050	10,265	99,018	24,790	68,627	5,601	113,261	221	19,482	119,850	7,936	100,368	83.7%	16.3%	113,261	17.20%	5,917	20
CALIFORNIA    18,517,830		Total	Population	Arrests F	OR RAPE	243	13.8%	Prostituti	on arrests-	top number	adults - b	ottom nun	nber minors	1	<del>(</del>									
Female   F			Male																					
CALIFORNIA    18,736,126   Vicint crime   18,736,126   Vic			18,517,830																			$\mathbf{Z}$		$\mathbf{X}$
18,736,126			Female																					
Population   Arrests FOR RAPE   2,443   21.2%   Prostitution arrests- top number adults - bottom number minors   181   C	CALIFORNIA		18,736,126		nonnegligent		Robbery			Burglary		vehicle	REPORTED CRIMES PER	ARRESTS PER STATE 2014 FROM	reported crimes	ARRESTS PER STATE 2014 INCLUDING	ARRESTS [BY STATE] PERSONS	NON REPORTED	ARRESTS for UNREPORTED	crime arrests to all	REPORTED CRIMES PER	ARREST S FOR REPORTED	ENFORCEMENT AGENTSINSTATE	ARRESTS MADE PEROFFICER
Population   Arrests FOR RAPE   2,443   21.2%   Prostitution arrests- top number adults - bottom number minors   181   C		State	38,802,500	153,709	1,699	11,527	48,680	91,803	947,192	202,670	592,670	151,852	1,100,901	8,972	240,804	1,217,089	83,391	976,285	80.2%	19.8%	1,100,901	21.87%	77,190	16
COLORADO   Female   2,520,662   Female   145986   Female   6078   152,064   Female   2,508,534   Violent crime   Murder and nonnegligent manslaughter   Forcible rape   Robbery   Robber		1 otal	Population	Arrests F	OR RAPE	2,443	21.2%	Prostituti	on arrests-	top number	adults - b	ottom nun	nber minors	181	<b>(</b>									
Female   Female   Female   Female   Forcible   Forcib												152064												
COLORADO  2,508,534 Violent crime   Total cr			2,520,662									145986										$\setminus Z$		
COLORADO  2,508,534 Violent crime lonnegligent manslaughter longer longe			Female									6078	152,064											
	COLORADO		2,508,534		nonnegligent		Robbery			Burglary		vehicle	CRIMES PER	ARRESTS PER STATE 2014 FROM	reported crimes	ARRESTS PER STATE 2014 INCLUDING	ARRESTS [BY STATE] PERSONS	NON	ARRESTS for UNREPORTED	crime arrests to all	REPORTED CRIMES PER	ARREST S FOR REPORTED	ENFORCEMENT AGENTSINSTATE	ARRESTSMADE PEROFFICER
		State	5,355,866	16,554	151	3,039	3,039	10,325	135,510	23,472	99,464	12,574	152,064	345	38,254	239,994	26,879	201,740	84.1%	15.9%	152,064	25.16%	10,478	23
		1 Otal	Population	Arrests F	OR RAPE	458	15.1%	Prostituti	on arrests-	top number	adults - b	ottom nun	nber minors	2										



Α	B (	D	E	F	G	H	1	J	К	L:	M	N	0	P	Q	R	S	Т	U	V	W	×	Y
State		Population	Violent crime	Murder and nonnegligent manskinghter	Forcible rape	Robbery	Aggravated assault	Property crime	Burglary	Larceny- theit	Motor vehicle theft	TOTAL REPORTED CRIMES PERSTATE	2014 TADI E	ARRESTS FOR REPORTED CRIMES ONLY	TOTALALL ARRESTS PERSTATE 2014 INCLUDING PROST. ARRESTS	ARRESTS BY STATE	ARRESTS FOR CRIMES NOT REPORTED ALL	PERCENTAGE OF ARRESTS for CRIMES NOT REPORTED	crime arrests	REPORTED CRIMES	PERCENT. OF ARRESTS FOR REPORTED CRIMES	NUMBER LAW ENFORCE MENT AGENIS IN STATE (2014)	NUMBER OF ARRESTS MADE PER OFFICER PER YEAR
		Male																					
		1,739,614																			$\mathbf{Z}$		$\mathbf{Z}$
CONNECTICUT		Female 1,834,483	Violent crime	Murder and nonnegligent manslaughter	Forcible rape	Robbery	Aggravated assault	Property crime	Burglary	Larceny- theft	Motor vehicle theft	TOTAL REPORTED CRIMES PER STATE	PROSTITUTION ARRESTS PER STATE 2014 FROM TABLE #69	Arrests for reported crimes (only)	TOTALALL ARRESTS PER STATE 2014 INCLUDING	TOTAL ARRESTS [BY STATE] PERSONS	ARRESTS FOR NON REPORTED CRIMES ALL	PERCENTAGE OF ARRESTS for UNREPORTED CRIMES	Percentage of reported crime arrests to all arrests	TOTAL REPORTED CRIMES PER STATE	PERCENTAGE OF ARREST'S FOR REPORTED CRIMES	NUMBER LAW ENFORCEMENT AGENISINSTATE	NUMBEROF ARRESTSMADE PEROFFICER
	State	3,596,677	8,522	86	782	3,159	4,495	69,070	11,955	51,005	6,110	77,592	347	21,183	PROST.ARRESTS 107,855	9,431	86,672	80.4%	19.6%	77,592	27.30%	(2014) 8,634	PERYEAR 12
	State Total	Population						,				,	1		107,033	7,431	00,072	00.470	17.070	11,372	27.5070	0,054	12
		•	Arrests F	OR RAPE	238	30.4%	Prostituti	on arrests- t	op number	adults - b	ottom nur	nber minors	·	<b>(</b>									
		Male 434,939																		,	マ ト		マ コ
		Female																					
DELAWARE		432,995	Violent crime	Murder and nonnegligent manslaughter	Forcible rape	Robbery	Aggravated assault	Property crime	Burglary	Larceny- theft	Motor vehicle theft	TOTAL REPORTED CRIMES PER STATE	PROSITIUTION ARRESTS PER STATE 2014 FROM TABLE #69	Arrests for reported crimes (only)	TOTALALL ARRESTS PER STATE 2014 INCLUDING PROST. ARRESTS	TOTAL ARRESTS [BY STATE] PERSONS UNDER 18	ARRESTS FOR NON REPORTED CRIMES ALL	PERCENTAGE OF ARRESTS for UNREPORTED CRIMES	Percentage of reported crime arrests to all arrests	TOTAL REPORTED CRIMES PER STATE	PERCENTAGE OF ARREST'S FOR REPORTED CRIMES	NUMBER LAW ENFORCEMENT AGENTS IN STATE (2014)	NUMBEROF ARRESTSMADE PEROFFICER PERYEAR
	State Total	935,614	4,576	54	386	1,269	2,867	27,900	5,768	20,865	1,267	32,476	64	10,089	36,780	4,133	26,691	72.6%	27.4%	32,476	31.07%	2,194	17
	1 otai =	Population	Arrests F	OR RAPE	78	20.2%	Prostitution	on arrests- t	op number	adults - b	ottom nur	nber minors	0	<b>⇔</b>									
																				•	ļ		<del>7</del>
DISTRICT OF COLUMBIA <sup>1</sup>			Violent crime	Murder and nonnegligent	Forcible rape	Robbery	Aggravated assault	Property crime	Burglary	Larceny- theft	Motor vehicle	TOTAL REPORTED CRIMES PER	PROSITIUTION ARRESTS PER STATE 2014 FROM TABLE #69	Arrests for reported crimes (only)	TOTALALL ARRESTS PER STATE 2014	TOTAL ARRESTS [BY STATE] PERSONS UNDER 18	ARRESTS FOR NON REPORTED CRIMES ALL	PERCENTAGE OF ARRESTS for UNREPORTED CRIMES	Percentage of reported crime arrests to all arrests	TOTAL REPORTED CRIMES PER STATE	PERCE TAGE OF ARREST S FOR REPORTED CRIMES	NUMBER LAW ENFORCEMENT AGENISINSTATE	NUMBER OF ARRESTS MADE PER OFFICER
COLONIDEX		658,893	8,199	105	472	3,497	4,125	34,147	3,466	26,898	3,783	42,346	0	238	5709	332	5,471	95.8%	4.2%	42,346	0.56%	4,535	1
		Population	Arrests F	OR RAPE	1	0.2%	Prostitutio	on arrests- t	op number	adults - b	ottom nur	nber minors	0										
		Male																					
		9,189,355																			$\Delta \angle$		$\Delta A$
		Female		Murder and							Motor	TOTAL	PROSTITUTION		TOTALALL	TOTAL	ARRESTS FOR	PERCENTAGE OF		TOTAL	PERCENTAGE OF	NUMBER LAW	NUMBEROF
FLORIDA	State	9,611,955 19,893,297	Violent crime	nonnegligent manslaughter	Forcible rape	Robbery	Aggravated assault	Property crime	Burglary	Larceny- theft	vehicle theft	REPORTED CRIMES PER STATE	ARRESTS PER STATE 2014 FROM TABLE #69 3,329	Arrests for reported crimes (only)	ARRESTS PER STATE 2014 INCLUDING PROST, ARRESTS	ARRESTS [BY STATE] PERSONS UNDER 18	NON REPORTED CRIMES ALL	ARRESTS for UNREPORTED CRIMES	Percentage of reported crime arrests to all arrests	REPORTED CRIMES PER STATE	ARREST S FOR REPORTED CRIMES	ENFORCEMENT AGENISINSTATE (2014)	ARRESTSMADE PEROFFICER PERYEAR
	State Total -		107,521	1,149		24,914	72,895	679,446	143,220		42,579	786,967	27	159,124 <=	865,272	66,839	706,148	81.6%	18.4%	786,967	20.22%	36,054	24
		Male	Arrests r	OR RAPE	1,039	21.570	Prostitution	on arrests- t	op number	adults - b	ottom nur	nber minors	21	4-									
																					マ ト		マ ソ
		4,729,171 Female																			$\rightarrow \searrow$		$\longrightarrow$
GEORGIA		4,958,482	Violent crime	Murder and nonnegligent manslaughter	Forcible rape	Robbery	Aggravated assault	Property crime	Burglary	Larceny- theft	Motor vehicle theft	TOTAL REPORTED CRIMES PER STATE	PROSITIUTION ARRESTS PER STATE 2014 FROM TABLE #69	Arrests for reported crimes (only)	TOTALALL ARRESTS PER STATE 2014 INCLUDING PROST.ARRESTS	TOTAL ARRESTS [BY STATE] PERSONS UNDER 18	ARRESTS FOR NON REPORTED CRIMES ALL	PERCENTAGE OF ARRESTS for UNREPORTED CRIMES	Percentage of reported crime arrests to all arrests	TOTAL REPORTED CRIMES PER STATE	PERCENTAGE OF ARREST S FOR REPORTED CRIMES	NUMBER LAW ENFORCEMENT AGENISINSTATE (2014)	NUMBER OF ARRESTS MADE PER OFFICER PER YEAR
	State Total	10,097,343	38,097	580	3,048	12,417	22,052	331,316	76,428	228,034			659	59,486	307,221		247,735	80.6%	19.4%	369,413	16.10%	19,881	15
	I otal –			OR RAPE	326							nber minors	20	<i>⇔</i>			.,.55	, 0				,,,,,,	
		Male																			<b>_</b>		
		681,243																			$\Delta \angle$		$\Delta A$
HAWAII		Female 679,058	Violent crime	Murder and nonnegligent	Forcible rape	Robbery	Aggravated assault	Property crime	Burglary	Larceny- theft	Motor vehicle	TOTAL REPORTED CRIMES PER	PROSTITUTION ARRESTS PER STATE 2014 FROM	Arrests for reported crimes	TOTALALL ARRESTS PER STATE 2014	TOTAL ARRESTS [BY STATE]	ARRESTS FOR NON REPORTED	PERCENTAGE OF ARRESTS for UNREPORTED	Percentage of reported crime arrests to all	TOTAL REPORTED CRIMES PER	PERCENTAGE OF ARREST S FOR REPORTED	NUMBER LAW ENFORCEMENT AGENTSINSTATE	NUMBER OF ARRESTS MADE PER OFFICER
	64-4	ŕ		manslaughter	-						theft	STATE	TABLE#69	(only)	INCLUDING PROST.ARRESTS		CRIMESALL	CRIMES	arrests	STATE	CRIMES	(2014)	PERYEAR
	State Total	1,419,561	3,680	26 COD DADE	445	1,107	2,102	43,297	7,778	31,640		46,977	0	1,404 <=	9,464	590	8,060	85.2%	14.8%	46,977	2.99%	3,006	3
		Population Male	Arrests F	OR RAPE	22	4.9%	Prostitutio	on arrests- t	op number	aduits - b	octom nur	nber minors	U	7									
		785,324																			て		て カ
		Female																					
IDAHO		782,258	Violent crime	Murder and nonnegligent manslaughter	Forcible rape	Robbery	Aggravated assault	Property crime	Burglary	Larceny- theft	Motor vehicle theft	TOTAL REPORTED CRIMES PER STATE	PROSTITUTION ARRESTS PER STATE 2014 FROM TABLE #69	Arrests for reported crimes (only)	TOTALALL ARRESTS PER STATE 2014 INCLUDING PROST. ARRESTS	TOTAL ARRESTS [BY STATE] PERSONS UNDER 18	ARRESTS FOR NON REPORTED CRIMES ALL	PERCENTAGE OF ARRESTS for UNREPORTED CRIMES	Percentage of reported crime arrests to all arrests	TOTAL REPORTED CRIMES PER STATE	PERCENTAGE OF ARREST'S FOR REPORTED CRIMES	NUMBER LAW ENFORCEMENT AGENISIN STATE (2014)	NUMBER OF ARRESTS MADE PER OFFICER PER YEAR
	State Total	1,634,464 Population	3,468 Arrests F	32 OR RAPE	609 108	204 17.7%	2,623 Prostitution	30,316 on arrests- t		22,227 adults - b	1,661 ottom nur	33,784 nber minors	17 0	8,076 <del>&lt;</del>	59,003	8,172	50,927	86.3%	13.7%	33,784	23.90%	2,725	22



### PART II A 2014 Table 5 Crime in the US by State: URL: <a href="https://www.fbi.gov/about-us/cjis/ucr/crime-in-the-u.s/2014/crime-in-the-u.s.-2014/tables/table-5">https://www.fbi.gov/about-us/cjis/ucr/crime-in-the-u.s/2014/crime-in-the-u.s.-2014/tables/table-5</a>

A	ВС	D	E	F	G	H	1	J	К	Li	M	N	0	P	Q	R	S	Т	U	V	W	X	Y
State		Population	Violent crime	Murder and nonnegigent manslaughter	Forcible rape	Robbery	Aggravated assault	Property crime	Burglary	Larceny- theft	Motor vehicle theft	TOTAL REPORTED CRIMES PERSTATE	PROST ARRESTS PER STATE 2014TABLE #69	FOR REPORTED	TOTALALL ARRESTS PERSTATE 2014 INCLUDING PROST, ARRESTS	BY STATE	ARRESTS FOR CRIMES NOT REPORTED ALL	PERCENTAGE OF ARRESTS for CRIMES NOT REPORTED	crime arrests	TOTAL REPORTED CRIMES PERSTATE	PERCENT, OF ARREST'S FOR REPORTED CRIMES	NUMBER LAW ENFORCE MENT AGENTS IN STATE (2014)	NUMBER OF ARRESTS MADE PER OFFICER PER YEAR
		Male																		,	<b>_</b>		
		6,292,276																			$\Delta$		$\Delta \Delta$
		Female													TOTAL ALL	TOTAL					V		
ILLINOIS		6,538,356	Violent crime	Murder and nonnegligent manslaughter	Forcible rape	Robbery	Aggravated assault	Property crime	Burglary	Larceny- theft	Motor vehicle theft	TOTAL REPORTED CRIMES PER STATE	PROSTITUTION ARRESTS PER STATE 2014 FROM TABLE #69	Arrests for reported crimes (only)	TOTALALL ARRESTS PER STATE 2014 INCLUDING PROST. ARRESTS	TOTAL ARRESTS [BY STATE] PERSONS UNDER 18	ARRESTS FOR NON REPORTED CRIMES ALL	PERCENTAGE OF ARRESTS for UNREPORTED CRIMES	Percentage of reported crime arrests to all arrests	TOTAL REPORTED CRIMES PER STATE	PERCENTAGE OF ARREST S FOR REPORTED CRIMES	NUMBER LAW ENFORCEMENT AGENTSINSTATI (2014)	NUMBER OF ARRESTS MADE PER OFFICER PER YEAR
	State Total	12,880,580	47,663	685	4,159	15,299	27,520	267,385	50,008	199,926	17,451	315,048	928	19,639	108,211	16,779	88,572	81.9%	18.1%	315,048	6.23%	24,358	4
	Total	Population	Arrests F	OR RAPE	349	8.4%	Prostituti	on arrests-	op number	adults - b	ottom nu	mber minors	3	<b>(</b>									
		Male																					
		3,189,737																			$\mathbf{A}$		$\Delta \Delta$
		Female													TOTAL ALL	TOTAL					V		V
INDIANA		3,294,065	Violent crime	Murder and nonnegligent manslaughter	Forcible rape	Robbery	Aggravated assault	Property crime	Burglary	Larceny- theft	Motor vehicle theft	TOTAL REPORTED CRIMES PER STATE	PROSTITUTION ARRESTS PER STATE 2014 FROM TABLE #69	Arrests for reported crimes (only)	TOTALALL ARRESTS PER STATE 2014 INCLUDING PROST, ARRESTS	TOTAL ARRESTS [BY STATE] PERSONS UNDER 18	ARRESTS FOR NON REPORTED CRIMES ALL	PERCENTAGE OF ARRESTS for UNREPORTED CRIMES	Percentage of reported crime arrests to all arrests	TOTAL REPORTED CRIMES PER STATE	PERCENTAGE OF ARREST'S FOR REPORTED CRIMES	NUMBER LAW ENFORCEMENT AGENTS IN STATI (2014)	NUMBER OF ARRESTS MADE PER OFFICER PER YEAR
	State Total	6,596,855	24,099	330	2,186	6,897	14,686	174,776	36,893	124,022	13,861	198,875	494	30,400	143,682	15,814	113,282	78.8%	21.2%	198,875	15.29%	8,763	16
	1 Otal	Population	Arrests F	OR RAPE	170	7.8%	Prostituti	on arrests-	op number	adults - b	ottom nu	mber minors	3	<b>(</b>									
		Male																					
		1,508,319																			てァ		てフ
		Female																					
IOWA		1,538,036	Violent crime	Murder and nonnegligent manslaughter	Forcible rape	Robbery	Aggravated assault	Property crime	Burglary	Larceny- theft	Motor vehicle theft	TOTAL REPORTED CRIMES PER STATE	PROSTITUTION ARRESTS PER STATE 2014 FROM TABLE #69	Arrests for reported crimes (only)	TOTALALL ARRESTS PER STATE 2014 INCLUDING	TOTAL ARRESTS [BY STATE] PERSONS	ARRESTS FOR NON REPORTED CRIMES ALL	PERCENTAGE OF ARRESTS for UNREPORTED CRIMES	Percentage of reported crime arrests to all arrests	TOTAL REPORTED CRIMES PER STATE	PERCENTAGE OF ARREST S FOR REPORTED CRIMES	NUMBER LAW ENFORCEMENT AGENTS INSTATI (2014)	NUMBER OF ARRESTS MADE PER OFFICER PER YEAR
	State	3,107,126	8,497	60	1,128	1,045	6,264	65,056	14,428	16 177	4,151	73,553	63	19,043	PROST.ARRESTS 100,607	UNDER 18 13,115		81.1%	18.9%	73,553	25.89%	5,003	20
	Total -	Population		OR RAPE		13.9%				46,477	/	mber minors	5	19,043	100,007	13,113	81,564	01.170	10.970	73,333	23.0970	5,005	20
		Male	ATTESTS	OK KAI E	137	13.7 /0	Trostituti	on arrests-	ор пишьег	adults - D	ottom nu	inder minors	- C	,									
		1,415,408																			マ ケ		て カ
		Female																					
KANSAS		1,437,710	Violent crime	Murder and nonnegligent manslaughter	Forcible rape	Robbery	Aggravated assault	Property crime	Burglary	Larceny- theft	Motor vehicle theft	TOTAL REPORTED CRIMES PER STATE	PROSTITUTION ARRESTS PER STATE 2014 FROM TABLE #69	Arrests for reported crimes (only)	TOTALALL ARRESTS PER STATE 2014 INCLUDING PROST, ARRESTS	TOTAL ARRESTS [BY STATE] PERSONS UNDER 18	ARRESTS FOR NON REPORTED CRIMES ALL	PERCENTAGE OF ARRESTS for UNREPORTED CRIMES	Percentage of reported crime arrests to all arrests	TOTAL REPORTED CRIMES PER STATE	PERCENTAGE OF ARREST'S FOR REPORTED CRIMES	NUMBER LAW ENFORCEMENT AGENTS IN STATI (2014)	NUMBER OF ARRESTS MADE PER OFFICER PER YEAR
	State Total	2,904,021	10,123	91	1,411	1,362	7,259	79,431	15,828	56,697	6,906	89,554	104	8,206	68,291	5,106	60,085	88.0%	12.0%	89,554	9.16%	6,804	10
	Total	Population	Arrests F	OR RAPE	151	10.7%	Prostituti	on arrests-	top number	adults - b	ottom nu	mber minors	0	<del>(</del>									
		Male																					
		2,134,952																			$\mathbf{Z}$		
KENTUCKY		Female 2,204,415	Violent crime	Murder and nonnegligent	Forcible rape	Robbery	Aggravated assault	Property crime	Burglary	Larceny- theft	Motor vehicle	TOTAL REPORTED CRIMES PER	PROSTITUTION ARRESTS PER STATE 2014 FROM	Arrests for reported crimes	TOTAL ALL ARRESTS PER STATE 2014	TOTAL ARRESTS [BY STATE] PERSONS	ARRESTS FOR NON REPORTED	PERCENTAGE OF ARRESTS for UNREPORTED	Percentage of reported crime arrests to all	TOTAL REPORTED CRIMES PER	PERCENTAGE OF ARREST'S FOR REPORTED	NUMBER LAW ENFORCEMENT AGENTSINSTATI	
	Ct. 4			manslaughter	-						theft	STATE	TABLE#69	(only)	INCLUDING PROST.ARRESTS	UNDER 18	CRIMESALL	CRIMES	arrests	STATE	CRIMES	(2014)	PERYEAR
	State Total	4,413,457	9,340	160	-	3,336	4,404	99,166	23,244	69,604	6,318	108,506	226	26,896	178,916	6,453	152,020	85.0%	15.0%	108,506	24.79%	7,101	25
		Population	Arrests F	OR RAPE	249	17.3%	Prostituti	on arrests-	top number	adults - b	ottom nu	mber minors	0	<b>(</b> -									
		Male																			<b>七</b>		$\forall$
		2,219,292																					+ $A$
LOUISIANA		Female 2,314,080	Violent	Murder and nonnegligent	Forcible	Robbery	Aggravated	Property crime	Burglary	Larceny-	Motor vehicle	TOTAL REPORTED CRIMES PER	PROSTITUTION ARRESTS PER STATE 2014 FROM	Arrests for reported crimes	TOTALALL ARRESTS PER STATE 2014	TOTAL ARRESTS [BY STATE]	ARRESTS FOR NON REPORTED	PERCENTAGE OF ARRESTS for UNREPORTED	Percentage of reported crime arrests to all	TOTAL REPORTED CRIMES PER	PERCENTAGE OF ARREST S FOR REPORTED	NUMBER LAW ENFORCEMENT AGENTSINSTATI	
		1 1	crime	manslaughter	rape		assault	dille		theft	theft	STATE	TABLE#69	(only)	INCLUDING PROST.ARRESTS	PERSONS UNDER 18	CRIMESALL	CRIMES	arrests	STATE	CRIMES	(2014)	PERYEAR
	State Total	4,649,676	23,934	477		5,695	16,387	160,824	38,337	112,596	9,891	184,758	393	25,741	121,145	12,356	95,404	78.8%	21.2%	184,758	13.93%	10,037	12
		Population	Arrests F	OR RAPE	218	15.9%	Prostituti	on arrests-	op number	adults - b	ottom nu	mber minors	5	<b>⇔</b>									
		Male																			<b>4</b> -1-		
		650,056																			$\perp$		+ $A$
MAINE		Female 678,305	Violent crime	Murder and nonnegligent	Forcible rape	Robbery	Aggravated assault	Property crime	Burglary	Larceny- theft	Motor vehicle	TOTAL REPORTED CRIMES PER	PROSTITUTION ARRESTS PER STATE 2014 FROM	Arrests for reported crimes	TOTALALL ARRESTS PER STATE 2014	TOTAL ARRESTS [BY STATE]	ARRESTS FOR NON REPORTED	PERCENTAGE OF ARRESTS for UNREPORTED	Percentage of reported crime arrests to all	TOTAL REPORTED CRIMES PER	PERCENTAGE OF ARREST S FOR REPORTED	NUMBER LAW ENFORCEMENT AGENTSINSTATI	PEROFFICER
	Charl	· ·		manslaughter							theft	STATE	TABLE#69	(only)	INCLUDING PROST.ARRESTS	PERSONS UNDER 18	CRIMESALL	CRIMES	arrests	STATE	CRIMES	(2014)	PERYEAR
	State Total	1,330,089	1,700	21	485	304	890	26,421	5,030	20,592	799	28,121	50	8,048	47,815	3,854	39,767	83.2%	16.8%	28,121	28.62%	2,285	21
		Population	Arrests F	OR RAPE	65	13.4%	Prostituti	on arrests-	op number	adults - b	ottom nu	mber minors	2	<b>⇔</b>									



A	В	D	E	F	G	н	1	J	К	Li	M	N	0	Р	Q	R	S	т	U	V	W	×	Y
State		Population	Violent crime	Murder and nonnegligent manslaughter	Forcible rape	Robbery	Aggravated assault	Property crime	Burglary	Larceny- theft	Motor vehicle theft	TOTAL REPORTED CRIMES PERSTATE	PROST ARRESTS PER STATE 2014 TABLE #69	REPORTED	TOTALALL ARRESTS PERSTATE 2014 INCLUDING PROST. ARRESTS	TOTAL ARRESTS BY STATE PERSONS UNDER 18	ARRESTS FOR CRIMES NOT REPORTED ALL	PERCENTAGE OF ARRESTS for CRIMES NOT REPORTED	Percentage of reported crime arrests to all arrests	TOTAL REPORTED CRIMES PERSTATE	PERCENT. OF ARRESTS FOR REPORTED CRIMES	NUMBER LAW ENFORCE MENT AGENTS IN STATE (2014)	NUMBER OF ARRESTS MADE PER OFFICER PER YEAR
		Male																			<del>_</del>		<del>L</del>
		2,791,762 Female																					+
MARYLAND		2,981,790	Violent crime	Murder and nonnegligent	Forcible rape	Robbery	Aggravated assault	Property crime	Burglary	Larceny- theft	Motor vehicle	TOTAL REPORTED CRIMES PER	PROSITIUTION ARRESTSPER STATE 2014 FROM	Arrests for reported crimes (only)	TOTALALL ARRESTS PER STATE 2014 INCLUDING	TOTAL ARRESTS [BY STATE] PERSONS	ARRESTS FOR NON REPORTED	PERCENTAGE OF ARRESTS for UNREPORTED	Percentage of reported crime arrests to all arrests	TOTAL REPORTED CRIMES PER	PERCENTAGE OF ARREST S FOR REPORTED	NUMBER LAW ENFORCEMENT AGENTSINSTATE	PEROFFICER
	State	5,976,407	26,661	manslaughter 365		9,544	15,133	149,859	28,012	100 745	theft	176,520	TABLE#69 876	32,888	PROST.ARRESTS 195,120	UNDER 18 17,328	162,232	83.1%	16.9%	176,520	18.63%	(2014)	PERYEAR 12
	State Total	Population		OR RAPE	284							nber minors	6	<i>52,</i> 666 <b>←</b>	193,120	17,326	102,232	03.1 /0	10.770	170,320	10.03 /0	13,073	12
		Male							•														
		3,166,628																			$\mathbf{Z}$		XZ
MASS		3,381,001	Violent	Murder and nonnegligent	Forcible	Robbery	Aggravated	Property	Burglary	Larceny-	Motor vehicle	TOTAL REPORTED CRIMES PER	PROSTITUTION ARRESTS PER STATE 2014 FROM	Arrests for reported crimes	TOTALALL ARRESTS PER STATE 2014	TOTAL ARRESTS [BY STATE]	ARRESTS FOR NON REPORTED	PERCENTAGE OF ARRESTS for UNREPORTED	Percentage of reported crime arrests to all	TOTAL REPORTED CRIMES PER	PERCENTAGE OF ARREST S FOR REPORTED	NUMBER LAW ENFORCEMENT AGENTSINSTATE	NUMBER OF ARRESTS MADE PER OFFICER
	Ct. t		crime	manslaughter	rape		assault	crime		theft	theft	STATE	TABLE#69	(only)	INCLUDING PROST.ARRESTS	PERSONS UNDER 18	CRIMESALL	CRIMES	arrests	STATE	CRIMES	(2014)	PERYEAR
	State Total	6,745,408	26,399	132 FOR DARE		6,036	18,051	125,267	24,964	92,043		151,666	672	28,096	125,708	8,375	97,612	77.6%	22.4%	151,666	18.52%	16,644	8
		Population Male	Arrests F	OR RAPE	274	12.6%	Prostitution	on arrests- t	op number	adults - b	ottom nur	nber minors	<u> </u>	~									
		4,848,114																			てフ		$\nabla$
		Female																					
MICHIGAN		5,035,526	Violent crime	Murder and nonnegligent manslaughter	Forcible rape	Robbery	Aggravated assault	Property crime	Burglary	Larceny- theft	Motor vehicle theft	TOTAL REPORTED CRIMES PER STATE	PROSTITUTION ARRESTSPER STATE 2014 FROM TABLE #69	Arrests for reported crimes (only)	TOTALALL ARRESTS PER STATE 2014 INCLUDING PROST. ARRESTS	TOTAL ARRESTS [BY STATE] PERSONS UNDER 18	ARRESTS FOR NON REPORTED CRIMES ALL	PERCENTAGE OF ARRESTS for UNREPORTED CRIMES	Percentage of reported crime arrests to all arrests	TOTAL REPORTED CRIMES PER STATE	PERCENTAGE OF ARREST S FOR REPORTED CRIMES	NUMBER LAW ENFORCEMENT AGENTSINSTATE (2014)	
	State Total	9,909,877	42,348	535	6,273	8,021	27,519	202,547	44,184	137,206	21,157	244,895	352	39,108	246,442	18,658	207,334	84.1%	15.9%	244,895	15.97%	17,028	14
	Total	Population	Arrests F	FOR RAPE	641	10.2%	Prostituti	on arrests- t	op number	adults - b	ottom nur	nber minors	7	<b>(</b> =									
		Male 2,632,132																			マ ケ		マ ソ
		Female																					
MINNESOTA <sup>2</sup>		2,671,793	Violent crime	Murder and nonnegligent manslaughter	Forcible rape	Robbery	Aggravated assault	Property crime	Burglary	Larceny- theft	Motor vehicle theft	TOTAL REPORTED CRIMES PER STATE	PROSTITUTION ARRESTSPER STATE 2014 FROM TABLE #69	Arrests for reported crimes (only)	TOTALALL ARRESTS PER STATE 2014 INCLUDING PROST, ARRESTS	TOTAL ARRESTS [BY STATE] PERSONS UNDER 18	ARRESTS FOR NON REPORTED CRIMES ALL	PERCENTAGE OF ARRESTS for UNREPORTED CRIMES	Percentage of reported crime arrests to all arrests	TOTAL REPORTED CRIMES PER STATE	PERCENTAGE OF ARREST S FOR REPORTED CRIMES	NUMBER LAW ENFORCEMENT AGENTSINSTATE (2014)	
	State Total	5,457,173	12,505	88	2,001	3,687	6,729	125,377	20,773	96,237	8,367	137,882	613	33,223	151,155	22,763	117,932	78.0%	22.0%	137,882	24.10%	8,879	17
	Total	Population	Arrests F	OR RAPE	543	27.1%	Prostituti	on arrests- t	op number	adults - b	ottom nur	nber minors	4	<b>(</b>									
		Male																		,			
		1,441,240																					+
MISSISSIPPI		Female 1,526,057	Violent crime	Murder and nonnegligent	Forcible rape	Robbery	Aggravated assault	Property crime	Burglary	Larceny- theft	Motor vehicle	TOTAL REPORTED CRIMES PER	PROSTITUTION ARRESTSPER STATE 2014 FROM	Arrests for reported crimes (only)	TOTALALL ARRESTS PER STATE 2014 INCLUDING	TOTAL ARRESTS[BY STATE] PERSONS	ARRESTS FOR NON REPORTED	PERCENTAGE OF ARRESTS for UNREPORTED	Percentage of reported crime arrests to all arrests	TOTAL REPORTED CRIMES PER	PERCENTAGE OF ARREST S FOR REPORTED	NUMBER LAW ENFORCEMENT AGENISINSTATE	
	State	2,994,079	8,338	manslaughter 258		2,430	4,592	87,462	24,352	58,591	theft 4,519	95,800	TABLE#69 80	11,632	INCLUDING PROST.ARRESTS 79,522	PERSONS UNDER 18	67,890	85.4%	14.6%	95,800	12.14%	2,524	PERYEAR 32
	State Total			OR RAPE		7.8%					1 /	nber minors	3	11,032 <del>(</del> =	19,344	3,411	07,090	03.4 /0	14.070	75,000	12.1470	2,324	32
		Male	1			,															J_L		
		2,933,477																			X Z		$\Delta Z$
		Female									_		DDOGGERGE		TOTALALL	TOTAL					V		V
MISSOURI		3,055,450	Violent crime	Murder and nonnegligent manslaughter	Forcible rape	Robbery	Aggravated assault	Property crime	Burglary	Larceny- theft	Motor vehicle theft	TOTAL REPORTED CRIMES PER STATE	PROSTITUTION ARRESTS PER STATE 2014 FROM TABLE #69	Arrests for reported crimes (only)	ARRESTS PER STATE 2014 INCLUDING PROST. ARRESTS	TOTAL ARRESTS [BY STATE] PERSONS UNDER 18	ARRESTS FOR NON REPORTED CRIMES ALL	PERCENTAGE OF ARRESTS for UNREPORTED CRIMES	Percentage of reported crime arrests to all arrests	TOTAL REPORTED CRIMES PER STATE	PERCENTAGE OF ARREST S FOR REPORTED CRIMES	NUMBER LAW ENFORCEMENT AGENTSINSTATE (2014)	NUMBER OF ARRESTS MADE PER OFFICER PER YEAR
	State Total	6,063,589	26,856	403		5,592		176,237				203,093	370	47,027	256,349	21,790	209,322	81.7%	18.3%	203,093	23.16%	14,458	18
		Population Male	Arrests F	OK RAPE	488	20.5%	Prostituti	on arrests- t	op number	adults - b	ottom nur	nber minors	6	<b>(</b>									
		496,667																			マ ケ		て ケ
		Female																					
MONTANA		492,748	Violent crime	Murder and nonnegligent manslaughter	Forcible rape	Robbery	Aggravated assault	Property crime	Burglary	Larceny- theft	Motor vehicle theft	TOTAL REPORTED CRIMES PER STATE	PROSTITUTION ARRESTS PER STATE 2014 FROM TABLE #69	Arrests for reported crimes (only)	TOTALALL ARRESTS PER STATE 2014 INCLUDING PROST. ARRESTS	TOTAL ARRESTS [BY STATE] PERSONS UNDER 18	ARRESTS FOR NON REPORTED CRIMES ALL	PERCENTAGE OF ARRESTS for UNREPORTED CRIMES	Percentage of reported crime arrests to all arrests	TOTAL REPORTED CRIMES PER STATE	PERCENTAGE OF ARREST S FOR REPORTED CRIMES	NUMBER LAW ENFORCEMENT AGENTSINSTATE (2014)	
	State Total	1,023,579	3,313	37	541	203	2,532	25,312	3,595	19,674	2,043	28,625	7	5,873	29,766	4,838	23,893	80.3%	19.7%	28,625	20.52%	1,435	21
	1 otal	Population			52	9.6%			- )			nber minors	1	<b>⇔</b>									



A	ВС	D	E	F	G	Н	1	J	К	L	M	N	0	Р	Q	R	S	т	U	V	W	×	Y
State		Population	Violent crime	Murder and nonnegligent mansläughter	Forcible rape	Robbery	Aggravated assault	Property crime	Burglary	Larceny- theft	Motor vehicle theft	TOTAL REPORTED CRIMES PERSTATE	PROST ARRESTS PER STATE 2014TABLE #69	ARRESTS FOR REPORTED CRIMES ONLY	TOTALALL ARRESTS PERSTATE 2014 INCLUDING PROST. ARRESTS	STATE	ARRESTS FOR CRIMES NOT REPORTED ALL	PERCENTAGE OF ARRESTS for CRIMES NOT REPORTED	Percentage of reported crime arrests to all arrests	TOTAL REPORTED CRIMES PERSTATE	PERCENT. OF ARRESTS FOR REPORTED CRIMES	NUMBER LAW ENFORCE MENT AGENIS IN STATE (2014)	NUMBER OF ARRESTS MADE PER OFFICER PER YEAR
		Male																			<b>_</b>		
		906,296																			$\lambda$		
NEBRASKA		920,045	Violent crime	Murder and nonnegligent	Forcible rape	Robbery	Aggravated assault	Property crime	Burglary	Larceny- theft	Motor vehicle	TOTAL REPORTED CRIMES PER	PROSTITUTION ARRESTSPER STATE 2014 FROM	Arrests for reported crimes	TOTAL ALL ARRESTS PER STATE 2014 INCLUDING	TOTAL ARRESTS [BY STATE] PERSONS	ARRESTS FOR NON REPORTED	PERCENTAGE OF ARRESTS for UNREPORTED	Percentage of reported crime arrests to all	TOTAL REPORTED CRIMES PER	PERCENTAGE OF ARREST S FOR REPORTED	NUMBER LAW ENFORCEMENT AGENTS INSTATE	NUMBER OF ARRESTS MADE PER OFFICER
	Stata	1 001 502		manslaughter		1.042			<b>7.050</b>		theft	STATE	TABLE#69	(only)	PROST.ARRESTS	UNDER 18	CRIMESALL	CRIMES	arrests	STATE	CRIMES	(2014)	PERYEAR
	State Total –	1,881,503 Population	5,275	OR RAPE	862 145	1,043	3,316	47,479	7,950	35,074	4,455	52,754	130	13,062	73,802	11,789	60,740	82.3%	17.7%	52,754	24.76%	3,644	20
		Male	Affests	OK KAI E	143	10.0 /0	Frostituti	on arrests- t	ор пишьег	adults - D	ottom nun	iber illillors	v	,									
		1,363,616																			<b>7</b>		$\nabla$
		Female																					
NEVADA		1,336,935	Violent crime	Murder and nonnegligent manslaughter	Forcible rape	Robbery	Aggravated assault	Property crime	Burglary	Larceny- theft	Motor vehicle theft	TOTAL REPORTED CRIMES PER STATE	PROSTITUTION ARRESTSPER STATE 2014 FROM TABLE #69	Arrests for reported crimes (only)	TOTALALL ARRESTS PER STATE 2014 INCLUDING PROST. ARRESTS	TOTAL ARRESTS [BY STATE] PERSONS UNDER 18	ARRESTS FOR NON REPORTED CRIMES ALL	PERCENTAGE OF ARRESTS for UNREPORTED CRIMES	Percentage of reported crime arrests to all arrests	TOTAL REPORTED CRIMES PER STATE	PERCENTAGE OF ARREST S FOR REPORTED CRIMES	NUMBER LAW ENFORCEMENT AGENTS INSTATE (2014)	NUMBER OF ARRESTS MADE PER OFFICER PER YEAR
	State Total	2,839,099	18,045	170	1,357	5,954	10,564	74,538	21,927	42,426	10,185	92,583	3,740	21,447	122,274	10,468	100,827	82.5%	17.5%	92,583	23.17%	5,501	22
	Total	Population	Arrests F	OR RAPE	279	20.6%	Prostituti	on arrests- t	op number	adults - b	ottom nun	nber minors	87	<b>(</b> -									
		Male																			ŲT,		
		649,394																					
NEW HAMPSHIRE		Female 667,076	Violent crime	Murder and nonnegligent	Forcible	Robbery	Aggravated	Property crime	Burglary	Larceny- theft	Motor vehicle	TOTAL REPORTED CRIMES PER	PROSTITUTION ARRESTSPER STATE 2014 FROM	Arrests for reported crimes	TOTALALL ARRESTS PER STATE 2014	TOTAL ARRESTS [BY STATE]	ARRESTS FOR NON REPORTED	PERCENTAGE OF ARRESTS for UNREPORTED	Percentage of reported crime arrests to all	TOTAL REPORTED CRIMES PER	PERCENTAGE OF ARREST'S FOR REPORTED	NUMBER LAW ENFORCEMENT AGENTS INSTATE	NUMBER OF ARRESTS MADE PER OFFICER
	C4-4-	ŕ		manslaughter	rape		assault				theft	STATE	TABLE#69	(only)	INCLUDING PROST.ARRESTS	PERSONS UNDER 18	CRIMESALL	CRIMES	arrests	STATE	CRIMES	(2014)	PERYEAR
	State Total –	1,326,813 Population	2,602	12	594 54	537	1,459	26,041	4,162	21,022	857	28,643	64	5,782	46,180	4,199	40,398	87.5%	12.5%	28,643	20.19%	2,583	18
		Male	Arrests r	OR RAPE	34	9.1%	Prostitution	on arrests- t	op number	aduits - D	ottom nun	nber minors	U	-									
		4,279,600																			てっ		マ カ
		Female																					
NEW JERSEY		4,512,294	Violent crime	Murder and nonnegligent manslaughter	Forcible rape	Robbery	Aggravated assault	Property crime	Burglary	Larceny- theft	Motor vehicle theft	TOTAL REPORTED CRIMES PER STATE	PROSTITUTION ARRESTSPER STATE 2014 FROM TABLE #69	Arrests for reported crimes (only)	TOTALALL ARRESTS PER STATE 2014 INCLUDING PROST. ARRESTS	TOTAL ARRESTS [BY STATE] PERSONS UNDER 18	ARRESTS FOR NON REPORTED CRIMES ALL	PERCENTAGE OF ARRESTS for UNREPORTED CRIMES	Percentage of reported crime arrests to all arrests	TOTAL REPORTED CRIMES PER STATE	PERCENTAGE OF ARREST S FOR REPORTED CRIMES	NUMBER LAW ENFORCEMENT AGENTSINSTATE (2014)	NUMBER OF ARRESTS MADE PER OFFICER PER YEAR
	State Total	8,938,175	23,346	349	1,274	10,498	11,225	154,993	31,710	111,578	11,705	178,339	921	40,593	303,639		263,046	86.6%	13.4%	178,339	22.76%	29,668	10
	Total	Population	Arrests F	OR RAPE	315	24.7%	Prostituti	on arrests- t	op number	adults - b	ottom nun	nber minors	5	<b>(</b>									
		Male																			<del>/</del>		47
		1,017,421																			<b>\</b> /-		
NEW MEXICO		Female 1,041,758	Violent crime	Murder and nonnegligent	Forcible rape	Robbery	Aggravated assault	Property crime	Burglary	Larceny- theft	Motor vehicle	TOTAL REPORTED CRIMES PER	PROSTITUTION ARRESTSPER STATE 2014 FROM	Arrests for reported crimes	TOTALALL ARRESTS PER STATE 2014	TOTAL ARRESTS [BY STATE]	ARRESTS FOR NON REPORTED	PERCENTAGE OF ARRESTS for UNREPORTED	Percentage of reported crime arrests to all	TOTAL REPORTED CRIMES PER	PERCENTAGE OF ARREST'S FOR REPORTED	NUMBER LAW ENFORCEMENT AGENTS INSTATE	NUMBER OF ARRESTS MADE PER OFFICER
5,225.20	State	2 005 572		manslaughter		• 006			10.505		theft	STATE	TABLE#69	(only)	INCLUDING PROST. ARRESTS	PERSONS UNDER 18	CRIMESALL	CRIMES	arrests	STATE	CRIMES	(2014)	PERYEAR
	State Total	2,085,572 Population	12,459	101		2,086 7.9%	8,797	73,877	18,505	49,082	6,290	86,336	153 2	13,979	81,447	5,254	67,468	82.8%	17.2%	86,336	16.19%	3,341	24
		Male	ATTESTS	OKKAFE	110	1.770	11081111111	on arrests- l	op number	auuns - D	ouviii Nun	nber minors											
		9,146,748																			てフ		$\nabla$
		Female																					
NEW YORK <sup>3</sup>		9,829,709	Violent crime	Murder and nonnegligent manslaughter	Forcible rape	Robbery	Aggravated assault	Property crime	Burglary	Larceny- theft	Motor vehicle theft	TOTAL REPORTED CRIMES PER STATE	PROSTITUTION ARRESTSPER STATE 2014 FROM TABLE #69	Arrests for reported crimes (only)	TOTALALL ARRESTS PER STATE 2014 INCLUDING PROST. ARRESTS	TOTAL ARRESTS [BY STATE] PERSONS UNDER 18	ARRESTS FOR NON REPORTED CRIMES ALL	PERCENTAGE OF ARRESTS for UNREPORTED CRIMES	Percentage of reported crime arrests to all arrests	TOTAL REPORTED CRIMES PER STATE	PERCENTAGE OF ARREST S FOR REPORTED CRIMES	NUMBER LAW ENFORCEMENT AGENTS INSTATE (2014)	NUMBER OF ARRESTS MADE PER OFFICER PER YEAR
	State Total	19,746,227	75,398	617	5,433	24,045	45,303	339,282	50,781	272,765	15,736	414,680	826	63,671	264,268	22,398	200,597	75.9%	24.1%	414,680	15.35%	58,370	5
	1 Juli		Arrests F	OR RAPE	422	7.8%	Prostitution	on arrests- t	op number	adults - b	ottom nun	nber minors	8	<b>(</b>									
		Male																		,	4_7		4 4
		4,645,492 Female																			<b>\</b> /-		
NORTH CAROLINA		Female 4,889,991	Violent crime	Murder and nonnegligent	Forcible rape	Robbery	Aggravated assault	Property crime	Burglary	Larceny- theft	Motor vehicle	TOTAL REPORTED CRIMES PER	PROSTITUTION ARRESTS PER STATE 2014 FROM	Arrests for reported crimes (only)	TOTALALL ARRESTS PER STATE 2014 INCLUDING	TOTAL ARRESTS [BY STATE] PERSONS	ARRESTS FOR NON REPORTED	PERCENTAGE OF ARRESTS for UNREPORTED	Percentage of reported crime arrests to all arrests	TOTAL REPORTED CRIMES PER	PERCENTAGE OF ARREST S FOR REPORTED	NUMBER LAW ENFORCEMENT AGENTSINSTATE	NUMBER OF ARRESTS MADE PER OFFICER
	State	9,943,964	32,767	manslaughter		8,416		285,697	79,373		theft 13,630	210 464	TABLE#69 483		PROST.ARRESTS  369,728	UNDER 18	CRIMESALL	70 10/		219 464	24.200/	(2014)	PERYEAR 1.5
	State Total –	Population		OR RAPE								318,464 nber minors	12	77,360	309,728	27,216	292,368	79.1%	20.9%	318,464	24.29%	23,980	15



A	В	D	E	F	G	Н	1	J	К	L	M	N	0	Р	Q	R	S	, T	U	V	W	×	Y
State		Population	Violent crime	Murder and nonnegigent manslaughter	Forcible rape	Robbery	Aggravated assault	Property crime	Burgkuy	Larceny- theft	Motor vehicle thett	TOTAL REPORTED CRIMES PERSTATE	PROST ARRESTS PER STATE 2014TABLE #69	ARRESTS FOR REPORTED CRIMES ONLY	TOTALALL ARRESTS PERSTATE 2014 INCLUDING PROST. ARRESTS	ARRESTS BY STATE	ARRESTS FOR CRIMES NOT REPORTED ALL	PERCENTAGE OF ARRESTS for CRIMES NOT REPORTED	Percentage of reported crime arrests to all arrests	TOTAL REPORTED CRIMES PERSTATE	PERCENT. OF ARRESTS FOR REPORTED CRIMES	NUMBER LAW ENFORCE MENT AGENTS IN STATE (2014)	NUMBER OF ARRESTS MADE PER OFFICER PER YEAR
		Male																			<del>/</del>		<del>V</del>
		339,864																			<b>\</b> /-		
NORTH DAKOTA		<b>Female</b> 332,727	Violent crime	Murder and nonnegligent manslaughter	Forcible rape	Robbery	Aggravated assault	Property crime	Burglary	Larceny- theft	Motor vehicle theft	TOTAL REPORTED CRIMES PER	PROSTITUTION ARRESTS PER STATE 2014 FROM	Arrests for reported crimes (only)	TOTALALL ARRESTS PER STATE 2014 INCLUDING	TOTAL ARRESTS [BY STATE] PERSONS	ARRESTS FOR NON REPORTED	PERCENTAGE OF ARRESTS for UNREPORTED CRIMES	Percentage of reported crime arrests to all arrests	TOTAL REPORTED CRIMES PER	PERCENTAGE OF ARREST SFOR REPORTED	NUMBER LAW ENFORCEMENT AGENTSINSTATE (2014)	PEROFFICER
	State Total	739,482	1,960	22	358	173	1,407	15,605	2,707	11,384	1,514	17,565	TABLE#69 47	3,748	PROST.ARRESTS 30,653	3,633	26,905	87.8%	12.2%	17,565	21.34%	1,593	PERYEAR 19
	Total	Population		OR RAPE	54	15.1%	/					nber minors	0	<u>3,748</u>	30,033	3,033	20,703	07.070	12,2/0	17,303	21.54 /0	1,373	1)
		Male							•													,	
		5,512,262 Female																			V		
ОНЮ		5,632,156	Violent crime	Murder and nonnegligent manslaughter	Forcible rape	Robbery	Aggravated assault	Property crime	Burglary	Larceny- theft	Motor vehicle theft	TOTAL REPORTED CRIMES PER STATE	PROSTITUTION ARRESTS PER STATE 2014 FROM TABLE #69	Arrests for reported crimes (only)	TOTALALL ARRESTS PER STATE 2014 INCLUDING PROST. ARRESTS	TOTAL ARRESTS [BY STATE] PERSONS UNDER 18	ARRESTS FOR NON REPORTED CRIMES ALL	PERCENTAGE OF ARRESTS for UNREPORTED CRIMES	Percentage of reported crime arrests to all arrests	TOTAL REPORTED CRIMES PER STATE	PERCENTAGE OF ARRESTS FOR REPORTED CRIMES	NUMBER LAW ENFORCEMENT AGENTSINSTATE (2014)	NUMBER OF ARRESTS MADE PER OFFICER PER YEAR
	State Total	11,594,163	33,030	464	5,042	12,753	14,771	324,528	78,845	227,668	18,015	357,558	1,516	44,594	244,134	24,585	199,540	81.7%	18.3%	357,558	12.47%	9,616	25
	101111	Population	Arrests F	OR RAPE	476	9.4%	Prostituti	on arrests- t	op number	adults - b	ottom nur	nber minors	12	<b>(</b>									
		Male																			<del>-</del>   -		otag
		1,856,977 Female										mom.v	PROSITIUTION		TOTALALL	TOTAL	. nnnom non						
OKLAHOMA		1,894,374	Violent crime	Murder and nonnegligent manslaughter	Forcible rape	Robbery	Aggravated assault	Property crime	Burglary	Larceny- theft	Motor vehicle theft	TOTAL REPORTED CRIMES PER STATE	ARRESTS PER STATE 2014 FROM TABLE #69	Arrests for reported crimes (only)	ARRESTS PER STATE 2014 INCLUDING PROST, ARRESTS	ARRESTS [BY STATE] PERSONS UNDER 18	ARRESTS FOR NON REPORTED CRIMES ALL	PERCENTAGE OF ARRESTS for UNREPORTED CRIMES	Percentage of reported crime arrests to all arrests	TOTAL REPORTED CRIMES PER STATE	PERCENTAGE OF ARRESTS FOR REPORTED CRIMES	NUMBER LAW ENFORCEMENT AGENTSINSTATE (2014)	
	State Total –	3,878,051	15,744	175	1,777	3,048	10,744	115,982	29,508	75,891	10,583	131,726	138	23,696	123,408	11,177	99,712	80.8%	19.2%	131,726	17.99%	6,897	18
		Population	Arrests F	OR RAPE	236	13.3%	Prostituti	on arrests- t	op number	adults - b	ottom nur	nber minors	0	<b>(</b>									
		Male																			7 5		$\forall$
		1,896,002 Female																					+
OREGON		1,935,072	Violent crime	Murder and nonnegligent manslaughter	Forcible rape	Robbery	Aggravated assault	Property crime	Burglary	Larceny- theft	Motor vehicle theft	TOTAL REPORTED CRIMES PER STATE	PROSITIUTION ARRESTS PER STATE 2014 FROM TABLE #69	Arrests for reported crimes (only)	TOTALALL ARRESTS PER STATE 2014 INCLUDING PROST. ARRESTS	TOTAL ARRESTS [BY STATE] PERSONS UNDER 18	ARRESTS FOR NON REPORTED CRIMES ALL	PERCENTAGE OF ARRESTS for UNREPORTED CRIMES	Percentage of reported crime arrests to all arrests	TOTAL REPORTED CRIMES PER STATE	PERCENTAGE OF ARREST'S FOR REPORTED CRIMES	NUMBER LAW ENFORCEMENT AGENTSINSTATE (2014)	
	State Total	3,970,239	9,224	81	1,458	2,093	5,592	114,305	17,230	87,526	9,549	123,529	227	17,091	71,804	7,249	54,713	76.2%	23.8%	123,529	13.84%	6,356	11
	Total	Population	Arrests F	OR RAPE	132	9.1%	Prostituti	on arrests- t	op number	adults - b	ottom nur	nber minors	2	<b>(</b>									
		Male																					
		6,190,363																					+ $A$
PENNSYLVANIA		6,512,016	Violent crime	Murder and nonnegligent manslaughter	Forcible rape	Robbery	Aggravated assault	Property crime	Burglary	Larceny- theft	Motor vehicle theft	TOTAL REPORTED CRIMES PER STATE	PROSTITUTION ARRESTS PER STATE 2014 FROM TABLE #69	Arrests for reported crimes (only)	TOTALALL ARRESTS PER STATE 2014 INCLUDING	TOTAL ARRESTS [BY STATE] PERSONS	ARRESTS FOR NON REPORTED CRIMES ALL	PERCENTAGE OF ARRESTS for UNREPORTED CRIMES	Percentage of reported crime arrests to all arrests	TOTAL REPORTED CRIMES PER STATE	PERCENTAGE OF ARRESTS FOR REPORTED CRIMES	NUMBER LAW ENFORCEMENT AGENTSINSTATE (2014)	ARRESTSMADE
	State Total	12,787,209	40,164	614	3 827	13 534	22,189	247,016	45 720	188 256			2,320	82,518	PROST.ARRESTS 415,346		332,828	80.1%	19.9%	287,180	28.73%	24,611	17
	Total -	Population											12	62,316 <b>←</b>	713,370	37,037	332,020	00.1 /0	17.7 /0	207,100	20.73 /0	27,011	17
	NO	OTHER STATISTI			· · ·				•														
PUERTO RICO		JANGI	CO I ROVII	REPORTED	CRIMES	S ČLEARI	ED BY ARR	EST	THESIS W.	LAL MAD	_ ON									0			
1230			Arrests F	OR RAPE			Prostituti	on arrests- t	op number	adults - b	ottom nur	nber minors											
		Male 508,400																			77		77
P		Female																					
RHODE ISLAND		544,167	Violent crime	Murder and nonnegligent manslaughter	Forcible rape	Robbery	Aggravated assault	Property crime	Burglary	Larceny- theft	Motor vehicle theft	TOTAL REPORTED CRIMES PER STATE	PROSITIUTION ARRESTS PER STATE 2014 FROM TABLE #69	Arrests for reported crimes (only)	TOTALALL ARRESTS PER STATE 2014 INCLUDING PROST. ARRESTS	TOTAL ARRESTS [BY STATE] PERSONS UNDER 18	ARRESTS FOR NON REPORTED CRIMES ALL	PERCENTAGE OF ARRESTS for UNREPORTED CRIMES	Percentage of reported crime arrests to all arrests	TOTAL REPORTED CRIMES PER STATE	PERCENTAGE OF ARRESTS FOR REPORTED CRIMES	NUMBER LAW ENFORCEMENT AGENTSINSTATE (2014)	
	State Total	1,055,173	2,313	25	361	529	1,398	22,935	4,823	16,279	1,833	25,248	85	4,139	30,447	2,932	26,308	86.4%	13.6%	25,248	16.39%	2,497	12
	าบเลา	Population	Arrests F	OR RAPE	61	16.9%	Prostituti	on arrests- t	op number	adults - b	ottom nur	nber minors	0	<del>(</del>									



## PART II A 2014 Table 5 Crime in the US by State: URL: <a href="https://www.fbi.gov/about-us/cjis/ucr/crime-in-the-u.s/2014/crime-in-the-u.s.-2014/tables/table-5">https://www.fbi.gov/about-us/cjis/ucr/crime-in-the-u.s/2014/crime-in-the-u.s.-2014/tables/table-5</a>

A	ВС	D	E	F	G	H	I	J	К	L	M	N	0	P	Q	R	S	T	U	V	W	X	Y
State		Population	Violent crime	Murder and nonnegigent manslaughter	Forcible rape	Robbery	Aggravated assault	Property crime	Burglary	Larceny- theft	Motor vehicle theft	TOTAL REPORTED CRIMES PERSTATE	PROST ARRESTS PER STATE 2014 TABLE #69	ARRESTS FOR REPORTED CRIMES ONLY	TOTALALL ARRESTS PERSTATE 2014 INCLUDING PROST, ARRESTS	TOTAL ARRESTS BY STATE PERSONS UNDER 18	ARRESTS FOR CRIMES NOT REPORTED ALL	PERCENTAGE OFARRESTS for CRIMES NOT REPORTED	crime arrests	REPORTED	PERCENT. OF ARRESTS FOR REPORTED CRIMES	NUMBER LAW ENFORCE MENT AGENTS IN STATE (2014)	NUMBER OF ARRESTS MADE PER OFFICER PER YEAR
		Male																					
		2,250,101																					$\Delta A$
SOUTH		Female									2.5	momus	DDOCTALLALION		TOTALALL	TOTAL	, papers pop			momus	NED COLOR		VI PVP OF
CAROLINA		2,375,263	Violent crime	Murder and nonnegligent manslaughter	Forcible rape	Robbery	Aggravated assault	Property crime	Burglary	Larceny- theft	Motor vehicle theft	TOTAL REPORTED CRIMES PER STATE	PROSTITUTION ARRESTS PER STATE 2014 FROM TABLE #69	Arrests for reported crimes (only)	ARRESTS PER STATE 2014 INCLUDING PROST. ARRESTS	ARRESTS [BY STATE] PERSONS UNDER 18	ARRESTS FOR NON REPORTED CRIMES ALL	PERCENTAGE OF ARRESTS for UNREPORTED CRIMES	Percentage of reported crime arrests to all arrests	TOTAL REPORTED CRIMES PER STATE	PERCENTAGE OF ARREST S FOR REPORTED CRIMES	NUMBER LAW ENFORCEMENT AGENTS INSTATE (2014)	NUMBER OF ARRESTS MADE PER OFFICER PER YEAR
	State Total	4,832,482	24,052	311	2,068	3,997	17,676	167,217	36,721	117,594	12,902	191,269	605	32,851	157,253	13,059	124,402	79.1%	20.9%	191,269	17.18%	9,552	16
	Total	Population	Arrests F	OR RAPE	312	15.1%	Prostituti	on arrests- t	op number	adults - b	ottom nun	nber minors	3	<del>(</del>									
		Male																			u		<del>/</del>
		407,381																					
SOUTH		Female		), l							24.	TOTAL	DDOCTTUTUON		TOTALALL	TOTAL	A DDECARC FOOD	DEDCEMENCE OF		TOTAL	DEDCEMEN CE OF	NAME OF THE PARTY	NA MED OF
DAKOTA		406,799	Violent crime	Murder and nonnegligent manslaughter	Forcible rape	Robbery	Aggravated assault	Property crime	Burglary	Larceny- theft	Motor vehicle theft	TOTAL REPORTED CRIMES PER STATE	PROSITIUTION ARRESTS PER STATE 2014 FROM TABLE #69	Arrests for reported crimes (only)	ARRESTS PER STATE 2014 INCLUDING PROST. ARRESTS	ARRESTS [BY STATE] PERSONS UNDER 18	ARRESTS FOR NON REPORTED CRIMES ALL	PERCENTAGE OF ARRESTS for UNREPORTED CRIMES	Percentage of reported crime arrests to all arrests	TOTAL REPORTED CRIMES PER STATE	PERCENTAGE OF ARREST S FOR REPORTED CRIMES	NUMBER LAW ENFORCEMENT AGENTS INSTATE (2014)	NUMBER OF ARRESTS MADE PER OFFICER PER YEAR
	State	853,175	2,786	20	470	200	2,096	15,902	2,818	12,077	1,007	18,688	51	4,431	35,375	4,363	30,944	87.5%	12.5%	18,688	23.71%	1,669	21
	Total –	Population	Arrests F	OR RAPE	51	10.9%	Prostituti	on arrests- 1	op number	adults - b	ottom nun	nber minors	0	<b>(</b>									
		Male																			Ų ,		
		3,093,504																					$\mathbf{A}$
	-	Female		) ( ) (							24.	TOTAL	PROSTITUTION		TOTALALL	TOTAL	A DDECARC FOOD	DEDCEMENCE OF		TOTAL	PERCENTAGE OF	NAME OF THE PARTY	NA PREPOR
TENNESSEE		3,252,601	Violent crime	Murder and nonnegligent manslaughter	Forcible rape	Robbery	Aggravated assault	Property crime	Burglary	Larceny- theft	Motor vehicle theft	TOTAL REPORTED CRIMES PER STATE	ARRESTS PER STATE 2014 FROM TABLE #69	Arrests for reported crimes (only)	ARRESTS PER STATE 2014 INCLUDING PROST, ARRESTS	ARRESTS [BY STATE] PERSONS UNDER 18	ARRESTS FOR NON REPORTED CRIMES ALL	PERCENTAGE OF ARRESTS for UNREPORTED CRIMES	Percentage of reported crime arrests to all arrests	TOTAL REPORTED CRIMES PER STATE	ARREST S FOR REPORTED CRIMES	NUMBER LAW ENFORCEMENT AGENISINSTATE (2014)	NUMBER OF ARRESTS MADE PER OFFICER PER YEAR
	State Total	6,549,352	39,848	371	2,531	7,265	29,681	200,447	46,642	141,206	12,599	240,295	1,369	61,639	358,850	25,985	297,211	82.8%	17.2%	240,295	25.65%	16,774	21
	Total	Population	Arrests F	OR RAPE	352	13.9%	Prostituti	on arrests- 1	op number	adults - b	ottom nun	nber minors	0	<b>(</b>									
		Male																			<b>_</b>		
	_	12,472,280																			$\lambda$		A
	-	Female											DDOCTALLALION		TOTALALL	TOTAL							
TEXAS		12,673,281	Violent crime	Murder and nonnegligent manslaughter	Forcible rape	Robbery	Aggravated assault	Property crime	Burglary	Larceny- theft	Motor vehicle theft	TOTAL REPORTED CRIMES PER STATE	PROSTITUTION ARRESTS PER STATE 2014 FROM TABLE #69	Arrests for reported crimes (only)	ARRESTS PER STATE 2014 INCLUDING PROST, ARRESTS	ARRESTS [BY STATE] PERSONS UNDER 18	ARRESTS FOR NON REPORTED CRIMES ALL	PERCENTAGE OF ARRESTS for UNREPORTED CRIMES	Percentage of reported crime arrests to all arrests	TOTAL REPORTED CRIMES PER STATE	PERCENTAGE OF ARREST S FOR REPORTED CRIMES	NUMBER LAW ENFORCEMENT AGENTS INSTATE (2014)	NUMBER OF ARRESTS MADE PER OFFICER PER YEAR
	State	26,956,958	109,414	1,184	11,393	31,181	65,656	813,934	169,234	576,154	68,546	923,348	4,798	151,957	849,887	71,377	697,930	82.1%	17.9%	923,348	16.46%	38,512	22
	Total	Population		OR RAPE	1,912	16.8%	Prostituti	on arrests- 1	op number	adults - b	ottom nun	nber minors	93	Ų.									
		Male																				,	
		1,388,317																			$\setminus$		$\Delta A$
		Female											****		TOTAL ALL	TOTAL					V		
UTAH		1,375,568	Violent crime	Murder and nonnegligent manslaughter	Forcible rape	Robbery	Aggravated assault	Property crime	Burglary	Larceny- theft	Motor vehicle theft	TOTAL REPORTED CRIMES PER STATE	PROSTITUTION ARRESTS PER STATE 2014 FROM TABLE #69	Arrests for reported crimes (only)	TOTALALL ARRESTS PER STATE 2014 INCLUDING PROST ARRESTS	TOTAL ARRESTS [BY STATE] PERSONS UNDER 18	ARRESTS FOR NON REPORTED CRIMES ALL	PERCENTAGE OF ARRESTS for UNREPORTED CRIMES	Percentage of reported crime arrests to all arrests	TOTAL REPORTED CRIMES PER STATE	ARRESTSFOR	NUMBER LAW ENFORCEMENT AGENISINSTATE (2014)	NUMBER OF ARRESTS MADE PER OFFICER PER YEAR
	State Total	2,942,902	6,346	67		1,312		84,711	11,518	65,895	7,298	91,057	162	21,626	118,405		96,779	81.7%	18.3%	91,057	23.75%	4,879	24
	1 Juli	Population	Arrests F	OR RAPE	235	16.2%	Prostitution	on arrests- 1	op number	adults - b	ottom nun	nber minors	31	¢									
		Male				-															<b>4</b>		<b>七</b>
	$\vdash$	308,206																			+		$\perp$
	-	<b>Female</b>											PROSTITUTION								V		
VERMONT		317,535	Violent crime	Murder and nonnegligent manslaughter	Forcible rape	Robbery	Aggravated assault	Property crime	Burglary	Larceny- theft	Motor vehicle theft	TOTAL REPORTED CRIMES PER STATE	ARRESTS PER STATE 2014 FROM TABLE #69	Arrests for reported crimes (only)	TOTALALL ARRESTS PER STATE 2014 INCLUDING PROST. ARRESTS	TOTAL ARRESTS [BY STATE] PERSONS UNDER 18	ARRESTS FOR NON REPORTED CRIMES ALL	PERCENTAGE OF ARRESTS for UNREPORTED CRIMES	Percentage of reported crime arrests to all arrests	TOTAL REPORTED CRIMES PER STATE	PERCENTAGE OF ARREST S FOR REPORTED CRIMES	NUMBER LAW ENFORCEMENT AGENTS INSTATE (2014)	NUMBER OF ARRESTS MADE PER OFFICER PER YEAR
	State	626,562	622	10	110	70	432	9,551	2,034	7,273	244	10,173	14	1,946	11,381	655	9,435	82.9%	17.1%	10,173	19.13%	1,194	10
	Total –	Population			41	37.3%						nber minors	0	<b>⇔</b>	,202		,,,,,,,,,,,,,,,,,,,,,,,,,,,,,,,,,,,,,,,			,,,,,,,,,,,,,,,,,,,,,,,,,,,,,,,,,,,,,,,		,	
		Male																					
		3,925,983							-												$\setminus Z$		
		Female																			V		
VIRGINIA		4,075,041	Violent crime	Murder and nonnegligent manslaughter	Forcible rape	Robbery	Aggravated assault	Property crime	Burglary	Larceny- theft	Motor vehicle theft	TOTAL REPORTED CRIMES PER STATE	PROSITIUTION ARRESTS PER STATE 2014 FROM TABLE #69	Arrests for reported crimes (only)	TOTALALL ARRESTS PER STATE 2014 INCLUDING PROST. ARRESTS	TOTAL ARRESTS [BY STATE] PERSONS UNDER 18	ARRESTS FOR NON REPORTED CRIMES ALL	PERCENTAGE OF ARRESTS for UNREPORTED CRIMES	Percentage of reported crime arrests to all arrests	TOTAL REPORTED CRIMES PER STATE	PERCENTAGE OF ARREST S FOR REPORTED CRIMES	NUMBER LAW ENFORCEMENT AGENISINSTATE (2014)	NUMBER OF ARRESTS MADE PER OFFICER PER YEAR
	State	8,326,289	16,340	338	2,310	4,292	9,400	160,720	23,122	129,933		177,060	967	42,046	300,102		258,056	86.0%	14.0%	177,060	23.75%	18,858	16
	Total -	Population											3	42,040 <del>(</del> =	300,102	20,131	230,030	00.0 /0	14.0 /0	177,000	23.13/0	10,030	10



# PART II A 2014 Table 5 Crime in the US by State: URL: <a href="https://www.fbi.gov/about-us/cjis/ucr/crime-in-the-u.s/2014/crime-in-the-u.s.-2014/tables/table-5">https://www.fbi.gov/about-us/cjis/ucr/crime-in-the-u.s/2014/crime-in-the-u.s.-2014/tables/table-5</a>

A	ВС	D	E	F	G	Н	I	J	K	Lie	M	N⁴	0	P	Q	R	5	T	U	٧	W	X×	Y
State		Population	Violent crime	Murder and nonnegligent manslaughter	Forcible rape	Robbery	Aggravated assault	Property crime	Burglary	Larceny- theft	Motor vehicle theft	TOTAL REPORTED CRIMES PERSTATE	PROST ARRESTS PER STATE 2014 TABLE #69	ARRESTS FOR REPORTED CRIMES ONLY	TOTALALL ARRESTS PERSTATE 2014 INCLUDING PROST, ARRESTS	TOTAL ARRESTS BY STATE PERSONS UNDER 18	ARRESTS FOR CRIMES NOT REPORTED ALL	PERCENTAGE OF ARRESTS for CRIMES NOT REPORTED	reported crime arrests	REPORTED CRIMES	PERCENTAGE ARRESTS FOR REPORTED CRIMES	NUMBER LAW ENFORCE MENT AGENIS IN STATE (2014)	NUMBER OF ARRESTS MADE PER OFFICER PER YEAR
		Male																					
		3,349,707																			$\mathbf{Z}$		X Z
		Female													TOTALALL	TOTAL							NUMBEROF
WASHINGTON		3,374,833	Violent crime	Murder and nonnegligent manslaughter	Forcible rape	Robbery	Aggravated assault	Property crime	Burglary	Larceny- theft	Motor vehicle theft	TOTAL REPORTED CRIMES PER STATE	PROSTITUTION ARRESTS PER STATE 2014 FROM TABLE #69	Arrests for reported crimes (only)	ARRESTS PER STATE 2014 INCLUDING PROST. ARRESTS	ARRESTS [BY STATE] PERSONS UNDER 18	ARRESTS FOR NON REPORTED CRIMES ALL	PERCENTAGE OF ARRESTS for UNREPORTED CRIMES	Percentage of reported crime arrests to all arrests	TOTAL REPORTED CRIMES PER STATE	PERCENTAGE OF ARRESTS FOR REPORTED CRIMES	NUMBER LAW ENFORCEMENT AGENTS IN STATE (2014)	ARRESTS MADE PER OFFICER PER YEAR
	State Total	7,061,530	20,136	174	2,695	5,640	11,627	261,706	55,290	175,769	30,647	281,842	518	43,464	183,687	15,744	140,233	76.3%	23.7%	281,842	15.42%	10,311	18
	Total	Population	Arrests F	OR RAPE	479	17.8%	Prostitut	ion arrests-	top numbe	r adults - l	bottom nu	mber minors	10	¢									
		Male																					
		913,586																			てフ		$\nabla \nabla$
TA IFOOT		Female																					
WEST VIRGINIA		939,408	Violent crime	Murder and nonnegligent manslaughter	Forcible rape	Robbery	Aggravated assault	Property crime	Burglary	Larceny- theft	Motor vehicle theft	TOTAL REPORTED CRIMES PER STATE	PROSTITUTION ARRESTS PER STATE 2014 FROM TABLE #69	Arrests for reported crimes (only)	TOTALALL ARRESTS PER STATE 2014 INCLUDING PROST, ARRESTS	TOTAL ARRESTS [BY STATE] PERSONS UNDER 18	ARRESTS FOR NON REPORTED CRIMES ALL	PERCENTAGE OF ARRESTS for UNREPORTED CRIMES	Percentage of reported crime arrests to all arrests	TOTAL REPORTED CRIMES PER STATE	PERCENTAGE OF ARRESTS FOR REPORTED CRIMES	NUMBER LAW ENFORCEMENT AGENTS IN STATE (2014)	NUMBER OF ARRESTS MADE PER OFFICER PER YEAR
	State Total	1,850,326	5,588	74	505	651	4,358	37,648	8,973	26,779	1,896	43,236	76	8,985	43,394	1,247	34,409	79.3%	20.7%	43,236	20.78%	3,382	13
	Total _	Population	Arrests F	OR RAPE	86	17.0%	Prostitut	ion arrests-	top numbe	r adults - l	bottom nu	mber minors	0	<b>(</b>									
		Male																					
		2,822,400																			マヶ		マラ
		Female																					
WISCONSIN		2,864,586	Violent crime	Murder and nonnegligent manslaughter	Forcible rape	Robbery	Aggravated assault	Property crime	Burglary	Larceny- theft	Motor vehicle theft	TOTAL REPORTED CRIMES PER STATE	PROSTITUTION ARRESTS PER STATE 2014 FROM TABLE #69	Arrests for reported crimes (only)	TOTAL ALL ARRESTS PER STATE 2014 INCLUDING PROST. ARRESTS	TOTAL ARRESTS [BY STATE] PERSONS UNDER 18	ARRESTS FOR NON REPORTED CRIMES ALL	PERCENTAGE OF ARRESTS for UNREPORTED CRIMES	Percentage of reported crime arrests to all arrests	TOTAL REPORTED CRIMES PER STATE	PERCENTAGE OF ARRESTS FOR REPORTED CRIMES	NUMBER LAW ENFORCEMENT AGENTS IN STATE (2014)	NUMBER OF ARRESTS MADE PER OFFICER PER YEAR
	State Total	5,757,564	16,714	165	1,674	5,066	9,809	120,238	21,216	89,103	9,919	136,952	622	44,196	281,399	51,778	237,203	84.3%	15.7%	136,952	32.27%	12,776	22
	- Total	Population	Arrests F	OR RAPE	677	40.4%	Prostitut	ion arrests-	top numbe	r adults - l	bottom nu	mber minors	40	<b>(</b>									
		Male																					
		287,437																			てっ		てフ
		Female																					
WYOMING		276,189	Violent crime	Murder and nonnegligent manslaughter	Forcible rape	Robbery	Aggravated assault	Property crime	Burglary	Larceny- theft	Motor vehicle theft	TOTAL REPORTED CRIMES PER STATE	PROSITIUTION ARRESTS PER STATE 2014 FROM TABLE #69	Arrests for reported crimes (only)	TOTALALL ARRESTS PER STATE 2014 INCLUDING PROST, ARRESTS	TOTAL ARRESTS [BY STATE] PERSONS UNDER 18	ARRESTS FOR NON REPORTED CRIMES ALL	PERCENTAGE OF ARRESTS for UNREPORTED CRIMES	Percentage of reported crime arrests to all arrests	TOTAL REPORTED CRIMES PER STATE	PERCENTAGE OF ARRESTS FOR REPORTED CRIMES	NUMBER LAW ENFORCEMENT AGENTS IN STATE (2014)	NUMBER OF ARRESTS MADE PER OFFICER PER YEAR
	State	584,153	1,142	16	174	53	899	11,477	1,689	9,185	603	12,619	52	3,223	28,872	3,501	25,649	88.8%	11.2%	12,619	25.54%	1,322	22
	Total _	Population	Arrests F	OR RAPE	39	22.4%	Prostitut	ion arrests-	top numbe	r adults - l	bottom nu	mber minors	2										
			REPO	TAL ORTED PES	116	,645	TOT ARR FOR	TAL REST RAPE	18,3	312	<b>←</b>	15.70%											
TOTALS 2014		TOTAL REPORTED VIOLENT CRIMES	1,19	7,987	TO REPO PROF CRI	TAL DRTED PERTY IMES	8,277	7,829	9,475 ABO TOT REPOI CRIME	VE-			BELOW: TOTAL PROST. ARRESTS	BELOW: TOTAL ARRESTS FOR REPORTED CRIMES (including arson)	BELOW: TOTAL ARRESTS ALL CRIMES - ALL STATES	BELOW: TOTAL ARRESTS FOR MINORS	BELOW: TOTAL ARRESTS FOR NON- REPORTED CRIMES	BELOW: PERCENTAGE ARRESTS FOR NON- REPORTED CRIMES	BELOW: PERCENTAGE ARRESTS FOR REPORTED CRIMES		BEL TOTAL ENFOR NT AC ALL S	OW: L LAW RCEME GENTS TATES	BELOW: AVERAGE NUMBER OF ARRESTS PER COP PER YEAR
		318,198,163	These	are the nu	mbers	derived	from tal	ole # 69	where ar	reșts we	re not		40,578	1,777,909	9,655,899	870,943	7,878,000	81.59%	18,41%	100%	626	796	15.41
				added					4 for det							,,,,,,,,,,,,,,,,,,,,,,,,,,,,,,,,,,,,,,,	, ,,,,,,,	0110770	20117				
ABOVE POPU	<u>LATIO</u>	N from table #5			FOR A	LL PROS	STITUTION	N ARREST	S- top numb	er adults	- bottom n	umber minors	607	<b>—</b>	MINORS					ave. ar	rage mo rest per	cop	1.28

NOTE: Table # 38 Arrests all (male/ female) for 2014 number is 37,222 of which 580 are under 18 Other tables also show different number of arrests. For the purpose of uniformity in this document, we use table #69 arrests by state to the numbers shown here.

