

Table of Contents

- 3 Version History
- 4 User Stories + References
- 5 Open Issues
- 6 Force Authentication In Marketplace
- 10 Force Authentication in Where's My Fox

Version history

0.1 11-18-2013 John Gruen Initial Draft

User Stories + References

User Story for Marketplace:

Pending

User Story for Where's My Fox:

Pending

Open issues

- •FxA branding dependent on https://bugzilla.mozilla.org/show_bug.cgi?id=930196 (side note: current logo renders incorrectly in Firefox' web-based PDF viewer).
- •A flat file of current the logo used in these flows can be found here: https://www.dropbox.com/s/dr9bzd0e0ovh297/fxa_logo.png

7.1 App Purchase Screen

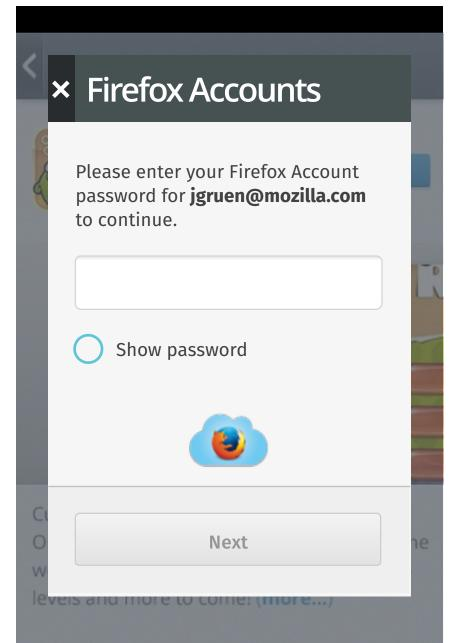


User selects app in Marketplace

Actions:

▶ Purchase button to 7.2

7.2 Force Authentication

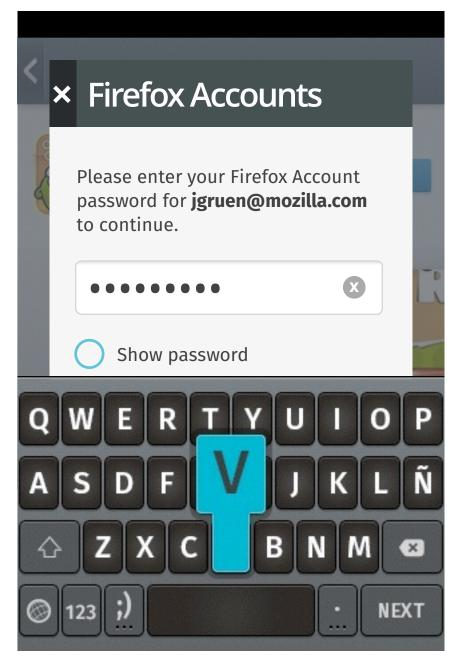


If Marketplace notices an odd purchasing pattern, force auth is surfaced in the Trusted UI.

Actions

- ▶ [X] to 7.1
- Focus on password field brings up keyboard
- ▶ [Next] is disabled

7.3 Enter Password



User keys in password.

Actions

- [X] to 7.1
- Focus on password field brings up keyboard
- [Next] on keyboard takes user to 7.4. [Next] button on Trusted UI becomes enabled.

7.4 Success!

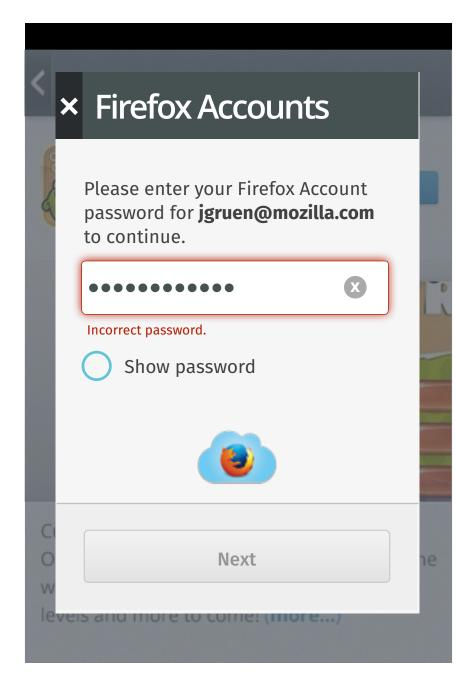


Success

Actions:

Cut the Rope!

8.1 Incorrect Password

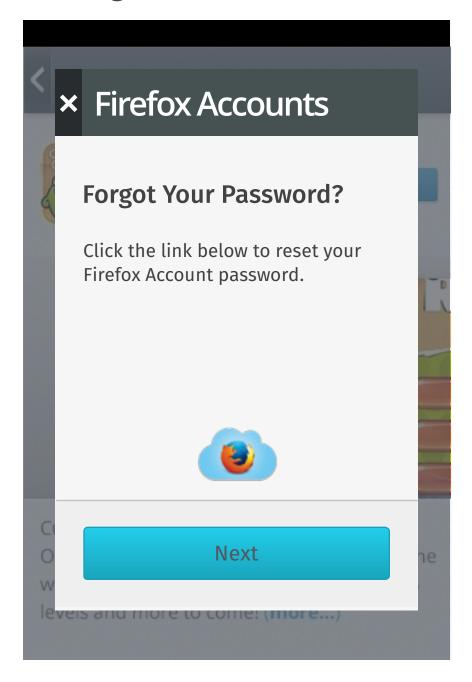


Password error screen. User has 3x tries to get password correct.

Action:

- [X] to 7.1
- After 3x error go to 8.2

8.2 Forgot Password




User can choose to reset their password. At this point they are signed out of FxA.

Actions:

- [X] to 7.1
- [Next] to 8.3

8.3 Reset flow

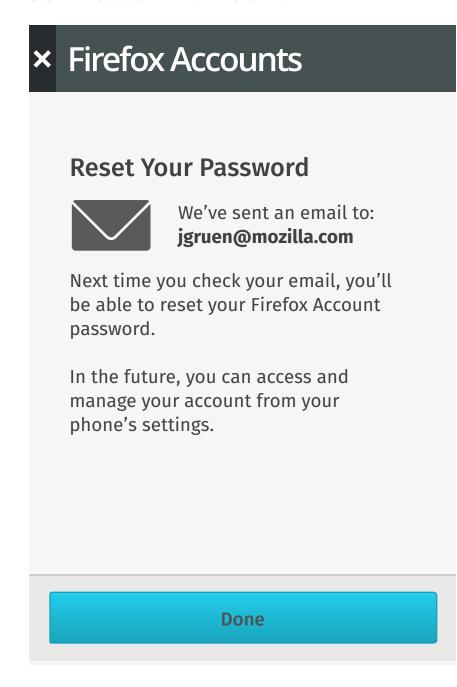


FxA reset flow.

Actions:

- [X] to 7.1
- Focus on input field brings up keyboard w/ standard behaviors.
- Successful email input to 9.1

9.1 Reset Email Sent



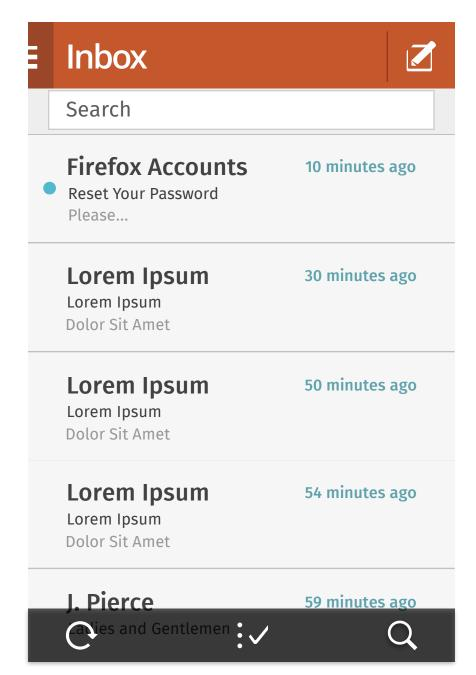
Password reset email sent

Actions:

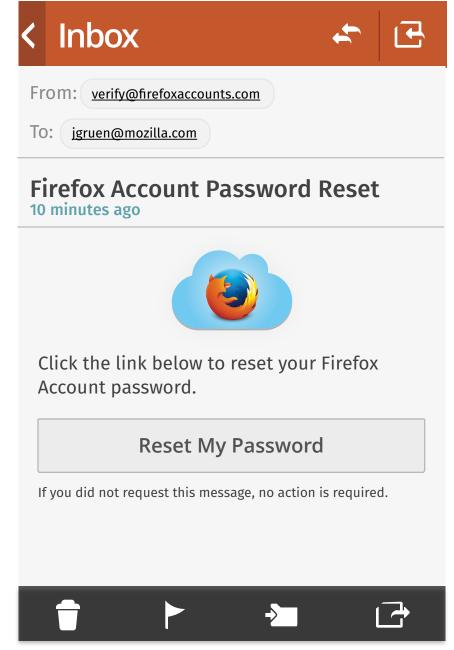
- ▶ [X] to 7.1
- ▶ Done to 7.1

9.2 Inbox

Inbox

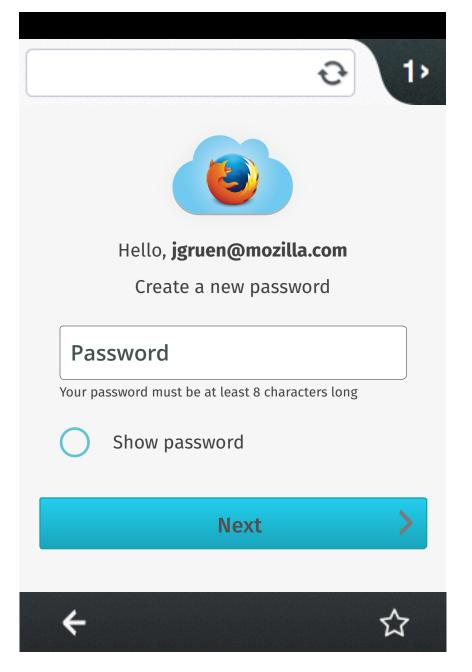


9.3 Verification Email



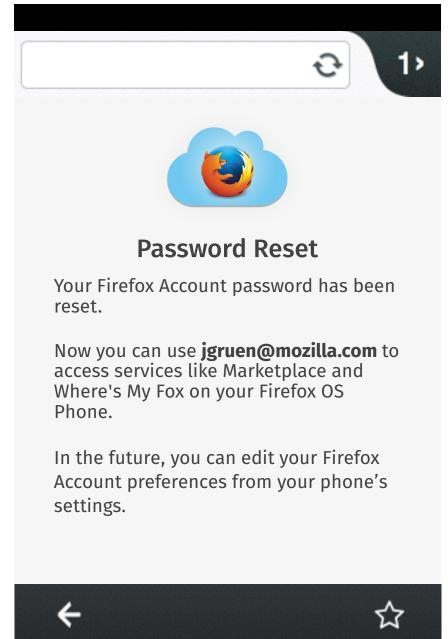
Reset Email

9.4 Enter New Password



New Password

9.5 Success/Signed In



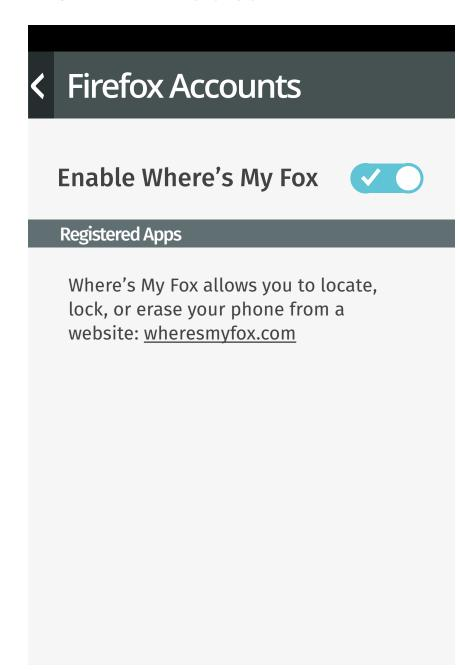
Password reset confirmation. User is signed in to FxA on device.

FirefoxOS Last Modified: 11/18/13

Force Authentication in

Force Authentication in Firefox Accounts

11.1 WMF Enabled

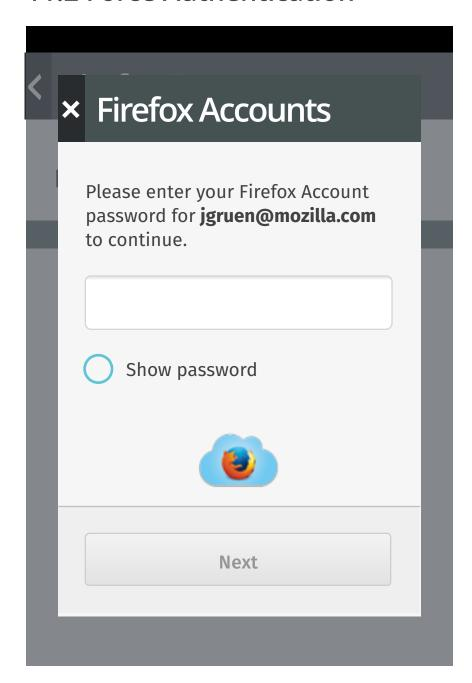


User wishes to deactivate WMF.

Actions:

▶ Uncheck to 11.2

11.2 Force Authentication

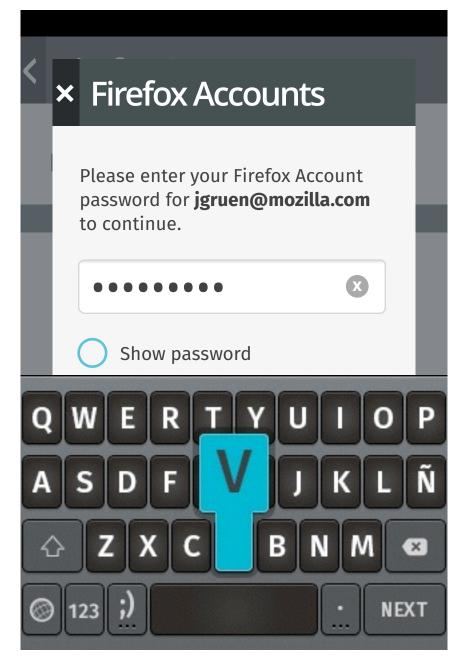


If Marketplace notices an odd purchasing pattern, force auth is surfaced in the Trusted UI.

Actions

- [X] to 11.1
- Focus on password field brings up keyboard
- ▶ [Next] is disabled

11.3 Enter Password

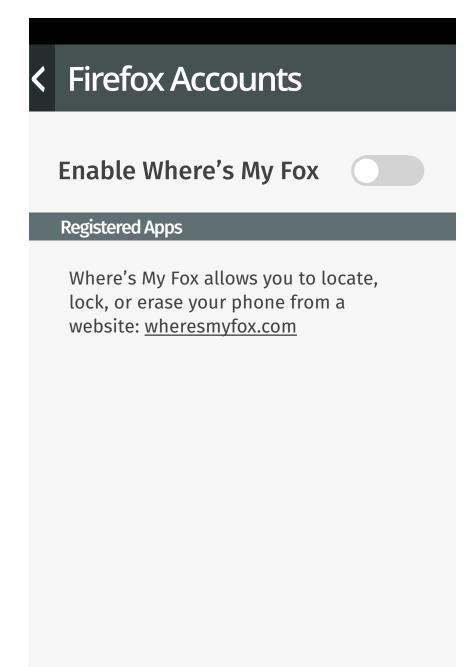


User keys in password.

Actions

- [X] to 11.1
- Focus on password field brings up keyboard
- [Next] on keyboard takes user to 7.4. [Next] button on Trusted UI becomes enabled.

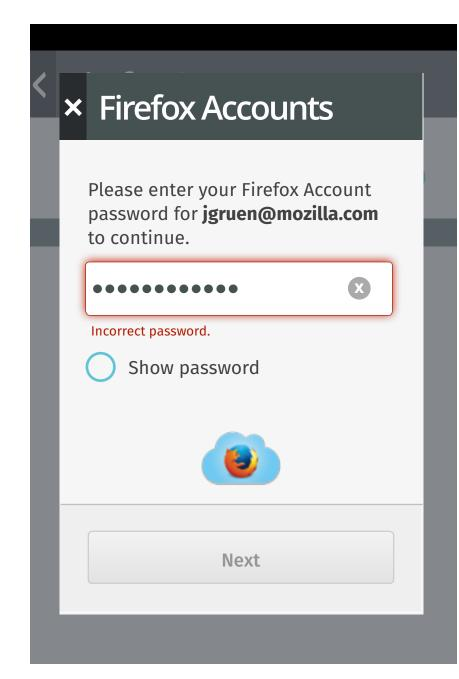
11.4 Success! WMF Disabled



Success. User is Signed Out

Force Authentication in Firefox Accounts

12.1 Incorrect Password

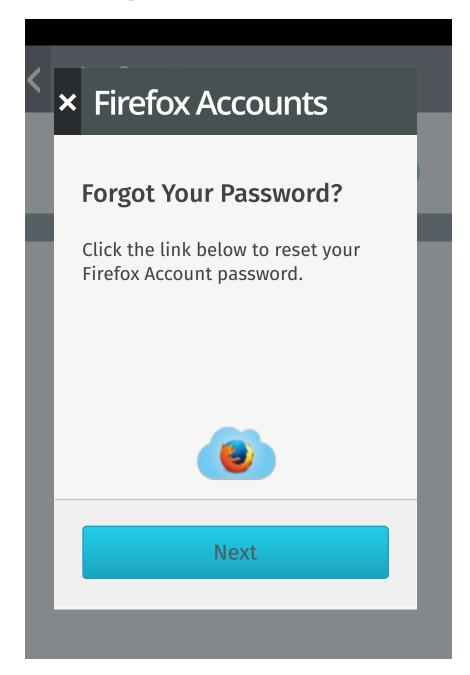


Password error screen. User has 3x tries to get password correct.

Action:

- [X] to 11.1
- After 3x error go to 12.2

12.2 Forgot Password

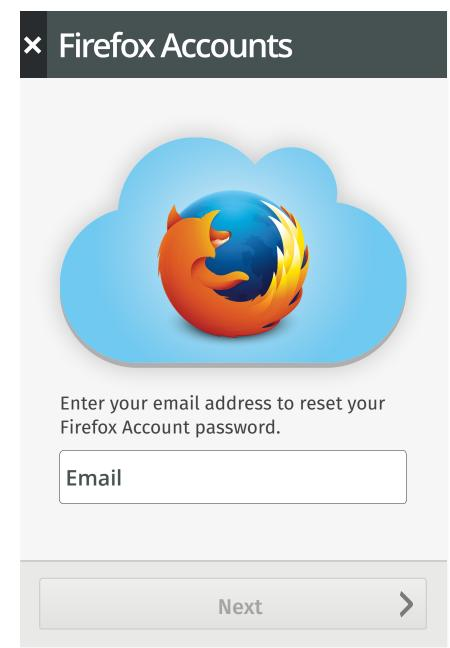


User can choose to reset their password. At this point they are signed out of FxA.

Actions:

- [X] to 11.1
- [Next] to 11.3

12.3 Reset flow



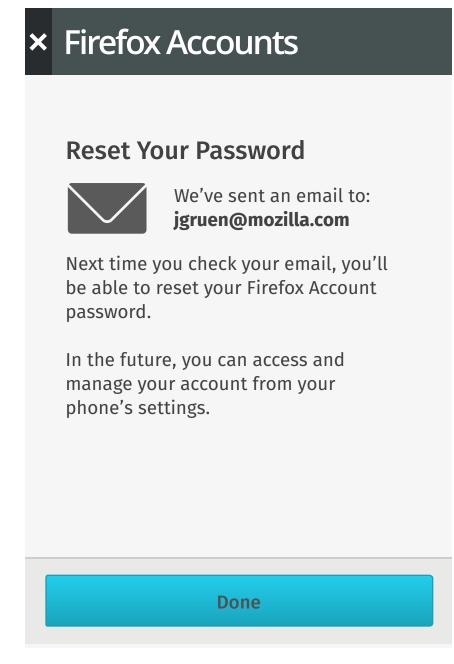
FxA reset flow.

Actions:

- [X] to 7.1
- Focus on input field brings up keyboard w/ standard behaviors.
- Successful email input to 13.1

Force Authentication in Firefox Accounts

13.1 Reset Email Sent

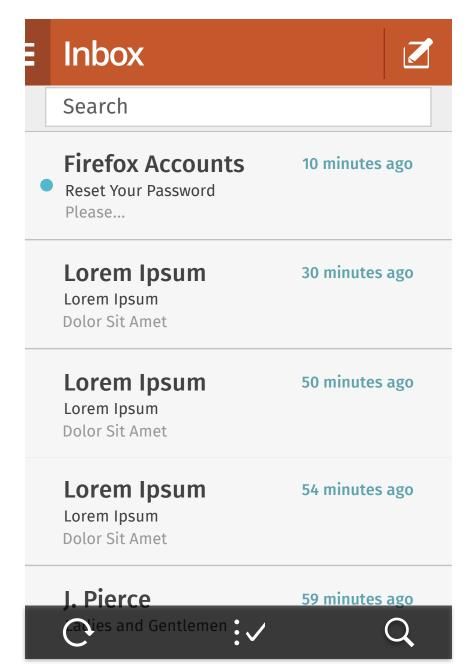


Password reset email sent

Actions:

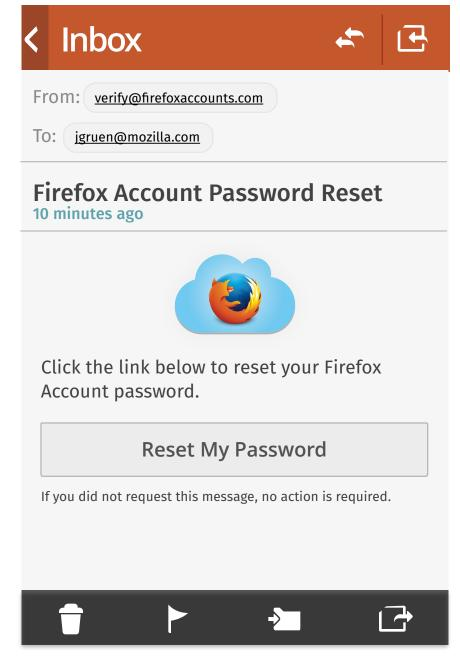
- ► [X] to WMF signed out home screen (not shown, see WMF flows)
- Done to WMF signed out home screen (not shown, see WMF flows)

13.2 Inbox



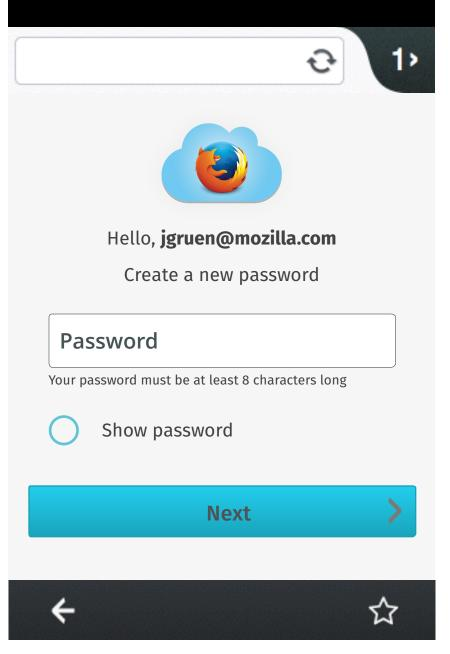
Inbox

13.3 Verification Email



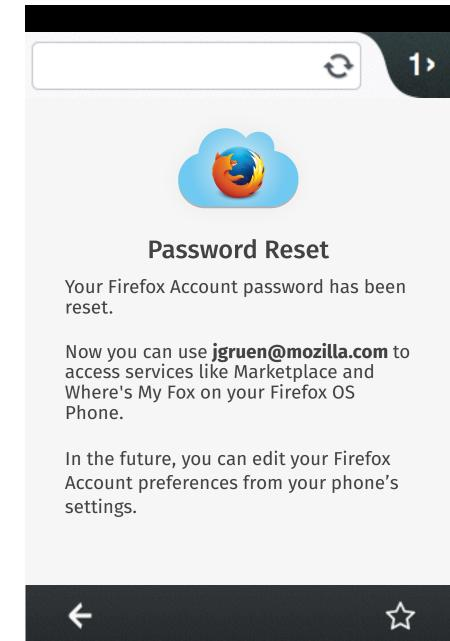
Reset Email

13.4 Enter New Password



New Password

.5 Success/Signed In



Password reset confirmation. User is signed in to FxA on device.

Action:

▶ If user returns to WMF 11.1 is shown