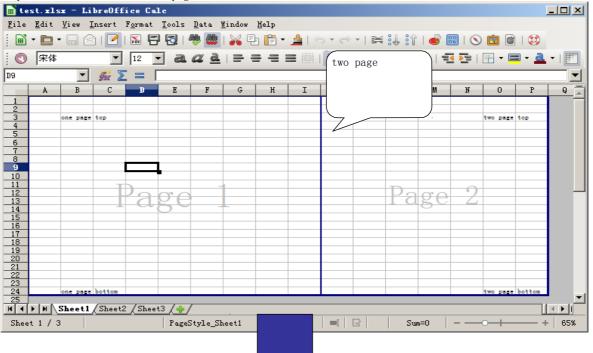
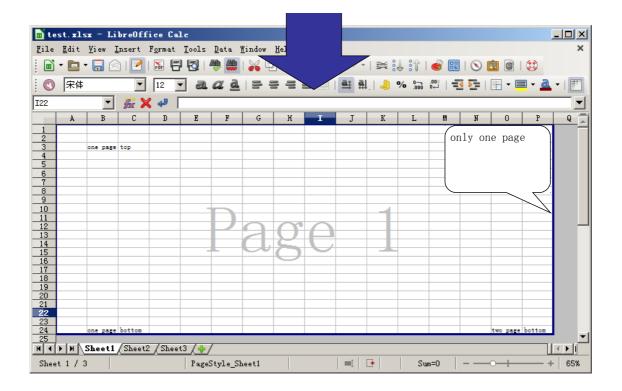
📄 tes	.t. zl :	sx - Li	breOff	ice Ca	le												- 🗆 ×
		<u>V</u> iew <u>I</u>				Data	Window	Heln								-	
_	_			_	_	_	_		0 1 0		1.5.4	• 1 • A			-		
· 🖻 ·		• 6 2	a I 🛃 I	POF E	" <u>"</u>		005	b 🗎 -	1	3 T 🖓	* 54	:4 :1	I 🖝 🛛				
0	宋体		-	12	- a	aa				<u>a</u> : a	l 🎝	%		< >=		= • <u>a</u>	- I F
D9		-	£χΣ		_					_							
00			grant _		-	-	-	1	L =	-	L	L -			-	<u> </u>	
	Å	В	С	D	E	F	G	н	I	J	K	L	M	N	0	P	Q 🔺
1 2 3																	
3		one page	top												two page	top	
4 5 6 7																	
6																	
89																	
9					<u>ل</u>												
10 11 12 13 14 15 16 17 18 19			Т			_						-		-			
12				20	SO							Pa	ao	- 9			
13				_ C L	КC		L					Гa	SU				
15																	
16																	
17																	
19																	
20 21																	
21																	
22 23 24			L	L													
24		one page	bottom												two page	bottom	
25	L N	C1 1	(81	/e1	12 / 1												
		Sheet1	(Sheet2	Shee								1					
Sheet	1/3	3			Page	Style_SI	heet1				C	Su	m=0		0	+	65%

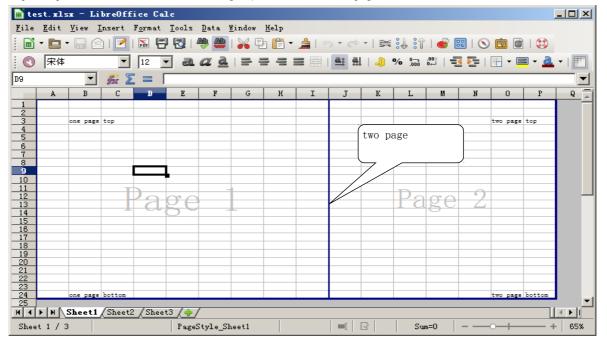
Step 1: create a test.xlsx file.

Step 2:set the test.xlsx file page break information.





Step 3:save the test.xlsx file



Step 4: open the saved test.xlsx file again, we will find the page break information can not saved.